Evidence Synthesis

Number 223

Screening for Depression, Anxiety, and Suicide Risk in Adults: A Systematic Evidence Review for the U.S. Preventive Services Task Force

Prepared for:

Agency for Healthcare Research and Quality U.S. Department of Health and Human Services 5600 Fishers Lane Rockville, MD 20857 www.ahrq.gov

Contract No. HHSA290201500011I, Task Order No. 75Q80119F32015 Contract No. 75Q80120D00004, Task Order No. 75Q80122F32005

Prepared by:

Kaiser Permanente Evidence-based Practice Center Kaiser Permanente Center for Health Research Portland, OR

Investigators:

Elizabeth O'Connor, PhD Michelle Henninger, PhD Leslie A. Perdue, MPH Erin L. Coppola, MPH Rachel Thomas, MPH Bradley N. Gaynes, MD, MPH

AHRQ Publication No. 22-05295-EF-1 June 2023 This report is based on research conducted by the Kaiser Permanente Evidence-based Practice Center (EPC) under contract to the Agency for Healthcare Research and Quality (AHRQ), Rockville, MD (Contract Nos. HHSA2902015000111 & 75Q80120D00004). The findings and conclusions in this document are those of the authors, who are responsible for its contents; the findings and conclusions do not necessarily represent the views of AHRQ. Therefore, no statement in this report should be construed as an official position of AHRQ or of the U.S. Department of Health and Human Services.

The information in this report is intended to help healthcare decision makers—patients and clinicians, health system leaders, and policymakers, among others—make well-informed decisions and thereby improve the quality of healthcare services. This report is not intended to be a substitute for the application of clinical judgment. Anyone who makes decisions concerning the provision of clinical care should consider this report in the same way as any medical reference and in conjunction with all other pertinent information (i.e., in the context of available resources and circumstances presented by individual patients).

This report may be used, in whole or in part, as the basis for development of clinical practice guidelines and other quality enhancement tools, or as a basis for reimbursement and coverage policies. AHRQ or U.S. Department of Health and Human Services endorsement of such derivative products may not be stated or implied.

Acknowledgments

The authors gratefully acknowledge the following individuals for their contributions to this project: Iris Mabry-Hernandez, MD, MPH, and Tina Fan, MD, MPH, at the Agency for Healthcare Research and Quality; current and former members of the U.S. Preventive Services Task Force who contributed to topic deliberations; Ramin Mojtabai, MD, PhD, MPH, Pim Cuijpers, PhD, Tiffany A. Moore Simas, MD, MPH, FACOG, Raquel Halfond, PhD, and Bobbi Jo Yarborough, PsyD, who provided expert review of the draft report; Rebecca DelCarmen-Wiggins, PhD, Regine Douthard, MD, MPH, Shilpa H. Amin, MD, MJ, CAQ, FAAFP, Damiya E. Whitaker, PsyD, MA, and Elena Gorodetsky, MD, PhD, with the National Institutes of Health Office of Research on Women's Health, Jackie Wallace MD, MPH, with the National Institute of Child Health and Human Development, and Erin M. Abramsohn, DrPH, MPH, with the Centers for Disease Control and Prevention for providing federal partner review of the draft report; and Melinda Davies, MAIS, and Jill Pope, BA, at the Kaiser Permanente Center for Health Research for technical and editorial assistance.

Suggested Citation

O'Connor E, Henninger M, Perdue LP, Coppola EL, Durbin S, Thomas R, Gaynes BN. Screening for Depression, Anxiety, and Suicide Risk in Adults: A Systematic Evidence Review for the U.S. Preventive Services Task Force. Evidence Synthesis No. 223. AHRQ Publication No. 22-05295-EF-1. Rockville, MD: Agency for Healthcare Research and Quality; 2023.

Structured Abstract

Objective: To review the benefits and harms of screening and treatment for depression, anxiety, and suicide risk, and the accuracy of instruments to detect these conditions among primary care patients.

Data Sources: MEDLINE, PsychINFO, the Cochrane Central Register of Controlled Trials (CENTRAL), the Cochrane Database of Systematic Reviews through September 9, 2022, bridging from prior USPSTF reviews or other relevant reviews. Eligible studies included in the prior reviews were also included. We conducted ongoing surveillance for relevant literature through November 25, 2022.

Study Selection: We reviewed 23,497 abstracts and assessed 1237 full-text articles against a priori inclusion criteria. We included English language studies of screening or treatment (compared to control conditions), or test accuracy of a priori selected screening instruments. Primary studies of screening and test accuracy were limited to primary care populations, as were primary studies of anxiety treatment. Primary studies of suicide prevention treatment that recruited from non-acute outpatient settings were included. Included study design varied by condition and key question; primary trials and test accuracy studies were used for smaller evidence bases, and existing systematic reviews (ESR) were used for large, mature bodies of literature. Observational studies and ESRs of observational studies were included for harms of pharmacotherapy. Critical appraisal was completed independently by two investigators for primary research. ESRs were appraised by a single reviewer and confirmed by a second reviewer if minimum quality standards were not met. Data were extracted from studies by one reviewer and checked by a second.

Data Analysis: Where primary research evidence was sufficient for pooling, we conducted random effects meta-analysis using the DerSimonian & Laird or restricted maximum likelihood method with the Knapp-Hartung correction for a small number of studies. Where possible, subgroup analysis and meta-regression were used to explore effect modification. Pooled results from ESRs were presented in tables and forest plots.

Results: 185 studies (86 ESRs and 99 primary studies) were included, covering an estimated 13 million persons, across all conditions and key questions. Depression screening interventions, many of which included additional intervention components, were associated with a lower prevalence of depression or clinically important depressive symptomatology after six to twelve months (OR, 0.60 [95% CI, 0.50 to 0.73]; 8 RCTs [n=10,244]; I^2 =0%). Several instruments demonstrated adequate test accuracy (e.g., sensitivity 0.82 [95% CI, 0.76 to 0.86], specificity 0.87 [95 % CI, 0.84 to 0.89] for the patient health questionnaire (PHQ)-2 followed by the full PHQ-9 if the PHQ-2 is positive), and a large body of evidence supported benefits of psychological and pharmacologic treatment of depression. A pooled estimate from trials used for FDA approval data suggested a very small increase in the absolute risk of a suicide attempt with second generation antidepressants (OR, 1.53 [1.09 to 2.15]; N= 40,857; 0.7% of antidepressants users had a suicide attempt vs 0.3% of placebo users; median followup, 8 weeks). Two screening studies found no benefit for screening for anxiety. Among test accuracy studies, only the GAD-2 and GAD-7 were reported by more than one study and demonstrated adequate accuracy for

detecting generalized anxiety disorder (e.g., sensitivity 0.84 [95% CI, 0.74 to 0.94], specificity 0.87 [95 % CI, 0.80 to 0.93] for the GAD-7 at a cutoff of 9). Evidence was limited for other instruments and other anxiety disorders. A large body of both primary and ESR evidence supports the benefit of treatment for anxiety. One RCT (n=443) of a suicide risk screening intervention found no reduction in suicidal ideation after two weeks; three studies of suicide risk test accuracy were included with no replication of any instrument; and suicide prevention studies did not demonstrate an improvement over usual care, and one large (n=18,883) trial found an increased risk of suicide attempts associated with a low-intensity online intervention in addition to usual mental health care, compared with usual mental health care alone.

Limitations: Suicide prevention treatment studies typically used usual or optimized specialty mental health care as control groups, so could be considered comparative effectiveness. Limiting the examination of anxiety screening instruments to prespecified a priori instruments may have excluded some relevant studies. The use of ESRs may have limited our ability to examine effects in some specific patient populations.

Conclusions: Both direct and indirect evidence support depression screening in primary care settings, including during pregnancy and postpartum. While evidence is insufficient to draw conclusions about the benefits or harms of anxiety screening interventions, there is clear evidence that treatment for anxiety is beneficial, and more limited evidence indicating acceptable accuracy of some anxiety screening instruments to detect generalized anxiety disorder. There are numerous important gaps in the evidence for suicide risk screening in primary care settings.

Table of Contents

Chapter 1. Introduction	1
Purpose	
Condition Background	1
Condition Definitions	1
Prevalence and Burden	2
Etiology and Natural History	4
Rationale for Screening	6
Screening Strategies	7
Treatment Approaches, First-Line Treatments	7
Current Clinical Practice in the United States and Recent Recommendations	8
Previous USPSTF Recommendations	10
Chapter 2. Methods	12
Scope and Purpose	
Key Questions and Analytic Framework	
Data Sources and Searches	
Study Selection	14
Quality Assessment and Data Abstraction	15
Data Synthesis and Analysis	
Grading the Strength of the Body of Evidence	17
Expert Review and Public Comment	18
USPSTF Involvement	19
Chapter 3. Results	20
Overview of Included Studies	20
Depression	20
KQ1. Do Depression Screening Programs in Primary Care or Comparable Settings Resu	ılt in
Improved Health Outcomes in Adults, Including Pregnant and Postpartum Persons?	
KQ1a. Does Sending Depression Screening Test Results to Providers (With or Without	
Additional Care Management Supports) Result in Improved Health Outcomes?	20
KQ2. Do Instruments to Screen for Depression Accurately Identify Adults, Including	
Pregnant and Postpartum Persons, With Depression, in Primary Care or Comparable	
$\boldsymbol{\varphi}$	25
KQ3. What Are the Harms Associated With Screening for Depression in Primary Care	
Comparable Settings in Adults, Including Pregnant and Postpartum Persons?	32
KQ4. Does Treatment of Depression (Psychotherapy or Pharmacotherapy) Result in	
Improved Health Outcomes in Adults, Including Pregnant and Postpartum Persons?	32
KQ5. What Are the Harms of Treatment of Depression (Psychotherapy or	
Pharmacotherapy) in Adults, Including Pregnant and Postpartum Persons?	
Anxiety	
KQ1. Do Anxiety Screening Programs in Primary Care or Comparable Settings Result i	
Improved Health Outcomes in Adults, Including Pregnant and Postpartum Persons?	44
KQ1a. Does Sending Anxiety Screening Test Results to Providers (With or Without	4.4
Additional Care Management Supports) Result in Improved Health Outcomes?	44

KQ2. Do Instruments to Screen for Anxiety Accurately Identify Adults, Including Pregr	nant
and Postpartum Persons, With Anxiety in Primary Care or Comparable Settings?	45
KQ3. What Are the Harms Associated With Screening for Anxiety in Primary Care or	
Comparable Settings in Adults, Including Pregnant and Postpartum Persons?	49
KQ4. Does Treatment of Anxiety (Psychotherapy or Pharmacotherapy) Result in Impro	
Health Outcomes in Adults, Including Pregnant and Postpartum Persons?	
KQ5. What Are the Harms of Treatment of Anxiety (Psychotherapy or Pharmacotherapy	
Adults, Including Pregnant and Postpartum Persons?	
Suicide Risk	
KQ1. Do Suicide Risk Screening Programs in Primary Care or Comparable Settings Res	
in Improved Health Outcomes in Adults, Including Pregnant and Postpartum Persons?	
KQ1a. Does Sending Suicide Risk Screening Test Results to Providers (With or Withou Additional Care Management Supports) Result in Improved Health Outcomes?	
KQ2. Do Instruments to Screen for High Suicide Risk Accurately Identify Adults, Inclu	
Pregnant and Postpartum Persons, With High Suicide Risk in Primary Care or Compara	
Settings?	
KQ3. What Are the Harms Associated With Screening for Suicide Risk in Primary Care	
Comparable Settings in Adults, Including Pregnant and Postpartum Persons?	
KQ4. Does Treatment of High Suicide Risk (Psychotherapy or Pharmacotherapy) Resul	
Improved Health Outcomes in Adults, Including Pregnant and Postpartum Persons?	63
KQ5. What Are the Harms of Treatment of High Suicide Risk (Psychotherapy or	
Pharmacotherapy) in Adults, Including Pregnant and Postpartum Persons?	
Chapter 4. Discussion	
Summary of Evidence	69
Screening for Depression	69
Depression Treatment	70
Harms Associated With Treatment for Depression	72
Screening for Anxiety	73
Anxiety Treatment	73
Harms Associated With Treatment for Anxiety	74
Screening for Suicide Risk	75
Suicide Prevention Treatment	78
Screening for Depression, Anxiety, or Suicide Risk Separately Compared With Screening	ng
Screening for Depression, Anxiety, or Suicide Risk Separately Compared With Screening for One or More of These Conditions at the Same Time (Contextual Question 1)	
for One or More of These Conditions at the Same Time (Contextual Question 1) Mental Health Equity Across Racial and Ethnic Groups	79
for One or More of These Conditions at the Same Time (Contextual Question 1)	79
for One or More of These Conditions at the Same Time (Contextual Question 1)	79 80
for One or More of These Conditions at the Same Time (Contextual Question 1)	79 80
for One or More of These Conditions at the Same Time (Contextual Question 1)	79 80 80
for One or More of These Conditions at the Same Time (Contextual Question 1)	79 80 80
for One or More of These Conditions at the Same Time (Contextual Question 1)	79 80 80 t
for One or More of These Conditions at the Same Time (Contextual Question 1)	79 80 80 t 81
for One or More of These Conditions at the Same Time (Contextual Question 1)	79 80 80 80 t 81 82
for One or More of These Conditions at the Same Time (Contextual Question 1)	79 80 80 t 81 82 83

Figures

- Figure 1. Analytic Framework
- Figure 2. Overview of Included Studies
- Figure 3. Key Study Design Features Among Depression Screening Studies (KQ1)
- Figure 4. Forest Plot Showing a Combined Outcome Representing Reduced Depression From Depression Screening Studies (KQ1): Depression Remission or Scoring Below a Cutoff, Depression Prevalence or Scoring Above a Cutoff (Reversed), and Depression Response
- Figure 5. Forest Plot Showing the Difference Between Groups in Change From Baseline Depression Symptom Score in Depression Screening Studies (KQ1)
- Figure 6. Test Accuracy of the GDS-15 to Detect MDD, at Cutoffs of 5, 6, and 7 (KQ2)
- Figure 7. Summary of Included ESR and Primary Evidence for Test Accuracy of Screening Instruments to Detect Depression (KQ2)
- Figure 8. Test Accuracy of PHQ, CES-D, Whooley, and the EPDS From Published SERs (KQ2)
- Figure 9. Forest Plot of Standardized Mean Differences Between Groups in Depression Symptom Severity by Intervention Type, Population, Control Group Type, and Followup for Psychological
- Severity by Intervention Type, Population, Control Group Type, and Followup for Psychological Treatment of Depression (KO4)
- Figure 10. Forest Plot of Group Differences in Depression Remission With Pharmacological Treatment of Depression Compared to Placebo (KQ4)
- Figure 11. Forest Plot of Group Differences in Depression Response With Pharmacological Treatment of Depression Compared to Placebo (KQ4)
- Figure 12. Forest Plot of Standardized Mean Differences Between Groups in Depression Symptom Severity for Pharmacological Treatment of Depression Compared to Placebo (KQ4)
- Figure 13. Forest Plot of Standardized Mean Differences Between Groups in Depression Symptom Severity by Study, Intervention, and Population Characteristics Where Effect Modification Was Assessed for Psychological Treatment of Depression (KQ4)
- Figure 14. Forest Plot of Group Differences in Dropout Due to Adverse Events With Pharmacological Treatment of Depression Compared to Placebo (KQ5)
- Figure 15. Forest Plot of Group Differences in Any Serious Adverse Events With Pharmacological Treatment of Depression Compared to Placebo (KQ5)
- Figure 16. Forest Plot of Group Differences in Suicide-Related Outcomes With Pharmacological Treatment of Depression Compared to Placebo (KQ5)
- Figure 17. Forest Plot of Group Differences in Any Adverse Events With Pharmacological Treatment of Depression Compared to Placebo (KQ5)
- Figure 18. Forest Plot of Group Differences in Dropout for Any Reason With Pharmacological Treatment of Depression Compared to Placebo (KQ5)
- Figure 19. Forest Plot of Group Differences in Falls or Fractures With Pharmacological Treatment of Depression Compared to Placebo (KQ5)
- Figure 20. Forest Plot of Group Differences in Cardiovascular-Related Outcomes With Pharmacological Treatment of Depression Compared to Placebo (KQ5)
- Figure 21. Summary of Test Accuracy of Screening Instruments to Detect Anxiety Disorders (KQ2)
- Figure 22. Test Accuracy of the GAD-2 to Detect Generalized Anxiety Disorder, by Cutoff (KQ2)
- Figure 23. Test Accuracy of the GAD-2 to Detect Any Anxiety Disorder, by Cutoff (KQ2)
- Figure 24. Test Accuracy of the GAD-2 to Detect Panic Disorder, by Cutoff (KQ2)
- Figure 25. Test Accuracy of the GAD-7 to Detect Generalized Anxiety Disorder, by Cutoff (KQ2)
- Figure 26. Test Accuracy of the GAD-7 to Detect Any Anxiety Disorder, by Cutoff (KQ2)
- Figure 27. Test Accuracy of the GAD-7 to Detect Panic Disorder, by Cutoff (KO2)
- Figure 28. Forest Plot Showing the Difference Between Groups in Change From Baseline in Anxiety Symptoms, for Primary Studies of Psychological Intervention for Treatment of Anxiety in Primary Care Populations Reported in Primary RCTs (KQ4)

Figure 29. Forest Plot of Standardized Mean Differences Between Groups in Anxiety Symptom Severity for Psychological Treatment of Anxiety Compared to Controls Reported in ESRs (KQ4)

Figure 30. Forest Plot Showing the Difference Between Groups in Change From Baseline in Depression Symptoms, for Primary Studies of Psychological Intervention for Treatment of Anxiety in Primary Care Populations (KQ4)

Figure 31. Forest Plot Showing the Difference Between Groups in Change From Baseline in Quality of Life Measures, for Primary Studies of Psychological Intervention for Treatment of Anxiety in Primary Care Populations (KQ4)

Figure 32. Forest Plot of Standardized Mean Differences Between Groups in Other Outcomes for Psychological Treatment of Anxiety Compared to Controls (KQ4)

Figure 33. Stratified Analyses Examining Effect Modification for Anxiety Symptom Severity in Primary Studies of Anxiety Treatment Among Primary Care Patients (KQ4)

Figure 34. Forest Plot of Standardized Mean Differences Between Groups in Anxiety Symptom Severity for Pharmacologic Treatment of Anxiety Compared to Controls (KQ4)

Figure 35. Forest Plot of Odds Ratios for Group Differences in the Odds of Treatment Response With Pharmacological Treatment of Anxiety Compared to Placebo (KQ4)

Figure 36. Forest Plot of Groups in Other Outcomes for Pharmacologic Treatment of Anxiety Compared to Placebo (KQ4)

Figure 37. Forest Plot of Group Differences in Dropout Due to Adverse Events in ESRs With Pharmacological Treatment of Anxiety Compared to Placebo (KQ5)

Figure 38. Forest Plot of Group Differences in Dropout for Any Reason in ESRs With Pharmacological Treatment of Anxiety Compared to Placebo (KQ5)

Figure 39. Summary of Test Accuracy of Screening Tools to Detect High Risk of Suicide (KQ2)

Figure 40. Forest Plot of Proportion With a Suicide Attempt From the Suicide Prevention Trials (KQ4)

Figure 41. Forest Plot of Standardized Mean Difference in Change From Baseline of Continuous Suicidal Ideation Measures From the Suicide Prevention Trials (KQ4)

Figure 42. Forest Plot of Depression Symptom Severity Scores From the Suicide Prevention Trials (KQ4)

Tables

Table 1. Percent of U.S. Adults With a Major Depressive Episode in the Past Year, 2019

Table 2. 12-Month Prevalence of DSM-IV/WMH-CIDI Disorders by Sex and Cohort (n=9,282)

Table 3. Annual Number and Age-Adjusted Rate of Suicide per 100,000 Population, National Vital Statistics System, United States, 2019

Table 4. Percent of U.S. Adults With Serious Thoughts of Suicide/a Suicide Attempt and in the Past Year, 2019

Table 5. Most Commonly Used and Recommended Depression, Anxiety, and Suicide Risk Screening Tools for Relevant Patient Populations

Table 6. Pharmacotherapy Treatment

Table 7. Other Relevant Guidelines on Screening for Depression, Anxiety, and Suicide

Table 8. Characteristics of Depression Screening Studies (KQ1)

Table 9. Summary of Meta-Analysis Results for Depression Outcomes Among Depression Screening Studies (KO1)

Table 10. Summary of Participant Demographic Characteristics Among Studies of Depression Screening (KQ1): Weighted Mean (Number of Studies Reporting), Unless Otherwise Indicated

Table 11. Summary of Intervention Components in Addition to Screening in Depression Screening Studies (KQ1)

Table 12. Characteristics of Primary Studies Examining Test Accuracy of the Geriatric Depression Scale for Detecting Depression (KQ2)

Table 13. Characteristics of ESRs of Test Accuracy of Screening Tools to Detect Major Depression

- Table 14. Participant Characteristics for Studies of Test Accuracy of Depression Screening Instruments (KQ2)
- Table 15. Characteristics of Existing Systematic Reviews Included to Address the Benefits of Psychological Treatment of Depression (KQ4)
- Table 16. Existing Systematic Reviews Included to Address the Benefits of Pharmacologic Treatment of Depression (KQ4)
- Table 17. Meta-Analysis Results for Depression Remission and Depression Response in ESRs of Psychological Treatment of Depression (KQ4)
- Table 18. Characteristics of ESRs Addressing Harms of Psychological Treatment of Depression (KQ5)
- Table 19. Characteristics of ESRs in General Adult Populations Addressing Harms of Pharmacologic Treatment of Depression (KQ5)
- Table 20. Characteristics of ESRs Limited to Perinatal or Older Adult Populations Addressing Harms of Pharmacologic Treatment of Depression (KQ5)
- Table 21. Adverse Events Reported in ESRs of Psychological Treatment of Depression (KQ5)
- Table 22. Results From Observational Studies of Suicide Attempt Risk With Pharmacologic Treatment for Depression Published After Included ESRs (KQ5)
- Table 23. Characteristics of Anxiety Screening Studies (KQ1)
- Table 24. Participant Characteristics of Anxiety Screening Studies (KQ1)
- Table 25. Intervention Characteristics of Anxiety Screening Studies (KQ1)
- Table 26. Results of Anxiety Screening Studies (KQ1)
- Table 27. Characteristics of Studies Examining the Test Accuracy of Instruments to Screen for Anxiety
- Table 28. Participant Characteristics for Studies of Test Accuracy of Anxiety Screening Instrument (KQ2)
- Table 29. Characteristics of Primary Research Studies of Psychological Treatment of Anxiety in Primary Care Patients (KQ4)
- Table 30. Characteristics of RCTs of Pharmacologic Treatment of Anxiety in Primary Care Patients (KQs 4, 5)
- Table 31. Characteristics of ESRs of Psychological Treatment of Anxiety (KQ4)
- Table 32. Characteristics of ESRs of Pharmacologic Treatment of Anxiety (KQs 4, 5)
- Table 33. Summary of Meta-Analysis Results for Anxiety Outcomes in Primary Research Studies of Psychological Treatment of Anxiety in Primary Care Patients (KQ4)
- Table 34. Summary of Participant Demographic Characteristics in Primary Studies of Psychological Treatment of Anxiety in Primary Care Patients (KQ4); Weighted Mean (Number of Studies Reporting), Unless Otherwise Indicated
- Table 35. Summary of Intervention Components in Primary Research Studies of Psychological Treatment of Anxiety in Primary Care Patients (KQ4)
- Table 36. Participant Characteristics of Primary Research Studies of Pharmacologic Treatment of Anxiety in Primary Care Patients (KQ4)
- Table 37. Adverse Outcomes Reported in Primary Research Studies of Pharmacologic Treatment of Anxiety in Primary Care Patients (KQ5)
- Table 38. Characteristics of ESRs Addressing Harms of Pharmacologic Treatment of Anxiety (KQ5)
- Table 39. Observational Studies of Harms of Pharmacologic Treatment of Anxiety, Excluding Antidepressant Treatment (KO5)
- Table 40. Characteristics of Suicide Risk Screening Studies (KQ1)
- Table 41. Participant Characteristics of Suicide Risk Screening Studies (KQ1)
- Table 42. Intervention Characteristics of Suicide Risk Screening Studies (KQ1)
- Table 43. Results From Suicide Risk Screening Studies (KQ1)
- Table 44. Characteristics of Studies Examining Test Accuracy of Suicide Risk Screening Instruments to Identify People at Increased Risk of Suicide (KQ2)
- Table 45. Participant Characteristics for Studies of Test Accuracy of Suicide Risk Screening Instruments (KQ2)
- Table 46. Characteristics of Suicide Prevention Studies (KQ4)

Table 47. Summary of Meta-Analysis Results for Suicide Prevention Studies (KQ4)

Table 48. Summary of Participant Demographic Characteristics Among Studies of Suicide Prevention

(KQ4); Weighted Mean (Number of Studies Reporting), Unless Otherwise Indicated

Table 49. Intervention Characteristics of Suicide Prevention Studies (KQ4)

Table 50. Summary of Evidence

Appendixes

Appendix A. Detailed Methods

Appendix B. Literature Flow

Appendix C. Included Studies Lists

Appendix D. Excluded Studies List

Appendix E. Additional Evidence for Depression

Appendix F. Additional Evidence for Anxiety

Appendix G. Additional Evidence for Suicide Risk

Appendix H. Additional Details on Health Equity and Mental Health

Appendix I. Additional Details on CQ2

Appendix J. Ongoing Studies

Chapter 1. Introduction

Purpose

The Agency for Healthcare Research and Quality (AHRQ) has requested a review on screening and treatment for depression, anxiety disorders, and suicide risk in adults, including pregnant people. This topic includes updating the evidence for two previous USPSTF reviews, Screening for Depression in Adults¹ and Screening for Suicide Risk in Primary Care,² and a new topic of screening for anxiety disorders. This report will be used by the U.S. Preventive Services Task Force (USPSTF) to update its 2016 recommendation for Screening for Depression in Adults and its 2013 Screening for Suicide Risk in Primary Care, and to develop a new recommendation on screening for anxiety disorders.

Condition Background

Condition Definitions

Depression

Major Depressive Disorder (MDD) is a mood disorder characterized by persistent feelings of sadness and loss of interest in usually pleasurable activities, and may be accompanied by irritability, changes in sleeping patterns and appetite, aches and pains, restlessness, and feelings of low self-worth.³ The fifth edition of the Diagnostic and Statistical Manual of Mental Disorders (DSM-5) describes depression as a "common and serious medical illness that negatively affects how you feel, the way you think, and how you act." Perinatal depression refers to major and minor depressive episodes that occur during pregnancy and the postpartum period, which is often defined as the first 12 months following delivery. In addition to the typical symptoms of depressive disorders (e.g., feeling hopeless, loss of interest in activities that used to be enjoyed, withdrawing from friends and family), other symptoms in the perinatal period may also include a persistent doubt of the ability to take care of the infant, trouble bonding with or forming an emotional attachment with the infant, and thoughts of death, suicide, self-harm or harm of the infant.⁶

Anxiety

Anxiety disorders are characterized by excessive and persistent fear and anxiety about everyday events, along with related behavioral and somatic complaints such as autonomic arousal, restlessness, fatigue, problems concentrating, irritability, and sleep problems.⁴ Anxiety disorders include generalized anxiety disorder, social anxiety disorder, panic disorder, agoraphobia, specific phobias, separation anxiety disorder, selective mutism, substance/medication-induced anxiety disorder, anxiety disorder due to another medical condition, and anxiety not otherwise specified.

Suicide Risk

Suicide is defined as an intentional act of inflicting one's own death. Suicide attempts and ideation (thoughts of killing oneself or wishing to be dead), as well as self-harm (a broader term that includes suicide attempts as well as self-injury without intent of death) are more common than suicide deaths and often signal a precursor to suicide and a potential intervention point. However, it can be challenging to ascertain the intent of patients with self-inflicted injury. Suicide, suicide attempts, suicidal ideation, and self-harm can occur with various psychiatric diagnoses, including depressive and anxiety disorders.

Prevalence and Burden

Depression

Depression is a common mental disorder in the US, with substantial economic costs. In 2019, an estimated 7.8 percent of US adults (19.4 million adults) experienced at least one major depressive episode and 5.3 percent of adults (13.1 million individuals) experienced a major depressive episode with severe impairment (**Table 1**). The average prevalence of postpartum depressive symptoms across 31 sites was 13.2 percent in 2018, according to the Data from the Pregnancy Risk Assessment Monitoring System (PRAMS). Aggregate data from the PRAMS survey showed an increase in self-reported depression during pregnancy from 11.6 percent in 2016 to 14.8 percent in 2019. A study using national survey and administrative claims data found that between 2010 and 2018, the incremental economic burden of individuals with MDD alone increased by 37.9% from \$236.6 billion to \$326.2 billion (2020 values).

Women have nearly double the risk of depression compared to men, though the mechanisms underlying this disparity are unclear. It has been hypothesized that social and economic circumstances, as well as biology (e.g., endocrine or neurobiological differences, pregnancy and postpartum changes) may contribute to this gap. ^{12, 13} In addition to varying by sex, prevalence rates among the general American adult population vary by age, race and ethnicity, education, geographic location, poverty level, and employment. Young adults, multiracial, and Native American/Alaska Native individuals experience higher rates of depression. ¹⁴

Depression has a significant impact on quality of life, personal relationships, and self -care. Depression, especially untreated, is associated with increased mortality, higher risk of cardiovascular events, and may exacerbate comorbid conditions. Depression during pregnancy increases the risk of preterm birth and small-for-gestational age 19, 20 infants, and postpartum depression interferes with optimal parenting to promote infant bonding. A systematic review exploring neonatal risks associated with untreated prenatal depression found that pregnant women with untreated depression had an increased risk of both preterm birth and low birthweight compared with women without depression. A Canadian study found that young children exposed to maternal depression had a 17 percent higher risk of having at least one developmental vulnerability at school entry, such as difficulties in social competence (adjusted relative risk [aRR], 1.28 [95% CI, 1.20 to 1.38]), physical health and well-being (aRR, 1.28 [95% CI, 1.20 to 1.36]), and emotional maturity (aRR, 1.27 [95% CI, 1.18 to 1.37]).

Anxiety

We found no recent estimates of the prevalence of anxiety disorders among adults in the US. In 2001-2004, an estimated 19.1 percent of adults had an anxiety disorder in the past year, according to the National Comorbidity Survey-Replication study (**Table 2**).²³ The lifetime prevalence of anxiety disorders in adults in the US is 40.4 percent for women and 26.4 percent for men, according to data collected in 2001-2002.²⁴ More recent data from the 2019 National Health Interview Survey focus on the presence of generalized anxiety disorder (GAD) symptoms according to the GAD-7 screening questionnaire, and found that 9.5%, 3.4%, and 2.7% of adults had experienced mild, moderate, or severe symptoms of anxiety in the past 2 weeks, respectively.²⁵ According to this survey, anxiety symptoms were highest among those aged 18–29 and decreased with age, and were higher in women than in men. Asian-American adults were least likely to experience anxiety symptoms compared with Hispanic, non-Hispanic White, and non-Hispanic Black adults. Perinatal GAD has an estimated prevalence of 8.5 percent–10.5 percent during pregnancy and 4.4 percent–10.8 percent postpartum.²⁶ During August 2020-February 2021, the percentage of adults with recent symptoms of an anxiety or a depressive disorder increased from 36.4 percent to 41.5 percent.²⁷

Anxiety disorders are associated with impaired quality of life²⁸ and functioning,²⁹ and substantial economic costs. ³⁰ One review estimated average health expenditures attributable to anxiety disorders among countries in the Organization for Economic Cooperation and Development (OECD) to be \$135 billion.³¹ A meta-analysis indicated that anxiety disorders are a statistically significant, albeit weak, predictor of suicide ideation and attempts. ³² According to the Global Burden of Disease study, anxiety disorders were the sixth leading cause of disability in high income countries in 2010.³³ A prospective examination of data from the 2011 National Health and Aging Trends Study found that depression and anxiety symptoms in adults without disability or impairments were prospectively associated with disability and impairments in self-care and household activities 5 years later. 34, 35 A large retrospective cohort study of the impact of anxiety disorders during pregnancy found that anxiety was an independent risk factor for preterm delivery (adjusted OR 1.8, 95% CI 1.32-2.69; P < 0.001), hypertensive disorders during pregnancy (adjusted OR 1.7, 95% CI 1.08-2.69; P = 0.02) and cesarean delivery (adjusted OR 1.6, 95% CI 1.32-2.1; P < 0.001). ³⁶ Perinatal anxiety can potentially impact mother—infant bonding and influence neurodevelopmental outcomes in children, ²⁶ and offspring born to mothers with anxiety disorders during pregnancy had higher rates of neuropsychiatric-related hospitalizations (6.3 vs 3.1% P = 0.002; Kaplan-Meier log-rank test P < 0.001).

Suicide Risk

In 2019, a total of 47,511 deaths were attributable to suicide (**Table 3**).³⁷ Suicide was the tenth leading cause of death in adults in 2019, accounting for 45,861 deaths.³⁸ In the same year, an estimated 381,295 adults visited hospital emergency department for nonfatal, self-inflicted injuries. From 2001 to 2017, there was a 31 percent increase in the number of suicide deaths in the US.³⁹ Overall rates flattened and even declined⁴⁰ in recent years; provisional suicide counts in 2020 numbered 45,855, which was 3% less than in 2019 (47,511).⁴¹ However, rates did not decline among Black and Hispanic persons.⁴² In 2017, suicide accounted for over 1.8 million years of potential life lost (YPLL) before the age of 85 years—nearly five percent of total YPLL

in the US.⁴³ Disorders that most strongly predict suicide attempts are bipolar disorder, PTSD, and MDD; the increased risk of suicide attempts for people with these disorders appears to be mediated by the increased risk of suicidal ideation with these disorders.⁴⁴ Additionally, hopelessness is predictive of suicide and suicide attempts among those with suicidal ideation, but research has not supported impulsivity as a predictor of suicide attempts.⁴⁴

Men are more than three times more likely to die from suicide than women. ⁴⁵ The highest suicide rates for women occur between the ages of 45 and 54 years, while for men the highest rates are over age 65 years. ³⁹ Suicide rates vary by race. In the US, the highest age-adjusted suicide rates are among adults who are White, followed by American Indians and Alaska Natives. 45 From 2018-2019, the overall age-adjusted rates of suicide decreased for White and American Indian or Alaska Native individuals; however, between 2014 and 2019 the age-adjusted rate increased for Black individuals by 30 percent, and Asian or Pacific Islander individuals by 16 percent. 46 Military veterans are 1.5 times more likely to die by suicide than non-veteran adults, and that rate is even higher for female veterans.⁴⁷ However, veterans are not more likely to report suicide attempts or suicidal ideation compared to nonveterans.² A similar pattern of risk is seen for suicide attempts. A recent analysis exploring suicide risk during the years 2008-2019 indicate the following relative increased risks for suicide attempts: serious psychological distress (aOR, 7.51 [95% CI, 6.49-8.68]; P < .001), major depressive episodes (aOR, 2.90 [95% CI, 2.57-3.27]; P < .001), alcohol use disorder (aOR, 1.81 [95%CI, 1.61-2.04]; P<.001), divorced or separated (aOR, 1.65 [95% CI, 1.35-2.02]; P < .001), unemployed (aOR, 1.47 [95% CI, 1.27-1.70]; P < .001), identified as Black (aOR, 1.41 [95% CI, 1.24-1.60]; P < .001), identified as American Indian or Alaska Native, Asian, or Native Hawaiian or Other Pacific Islander (aOR, 1.56 [95%] CI, 1.26-1.93]; P < .001).⁴⁸

According to data from the National Survey on Drug Use and Health during years 2015-2019, 4.3 percent of US adults (10.6 million (annual average)) reported having suicidal thoughts during the previous year. ³⁸Additionally, an estimated 1.3 percent of adults (3.1 million adults) in the US made suicide plans and 0.6 percent (1.4 million) attempted suicide (**Table 4**). ^{38, 49} Female adults when compared with male adults, and younger adults (aged 18-39) compared with adults at or older than 40 were more likely than males to have suicidal thoughts, made plans to kill themselves, or attempted suicide in the past year. ³⁸An estimated 381,295 adults visited hospital emergency department for nonfatal, self-inflicted injuries. ³⁸ The cost for suicides and suicide attempts in the US in 2013 was estimated at \$58.4 billion, including lost productivity costs. ⁵⁰

Etiology and Natural History

Depression

The causes of depression are likely multifactorial, including both biological and environmental factors. The onset of depression can occur at any age, but most frequently begins in adolescence or early adulthood. Experiencing trauma or adverse life events increases the likelihood of developing depression, though underlying biology may predispose persons affected by environmental stimuli, such as life events, to a greater or lesser extent. At is also suspected that heritability is a factor in developing depression: first-degree relatives of individuals diagnosed with depression have a two- to three-times greater risk of developing depression

compared to the general population. 56 Additionally, several twin studies and family cohorts have estimated the heritability of depression, though these studies offer only associational insights. 57 Other risk factors for developing depression include a history of childhood sexual abuse, 58 intimate partner violence, 59 comorbid mental health diagnoses, substance abuse, and certain illnesses, such as stroke and cardiovascular disease events. 60 Some medications, such as hormonal contraception and β -blockers, may also increase one's risk of developing depression. 61 Among older adults social isolation is in important risk factor for depression and other mental health concerns. 63 Risk factors for perinatal depression include stress, lack of social support, current or past abuse, history of depression, and marital or partner dissatisfaction. 64

In addition, structural inequities that disadvantage Black, Hispanic, and Native American families are numerous. Examples include housing policies (e.g., redlining, home loan financing), drug and criminal justice policies (e.g., treatment of crack versus power cocaine), employment policies (e.g., exclusion of agricultural and domestic workers from unemployment and retirement benefits) and disinvestment in communities with a high proportion of Black, Hispanic, and Native American residents. ⁶⁵ Challenges posed by structural inequities and by the resulting income inequalities have a damaging impact on mental health in disadvantaged communities, and have been specifically correlated with depression prevalence, ^{66, 67} For example, unemployment, precarious employment, low income, race/ethnicity, immigrant status, sexual orientation, and/or occupational status have all been associated with higher risk of depression. ⁶⁸ Interestingly, evidence based on the National Survey of American Life suggests that race, gender, income, and education interact as risk and protective factors for depression. ⁶⁹ This study found that white women benefit more from income, Black women benefit from education, but high income (above and beyond education, employment, and marital status) may become a risk factor for Black men.

The COVID-19 pandemic and increasing numbers of serious natural disasters affecting the US have had an important impact on mental health. A 2020 review concluded that the psychological effects of the current pandemic as well as past epidemics and natural disasters suggest numerous psychological impacts. Alcohol use, PTSD, anxiety, anger, fear of contagion, perceived risk, uncertainty, and distrust are a few of the immediate and long-term effects that are likely to result from the COVID-19 pandemic.

Depression can be a chronic condition and is characterized by periods of remission and recurrence of various lengths, though this varies individually. Severity of depression at diagnosis may influence time to remission or relapse rate after treatment, with moderate to severe depressive episodes being slower to remit. Level of functioning, comorbidities, and adherence to treatment also play a role in recovery rates. Some people do fully recover. A community survey of Canadian adults found that, among those with a history of depression, 39 percent met the study's definition of complete mental health, which included the presence of happiness or life satisfaction and social and psychological well-being, as well as the absence of mental health disorders.

Anxiety

Anxiety disorders often have onset during childhood and adolescence, with a median age of onset of 11 years. Prevalence of anxiety disorders tends to decrease in the middle and older adult years, and is the lowest among those age 65 to 79. The lifetime prevalence of anxiety disorders in adulthood is higher for women (40.4%) than men (26.4%). Risk factors for anxiety disorders in adults are wide-ranging and include sociodemographic factors (female sex, non-Hispanic ethnicity, African-American race, marital status of widowed or divorced, economic deprivation), psychosocial factors (stressful life events, smoking and alcohol use), and physical and mental health factors (presence of other mental health conditions, parental history of mental disorders). In addition, anxiety and depression strongly overlap. One cohort study found that 67 percent of individuals with a depressive disorder also had a current anxiety disorder, and 75 percent had a lifetime comorbid anxiety disorder. Like depression, the course of anxiety tends to be chronic, so yet some people do recover. Similar to the findings for depression, 40 percent of adults with a history of generalized anxiety disorder who completed a Canadian community survey met the study's definition of complete mental health.

Suicide

Suicide death is very rare prior to adolescence.³⁹ Regardless, it is the second-leading cause of death in age groups 10 to 34 years of age. 23 Many young adults experience suicidal thoughts—in 2017, 10.5 percent of young adults age 18 to 25 experienced suicidal thoughts in the US, and 1.9 percent attempted suicide. ²³ A previous suicide attempt is the strongest predictor of future suicide death. ⁷⁹ Suicide and suicide behavior are complex and predictors are multifactorial, and models have been developed to attempt to describe various factors and pathways. 44,80 A wide range of risk factors are associated with suicide, including the presence of depression, other mental health disorders, and substance abuse; family history of mental health disorders, substance abuse, or suicide; certain medical conditions; chronic pain; family violence or abuse; having firearms in the home; and recent incarceration.⁸¹ A study that examined the medical charts of 157 people who had died by suicide indicated that 70 percent or more had each of the following risk factors: prior suicidal ideation or suicide attempt; anxiety or agitation; sleep problems; current strain related to intimate partner, job, or finances; a mood disorder diagnosis; and had acquired the means for suicide. 82 A separate study of 421 people who had died during pregnancy determined that, among persons who died by suicide during pregnancy, 72% had a history of depression.⁸³

Rationale for Screening

Depression and anxiety are relatively common, a source of tremendous suffering, are often unrecognized in primary care settings, ^{84, 85} and years-long delays in treatment initiation are the norm. ⁸⁶ If effective, routine screening could substantially increase the likelihood that patients receive treatment, potentially saving years of suffering and reducing economic burden. While suicide is rare, it is catastrophic and in many cases likely preventable. ⁷ From 2008 through 2019, 34.8 percent to 45.5 percent of adults with a suicide attempt reported needing services but did not receive them, with no significant change from 2008 to 2019. ⁴⁸ Screening has the potential to

substantially increase identification of patients in need of further evaluation and referral to treatment and may prevent suicide deaths.

Screening Strategies

Screening for mental health conditions involves administration of brief questionnaires to determine whether people have been experiencing mental health symptoms. Thus, patients who screen positive are not asymptomatic but rather have symptoms that have not been detected by the healthcare clinician. Many brief screening tools have been developed that may be used to screen for depression, anxiety, or suicide risk and are appropriate for use in primary care. For all conditions, rather than assigning a diagnosis based on a positive screening test, patients who screen positive should receive a more thorough assessment to determine symptom severity, whether a mental health condition is present, the need for treatment, patient treatment history and preferences, and the most important impacts of the condition for the patient.

Potential barriers to implementation of screening include provider knowledge and comfort level with screening, provider access to effective screening instruments, and impact on care flow. In addition, a trusting relationship with a clinician who is sensitive to cultural issues and free of implicit bias is an important part of effective mental health screening and accurate diagnosis. Implicit bias may be reflected, for example, by the fact that Black adults have a higher rate of being diagnosed with schizophrenia,⁸⁷ a phenomena that has been documented across approximately 30 years. One group of researchers found evidence to support a pattern of underrecognition of mood-related symptoms and over-emphasis of psychotic-spectrum symptoms, suggesting racial bias in the diagnosis of schizophrenia spectrum disorders that might also contribute to underdiagnosis of mood disorders.^{88, 89}Other evidence suggests a tendency for differences in symptom presentation across racial and ethnic groups, highlighting the need for cultural sensitivity.^{90, 91} See Appendix H for a more extensive discussion of racial and ethnic differences in diagnosis and presentation.

We have identified selected tools that appear to be most widely used or recommended for use in the US (**Table 5**)⁹²⁻⁹⁶. Some of these tools were not specifically designed for screening, but were developed for purposes such as supporting diagnosis, assessing severity, or monitoring treatment response, but may be feasible as screening tools.

Treatment Approaches, First-Line Treatments

Identification of mental health conditions alone is not always sufficient to ensure effective treatment in primary care settings. Rather, successful treatment requires a number of steps, including recognition that a patient is depressed, treatment initiation (often including referral and care coordination), and completion of an adequate course of treatment.⁹⁷

First-line treatments for all of these disorders include psychotherapy (e.g., cognitive behavioral, interpersonal, family, and acceptance and commitment therapy) and pharmacotherapy (e.g., antidepressants, see **Table 6**). Anxiety treatment may also include focused work on relaxation and desensitization, and some medications that are specific to anxiety (e.g.,

benzodiazepines). Interventions developed for people at high risk of suicide can include dialectical behavioral therapy, cognitive behavioral therapy for suicide prevention (CT-SP), and collaborative assessment and management of suicide risk (CAMS). Interventions for those at high risk of suicide may include suicide-specific components such as safety assessment, means restriction, and pharmacological agents that may be specifically directed at suicide risk (e.g., lithium) as well as psychological and pharmacologic treatment aimed at underlying mental health conditions. Dialectical behavior therapy is a variant of cognitive behavioral therapy that has been used in patient populations at high risk of suicide, particularly those diagnosed with Borderline Personality Disorder. 101, 102

Given the high degree of overlap between depression and anxiety, transdiagnostic approaches have been developed for use with patients who have either or both conditions. This approach focuses on identifying common maladaptive psychological, cognitive, emotional, interpersonal, and behavioral processes that underpin a broad array of mental health challenges. ¹⁰³ This approach is consistent with the Research Domain Criteria (RDC) promoted by the National Institute for Mental Health that focuses on underlying mechanisms related to mental health (e.g., cognition, negative affect, arousal) rather than focusing ICD or DSM diagnosis. ¹⁰⁴

Current Clinical Practice in the United States and Recent Recommendations

Despite the USPSTF recommendation to screen for depression, data from a nationally representative survey of adults ages 35 and older conducted in 2014 and 2015 indicated that only 49 percent had been screened or assessed for depression at a routine health care visit in the past year (i.e., agreed that a health care professional had asked them about their mood, "such as whether you are anxious or depressed"). Adults who were males, older than age 75 years, uninsured, Black, of Asian or Hispanic ethnicity, and who had lower educational attainment were less likely to have been screened than their counterparts in this study. Screening rates are much lower when based on medical records documentation. Data from the 2012 and 2013 National Ambulatory Medical Care Survey (NAMCS) found that only 4.2 percent of adults without known existing depression were screened for depression at primary care visits. During perinatal care visits, 79.1 percent of women reported that a health care provider asked about depression, and 87.4 percent of women reported that a provider asked about depression during postpartum visits.

Depression screening rates do appear to be increasing, however, since the USPSTF initially issued its B recommendation to screen in 2009. An analysis of NAMCS data from 2005 through 2015 found that screening rates among adults without a known depression diagnosis who made an ambulatory care visit to a non-psychiatrist steadily increased from a low of 0.65 percent in 2008 (one year prior to first USPSTF recommendation to screen adults for depression) to 3.0 percent in 2015. ¹⁰⁷ In the absence of screening, it is estimated that only 50 percent of patients with major depression are identified. ⁸⁴ Depression is undiagnosed in pregnant women who have experienced a major depressive episodes more often than in nonpregnant women of reproductive age (66% undiagnosed vs. 59%), despite having more frequent contact with the healthcare system. ¹⁰⁸ According to the World Health Organization's World Mental Health Initiative, only

35 percent of adults in the US with a depressive disorder initiated treatment in the first year of depression onset, and the median time to treatment initiation was 4.0 years. ⁸⁶

We did not find information on screening rates for anxiety and suicide risk. Anxiety disorders do not appear to be regularly screened for in most U.S. primary care settings, and under-detection appears to be common. For example, one study of primary care patients in Quebec, Canada found that only 52.5 percent of primary care patients with generalized anxiety disorder were recognized as having the disorder. Under-detection may be related to the fact that patients with anxiety disorders often present with other complaints. For example, one study found that only 13.3 percent of primary care patients with generalized anxiety disorder presented with anxiety as the chief complaint; more common complaints in these patients were somatic complaints (47.8%), pain (34.7%), and sleep disturbance (32.5%). Delays in treatment initiation appear even more pronounced than for depressive disorders: according to the World Mental Health Initiative, only 11 percent of American adults with an anxiety disorder initiated treatment within the first year of onset, and the median time to treatment initiation was 23.0 years.

Suicide screening likely primarily occurs as part of depression screening, among settings that have implemented suicide screening. For example, the PHQ-9 includes an item on suicidal ideation, and an affirmative response to this item typically warrants followup that may include administration of a more extensive suicide risk assessment or instrument. It is unclear how frequently high suicide risk is detected in primary care, in the absence of routine screening. Only 36 percent of U.S. primary care providers discussed suicide in encounters with patients portraying major depression, adjustment disorder, or seeking antidepressants. Further, one study found that as many as 83 percent of individuals who died by suicide had a health care visit in the prior year, yet only 24 percent had a mental health diagnosis in the four-week period prior to death. Together, these data indicate that primary care clinicians likely have underutilized opportunities to identify patients who are at a high risk of suicide. 111

Even though individuals may be screened for depression and diagnosed, many do not receive adequate treatment. Less than half of people who experience a mental illness will receive mental health care. 112, 113 There are systemic barriers, such as lack of connection between mental health and primary care, as well as patient hesitation to initiate treatment and non-adherence to medication and therapy. 112, 114 For example, a study of 965 primary care patients in the U.S. found that only 41 percent of patients with an anxiety disorder were receiving treatment for their disorder. 29 We were unable to find information on treatment and referral rates for high suicide risk among patients identified in U.S.-based primary care settings.

Recommendations of Others

Several professional organizations recommend universal screening for depression in the general adult population. However, the National Institute for Health and Care Excellence (NICE) recommends only that providers administer a brief, question-based screener to patients they suspect may have depression, and the Canadian Task Force on Preventive Health Care (CTFPHC) similarly recommends against routinely screening for depression in adults who are at average risk. The UK's National Screening Committee state that the reasons for not recommending depression screening include concerns about false positive screens, uncertainty as

to whether screening reduced depression, whether treatment of mild depression was effective, and concerns about how well depression is managed in the UK. ¹²² Screening for postpartum depression is recommended by several professional organizations. ^{5, 123, 124} The American College of Obstetricians and Gynecologists and the Center Of Perinatal Excellence also recommend anxiety screening for perinatal ¹²⁴ or postpartum women, however NICE again recommends only that clinicians be alert to the possibility of anxiety disorders rather than recommending broad routine screening. ¹²⁵ The Women's Preventive Services Initiative (WPSI) recommends that screening for anxiety should include all female patients aged 13 years and older not currently diagnosed with anxiety disorders, including pregnant and postpartum women. ¹²⁶ Both the Department of Veterans Affairs and the Canadian Coalition for Seniors' Mental Health recommended regular screening for suicide risk. ¹²⁷⁻¹²⁹ The Michigan Quality Improvement Consortium recommends suicide screening only for individuals diagnosed with depressive disorders. ¹³⁰ See **Table 7** for a brief description of these and other relevant guidelines.

In addition, Healthy People 2030¹³¹ has a number of objectives relevant to this review, including:

- Increase the proportion of primary care visits where adolescents and adults are screened for depression (MHMD-08)
- Increase the proportion of women who get screened for postpartum depression (MICH-D01)
- Increase the proportion of adults with depression who get treatment (MHMD-05)
- Reduce the suicide rate (MHMD-01)
- Reduce emergency department visits for nonfatal intentional self-harm injuries (IVP-19)

The National Committee for Quality Assurance has also developed a number of measures related to depression screening and care for health plans. Relevant Healthcare Effectiveness Data and Information Set (HEDIS) measures include:

- Depression Screening: The percentage of members who were screened for clinical depression using a standardized tool.
- Followup on Positive Screen: The percentage of members who screened positive for depression and received followup care within 30 days.
- Utilization of the PHQ-9 to Monitor Depression Symptoms for Adolescents and Adults: The percentage of members 12 years of age and older with a diagnosis of depression, who had an outpatient encounter with a PHQ-9 score present in their record in the same assessment period as the encounter.
- Depression Remission or Response for Adolescents and Adults: The percentage of members 12 years of age and older with a diagnosis of depression and an elevated PHQ-9 score, who had evidence of response or remission within 4–8 months of the elevated score.

Previous USPSTF Recommendations

In 2016, the USPSTF recommended screening for depression in the general adult population, including pregnant and postpartum women. ¹³³ They further stated that screening should be

implemented with adequate systems in place to ensure accurate diagnosis, effective treatment, and appropriate followup. (**Grade B recommendation**).

In addition, the USPSTF has issued two other depression-related recommendations. In 2022, the USPSTF recommended screening for major depressive disorder in adolescents aged 12 to 18 years (**Grade B recommendation**). ¹³⁴ They also concluded that the evidence was insufficient to recommend for or against depression screening in children age 11 and younger (**I statement**). In 2016, The USPSTF recommended that clinicians provide or refer pregnant and postpartum persons who are at increased risk of perinatal depression to preventive counseling interventions (**Grade B recommendation**). ¹³⁵

The USPSTF has never issued a recommendation on screening for anxiety disorders for adults, but in 2022 issued a recommendation to screen for anxiety disorders in young people age 8 to 18 years (**Grade B recommendation**). ¹³⁶

In 2014, the USPSTF concluded that the evidence was insufficient to assess the balance of benefits and harms associated with screening for suicide risk (**I statement**) in adolescents, adults, and older adults. They came to the same conclusion for adolescents in 2022 (**I statement**). 134

Chapter 2. Methods

Scope and Purpose

This new topic incorporates and updates the evidence related to screening for and treatment of depression and suicide risk while adding evidence related to screening for and treatment of anxiety disorders and combination approaches that address more than one of these conditions. In general, this review focuses on screening adults (age \geq 19 years) in primary care, including pregnant and postpartum persons, for depressive disorders, anxiety disorders, or for being at high risk of suicide. The evidence related to screening in child and adolescent populations are addressed by a separate topic and will not be reviewed here. This review provides updated and new evidence regarding the accuracy of instruments used to screen for depression, anxiety, or suicide risk in addition to the benefits and harms of screening and treatment for depression, anxiety, and the prevention of suicide. The USPSTF will use this review to update its 2016 recommendation on depression screening and 2014 recommendation on screening for suicide risk in primary care in the US, $^{133, 137}$ as well as consider a separate recommendation on screening for anxiety.

We generally kept a consistent framework across all conditions but used existing systematic reviews (ESRs) for large, mature bodies of evidence and primary studies for smaller bodies of evidence.

Key Questions and Analytic Framework

With input from the USPSTF, we developed an Analytic Framework (**Figure 1**) and five KQs, using the USPSTF's methods to guide the literature search, data abstraction, and data synthesis.

- 1. Do depression, anxiety, or suicide risk screening programs in primary care or comparable settings result in improved health outcomes in adults, including pregnant and postpartum persons?
 - a. Does returning depression, anxiety, or suicide risk screening test results to providers (with or without additional care management supports) result in improved health outcomes?
- 2. Do instruments to screen for depression, anxiety, or high suicide risk accurately identify adults, including pregnant and postpartum persons, with depression, anxiety, and high suicide risk in primary care or comparable settings?
- 3. What are the harms associated with screening for depression, anxiety, or suicide risk in primary care or comparable settings in adults, including pregnant and postpartum persons?
- 4. Does treatment (i.e., psychotherapy, pharmacotherapy, or both) of depression, anxiety, or high suicide risk result in improved health outcomes in adults, including pregnant and postpartum persons?
- 5. What are the harms of treatment (i.e., psychotherapy, pharmacotherapy, or both) of depression, anxiety, or high suicide risk in adults, including pregnant and postpartum persons?

In addition, we delineated five contextual questions, which were addressed using abbreviated, not fully systematic methods and are therefore not shown on our analytic framework:

- 1. What is the differential effect of screening for depression, anxiety, or suicide risk separately compared with screening for one or more of these conditions at the same time?
- 2. Does screening improve process outcomes such as identification and appropriate diagnosis of persons with depression, anxiety, or risk of suicide; appropriate follow-up and referrals; mental health treatment engagement and retention?
- 3. What health care system supports (e.g., collaborative care) can help ensure appropriate diagnosis and followup, treatment engagement and retention, and improved outcomes?
- 4. How well do suicide risk screening instruments predict future suicide attempts?
- 5. What is known about the validity of the most commonly used or recommended instruments to screen for depression, anxiety, and suicide risk in U.S. racial or ethnic minority patients?

Data Sources and Searches

We worked with a research librarian to develop a search strategy designed to identify studies of screening or treatment of depression, anxiety, or suicide risk, as well as studies investigating the accuracy of instruments used to screen for these conditions (**Appendix A**). The search was peerreviewed by a second research librarian and was executed on September 24, 2021, searching for English publications in the following databases: Ovid MEDLINE, the Cochrane Central Register of Controlled Clinical Trials, and PsycINFO. We conducted ongoing surveillance through January 21, 2022.

Due to the expanded scope and the incorporation of evidence from previous USPSTF reviews, the start dates varied by condition and KQ (**Appendix A Table 1**). For KQs 1, 2, and 3 for depression and suicide risk, we bridged the search from the previous reviews, from 2014 and 2012 respectively. For KQs 1 and 3 for anxiety, we determined the search start year as 1990 since most SSRIs were approved in the early 1990s. For test accuracy studies (KQ2) for anxiety, we started our search in 2014, bridging from previously identified ESRs. For KQs 4 and 5, we searched for ESRs of depression treatment starting in 2015, but also searched for earlier Cochrane reviews if an evidence gap was identified in the literature published in or after 2015. For anxiety treatment benefit and harms (KQs 4 and 5), we bridged from previously identified ESRs for primary studies, with a search start date of 2015 and reviewed primary studies and other ESRs for inclusion. For suicide risk (KQs 4 and 5), we bridged from the previous USPSTF review, using a search start date of 2012.

In addition to the KQ search, we examined the reference lists of other previously published reviews, meta-analyses, and primary studies to identify additional potential publications for inclusion. We supplemented our searches with suggestions from experts and articles identified through news and table-of-contents alerts. We also searched ClinicalTrials.gov (https://ClinicalTrials.gov/) for ongoing trials that were listed as "recruiting," "active," "not recruiting," "not yet recruiting," "completed," or "terminated" to identify relevant studies underway.

We imported the literature from these sources directly into EndNote® X7 (Thomson Reuters, New York, NY).

Study Selection

Two reviewers independently screened titles and abstracts of all references identified in the searches, using the inclusion and exclusion criteria as a guide to identify eligible studies. We developed criteria for inclusion and exclusion of primary studies and systematic reviews for each KQ (Appendix A Table 2). Potentially relevant studies included based on title and abstract were then independently assessed by two reviewers at full text using a standard form that outlined eligibility criteria. Any disagreements were reconciled through discussion or consultation with a third reviewer. Study assessment was conducted in DistillerSR (Evidence Partners, Ottawa, Canada), where detailed records were kept of all included and excluded studies.

For KQs 1 and 3 (benefits and harms of screening), we included RCTs of primary care (or comparable broad healthcare-based) adult populations (age ≥19), including pregnant people, investigating the benefits or harms of brief screening interventions for depression, anxiety, or suicide risk. For KQ1, we included studies in which the control group was also screened, but the screening results were not given to the participants' primary care clinician (these were considered KQ1a studies). In addition, we included studies with additional components beyond screening, such as referral support, training in diagnosis or management, and patient materials.

For KQ 2 (test accuracy), we limited inclusion to only the most widely used or recommended screening tools for anxiety and depression but had no restriction on specific tools for suicide risk screening. For depression screening instruments, we included ESRs of the following tools: Patient Health Questionnaire (PHQ), any version; Center for Epidemiologic Studies Depression Scale (CES-D); Edinburgh Postpartum Depression Scale (EPDS) for perinatal persons. We additionally included any primary studies of the Geriatric Depression Scale (GDS) for older adults. For anxiety, we included primary studies for the following screening instruments: Generalized Anxiety Disorder scale (GAD), in any form; PHQ Anxiety scale; EPDS-Anxiety subscale, for perinatal persons; Geriatric Anxiety Inventory (GAI) and Geriatric Anxiety Scale (GAS) for older adults. For suicide screening, we included primary studies of any brief tools. **Appendix A Tables 3–12** provide an overview of the included screening instruments for KQ2.

For KQ4 and 5 (benefits and harms of treatment) of anxiety and suicide risk, we included RCTs of psychological, pharmacological, or combination interventions compared to control conditions (e.g., placebo, usual care, wait list or attention control conditions). For anxiety and suicide risk we planned to initially limit inclusion to RCTs in which participants were recruited from a primary care or comparable health care settings. If evidence was insufficient when limited to primary care-based recruitment, we planned to expand the scope to include recruitment from other non-acute settings for suicide prevention treatment (e.g., recruitment from mental health settings), and to expanded to include ESRs of treatment for anxiety. In both cases, the primary care-based evidence was limited so we expanded our scope as planned. For the benefits and harms of anxiety treatment, we included only ESR results from broad analyses (e.g., not broken down or limited by intervention type or format, specific measures, or type of control group) and

limited the examination of effect modification to publication bias and study quality/risk of bias. For the benefits and harms of suicide prevention treatment, we excluded studies that recruited patients from emergency or inpatient settings who were in the midst of an acute suicidal crisis, due to limited applicability of the findings to patients who would be identified through screening in primary care settings. For all conditions we excluded studies *limited to* people with comorbid medical and mental health conditions such as cancer, cardiovascular disease, substance use disorders, and serious mental illnesses.

We used ESRs to address the benefits (KQ4) and harms (KQ5) of psychological, pharmacological, and combined treatment of depression, due to the extremely large volume of literature and the maturity of the evidence base. Given the large number of reviews that met our eligibility criteria for these KQs, we adapted the decision tool developed by Pollack and colleagues¹³⁹ to identify the most current and comprehensive evidence. As per Pollack and colleagues methods, we first focused on Cochrane reviews, followed by reviewing nonoverlapping, non-Cochrane reviews. 139 Our adaptation was that for ESRs of psychological treatment, rather than focusing on Cochrane reviews, we focused first on ESRs utilizing a comprehensive database of studies of the psychological treatment of depression developed and maintained by Cuijpers and colleagues. 140 The Cuijpers database used a comprehensive search strategy and transparent, standardized methods for data extraction and coding, risk of bias assessment, and effect size calculation, ¹⁴⁰ and incorporated more contemporary trials than Cochrane reviews for this body of literature. This database is updated annually. Among the reviews based on the Cuipers database, we used only the most recently reported effect size for any outcome or analysis. Outside of Cochrane and Cuijpers ESRs, we included only the most comprehensive or recent ESR when multiple relevant reviews covered the same outcome for the same body of literature. For analyses examining effects in specific populations, we focused on analyses of groups based on age, sex or gender, race or ethnicity, sexual orientation, and socioeconomic status.

Finally, for harms of pharmacologic treatment (KQ5) of anxiety and depression, we also included large observational studies published after the search window of ESRs that included observational studies. We only included observational studies addressing serious harms, including death, suicide attempts, and events likely to require medical treatment.

Quality Assessment and Data Abstraction

We used several tools to assess and rate the credibility of both primary studies and ESRs under consideration for inclusion (**Appendix A Table 13**).

We used study quality rating standards from the USPSTF manual. ¹⁴¹ For primary research, two reviewers independently rated the studies' methodological quality using USPSTF design-specific criteria (**Appendix A Table 13**). ¹⁴¹ Studies were rated as "good," "fair," or "poor," and discrepancies between raters were resolved by discussion or consultation with the larger review team. Good-quality studies were those that met nearly all of the specified quality criteria (e.g., comparable groups were assembled initially and maintained throughout the study and followup was approximately 90% or higher). Because mental health outcomes are assessed through patient

self-report, good quality studies used either blinded, structured interviews or questionnaires completed without an interviewer's assistance. Fair-quality studies did not meet these criteria but did not have serious threats to their internal validity related to their design, execution, or reporting. Poor-quality studies typically had several important limitations, including at least one of the following risks of bias: very high attrition (generally >40%), differential attrition between intervention arms (generally >20%); substantial lack of baseline comparability between groups without adjustment; or issues in trial conduct, analysis, or reporting of results (e.g., possible selective reporting, inappropriate exclusion of participants from analyses, questionable validity of randomization and allocation concealment procedures, or data for relevant outcomes not collected systematically). Studies rated as poor quality were excluded from the review.

ESRs of benefits and harms of treatment were rated as "good" if they were recent, relevant reviews with comprehensive sources and search strategies; had explicit and relevant selection criteria; reported a standard appraisal of included studies; and had valid conclusions. We rated them as "fair" if they were not clearly biased but lacked comprehensive sources or search strategies or did not report a standard appraisal of included studies, but these limitations seemed unlikely to introduce bias for the aim of the specific review. For example, some individual patient data meta-analyses relied on sources such as studies in a registry or submitted to the FDA, with the goal of examining effect modification (rather than searching multiple databases as would typically be expected). Also, individual patient data meta-analyses generally did not report a standard appraisal of the included studies, but we considered them likely unbiased for their purpose of examining effect modification. Similarly, ESRs using a cohort of studies based on an FDA database to examine publication bias were included even if they did not report standard appraisal of the included studies. We assigned a "poor" rating and excluded ESRs that were outdated, irrelevant, or biased, without comprehensive and systematic search for studies, explicit selection criteria, or, with the exceptions noted above, standard appraisal of studies. For ESRs, a single reviewer conducted the quality assessment and only ESRs that were rated as poor quality by the first rater were rated by a second reviewer. Discrepancies were resolved by discussion or consultation with the larger review team.

For instrument accuracy studies, we used ROBIS¹⁴² to evaluate the risk of bias for ESRs, and QUADAS-2¹⁴³ to evaluate the risk of bias of primary diagnostic accuracy studies. We ultimately rated studies and ESRs as "good", "fair", or "poor" quality. Studies and ESRs were evaluated independently by two reviewers, and if deemed by both reviewers to have a high risk of bias, they were rated "poor" and excluded.

We abstracted data from each included review and primary study into detailed abstraction forms using DistillerSR (Evidence Partners, Ottawa, Canada). For all included evidence, one reviewer completed primary data abstraction, and a second reviewer checked all data for accuracy and completeness.

For ESRs we abstracted aim, inclusion criteria, and detailed results for the main findings of outcomes included in our Research Plan. We stratified results for specific populations listed in the Research Plan for the outcome of depression symptoms (i.e., pregnant and postpartum persons, older adults, and individuals identified through population-based screening in primary care or comparable community settings, and subgroups based on age, sex or gender, race or

ethnicity, sexual orientation, and socioeconomic status). For other outcomes, stratified analyses were narratively summarized. Similarly, detailed results for effect modification analyses were only abstracted for the outcome depression symptoms and were narratively summarized for other outcomes.

Data Synthesis and Analysis

We synthesized findings using text, tables, and figures; where possible we conducted quantitative syntheses with meta-analysis. We used Stata 16.1 (StataCorp LLC, College Station, TX). All significance testing was 2-sided, and results were considered statistically significant if the p-value was 0.05 or less.

For meta-analysis of primary research trials (KQ1, KQ4), we used the restricted maximum likelihood model with the Knapp-Hartung correction for small numbers of studies. 144, 145 When studies included multiple intervention groups, we used the single most intensive or comprehensive intervention group per study in the meta-analysis. For dichotomous outcomes, we used study-reported adjusted risk rations (RRs) if available and calculated unadjusted RRs if adjusted results were not reported. For continuous measures, we used change from baseline in each group as the measure for analysis. We pooled between-group standardized mean differences (Hedges' g) because studies used a variety of specific measures. Where there was evidence of effect modification, our primary analyses were stratified by study population.

For meta-analysis of KQ2, data from 2-by-2 contingency tables were analyzed using a bivariate model, which modeled sensitivity and specificity simultaneously. If there were not enough studies to use the bivariate model, sensitivity and specificity were pooled separately, using random effects models with the DerSimonian & Laird method. We did not quantitatively pool results when data were limited to fewer than three studies. When quantitative analyses were not possible, we used summary tables and forest plots to provide a graphical summary of results. For KQ2 studies that only conducted reference standard interviews with a subset of participants who screened negative, we extrapolated based on the proportions in the subgroup that met the diagnostic criteria to estimate sensitivity and specificity of the full sample.

For all meta-analysis, we assessed the presence of statistical heterogeneity among the studies using the I^2 statistic. When analyses found large statistical heterogeneity, we suggest using the 95% CI or range of estimates across the individual studies as opposed to point estimates. However, the high statistical heterogeneity for specificity is in partly due to the high degree of precision around estimates from individual studies.

For evidence from ESRs, we display pooled results in forest plots as reported in the ESRs. We used placebo-controlled comparisons if available. We accepted only RCT evidence for benefits of treatment (KQ4), but both RCT and observational evidence were eligible for harms of pharmacotherapy (KQ5). For results derived from observational studies, a parenthetical note is included in the forest plot.

Grading the Strength of the Body of Evidence

We graded the strength of the overall body of evidence for each KQ within each condition. We adapted the Evidence-based Practice Center (EPC) approach, ¹⁴⁷ which is based on a system developed by the Grading of Recommendations Assessment, Development and Evaluation Working Group. ¹⁴⁸ Our method explicitly addresses four of the five EPC-required domains: consistency (similarity of effect direction and size), precision (degree of certainty around an estimate), reporting bias (potential for bias related to publication, selective outcome reporting, or selective analysis reporting), and study quality (i.e., study limitations). We did not address the fifth required domain—directness—as it is implied in the structure of the KQs (i.e., pertains to whether the evidence links the interventions directly to a health outcome).

Consistency was rated as reasonably consistent, inconsistent, or not applicable (e.g., single study). Precision was rated as reasonably precise, imprecise, or not applicable (e.g., no evidence). The body-of-evidence limitations reflect potential reporting bias, quality of the individual studies, and other important restrictions in answering the overall KQ (e.g., lack of replication of interventions, nonreporting of outcomes important to patients).

We graded the overall strength of evidence as high, moderate, or low. "High" indicates high confidence that the evidence reflects the true effect and that further research is very unlikely to change our confidence in the estimate of effects. "Moderate" indicates moderate confidence that the evidence reflects the true effect and that further research may change our confidence in the estimate of effect and may change the estimate. "Low" indicates low confidence that the evidence reflects the true effect and that further research is likely to change our confidence in the estimate of effect and is likely to change the estimate. A grade of "insufficient" indicates that evidence is either unavailable or does not permit estimation of an effect. We developed our overall strength-of-evidence grade based on consensus discussion involving at least two reviewers.

Expert Review and Public Comment

A draft Research Plan was posted on the USPSTF Web site for public comment from May 7 to June 3, 2020. The USPSTF received comments regarding eligible populations, examination of subpopulations, outcomes, eligible settings, and requests for clarifications of language or approach. Commenters requested the inclusion of studies limited to persons with disabilities, medical conditions, and mental health conditions other than depression, anxiety, and increased suicide risk. In response to public comment, the USPSTF included studies that enroll participants with the conditions listed above; however, studies *limited to* participants with these conditions will not be included due to lack of broad applicability to primary care populations. Additionally, the USPSTF added a priori subpopulations of interest for detailed examination if data were available. Pregnancy outcomes were added, such as preterm birth, and a contextual question was added to address intermediate process outcomes such as appropriate diagnosis, treatment initiation, and treatment engagement. Another change in response to comments was the inclusion of studies in emergency department settings if the screening is broadly applied (e.g., not limited to persons in the midst of a mental health crisis). Finally, selected text was edited for clarity. In

addition, the draft evidence report was posted on the USPSTF Website for public comment from September 20 through October 18, 2022. In response to comments received, we corrected minor errors, adopted several suggested wording changes, provided some additional requested information or detail, and evaluated studies suggested for possible inclusion (but found that none met our inclusion criteria).

USPSTF Involvement

The authors worked with USPSTF at key points throughout the review process to develop and refine the analytic framework and key questions and to resolve issues pertaining to scope for the final evidence synthesis. This research was funded by the Agency for Healthcare Research and Quality (AHRQ) under a contract to support the work of the USPSTF. AHRQ staff provided oversight for the project, reviewed the draft report, and facilitated external review of the draft evidence synthesis. However, the authors are solely responsible for the content.

Chapter 3. Results

Overview of Included Studies

The results for this review will be presented by condition: depression, anxiety, and suicide risk. Within each condition, results are organized by KQ.

We reviewed 23,497 abstracts and assessed 1237 full-text articles for inclusion (Appendix B Figure 1). Overall, we included 185 original research studies or ESRs (reported in 231 publications) across conditions and KOs. This includes 99 primary studies and 86 existing systematic reviews, which collectively include approximately 5000 studies and 10.6 million participants (Figure 2). For depression we included a total of 105 studies [32 original studies (n=385,607) and 73 ESRs (including approximately 2,138 studies and an estimated 9.8 million participants), including the following: KQ1 included 17 RCTs, KQ2 included 14 primary studies and 10 ESRs; KQ3 included 1 RCT, KQ4 included 39 ESRs, and KQ5 included 27 ESRs (reported in 34 publications) and 1 cohort study. For anxiety, we included 59 studies [40 original studies (n=275,489) and 19 ESRs (including approximately 483 studies and an estimated 81,507 participants)] including the following: KQ1 included 2 RCTs, KQ2 included 10 studies, KQ3 had no included studies, KQ4 included 26 primary studies and 18 ESRs, and KQ5 included 3 RCTs, 8 ESRs, and 2 case-control studies. For suicide risk, we included 27 original studies (n=24,826), including the following: For KQ1, we included 1 RCT, KQ2 included 3 primary studies, KQ3 included 1 RCT, KQ4 included 23 RCTs, KQ5 had no additional included studies. The full lists of included studies (by condition) and excluded studies (with reasons for exclusion) are available in **Appendix C** and **Appendix D**, respectively.

Depression

KQ1. Do Depression Screening Programs in Primary Care or Comparable Settings Result in Improved Health Outcomes in Adults, Including Pregnant and Postpartum Persons?

KQ1a. Does Sending Depression Screening Test Results to Providers (With or Without Additional Care Management Supports) Result in Improved Health Outcomes?

Summary

Seventeen trials (reported in 28 publications) examined depression screening, ¹⁴⁹⁻¹⁶⁴ including one that examined screening for depression and several other conditions ¹⁶⁵ (**Table 8**). The included trials covered general adult, ^{149-153, 165} older adult, ¹⁵⁴⁻¹⁵⁷ and perinatal populations. ¹⁵⁸⁻¹⁶⁴ Evidence supported the benefits of screening for depression (**Table 9**). For example, screening interventions, most of which also included other care management components, were associated

with a lower prevalence of depression or clinically important depressive symptomatology (OR, 0.60 [95% CI, 0.50 to 0.73]; 8 RCTs [n=10,244]; I^2 =0%), and, among participants above a specified symptom level at baseline, a greater likelihood of remission or falling below a specified level of depression symptomatology (OR, 1.58 [95% CI, 1.23 to 2.02]; 8 RCTs [n=2,302]; I^2 =0%) at 6 months post-baseline or postpartum (or the closest followup to 6 months).

Study Characteristics

Seventeen studies (n=18,437) examined the benefits of screening for depression, ¹⁴⁹⁻¹⁶⁵ including one that also screened for symptoms of anxiety, sleep problems, pain, or fatigue and enrolled patients endorsing any of these concerns (**Table 8**). Six of the included studies covered general adult populations, ^{149-153, 165} four were limited to older adults, ¹⁵⁴⁻¹⁵⁷ six were limited to postpartum patients (generally between 2 and 12 weeks postpartum), ^{158-162, 164} and one was limited to pregnant patients. 163 Only four 153, 159, 160, 162 of the included studies had a control group that was not screened for depression and are considered KQ1 studies (Figure 3). The remaining studies screened all participants but only gave the screening results to clinicians of intervention group participants, meeting criteria for KQ1a. Studies meeting criteria for KQ1 and KQ1a are combined and not discussed separately. Nine^{149-152, 154-157, 165} of the included studies only enrolled patients who screened positive for depression. The remaining eight studies included all patients, regardless of the depression screening results, ^{153, 158-164} including all of the studies conducted in perinatal populations. All of the studies used some type of individual outreach from a predefined pool of potentially eligible persons for study recruitment, typically patients who were visiting or were registered with participating clinicians or clinics; none relied on interested individuals to contact the study in order to join the study. All but two 162, 165 of the included studies were also included in the previous USPSTF review on screening for depression.¹

Nine of the studies were conducted in the US, ¹⁴⁹⁻¹⁵³, ¹⁵⁵, ¹⁵⁷, ¹⁶⁴ and the remaining were conducted in the UK (among postpartum patients), ¹⁶⁰, ¹⁶¹ Hong Kong (among postpartum patients), ¹⁵⁹ or Northern European countries (covering older adult, ¹⁵⁴, ¹⁵⁶ postpartum, ¹⁵⁸, ¹⁶² and pregnant ¹⁶³ patients). Only one of the studies conducted in the US was focused on a perinatal population, conducted among postpartum patients ¹⁶⁴; the remaining US-based studies covered general ¹⁴⁹⁻¹⁵³, ¹⁶⁵ and older ¹⁵⁵, ¹⁵⁷ adult populations. All studies took place in primary care, general practice, OB-GYN, or other maternal/child wellness contexts.

Information about the included samples is summarized in **Table 10** (see **Appendix E Table 1** for details by study). Across all 17 studies, the average age of participants was 38.2 and this varied by target population. Ninety-three percent of all participants were women; and a majority were women even among studies focused on general adult populations (73% women) and older adults (66% women). Among the nine studies conducted in the US, the percent of participants who were Black ranged from 7.1 to 51.2 (among the six studies reporting), the percent who were Hispanic/Latino ranged from 4.5 to 59.3 (among four reporting), and the percent who were White ranged from 29 to 94.1 (among the six reporting). Only one study reported the percent of participants of Asian descent, and none reported the percent who were Native American or Alaska Native. Three studies had a relatively high proportion of Black participants, with 49.3 percent adults). One study 153 had a relatively high proportion of Hispanic/Latino participants

(59.3%, general adult population). One study focused on primary care patients in rural clinics¹⁴⁹ and three had samples who were largely economically disadvantaged, as evidenced by being on Medicaid or uninsured and below the poverty line, ¹⁵⁰ being medically indigent¹⁵⁵ or having low annual income levels (e.g., 76% earning less than \$17,000 in the late 1990s). ¹⁵³

The included interventions were very heterogeneous (**Table 11, Appendix E Table 2**). Four trials studied the effects of screening (or receipt of screening results) with little or no further training or intervention components, conducted in general, ^{153, 149, 165} and postpartum ¹⁵⁹ populations. ¹⁶³ In these studies, primary care clinicians typically confirmed the diagnosis and made decisions about the need for treatment according to their usual approach. Additional components beyond screening variously offered in other studies included training and materials to improve clinicians' knowledge and skills surrounding diagnosis and treatment of depression, facilitation or improvement of the referral process, and patient-specific treatment recommendations based on screening results. Four studies offered one-on-one psychological counseling, medication adherence counseling, or symptom monitoring sessions by specially trained staff. ^{151, 152, 164, 156} Three of these included regular monitoring both of symptoms and medication use as well counseling sessions. ^{151, 152, 164}

Four studies were rated as good quality^{151, 156, 165} and the remaining were rated as fair quality. The most common issue that warranted a "fair" rating was attrition higher than ten percent. Some fair-quality studies had few other concerns besides attrition (i.e., all or most of the following: adequate randomization methods, baseline comparability between groups, blinding of outcomes assessment, conservative handling of missing data, acceptable statistical methods, and no apparent selective reporting of outcomes). ^{152, 157, 161} Other common issues among fair-quality studies were lack of information about whether allocation was blinded and small sample sizes leading to uncertainty about baseline comparability between groups. One of the studies used a quasi-experimental design which assigned two comparable municipalities in Norway to be intervention and control areas, ¹⁵⁸ but the remaining studies were either individual or cluster-randomized trials.

Results

Detailed results for all outcomes are reported in **Appendix E Tables**.

Depression Outcomes

Sixteen of the seventeen studies reported the percent of patients who (a) met criteria for a depression diagnosis or were above a specified symptom score at followup ("prevalence," **Appendix E Table 3**), (b) did not meet criteria for a depressive disorder or were below a specified symptom score at followup ("remission," **Appendix E Table 4**), or (c) showed a prespecified level of symptom reduction, such as a certain number of points or a percentage decline relative to their baseline score ("response," **Appendix E Table 5**). Pooled results for the first two of these are shown in **Table 9**. Pooled analyses showed that screening programs were associated with a lower prevalence of depression compared with no screening or no screening results being given to participants' clinicians (OR, 0.60 [95% CI, 0.50 to 0.73]; 8 RCTs [n=10,244]; $I^2=0\%$), and, among participants above a specified symptom level at baseline, a

greater likelihood of remission (OR, 1.58 [95% CI, 1.23 to 2.02]; 8 RCTs [n=2,302]; I^2 =0%) at 6 months post-baseline or 6 months postpartum (or the closest followup timepoint to 6 months). Absolute prevalence and remission rates were highly variable, presumably reflecting differences in how the outcome was measured and differences among the study samples. At followup, depression prevalence ranged from 2.5 percent to 67 percent in the control groups and from 0.6 percent to 62 percent in the intervention groups; the median (interquartile range) absolute difference in percentage points between groups was -5.2 (-6.8 to -2.0), favoring the screening groups. Depression remission ranged from 11.7 percent to 66 percent in the control groups and from 13.2 percent to 78.1 percent in the screening groups; the median (interquartile range) absolute difference in percentage points between groups was 7.2 (2.9 to 15.2), favoring the screening groups.

We also conducted a combined analysis, in which remission was entered if it was reported, prevalence (reversed) if remission was not reported, and the percent of participants meeting criteria for a "response" to treatment (typically 50% reduction in symptoms) if neither remission nor prevalence were reported (Figure 4). The combined analysis also demonstrated that the screening programs were associated with a 63 percent increase in the odds of improved depression (OR, 1.63 [95% CI, 1.37 to 1.95]; 16 RCTs [n=8,448]; $I^2=0\%$). The most robust evidence is among general adult and postpartum populations. Only one trial was limited to pregnant persons, but those findings were consistent with the findings among general and postpartum populations. Among studies of general, postpartum, and pregnant patients, effect sizes were consistently in the direction of benefit, and many were statistically significant for at least one timepoint, particularly among perinatal women. The results in four trials limited to older adults (with lower age cutoffs ranging from 55 to 75 years) were inconsistent with point estimates on both sides of 1.0 and there were no studies reporting statistically significant differences between groups. Stratified analyses indicated statistically different pooled effects across populations and, in a separate analysis, that effect sizes were larger among trials that were not limited to people with symptoms of depression. These findings are discussed further below under "Effect modification and Findings in Specific Populations."

Thirteen studies also reported a continuous measure of the level of depression symptoms (**Figure 5**, **Appendix E Table 6**). ^{149-151, 154-161, 163, 165} All of the studies in perinatal patients reported greater reductions in depression symptoms in screening groups than the control groups at one or more time points. ^{158-161, 163} Differences between group were typically 1 to 3 points on the Edinburgh Postnatal Depression Scale (EPDS) at 6 to 26 weeks postpartum, and findings were statistically significant for one or more time points in all studies of perinatal women. Only one of the eight studies in non-perinatal populations found a statistically significantly greater reduction in depression symptoms, ¹⁵¹ although differences trended in the direction of a small benefit in most of the other studies. Several studies did not provide sufficiently detailed results for pooled analysis.

Other Mental Health Outcomes, Quality of Life, and Functioning

Some studies reported on anxiety (**Appendix E Table 7**), ^{161, 162, 165} broad mental health symptom levels (**Appendix E Table 7**), ^{159, 161} or quality of life (**Appendix E Table 8**). ^{150-152, 154, 156, 160-162} Consistent with the findings on depression symptoms, the studies limited to postpartum women

typically found small statistically significant benefits of the screening program, but the studies in general and older adults did not. One exception, however was that two studies in general adults with extensive screening supports both found improvements in mental health-related quality of life, as measure by the SF-36 mental health component scores. Two studies in older adults reported very similar effects on functioning in their screening and control groups (**Appendix E Table 9**). Table 9).

Other Health Outcomes

One study of older adults reported all-cause mortality (**Appendix E Table 10**). This study found fewer deaths in the screening group (5.8%) than in the control group (14.4%, OR, 0.36 [95% CI, 0.15-0.92]), however this was a small study with only 239 participants and 24 deaths. One study in postpartum women found no differences in the rate of hospitalization of their children or the child's body weight through age 18 months (**Appendix E Table 11**). 159

Effect Modification and Findings in Specific Populations

No studies reported subgroup analyses exploring results by gender. Only one study each reported findings by age group (in a study limited to adults age 75 years and older¹⁵⁶) and race/ethnicity. No differential impact was identified for any outcome in either of these studies. Among studies that were limited to specific populations, stratified analyses of the combined depression outcome (i.e., including remission/below a cutoff, response, or prevalence/above a cutoff [reversed]) indicated statistically significant differences among the populations tested, with larger effects in studies limited to pregnant or postpartum patients (p=0.005), and smaller effects in studies limited to older adults (p=0.007). However, study design differed across populations, as well as other features, making it impossible to determine whether the population or the other study features drove the association with effect size. For example, studies in perinatal women were also more likely to include unscreened control groups and not to restrict their samples to patients with depressive symptoms, a factor that was also associated with larger effect sizes in stratified analyses (p=0.01). In addition, the relatively small number of included studies warrants caution in interpreting meta-analytic differences by study characteristics.

Effects in Older Adults

The trials among general adult populations included older adults but none of them reported subgroup effects by age. However, one of the trials in general adults had an average age of 58, indicating that a substantial minority were at least age 60 and older. ¹⁵³ In this study, intervention group patients who were depressed at baseline were more likely to be in complete remission at followup than unscreened depressed patients. Specifically, 48 percent of screened participants had ≤1 symptom of depression compared to 27 percent of those not screened (p<0.05). Among the trials limited to older adults, only one used a measure of depression symptoms that was specifically designed for older adults. ¹⁵⁷ This may be an important limitation because older adults commonly suffer from loss of energy, sleep disturbance, and other somatic symptoms of depression that are due to aging or medical conditions, so general symptom severity instruments may be less sensitive to treatment response. Additionally, none of the trials in older adults offered individual psychological counseling by someone with training in psychological treatment

in older adults, and the participation in psychoeducational groups offered in two studies was less than 20 percent in both cases. ^{156, 157} Thus, interventions in the studies of older adults fell almost entirely to the primary care provider.

KQ2. Do Instruments to Screen for Depression Accurately Identify Adults, Including Pregnant and Postpartum Persons, With Depression, in Primary Care or Comparable Settings?

Summary

We included 14 primary studies $^{166-179}$ and 10 existing systematic reviews (ESRs) $^{180-189}$ that examined the test accuracy of screening for depression (**Tables 12 and 13**). The 14 primary studies covered multiple versions of the Geriatric Depression Scale (GDS); the GDS-15 was the most common version. The standard cutoff of ≥ 5 (to identify mild to severe depression) had an acceptable balance of sensitivity and specificity with the GDS-15 accurately identifying 94 percent of those with major depression and 81 percent of those without (**Figure 6**).

The ESRs we identified covered various versions of the PHQ, 2- and 3-item Whooley screening questions, CES-D, and EPDS (**Figure 7**). The PHQ-9 correctly identified 85 percent of those with major depression and 85 percent of those without major depression, at the standard cutoff of ≥10, when compared to a semi-structured interview reference standard (**Figure 8**, for a more detailed depiction of the evidence). At the standard cutoff of ≥2 and when compared to a semi-structured interview, the PHQ-2 was more sensitive than the PHQ-9, correctly identifying 91 percent of people with major depression. But specificity at that cutoff was lower, accurately identifying only 67 percent of people without depression. The Whooley, CES-D, and EPDS demonstrated accuracy comparable to the PHQ-2.

Study Characteristics of Primary Research Studies

Fourteen primary studies (n=8819) were included that provided test accuracy results for the Geriatric Depression Scale (GDS, **Table 12**). ¹⁶⁶⁻¹⁷⁹ None of these studies were included in the previous review, as the previous review only addressed screening instrument accuracy for pregnant individuals. The GDS-15 was the most common version, but several other versions were also included. Two studies were conducted in the US. ^{167, 174} The others were conducted in Norway, Sweden, the Netherlands, the United Kingdom, Spain, Portugal, Romania, Australia, the Republic of Korea, and Singapore. Sample size ranged from 105 to 4,253; most studies (k=10) analyzed a sample of 500 participants or less.

Ten studies explicitly excluded those with cognitive impairment or those scoring low on cognitive function tests (e.g., MMSE) (**Table 12**). All studies recruited adults aged 55, 60, or 65 years and older or assisted living residents. Mean age ranged from 69 to 85 years (k=13) (**Table 14**). Women were represented in higher proportions than men: 50 to 77 percent of participants were women. Race and ethnicity were sparsely reported (k=4). One study conducted in Singapore recruited only participants of Chinese (90%) or Malaysian and South Asian Indian

(10%) ethnicity¹⁶⁸ and another study in the UK recruited only participants of African Caribbean ethnicity. The two other studies reporting race or ethnicity recruited primarily White participants (85% and 90%). SES was variably reported; mean years of education ranged from 5.6 to 10 (k=3) and those with 12 or more years of education ranged from 65 to 69 percent (k=2).

All studies used a structured or semi-structured interview at no more than two weeks after the screener to diagnose depression. The most common interviews were the Structured Clinical Interview for DSM Disorders (SCID) (k=3), the Diagnostic Interview Schedule (DIS) (k=2), and the Mini International Neuropsychiatric Interview (MINI) (k=2); four studies did not report the specific interview used. The proportion of participants who were diagnosed with major depressive disorder ranged from 3.5 percent to 16.5 percent. Two studies did not use DSM to identify participants with major depression and instead defined depression as any symptom of depression based on ICD-10 (found in 10% of the sample)¹⁷⁰ and a depression score of 3 or more on the Geriatric Mental Scale (28.9%).^{170, 176}

Results of Primary Research Studies

GDS-15

Thirteen studies reported the accuracy of GDS-15 to detect major depressive disorder or depression. Reported cutoffs ranged from ≥ 0 to ≥ 14 , but the most common cutoff was ≥ 5 (k=8). The cutoff of ≥ 5 also had the best balance between sensitivity and specificity with a pooled sensitivity of 0.94 (95% CI, 0.85 to 0.98; I^2 =84.4%; k=7; n=5,655) and pooled specificity of 0.81 (95% CI, 0.70 to 0.89; I^2 =98.9%) to detect MDD (**Figure 6, Appendix E Table 12**). At a cutoff of ≥ 5 , sensitivity from seven individual studies ranged from 0.72 to 1.0 and specificity ranged from 0.53 to 0.95. Area under the curve (AUC) for the GDS-15 was reported in eight studies and ranged from 0.79 (95% CI, 0.73 to 0.85) to 0.98 (95% CI, 0.97 to 0.99) (**Appendix E Table 12**).

One additional study—with an aim to estimate the prevalence of depression in the Netherlands—needed extrapolation of their random sample of participants screening negative back to the full screened sample. After that adjustment, the study had the lowest sensitivity to detect MDD at a cutoff of \geq 5: 0.58 (95% CI, 0.54 to 0.62). The corresponding specificity was 0.91 (95% CI, 0.90 to 0.91) (**Appendix Table C**). With this study included in the meta-analysis (k=8; n=11,095), at a cutoff of \geq 5, the pooled sensitivity decreased and the pooled specificity increased: they were 0.92 (95% CI, 0.80 to 0.97; I^2 =94.8%) and 0.83 (95% CI, 0.73 to 0.89; I^2 =98.7%), respectively (pooled data not shown).

Lower cutoffs yielded higher sensitivity but lower specificity. Higher cutoffs were more variable but tended to yield higher specificities and lower sensitivities (**Figure 6, Appendix E Table 12**).

GDS-30

Four studies reported the accuracy of GDS-30 to detect major depressive disorder (MDD). Reported cutoffs ranged from ≥ 7 to ≥ 17 with only one cutoff used in more than one study (≥ 17). Sensitivity ranged from 0.55 at a cutoff of ≥ 11 to 1.0 at a cutoff of ≥ 15 and ≥ 17 (95% CI range,

0.38 to 1.0). Specificity was less variable and ranged from 0.67 at cutoff of \geq 7 and \geq 10 to 0.96 at a cutoff of \geq 15 (95% CI range, 0.62 to 0.99) (**Appendix E Table 12**). With few studies and few cutoffs reported, a consistent relationship between cutoff and test performance was not identified.

Other GDS Versions

Six other versions of the GDS were reported in four studies (**Appendix E Table 12**). These versions included a revised 10-item version referred to as the GDS-R, and versions with one, four, five, seven, and ten questions. None of these GDS versions were used in more than two studies. In one study, the versions with fewer questions had lower sensitivity and specificity when compared to longer versions of the GDS. ¹⁷¹ In another study, the single-item GDS did not perform well (sensitivity 0.18 [95% CI, 0.09 to .34]), but the test accuracy of the GDS-4, GDS-10, and GDS-15 were comparable to each other in that sample. ¹⁷⁹ The revised version (GDS-R) performed well in comparison to the GDS-15 and GDS-30, but the test performance of the GDS-R has not been replicated in other studies.

Study Characteristics of Existing Systematic Reviews

We included ten ESRs (estimated n=75,000) examining various versions of the PHQ, 2- and 3- item Whooley screening questions, CES-D, and EPDS (**Table 13**). ¹⁸⁰⁻¹⁸⁹ For the PHQ family of instruments, we included a series of IPD meta-analyses—all conducted by the same group using very similar methods. These reviews examined the accuracy of various versions of the PHQ among adults 18 years and older to screen for major depression. Participants could not be recruited from youth settings, psychiatric settings, or due to their symptoms of depression. Studies taking place in any country were eligible, although the majority took place in countries with a very high human development index. All studies were required to use either a fully structured (including the MINI) or semi-structured interview to determine the diagnosis of major depression; the interview also had to take place within 2 weeks of PHQ administration. The diagnosis of MDD or major depressive episode was determined by DSM or ICD criteria.

Results of Existing Systematic Reviews

PHQ-9

Linear Scoring

The IPD meta-analysis examining the linear scoring algorithm of the PHQ-9 included 100 studies (76 in very high HDI countries) with 44,503 participants. ¹⁸⁸ Thirty-seven studies took place in primary care or included a general population sample, but the majority took place in inpatient or outpatient specialty care (k=63). Among the 44,503 included participants, 4,541 were diagnosed with major depression (10.2%). ¹⁹⁰ IPD meta-analyses were conducted for PHQ cutoffs ranging from \geq 5 to \geq 15, grouped by the reference standard used (semi-structured, fully structured excluding the MINI, or the MINI). ¹⁹⁰

The standard cutoff for the PHQ-9 to identify depression is ≥10. The IPD meta-analysis confirmed a cutoff of 10 as yielding the best balance of sensitivity and specificity when compared to a semi-structured diagnostic interview (**Figure 8**). ¹⁹⁰ For studies using a semi-structured reference standard (k=47, n=11,234) and a PHQ-9 cutoff of ≥10, sensitivity was 0.85 (95% CI, 0.79 to 0.89) and specificity was 0.85 (95% CI, 0.82 to 0.87) (**Figure 8, Appendix E Table 13**). For studies that used a fully structured reference standard excluding the MINI (k=20, n=17,167) and a PHQ-9 cutoff of ≥10, sensitivity to detect major depression was 0.64 (95% CI, 0.53 to 0.74) and specificity was 0.88 (95% CI, 0.83 to 0.92) (**Figure 8, Appendix E Table 13**). For studies that used the MINI for a reference standard (k=33, n=16,102) and a PHQ-9 cutoff of ≥10, the sensitivity to detect major depression was 0.74 (95% CI, 0.67 to 0.79) and specificity was 0.89 (95% CI, 0.86 to 0.91) (**Figure 8, Appendix E Table 13**). The AUC for all reference standards ranged from 0.84 (fully structured, excluding the MINI) to 0.90 (semi-structured) (**Appendix E Table 13**). The authors noted that older age and male sex were associated with higher specificity. ¹⁸⁸

A systematic review reporting the accuracy of the PHQ-9 to identify prenatal or postnatal depression was also identified. This small review (including only 4 studies from the US) reported sensitivity and specificity consistent with the results of the IPD meta-analysis of PHQ-9 among adults 18 years and older. Sensitivity to identify prenatal or postnatal depression at a cutoff of \geq 10 (k=3) ranged from 0.77 to 0.85 and specificity ranged from 0.62 to 0.84.

Algorithm

The IPD meta-analysis examining the test accuracy of the PHQ-9 diagnostic algorithm included 54 studies (40 in very high HDI countries) with 16,688 participants. ¹⁸¹ Eighteen studies took place in primary care, but the majority took place in inpatient or outpatient specialty care (k=33). Two-thirds of participants (67%; n=11,130) were less than 60 years of age and 57 percent were women (n=9,512). Among the 16,688 included participants, 2,091 were diagnosed with major depression (12.5%). The diagnostic algorithm requires five or more items, each scored with 2 or more points, where at least one of these items is depressed mood or anhedonia. IPD meta-analyses were conducted for the standard algorithm scoring as well as modified scoring (only 1 point required for item 9: "Thoughts that you would be better off dead or of hurting yourself in some way"), grouped by the reference standard used (semi-structured, fully structured excluding the MINI, or the MINI). ¹⁸¹

For studies using a semi-structured reference standard (k=27, n=6,331) and the original scoring, sensitivity was 0.57 (95% CI, 0.49 to 0.64) and specificity was 0.95 (95% CI, 0.94 to 0.97) (**Figure 8, Appendix E Table 13**). ¹⁸¹ For studies that used a fully structured reference standard excluding the MINI (k=13, n=7,577) and the original scoring, sensitivity to detect major depression was 0.35 (95% CI, 0.26 to 0.46) and specificity was 0.95 (95% CI, 0.93 to 0.97) (**Figure 8, Appendix E Table 13**). For studies that used the MINI for a reference standard (k=15, n=2,952) and the original scoring, the sensitivity to detect major depression was 0.51 (95% CI, 0.49 to 0.53) and specificity was 0.97 (95% CI, 0.96 to 0.98) (**Figure 8, Appendix E Table 13**). The modified scoring resulted in marginally higher sensitivities and similar specificities (**Appendix E Table 13**). ¹⁸¹

PHQ-8

The IPD meta-analysis examining the test accuracy of the PHQ-8 included 54 studies with 16,742 participants. The PHQ-8 differs from the PHQ-9 only by omission of Item 9 ("Thoughts that you would be better off dead or of hurting yourself in some way"). Forty-six percent of participants were recruited from primary care and the remaining were recruited from inpatient or outpatient specialty care. Two-thirds of participants were less than 60 years of age (n=11,144; 67%) and 57 percent were women (n=9,552). Among the 16,742 included participants, 2,097 were diagnosed with major depression (12.5%). IPD meta-analyses were conducted for PHQ-8 cutoffs ranging from ≥9 to ≥15, grouped by the reference standard used (semi-structured, fully structured excluding the MINI, or the MINI). 186

As found for the PHQ-9, the cutoff yielding the best balance of sensitivity and specificity for the PHQ-8 was ≥ 10 (**Figure 8**). For studies using a semi-structured reference standard (k=27, n=6,362) and a PHQ-8 cutoff of ≥ 10 , sensitivity was 0.86 (95% CI, 0.80 to 0.90) and specificity was 0.86 (95% CI, 0.83 to 0.89) (**Figure 8, Appendix E Table 13**). ¹⁸⁶ For studies that used a fully structured reference standard excluding the MINI (k=13, n=7,596) and a PHQ-8 cutoff of ≥ 10 , sensitivity to detect major depression was 0.63 (95% CI, 0.52 to 0.72) and specificity was 0.86 (95% CI, 0.81 to 0.90) (**Appendix E Table 13**). For studies that used the MINI for a reference standard (k=14, n=2,784) and a PHQ-8 cutoff of ≥ 10 , the sensitivity to detect major depression was 0.72 (95% CI, 0.63 to 0.79) and specificity was 0.88 (95% CI, 0.84 to 0.91) (**Appendix E Table 13**). The AUC for all reference standards ranged from 0.852 (fully structured, excluding the MINI) to 0.930 (semi-structured) (**Appendix E Table 13**). ¹⁸⁶

PHQ-4

The IPD meta-analysis examining the test accuracy of the PHQ-4 included 75 studies (51 from very high HDI countries) with 34,698 participants. The PHQ-4 is comprised of four items from the PHQ-9: depressed mood, loss of interest/pleasure, low self-esteem/guilt, and psychomotor agitation. Thirty-one studies recruited participants from the general population or primary care. The age of participants ranged from 18 to 98 years with a mean of 48 years and 59 percent were women (n=20,678). Among the 34,698 included participants, 3,392 were diagnosed with major depression (9.8%). IPD meta-analyses were conducted for PHQ-4 cutoffs ranging from \geq 1 to \geq 12, grouped by the reference standard used (semi-structured, fully structured excluding the MINI, or the MINI). 187

The optimal cutoff for the PHQ-4 was identified as \geq 4. For studies using a semi-structured reference standard (k=29, n=7,719) and an PHQ-4 cutoff of \geq 2, sensitivity was 0.88 (95% CI, 0.81 to 0.93) and specificity was 0.79 (95% CI, 0.74 to 0.83) (**Figure 8, Appendix E Table 13**). For studies that used a fully structured reference standard excluding the MINI (k=15, n=12,109) and a PHQ-4 cutoff of \geq 2, sensitivity to detect major depression was 0.68 (95% CI, 0.56 to 0.78) and specificity was 0.85 (95% CI, 0.78 to 0.90) (**Figure 8, Appendix E Table 13**). For studies that used the MINI for a reference standard (k=31, n=14,870) and a PHQ-4 cutoff of \geq 2, the sensitivity to detect major depression was 0.80 (95% CI, 0.73 to 0.85) and specificity was 0.83 (95% CI, 0.80 to 0.86) (**Figure 8, Appendix E Table 13**). The AUC was not reported. ¹⁸⁷

PHQ-2

The IPD meta-analysis examining the test accuracy of the PHQ-2 included 100 studies (74 from very high HDI countries) with 44,318 participants. ¹⁸³ The PHQ-2 is comprised of the first two items of the PHQ-9 ("Little interest or pleasure in doing things" and "Feeling down, depressed, or hopeless"). 14,450 of participants were recruited from primary care (33%), but nearly as many were recruited from inpatient or outpatient specialty care (n=14,063; 32%). Seventy-two percent of participants were less than 60 years of age (n=31,739) and 59 percent were women (n=26,034). Among the 44,318 included participants, 4,572 were diagnosed with major depression (10.3%). IPD meta-analyses were conducted for PHQ-2 cutoffs ranging from ≥1 to ≥6, grouped by the reference standard used (semi-structured, fully structured excluding the MINI, or the MINI). ¹⁸³

Optimal cutoffs for the PHQ-2 have been identified as ≥ 2 or ≥ 3 , with a cutoff of ≥ 2 favoring sensitivity over specificity. For studies using a semi-structured reference standard (k=48, n=11,703) and an PHQ-2 cutoff of ≥ 2 , sensitivity was 0.91 (95% CI, 0.88 to 0.94) and specificity was 0.67 (95% CI, 0.64 to 0.71) (**Figure 8, Appendix E Table 13**). ¹⁸³ For studies that used a fully structured reference standard excluding the MINI (k=20, n=17,319) and a PHQ-2 cutoff of ≥ 2 , sensitivity to detect major depression was 0.82 (95% CI, 0.75 to 0.87) and specificity was 0.71 (95% CI, 0.63 to 0.77) (**Figure 8, Appendix E Table 13**). For studies that used the MINI for a reference standard (k=32, n=15,296) and a PHQ-2 cutoff of ≥ 2 , the sensitivity to detect major depression was 0.89 (95% CI, 0.84 to 0.92) and specificity was 0.68 (95% CI, 0.64 to 0.73) (**Figure 8, Appendix E Table 13**). At a cutoff of ≥ 3 , sensitivity among reference standards ranged from 0.53 to 0.72 and specificity ranged from 0.85 to 0.89 (**Appendix E Table 13**). The AUC for all reference standards ranged from 0.82 (fully structured, excluding the MINI) to 0.88 (semi-structured). ¹⁸³

Sequential Administration of the PHQ-2 and PHQ-9

The systematic review and IPD meta-analysis identified for the PHQ-2 also examined the PHQ-2 in combination with the PHQ-9 (i.e., the PHQ-9 is administered if the PQH-2 is positive). ¹⁸³ Forty-four studies using a semi-structured reference standard with 10,627 participants were included. Of those participants, 1,361 were diagnosed with major depression (12.8). ¹⁸³ Using a cutoff of \geq 2 for the PHQ-2 in combination with the PHQ-9 and a cutoff of \geq 10, sensitivity to detect major depression was 0.82 (95% CI, 0.76 to 0.86) and specificity was 0.87 (95% CI, 0.84 to 0.89) (**Figure 8, Appendix Table E**). ¹⁸³ Versus the PHQ-9 alone, the difference in sensitivity was -0.04 (95% CI, -0.09 to 0.01) and the difference in specificity was 0.02 (95% CI, 0.00 to 0.03). ¹⁸³

Whooley

We identified two systematic reviews examining the accuracy of the Whooley questions to screen for major depression, one including all adults¹⁸⁰ and one limited to prenatal women.¹⁸⁹ Two- and three-item Whooley questions were included.

The systematic review examining all adult populations included 10 studies with 4,618 participants. Of those 4,618 participants, 602 had depression (13.0%). The diagnosis of depression had to be made using DSM or ICD criteria. Five of the studies recruited participants from primary care. Nine studies reported the percent of female participants, ranging from 3 to 100 percent of participants (35% overall). The pooled sensitivity to detect major depression was 0.95 (95% CI, 0.88 to 0.97) and the pooled specificity was 0.65 (95% CI, 0.56 to 0.74) (**Figure 8**, **Appendix E Table 13**). Among the five studies conducted in primary care, the pooled sensitivity was 0.96 (95% CI, 0.91 to 0.98) and the pooled specificity was 0.61 (95% CI, 0.48 to 0.73).

The systematic review examining only prenatal populations included five studies with 1,402 participants (one study conducted in primary care was removed from their main analysis as an outlier and is not discussed). ¹⁸⁹ Of those participants, 115 were diagnosed with depression (9.6%). The diagnosis of depression was made using DSM-IV and DSM-5 criteria in four studies; one study did not report the diagnostic criteria used. The pooled sensitivity of the Whooley questions to detect major depression was 0.95 (95% CI, 0.81 to 0.99) and pooled specificity was 0.60 (95% CI, 0.44 to 0.74). ¹⁸⁹

CES-D

We identified one systematic review examining the accuracy of the CES-D.¹⁸⁴ The review included 28 studies with 10,617 participants. Studies had to be conducted among participants in primary care or the general population. Eleven studies recruited only older adults and six recruited only adolescents. The diagnosis of major depression was made using DSM or ICD criteria, most commonly using the DIS, SCID, CIDI, and MINI. Of the 10,617 participants, 807 had depression (7.6%; range from individual studies, 1.8 to 37.9%).¹⁸⁴

To detect major depression using the standard cutoff of ≥ 16 , the CES-D had a pooled sensitivity of 0.87 (95% CI, 0.82 to 0.91) and a pooled specificity of 0.70 (95% CI, 0.65 to 0.75) (**Figure 8, Appendix E Table 13**). Higher cutoffs ($\geq 20, \geq 22$) yielded lower sensitivities and higher specificities. The AUC for the CES-D to detect major depression was 0.87. The authors noted that test accuracy was lower among younger age groups, but the age covariate was not statistically significant. 184

EPDS

We included one recent systematic review and IPD meta-analysis examining the test accuracy of the EPDS to screen for major depression among pregnant or post-partum persons (within 12 months of giving birth), conducted by the same group who did the IPD meta-analyses for the PHQ instruments. Like the others, this review was also limited to participants who were 18 years or older. Participants could not be previously identified as having possible depression or be receiving psychiatric assessment or care. A total of 58 studies with 15,557 participants were included. Of the included 58 studies, 25 were conducted with pregnant persons, 30 with postpartum persons, and three with both. Studies taking place in any country were eligible; three fifths (62%) took place in very high HDI countries (k=36). Among the 15,557 included participants, 2,069 were diagnosed with major depression (13.3%). All studies were required to

use either a fully structured (including the MINI) or semi-structured interview to determine the diagnosis of major depression; the interview also had to take place within 2 weeks of EPDS administration. IPD meta-analyses were conducted for EPDS cutoffs ranging from \geq 7 to \geq 15, grouped by the reference standard used (semi-structured, fully structured excluding the MINI, or the MINI). ¹⁸²

The IPD meta-analysis determined that an EPDS cutoff of ≥11 yielded the best balance of sensitivity and specificity (**Figure 8**). ¹⁸² For studies using a semi-structured reference standard (k=36, n=9,066) and an EPDS cutoff of 11, sensitivity was 0.81 (95% CI, 0.75 to 0.87) and specificity was 0.88 (95% CI, 0.85 to 0.91) (**Figure 8, Appendix E Table 13**). With the same reference standard and an EPDS cutoff of ≥12, which is a standard cutoff, sensitivity to detect major depression was 0.75 (95% CI, 0.67 to 0.81) and specificity was 0.92 (95% CI, 0.89 to 0.94) (**Appendix E Table 13**). Sensitivity and specificity estimates varied sightly with the use of the MINI and other fully structured reference standards, but generally remained in the same ranges. The AUC for all reference standards ranged from 0.890 (MINI) to 0.924 (fully structured, excluding the MINI) (**Appendix E Table 13**). The authors also noted that the test accuracy did not significantly change when EPDS administration occurred in the postpartum or pregnant period. ¹⁸²

KQ3. What Are the Harms Associated With Screening for Depression in Primary Care or Comparable Settings in Adults, Including Pregnant and Postpartum Persons?

Only one depression screening study reported on harms (**Table 8**). ¹⁵⁹ This study, conducted in Hong Kong among post-partum patients, reported that there were no adverse events in either group. Across all depression screening studies included for KQ1, there was no pattern of effects indicating that screening might paradoxically worsen any outcomes the interventions were aiming to benefit (**Appendix E Table 14**).

KQ4. Does Treatment of Depression (Psychotherapy or Pharmacotherapy) Result in Improved Health Outcomes in Adults, Including Pregnant and Postpartum Persons?

Summary

We included 39 ESRs (reported in 41 publications) of treatment for depression, 30 addressing psychological treatment (**Table 15**)¹⁹¹⁻²²⁰ and ten ESRs addressing pharmacologic treatment (**Table 16**).^{212, 221-232} One ESR reports both psychological and pharmacotherapy treatment benefits and results are discussed under the appropriate sections.²¹² Psychological treatment improved depression outcomes (**Figure 9**). This was the case in both broad analyses that included a wide range of populations and specific interventions, and in analyses of some important specific populations, including older adults, perinatal populations, and primary care patients. For example, the broadest analysis, which included any type of psychological treatment

compared to any kind of control condition, measuring the depression outcome immediately post-treatment (typically 2 to 6 months post-baseline), had a standardized mean difference (SMD) of -0.72 (95% CI, -0.78 to -0.67; k=385, N not reported, but estimated at approximately 33,000), ¹⁹⁵ suggesting a moderate to large effect size. When limited to studies in primary care patients, the effect was smaller but clearly statistically significant (SMD, -0.42 [95% CI, -0.56 to -0.29; k=59, N not reported]). Evidence also indicated that psychological treatment for depression improved other outcomes, including anxiety symptoms, hopelessness, quality of life, social functioning, parental functioning, and mental health in offspring.

Data were limited for populations who were socially or economically disadvantaged or in specific racial or ethnic groups, however the limited evidence supported benefits of psychological treatment in these populations as well. For example, an analysis of five trials among people described as having low socioeconomic status found reduced depressive symptoms at up to 12 weeks post-baseline (SMD, -0.66 [95% CI, -0.92 - -0.41; k=5, N=424]),²¹² and a separate analysis found no differences in effect size between studies limited to race or ethnic "minority" populations vs not limited to these population.¹⁹⁷

For antidepressant medications, pooled effects consistently demonstrated increased rates of remission and response to treatment, and small but statistically significant reductions in depressive symptom severity in the short term (typically 8 weeks, **Figures 10–12**). For example, fluoxetine, which had the largest body of evidence with 117 studies, was associated with a small reduction in symptom severity (SMD, -0.23 [95% CI, -0.28 to -0.19]), a 46 percent increase in the odds of remission (OR, 1.46 [95% CI, 1.34 to 1.60]) and a 52 percent increase in the odds of treatment response (OR, 1.52 [95% CI, 1.40 to 1.66], number of studies and individuals included in each specific analysis was not reported, nor were I² values). ²²⁴ However, little information was available on the longer-term impact of antidepressants in the synthesized literature, and information was absent or extremely limited on the benefits of pharmacologic treatment in specific a priori populations of interest.

Psychological Treatment of Depression

Study Characteristics

We examined the benefits of treatment for depression using ESRs. We included 30 reviews of psychological treatment, which covered a wide range of specific intervention approaches and outcomes (**Table 15**, **Appendix E Table 15**). ¹⁹¹⁻²²⁰ Two of these reviews conducted meta-analyses using individual patient data, ^{204, 205} enabling them to examine effect modification by patient characteristics. Most other reviews conducted traditional study-level meta-analyses and provided information on effect modification by key study and intervention characteristics. Nine of the reviews utilized the Cuijpers database described in the Methods section, including up to 309 trials with control conditions in a given analysis, and approximately 33,000 participants. ^{194-198, 204, 205, 216}

All of the included reviews were either limited to studies of people meeting some kind of depression criteria or reported results separately for studies that were limited to those meeting depression-related criteria. Most of the included reviews were limited to studies among adults,

generally defined as 18 years and older. Some reviews focused on older adults ^{200, 202, 214, 217} (lowest age ranging from 50 to 65 years) and six reviews focused on perinatal patients. ^{203, 206, 208, 211, 213, 220} Other reviews focused on rural settings, ²¹⁵ participants who were socially disadvantaged, ²¹² participants who were culturally and linguistically different from those for whom the intervention was originally designed, ²⁰¹ or had samples that were primarily comprised of Hispanic/Latino, ¹⁹³ Hispanic/Latino immigrant, ²¹⁰ or Black or Hispanic/Latino ²¹¹ participants. Four ESRs focused on studies conducted among people recruited from primary care settings, in general ^{207, 218, 219} and older adults. ²⁰²

Most reviews included psychological interventions without restriction to specific therapeutic approaches, however we also retained reviews that were limited to CBT-based interventions, ^{203, 210, 213-215, 218, 220} since this was the most widely studied therapeutic approach. Five reviews focused on electronically delivered interventions (e.g., via websites or apps), ^{200, 204, 205, 207, 217} and two examined telemedicine in general ¹⁹² and perinatal populations. ²⁰⁸ We rated all included reviews as good quality. All were published in 2015 or later, searched multiple databases with what appeared to be comprehensive search strategies; had explicit and relevant selection criteria; indicated some type of standard quality appraisal of included studies, and, if applicable, used valid meta-analytic methods.

Results

Detailed results for all outcomes are reported in **Appendix E Tables**.

Depression Symptom Severity

Most reviews explored either continuous measures of depression symptom severity, or used the studies' main outcome, which was typically a continuous measure of depression symptom severity but could also include some dichotomous outcomes that were converted to standardized effect sizes. Standardized effect sizes are shown in **Figures 9 and 13**, and **Appendix E Tables 16 and 17**. The broadest analysis, including any type of psychological treatment compared to any kind of control condition, with the main depression outcome measured immediately post-treatment, had a standardized mean difference (SMD) of -0.72 (95% CI, -0.78 to -0.67; k=385, N not reported, but estimated at approximately 34,000, **Figure 9**), ¹⁹⁵ suggesting a moderate to large effect size. An analysis in the same review that was limited to CBT treatment reported a very similar effect size (SMD, -0.73 [95% CI, -0.80 to -0.65]; k=205, N not reported). ¹⁹⁵ Interpersonal therapy (IPT), problem-solving therapy (PST), behavioral activation therapy (BAT), Life review, and "Third wave" cognitive therapies such as mindfulness-based approaches and Acceptance and Commitment therapy (ACT) all had SMDs of -0.60 or larger at post-treatment, with 19 to 30 studies in the analysis, as reported in the same ESR. ¹⁹⁵

Effects in patient populations specified a priori in our Research Plan also demonstrated greater symptom reduction with psychological interventions compared to control groups. Among perinatal patients (pregnant or postpartum), CBT was associated with an effect similar to the overall effect size at post-treatment followup(SMD of -0.69 (95% CI, -0.83 to -0.55; k=54, N=5,393, **Figure 9**). An examination of the effect of internet-based CBT in postpartum patients showed a similar effect size (SMD, -0.55 [95% CI, -0.76 to -0.34]; k=6, N=635, **Figure**

9).²¹³ A review focused on older adults treated with CBT reported an SMD of -0.63 at posttreatment (95% CI, -0.76 to -0.49; k=52, N=2,925, **Figure 13**). 214 Psychological interventions also reduced depressive symptoms in studies of socioeconomically disadvantaged persons in the short term (SMD, -0.66 [95% CI, -0.92 to -0.41]; k=5, N=not reported), however this effect was not statistically significant at long-term followup (SMD, -0.53 [95% CI, -1.12 to 0.05]; k=4, N=not reported).²¹² Effect sizes in studies among patients recruited from primary care tended to be smaller than effect sizes reported for broad analyses, not limited to studies among primary care patients. However, effect sizes among studies of primary care patients demonstrated a statistically significant benefit in most cases. For example, the SMD for any psychological treatment among primary care patients compared to any control condition was -0.42 (95% CI, -0.56 to -0.29; k=59, N not reported). The effect was smaller for older adult primary care patients being treated with CBT at 26-week followup (SMD, -0.21 [95% CI, -0.40 to -0.03]; k=4, N=445)²⁰² but was not statistically significant when pooling the post-treatment timepoints (SMD, -0.16 [95% CI, -0.34 to 0.02]; k=4, N=274). 202 Narrative syntheses also reported generally positive effects of various psychological treatment approaches for people in rural settings and Hispanic/Latino patients, but fewer statistically significant group differences in four studies each of CBT and interpersonal therapy among Black and Hispanic/Latino perinatal patients (Appendix E Table 18).²¹¹

Depression Remission and Response

Fewer reviews reported pooled effects for depression remission $^{203, 204}$ and response to treatment $^{194, 204, 205}$ (**Table 17, Appendix E Table 19**). Analyses of remission demonstrated a two-fold or more increase in the odds of remission, among studies focused on either guided internet-based interventions or on CBT among postpartum patients. Similarly, all three analyses examining response to treatment indicated a benefit, including at followup of more than six months (OR, 1.92 [95% CI, 1.60 to 2.31]; k=55, N not reported, I^2 =65) and more than one year (OR, 1.59 [95% CI, 1.14 to 2.21; k=11, N not reported, I^2 =55).

Other Outcomes

Reviews reported that depression treatment improved a number of other outcomes, including anxiety symptoms, hopelessness, quality of life, social functioning, days of sickness absence, parental functioning, and mental health in offspring (**Appendix E Table 20**), although some of these outcomes were sparsely reported and some effects were small. Findings for work functioning, anxiety symptom severity among postpartum patients, and suicidality did not demonstrate a statistically significant benefit, but were reported in only one, ²⁰⁹ two, ²⁰³ and four ¹⁹⁴ trials, respectively (**Appendix E Table 20**).

Effect Modification and Findings in Specific Populations

We included effect modification analyses covering a wide range of study, intervention, and patient characteristics (**Figure 13, Appendix E Tables 17 and 18**). We extracted detailed results for effect modification of depression symptom severity, the most commonly reported outcome. Narrative summaries were extracted for other depression-related outcomes. Statistically significant effect modification was found for variation in study characteristics by age, the

presence of medical comorbidities, perinatal status, format, sessions per week, and some control group types. Among traditional, study-level meta-analyses, effects were smaller in studies limited to:

- General and older adults, compared to students ¹⁹⁷
- People with medical comorbidities ¹⁹⁷
- Perinatal patients¹⁹⁷
- Interventions delivered in "Other/mixed" format compared to individual, group, or guided self-help formats¹⁹⁷
- One or fewer sessions per week¹⁹⁴
- Active control group (e.g., education group) compared with usual care or wait-list controls²¹⁴
- Pill placebo control groups¹⁹⁷
- US-based specialty mental health usual care control group, compared with specialty mental health usual care in The Netherlands 198
- UK or Netherlands-based usual primary care, compared with US-based usual primary care ¹⁹⁸

In most cases, however, psychological interventions still had a statistically significant benefit even when the effect was smaller than others in the stratified analyses. Reviews with study-level meta-analyses found no effect modification related to gender composition (women only vs. women and men), race/ethnicity composition (limited to a race or ethnic "minority" group vs. not limited by race or ethnicity), recruitment setting (primary care, other medical, community, or other), usual care setting when combining studies from all countries, type of control group aside from pill placebo and active controls (e.g., wait list, usual care, no treatment), depression inclusion criteria, intervention format (individual, group, or guided self-help), and number of sessions. The individual patient data meta-analyses of internet-based interventions examined a wide range of individual-level characteristics. ^{204, 205} These reviews found only three characteristics that were associated with effect size: higher baseline symptom severity, older age, and being native-born to country where the study took place were all associated with larger effects for guided (but not unguided) internet-based interventions.

There was indication of publication bias in this literature. One review contacted investigators of studies in an NIH grants database that had no published results and requested the unpublished results. They then compared the pooled effect with and without the results from the unpublished studies. The standardized mean difference (SMD) was reduced from -0.52 (95% CI, -0.68 to -0.37, k=20, N not reported) among published studies to -0.39 (95% CI, -0.70 to -0.08, k=26, N not reported) when the unpublished studies were included in the analysis. Additionally, a separate ESR used the Duval and Tweedie trim and fill procedure to estimate an effect adjusted for publication bias. This procedure fills in "missing" studies that are hypothesized to exist but be unpublished based on the funnel plot of the data. According to this analysis, the SMD adjusted for publication bias was estimated to be -0.50 (95% CI, -0.56 to -0.44), compared with the main analysis effect of -0.71 (95% CI, -0.77 to -0.66, k=332). Thus, psychological interventions appear to reduce depression symptom severity, even taking into account the probable presence of publication bias.

Pharmacologic Treatment of Depression

Study Characteristics

We included ten ESRs of pharmacologic treatment (**Table 16, Appendix E Table 21**), covering all antidepressants commonly used in the US. ^{212, 221, 222, 224, 226-229, 231, 232} Our primary data source for general adult populations was an exhaustive systematic review with a network meta-analysis of antidepressants conducted by Cipriani and colleagues. ²²⁴ This review included 522 trials, covering 814 different active treatment groups (N=116,477). We focused on placebo comparisons, although this review did not report the number of studies included in each specific placebo comparison. Therefore, we reported the total number of studies included in the review for each agent in our forest plots and tables. One review each covered older, ²²⁷ perinatal, ²³² primary care, ²²¹ and socially or economically disadvantaged populations. ²¹² Other reviews reported outcomes not addressed by the Cipriani review, including quality of life and social functioning in older adults, ²²⁷ occupational functioning, ²²⁸ and cognitive functioning as measured by the Digit Symbol Substitution Test. ²²² One review conducted individual patient-level analysis of the items of the Hamilton Depression Rating Scale to determine whether duloxetine has greater or lesser impact on specific symptoms. ²²⁹ Finally, one review reported on the effect of combined pharmacologic and psychological treatment compared to placebo. ²²⁶

We rated seven of the included reviews as good quality. ^{212, 221, 222, 224, 226, 227, 232} The good quality reviews all were published in 2015 or later, searched multiple databases with what appeared to be comprehensive search strategies; had explicit and relevant selection criteria; indicated some type of standard appraisal of included studies, and, if applicable, used valid meta-analytic methods. The ESRs rated as fair were downgraded because they did not describe conducting risk of bias assessment for the studies included in their reviews. ^{228, 229, 231} We included these studies, however, because they either had some risk of bias safeguard (e.g., requiring double-blind design), ²²⁸ or conducted individual patient data meta-analysis which we judged to be less affected by typical risk of bias threats in component studies. ^{229, 231}

Most of the reviews made efforts to search for unpublished data, typically by searching conference abstracts or requesting information from the regulatory agencies or pharmaceutical companies. For example, the Cipriani review reported manual searching of trial registries and websites of drug approval agencies for unpublished studies. In addition, they contacted all of the pharmaceutical companies marketing antidepressants to ask for supplemental unpublished information about both premarketing and post-marketing studies. Finally, they also contacted study authors and drug manufacturers to supplement incomplete reports of the original papers or provide data for unpublished studies. ²²⁴

Results

Detailed results for all outcomes are reported in **Appendix E Tables**.

Depression Outcomes

The stated primary outcome of the Cipriani review was response to treatment, typically reported as a 50 percent reduction in symptom severity measures such as the HAM-D or the MADRAS. Other depression outcomes examined were standardized mean differences of continuous symptoms severity measures and remission. In broad analyses unrestricted by population, all antidepressant agents demonstrated statistically significantly greater improvements than placebo for all three depression outcomes (**Figures 10–12; Appendix E Tables 22–24**). At 8 week followup (or the closest available), SMDs ranged from -0.17 (95% CI, -0.26 to -0.08, 17 studies included in the ESR) to -0.50 (95% CI, -0.85 to -0.15; 1 RCT, n=63), consistent with small effects for symptom severity. The number of included trials ranged from one to an estimated 117, including non-placebo comparisons. The odds of remission were increased by a range of 23 percent to 252 percent and the increased odds of treatment response ranged from 37 percent to 213 percent.

The agent with the largest body of evidence was fluoxetine, with 117 trials (N not reported). Fluoxetine was associated with an SMD of -0.23 (95% CI, -0.28 to -0.19) for depression symptoms severity, a 46 percent increase in the odds of remission (OR, 1.46 [95% CI, 1.34 to 1.60]) and a 52 percent increase in the odds of treatment response (OR, 1.52 [95% CI, 1.40 to 1.66], number of studies and individuals included in each specific analysis was not reported, nor were I² values). A review addressing combination treatment (pharmacologic and psychological) also found that depression symptoms were reduced with combination treatment (SMD, -0.46 [95% CI, -0.70 to -0.21], 6 RCTs, N not reported; I², 17%).

Among analyses limited to specific populations, findings were more variable and confidence intervals were generally wide, reflecting the small number of studies for most analyses. In a review of RCTs among primary care patients, SSRIs demonstrated a benefit for both symptom severity (SMD, -0.27 [95% CI, -0.38 to -0.16], number of studies, N, and I² not reported) and remission (RR, 1.33 [95% CI, 1.20 to 1.48], 7 RCTs, N=1652; I² not reported).²²¹ In a review of trials in older adults, duloxetine both had the most evidence (4 RCTs, N=1,347) and the most consistent finding of benefit across depression outcomes, while fluoxetine was the least promising.²²¹ In analyses among populations determined to have low socioeconomic status, one to three RCTs found greater improvements with paroxetine and with combination treatment compared to placebo.²¹²

We found little information in the recent synthesized literature about longer-term effects. The review that was focused on interventions for depression among low socioeconomic status populations reported on long-term outcomes, which they defined as outcomes measured three or more months after the intervention was completed. This review found one such study reporting that paroxetine was associated with lower symptom severity than placebo at 6 months' followup, 4 months after treatment had been completed (SMD, -0.39 [95% CI, -0.74 to -0.04]). This review also reported results of a meta-analysis of three studies of combination treatment. The long-term pooled effect was not statistically significant (SMD, -0.47 [95% CI, -0.97 to 0.03], I^2 =85%, N=482), although the short-term finding was statistically significant for this group of three studies (SMD, -0.68 [95% CI, -0.97 to -0.40], I^2 =56%, N=491). The review focused on older adults included one placebo-controlled trial of duloxetine that reported results longer than 12 weeks' followup. This study reported greater symptoms reduction at long-term

followup (SMD, -0.39 [95% CI, -0.64 to -0.14]) but the remission benefit was no longer statistically significant (RR, 1.57 [95% CI, 0.95 to 2.59]).²²⁷

Other Outcomes

Aside from suicide-related outcomes, which are discussed under KQ5 (harms of treatment), we found very limited information on other outcomes reported in the synthesized literature of antidepressants. One review found no improvement in cognitive function as measured by the Digit Symbol Substitution Test for citalopram, duloxetine, escitalopram, nortriptyline, or sertraline, but found a small benefit for vortioxetine relative to placebo (SMD, 0.34 [95% CI, 0.18 to 0.49], 3 RCTs, I^2 and N not reported, **Appendix E Table 25**). No benefits were seen for quality of life in the review focused on older adults, but one RCT of bupropion reported improved social functioning (SMD, -0.26 [95% CI, -0.06 to -0.45]). I^2

Effect Modification and Findings in Specific Populations

Detailed results are reported in **Appendix Tables 26 and 27**. The main review by Cipriani and colleagues examined some important potential effect modifiers. ²²⁴ They found larger effects in studies with earlier publication dates for several antidepressants, and also larger effects in smaller studies. They also found an association between baseline symptom severity and effect size, however this analysis was at high risk of ecological bias and is better addressed using individual patient data. Finally, they also found no association between effect size and industry sponsorship or with publication status (published vs. unpublished), however they reported having limited ability to detect the impact of these characteristics. An individual patient data metanalysis examined effect modification for duloxetine. ²²⁹ This review found a greater reduction in suicidality with duloxetine among adults age 25 and older compared to those age 18-24, relative to placebo; duloxetine demonstrated a statistically significant benefit only in adults age 25 and older. Additionally, this review found no association between degree of improvement in depression symptoms and either baseline symptom severity or severity of side effects. A separate individual patient data meta-analysis found no association between baseline symptoms severity and effect size. ²³¹

KQ5. What Are the Harms of Treatment of Depression (Psychotherapy or Pharmacotherapy) in Adults, Including Pregnant and Postpartum Persons?

Summary

We included four ESRs addressing harms of psychological interventions (**Table 18**). ²³³⁻²³⁶ We included one cohort study²³⁷ and 22 ESRs (in 29 publications) addressing harms of pharmacologic treatment for depression (**Tables 19 and 20**). ^{224, 227, 232, 238-255} Psychological interventions did not increase the risk of harm, as measured by deterioration of depressive symptoms.

For pharmacologic treatment, there was clear evidence that those receiving antidepressants were at a higher risk of dropout because of adverse events (**Figure 14**),²²⁴ which likely reflect the increased risk of non-serious adverse events.²⁴³ There was also some evidence of an increased risk of serious adverse events with SSRI use (OR, 1.39 [95% CI 1.12 to 1.72], 44 RCTs, N not reported, I^2 =0%, **Figure 15**).²⁴³ The absolute risk of serious adverse events appears to be relatively low, however, and evidence for specific serious adverse events other than suicide was very limited. There were too few suicide deaths to determine the association between antidepressant use and suicide death, but both RCT and observational evidence supported a small absolute increase in risk of suicide attempts with second generation antidepressant use among adults up to age 65 (**Figure 16**). For example, a review of FDA regulatory data indicated a 53 percent increase in the odds of a suicide attempt at post-treatment with the use of second-generation antidepressants (OR, 1.53 [1.09 to 2.15]; N= 41,861; 0.7% of antidepressants users had a suicide attempt vs 0.3% of placebo users.²⁵⁶ Evidence on other outcomes was limited and generally included only observational evidence.

Psychological Treatment of Depression

Study Characteristics and Results

Four ESRs reported on adverse outcomes of psychological treatment of depression, including an estimated 63 RCTs (**Tables 18 and 21, Appendix E Table 28**). ²³³⁻²³⁶ Three of the ESRs included studies that had reported deterioration rates with any psychological treatment, ²³³ self-guided internet-based CBT, ²³⁶ and guided internet-based interventions. ²³⁴ Deterioration rates were either lower with psychological interventions or did not differ statistically from control groups. In the broadest analysis, which included RCTs of any type of psychological treatment that reported deterioration rates, participants in psychological interventions had a 61 percent lower likelihood of deterioration (RR, 0.39 [95% CI, 0.27 to 0.57]; 23 RCTs, N not reported; *I*², 0%). A separate review of psychological interventions among older adults reported that none of the 14 included trials reported safety data. ²³⁵

Pharmacologic Treatment of Depression

Study Characteristics

We included 22 ESRs that addressed harms of antidepressant use (**Tables 19 and 20, Appendix E Table 29**). 224, 227, 232, 238-255 We estimated that these reviews collectively included approximately 522 RCTs and 175 observational studies. Three of these reviews covered perinatal patients, 232, 257 four focused on older adults, 227, 247, 252, 254 and the remaining included studies of adults of any age. Sixteen of the reviews were rated as good quality and six were rated fair, down-graded for lack of risk of bias assessment 238, 240, 245, 251, 257 or for only searching one database. Eight of the reviews addressed the question of whether antidepressant use increased risk of suicide, primarily focused on SSRIs and other second generation agents. 237, 238, 241, 243, 247, 251, 256 We also included a large cohort study examining suicide risk that was published after the ESR we included that examined observation evidence for suicide-related outcomes (**Table 22**). 237

Results

Detailed results are shown in **Appendix E Tables**.

Any Adverse Events, Dropout, and Serious Adverse Events

Seventeen ESRs considered non-suicidal harms of pharmacologic treatment. ^{224, 227, 232, 238, 239, 242-250, 252-254} A broad review examining RCTs of SSRI use compared to placebo did not report an overall estimate of the risk of any adverse event, but they examined a large number of specific non-serious events. ²⁴³ The most commonly reported events with higher rates among SSRI users were abnormal ejaculation, tremor, anorexia, nausea, somnolence, sweating, asthenia, diarrhea, constipation, insomnia, dizziness, dry mouth, libido decreased, sexual dysfunction, appetite decreased, fatigue, vomiting or upset stomach, flu syndrome, drowsiness, blurred/abnormal vision or dry eyes, nervousness, back pain, headache, dyspepsia, weight loss. These analyses included up to 78 studies per outcome (**Appendix E Table 30** for narrative summary). Neither RCT nor observational cohort evidence indicated any clear difference between the presence of the composite outcome of any adverse events for antidepressant treatment compared to placebo in older adults (**Figure 17, Appendix E Table 31**).

RCT evidence indicated no pattern of increased dropout for any reason with antidepressants, compared to placebo (**Figure 18, Appendix E Table 32**).²²⁴ However, RCT evidence showed that whether assessed as a class (SSRI, or SNRI) or as a specific antidepressant, receiving antidepressant treatment increased the risk of dropout due to adverse events (**Figure 14, Appendix E Table 33**). Nearly every agent tested had a statistically significant increase in dropout due to adverse events among general adult populations, with ORs ranging from 1.64 (95% CI, 1.25 to 2.14, 15 RCTs, N and *I*² not reported) for Vortioxetine to 4.44 (95% CI, 3.07 to 6.50, 20 RCTs, N and *I*² not reported) for Clomipramine.²²⁴ For older adults, SSRIs as a class increased the risk of dropping out because of adverse events nearly 3-fold (RR, 2.90 [95% CI, 1.16 to 5.06]; 3 RCTs, N=887, *I*² not reported), and SNRIs similarly increased the risk nearly two-fold (RR, 1.85 [95% CI, 1.05 to 3.27]; 3 RCTs, N=812, *I*² not reported).²⁵²

The association of antidepressant use with any serious adverse events was less clear (**Figure 15**, **Appendix E Table 34**). The broadest review, covering RCTs in adults reporting serious adverse events of SSRI use compared to placebo, suggested a nearly 40 percent increase in odds with antidepressant use (OR, 1.39 [95% CI 1.12 to 1.72]; k=44, N=NR, I² not reported).²⁴³ Serious adverse events were relatively rare; 239/8242 SSRI participants (2.7%) had serious adverse events, compared to 106/4956 (2.1%) of placebo participants. The authors of this review rated the strength of this evidence as very low due to high risk of bias of the included studies, which they note is likely to overestimate benefits and underestimate harms. In a separate review addressing serious adverse events in older adults, only one to two studies reported serious adverse events for any specific agent (N = 122 to 607) and findings were imprecise, with wide ranging confidence intervals crossing the null. A third review examined the impact of pharmacologic interventions in perinatal patients. ²³² Five RCTs and 70 observational studies were included, reporting on 27 potential serious adverse events, including maternal, birth, and infant/child harms. The authors judged the certainty of evidence to be insufficient or low in all instances, including for congenital and cardiac anomalies (graded insufficient), primarily because

of lack of control for confounding. Their findings indicated small absolute risk differences for all adverse events.

Suicide Death

Evidence for the impact of antidepressant use on suicide death was limited by the small number of events (**Figure 16, Appendix E Table 35**). The review with the most evidence involved an analysis of FDA regulatory data of 14 antidepressants, and 41 suicide deaths altogether. ²⁵⁶ In this review, there was a statistically non-significant 74% increase in risk of suicide with antidepressants (RR, 1.74 [95% CI, 0.78 to 3.90]; 0.12% [37/31781] died from suicide among those taking antidepressants, 0.04% [4/10080] with placebo). Other reviews included only seven suicide deaths (three with SSRI use, four with placebo)²⁴³ and eight suicide deaths (seven of eight deaths were among those taking second generation antidepressants, one with placebo). ²³⁸ A review of cohort studies focused on older adults found only two studies examining suicide deaths. ²⁴⁷ One of the two cohort studies in this review was limited to people with depression, and showed a statistically non-significant effect in the direction of benefit (RR, 0.64 [95% CI, 0.38 to 1.07], n=3,325,567 prescriptions). The other cohort study in this review, among people taking SSRIs for any indication, found an increased risk of suicide death (RR, 4.87 [95% CI, 1.99 to 11.94], n=241,754 patients).

Suicide Attempts

Evidence suggested a very small increased risk of suicide attempts with antidepressant use (**Figure 16. Appendix E Table 35**). ^{238, 243, 256} For example, a review of FDA regulatory data found a 53 percent increase in the odds of a suicide attempt at post-treatment with the use of second generation antidepressants (OR, 1.53 [95% CI, 1.09 to 2.15], 206/31,781 [0.7%] of antidepressant users had a suicide attempt vs 28/10,080 [0.3%] of placebo users). ²⁵⁶ However, given how rarely suicide attempts occur in clinical trials, this is still based on a very small number of events. Observational evidence supported the RCT-based findings. A review of cohort and case-control studies examining the impact of second generation antidepressants found a statistically significant increase in the risk of the composite outcome of any suicide death or suicide attempt (RR, 1.29 [95% CI, 1.06 to 1.57]; k=27, N and I^2 not reported). ²⁴¹ This finding held when limited to studies with low risk of bias, studies that adjusted for covariates, and studies that declared no fCOI. The increased risk was also statistically significant when limited to people with MDD, when any indication was allowed, and among studies conducted outside of North America. However, there was a statistically significant *reduction* in risk among studies conducted in North America and no association found when limited to studies with a financial COI declared. In a cohort study (N=358,351) using claims data,²³⁷ there was no association between antidepressant dispensing and a suicide attempt leading to a medical encounter (Table 22). This study controlled for a wide range of patient-, physician-, and market-level variables. Effect sizes for SSRI, SNRI, and tricyclic antidepressants (TCA) dispensings had very wide confidence intervals but trended in the direction of benefit; however the association was in the direction of increased risk of a suicide attempt for people who had dispensings of two or more different kinds of antidepressants.²³⁷

Suicidal Ideation

One IPD MA of suicidal ideation as measured by the HAM-D suicide item found that, among adults age 25 and older, the reduction in mean suicidality ratings was larger in patients receiving SSRI from week 1 and onwards, relatively to placebo. ²⁵¹ In young adults (age 18-24 years), those given an SSRI were at higher risk for worsening of suicidal ideation (in the unadjusted analysis) or emergent suicidality during the late (weeks 3-6) but not the early phase (weeks 1-2) of treatment. A separate IPD MA confirmed a lack of harms related to suicidal ideation in general and older adult populations. Fluoxetine and venlafaxine decreased suicidal thoughts and behavior for adult and geriatric patients. They determined that the protective effect was mediated by decreases in depressive symptoms with treatment. ²⁴⁰

Other Serious Adverse Events

ESRs also reported on specific serious adverse events, although the evidence was limited and the data were primarily from observational studies. For falls and fractures, the available evidence was insufficient to determine whether pharmacotherapy increased the risk of serious harm (**Figure 19, Appendix E Table 36**). Most analyses included only one to three RCTs and few events. The largest analysis was among observational studies and found an increased risk of fracture with antidepressant use (RR, 1.67 [95% CI, 1.56 to 1.79], 23 studies, N not reported, I^2 =88.4). Effect sizes were very similar in stratified analyses of studies that did and did not control for depression. These observational studies include a risk of confounding by unmeasured variables, such as indication for treatment.

For cardio- or cerebro-vascular disease, four ESRs provided data, which was primarily or entirely limited to observational studies (**Figure 20, Appendix E Table 37**).^{244, 248, 249, 253} While many of the findings for stroke, intracranial hemorrhage, and venous thromboembolism showed an increased risk with antidepressant use, all reviews had a risk of confounding by indication, rendering these data insufficient to determine whether pharmacotherapy increased the risk of these serious harms. Findings were also inconclusive for mortality, dementia, and bleeding risk due to the small numbers of studies and events and most evidence being from observational studies (**Appendix E Tables 38 and 39**).

Similarly, evidence related to harms of antidepressants during pregnancy were almost entirely limited to observational evidence. An IPD meta-analysis of cohort studies found a statistically significant association between SSRI use and higher probability of preterm birth among women with depressive symptoms (OR, 1.6 [95% CI, 1.0 to 2.5]; 140/1328 (10.5) with SSRI use, 468/5652 (8.2) without SSRI, adjusted for race/ethnicity, parity, and smoking during pregnancy), but no association between either any antidepressant use or SSRI use and low birth weight, small for gestational age, or low 5-minute Apgar result (**Appendix E Table 39**). A review of 9 observational studies (n=1,287,539) examining the association between SSRI use and preeclampsia or gestational hypertension found an increased risk (OR, 1.43 [95% CI, 1.15 to 1.78]). They cautioned, however, that this evidence was limited by confounding and high heterogeneity, and most studies did not account for risk factors shared between mood disorders and hypertension or for underlying risk factors shared by depression and preeclampsia. Similarly, another broader review concluded that, although many studies report on adverse events, they

could not rule out underlying disease severity as the cause of the association between exposures and adverse events.²³² The authors of this review judged the certainty of evidence to draw conclusions to be insufficient or low in all instances, including congenital and cardiac anomalies (graded insufficient), primarily because of lack of control for confounding.

Anxiety

KQ1. Do Anxiety Screening Programs in Primary Care or Comparable Settings Result in Improved Health Outcomes in Adults, Including Pregnant and Postpartum Persons?

KQ1a. Does Sending Anxiety Screening Test Results to Providers (With or Without Additional Care Management Supports) Result in Improved Health Outcomes?

Summary

We identified two RCTs (reported in 4 publications) of anxiety screening, both in general adult populations. ^{165, 258-260} One of these also screened for depression and several other conditions along with anxiety ¹⁶⁵ (**Table 23**). Both trials found no reduction in anxiety symptoms or general psychological symptom severity compared with usual care at 13 to 22 weeks' followup.

Study Characteristics

Two studies examined the benefits of screening for anxiety (N=918), both conducted in the US (**Tables 23-25, Appendix F Table 1**). 165, 259 A fair-quality study published in 1994 (n=618) screened adult primary care patients and enrolled those with elevated anxiety symptoms according to the Revised Symptom Checklist-90 (SCL-90-R) whose anxiety symptoms had not been recognized by their healthcare providers. ²⁵⁹ Screening results for intervention participants were given to their primary care providers in the form of patient profiles showing anxiety symptoms and functional status. Primary care providers received one-on-one training in both the use of the study-provided profiles and anxiety treatment in general, and also had phone access to study physicians for questions. The average age of participants in this study was 42.6 years, 58.6 percent were women, and 80.4 percent were White. The race and ethnicity of the remaining participants was not reported. The second study (n=300, rated good quality) published in 2018 screened adult primary care patients for symptoms of anxiety, depression, sleep, pain, or fatigue and enrolled those who scored 4 or higher (out of 10) for any of these concerns. 165 Primary care clinicians were given a visual display of participants' symptom profile based on sections of the Patient-reported Outcome Measurement Information System (PROMIS). In this study, the average age of participants was 49.4 years, 71.7 percent were women, 49.3 percent were Black, and 45.0 percent were White. This study was also included above, under depression screening since it screened for both of these conditions.

Results

Both of the included studies reported that the screening programs did not improve anxiety outcomes over usual care (**Table 26**). The older study that only screened for anxiety found no differences between groups at followup in anxiety symptom levels or in any of the SF-36 subscale scores at 5 months' followup.²⁵⁹ The study that screened for anxiety along with depression, pain, sleep disturbance, and fatigue reported a difference in improvement of 0.83 points on a 16-point scale at 3 months' followup (p=.47).¹⁶⁵ Similarly, this study also found almost identical absolute change in the General Severity Index (p=.74), a measure of mental health symptom severity. Across all outcomes reported, group differences in change ranged from -1.5 on a 16-point scale to 0.3 on a 40-point scale.

KQ2. Do Instruments to Screen for Anxiety Accurately Identify Adults, Including Pregnant and Postpartum Persons, With Anxiety in Primary Care or Comparable Settings?

Summary

We included ten primary studies (in 12 articles) that reported the test accuracy of screening for anxiety with the GAD, GAS, EPDS-anxiety subscale, or PHQ-panic disorder to detect generalized anxiety disorder, panic disorder, social anxiety disorder, or any anxiety disorder (**Table 27, Figure 21**). $^{29, 261-271}$ The most commonly studied instruments were the GAD-2 and GAD-7. To detect generalized anxiety disorder, the GAD-2 at a cutoff of \geq 3 accurately identified 69 to 83 percent of adults (including pregnant women) with generalized anxiety disorder and 88 to 91 percent without it. The GAD-2 needed a lower cutoff to obtain similar test accuracy to detect any anxiety disorder, with a cutoff of \geq 1 identifying a similar proportion of those with any anxiety disorder (70% to 90%), but at the cost identifying those without any anxiety disorder (55% to 64%). At a cutoff of \geq 2, the GAD-2 accurately detected 50 to 91 percent of adults with a panic disorder and 63 to 74 percent of those without a panic disorder. At the same cutoff, the GAD-2 identified 85 percent of those with social anxiety disorder and 62 percent of those without. In general, the GAD-7 performed as well or better than the GAD-2.

Study Characteristics

Ten primary studies (N=6,463) were included that provided test accuracy results for anxiety screening (**Table 27**). 261-267, 269-271 Included studies primarily examined the GAD-2 and GAD-7; one study reported accuracy for the EPDS anxiety subscale, one study reported accuracy for the GAS, and one for the panic disorder module of the PHQ. Four studies were conducted in the US. 263, 265, 269, 270 The others took place in South Korea, Finland, Australia, Canada, and the UK. Sample size ranged from 50 to 1,715; four of the studies analyzed a sample of 249 participants or less.

Two studies recruited older adults (65 years or older), ^{263, 271} three studies recruited patients from prenatal care, ^{262, 266, 267} one study recruited adults who were high utilizers of primary care, ²⁶⁴ and

the remaining four recruited adults from primary care or the community. Mean age ranged from 29 to 75 years (k=9) (**Table 28**). Women were represented in higher proportions than men: 57 to 100 percent of participants were women. Race and ethnicity were reported in six studies. One study, conducted in South Korea, recruited only participants of South Korean ethnicity. A US-based study recruited participants from an integrated community care clinic and reported that 76 percent of participants were Hispanic/Latino. One study—conducted among patients using inner-city maternity services in the UK—recruited 53 percent White and 32 percent Black participants. The remaining three studies reporting race or ethnicity recruited mainly White participants (79%, 80%, and 91%). SES was variably reported; mean years of education ranged from 14.6 to 17.3 (k=2) and those with 12 or more years of education ranged from 88 to 94 percent (k=5).

All studies used a structured or semi-structured interview within two weeks after the screener to identify generalized anxiety disorder or any anxiety disorder. The most common interviews were the MINI (k=4) and the SCID (k=4). The proportion of participants who were diagnosed with generalized anxiety disorder ranged from 1.8 percent to 16 percent, the proportion diagnosed with any anxiety disorder ranged from 3.1 percent to 32 percent, and the proportion diagnosed with panic disorder in two studies was 6.7 and 6.8 percent. The one study reporting social anxiety disorder reported a prevalence of 6.2 percent.

Results

GAD-2

Four studies reported the accuracy of the GAD-2 to detect GAD, ^{261, 264, 267, 270} one of which took place in the US among primary care patients (**Table 27**). ²⁷⁰ Despite the GAD-2 being developed to detect generalized anxiety disorder, some of these studies also reported test accuracy of the GAD-2 to detect any anxiety disorder (k=4), panic disorder (k=2), and social anxiety disorder (k=1).

Generalized Anxiety Disorder

Three studies among general adult populations reported the test accuracy of the GAD-2 to detect GAD. $^{261, 264, 270}$ At a cutoff of \geq 2, the pooled sensitivity to detect GAD was 0.94 (95% CI, 0.90 to 0.98; I^2 =0%) and the pooled specificity was 0.68 (95% CI, 0.64 to 0.72; I^2 =94.5%). At a cutoff of \geq 3, the pooled sensitivity was 0.81 (95% CI, 0.73 to 0.89; I^2 =28.8%) and the pooled specificity was 0.86 (95% CI, 0.83 to 0.90; I^2 =84.5%) (**Figure 22, Appendix F Table 2**). $^{261, 264, 270}$

For the study among pregnant women (n=9,750), at a cutoff of \geq 1, the sensitivity of the GAD-2 to identity GAD was 1.0 (95% CI, 0.99 to 1.0) and the specificity was 0.60 (95% CI, 0.60 to 0.61). At a cutoff of \geq 3, the sensitivity to detect GAD was 0.69 (95% CI, 0.64 to 0.73) and the specificity was 0.91 (95% CI, 0.90 to 0.91) (**Figure 22, Appendix F Table 2**).

Any Anxiety Disorder

The same three studies among adults reported the test accuracy of the GAD-2 to detect any anxiety disorder. At a cutoff of ≥ 2 , the pooled sensitivity to detect any anxiety disorder was 0.76 (95% CI, 0.65 to 0.87; I^2 =85.8%) and the pooled specificity was 0.73 (95% CI, 0.69 to 0.76; I^2 =67.7%). At a cutoff of ≥ 3 , the pooled sensitivity was 0.53 (95% CI, 0.39 to 0.66; I^2 =86.8%) and the pooled specificity was 0.90 (95% CI, 0.88 to 0.92; I^2 =48.1%) (**Figure 23, Appendix F Table 3**). I^2 =61, 264, 270

For two studies among pregnant patients (n=528 [9,750 extrapolated] and n=954), at a cutoff of ≥ 1 , the sensitivity of the GAD-2 to identity any anxiety disorder was 0.90 (95% CI, 0.74 to 0.97) and 0.70 (0.68, 0.73) and the specificity was 0.63 (95% CI, 0.59 to 0.66) and 0.64 (95% CI, 0.63 to 0.65). At a cutoff of ≥ 3 , the sensitivity to detect any anxiety disorder was 0.30 (95% CI, 0.17 to 0.48) and 0.26 (95% CI, 0.24 to 0.29) and the specificity was 0.98 (95% CI, 0.96 to 0.98) and 0.91 (95% CI, 0.90 to 0.92) (Figure 23, Appendix F Table 3).

Panic Disorder

Two studies reported the test accuracy of the GAD-2 to identify panic disorder among adults. ^{264,} At a cutoff of ≥ 2 , sensitivity ranged from 0.50 (95% CI, 0.19 to 0.81) among high utilizers of primary care to 0.91 (95% CI, 0.81 to 0.97) among primary care patients in the US. Specificity ranged from 0.74 (95% CI, 0.66 to 0.81) to 0.63 (95% CI, 0.60 to 0.66), respectively. At a cutoff of ≥ 3 , sensitivity decreased (0.30 to 0.76) but specificity increased (0.81 to 0.89) (**Figure 24, Appendix F Table 4**).

Social Anxiety Disorder

One study among primary care patients in the US reported the test accuracy of the GAD-2 to detect social anxiety disorder. At a cutoff of >=2, the sensitivity was 0.85 (95% CI, 0.73 to 0.93) and the specificity was 0.62 (95% CI, 0.59 to 0.65). At a cutoff of >=3, the sensitivity was lowered to 0.70 (95% CI, 0.57 to 0.81) and the specificity increased to 0.81 (95% CI, 0.78 to 0.83) (**Appendix F Table 5**). At a cutoff of >=3, the sensitivity was lowered to 0.70 (95% CI, 0.57 to 0.81) and the specificity increased to 0.81 (95% CI, 0.78 to 0.83) (**Appendix F Table 5**).

GAD-7

Six studies reported test accuracy for the GAD-7 to detect GAD, PD, SAD, or any anxiety disorder (**Table 27**). ^{261, 262, 264, 265, 270, 271} Four of the studies recruited adults from the community or primary care, ^{261, 264, 265, 270} although one was among high utilizers of primary care. ²⁶⁴ One study recruited community-dwelling older adults attending primary care ²⁷¹ and one recruited prenatal patients. ²⁶²

Generalized Anxiety Disorder

To detect GAD, three studies reported test accuracy for the GAD-7 at a cutoff of $\geq 8, \geq 9$, and $\geq 10^{.261, \, 264, \, 270}$ At a cutoff of ≥ 10 , the pooled sensitivity to detect GAD was 0.79 (95% CI, 0.65 to 0.94; I^2 =77.3%) and pooled specificity was 0.89 (95% CI, 0.83 to 0.94; I^2 =94.8%). Sensitivity

among the three studies ranged from 0.67 to 0.89, and specificity ranged from 0.82 to 0.95. At lower cutoffs (\geq 8, \geq 9), sensitivity increased and specificity decreased (**Figure 25, Appendix F Table 2**). At higher (\geq 10-21) cutoffs, only one to two studies reported test accuracy data at each cutoff to detect GAD. These studies followed the same trend with higher cutoffs yielding lower sensitivity and higher specificity and lower cutoffs yielding higher sensitivity and lower specificity.

Any Anxiety Disorder

To adequately detect any anxiety disorder, lower cutoffs of the GAD-7 were necessary. At a cutoff of \geq 6, pooled sensitivity of the GAD-7 to detect any anxiety disorder from four studies conducted among adults was 0.67 (95% CI, 0.48 to 0.81; I^2 =90.5%; n=2,322) and pooled specificity was 0.81 (95% CI, 0.73 to 0.87; I^2 =91.0%) (pooled estimate not shown in a figure). ^{261, 265, 270} Sensitivity ranged from 0.38 to 0.85 and specificity ranged from 0.71 to 0.91 (**Figure 26, Appendix F Table 3**). At a cutoff of \geq 5, the pooled sensitivity to detect any anxiety disorder among adults was 0.81 (95% CI, 0.68 to 0.95; I^2 =91.4%) and the pooled specificity was 0.72 (95% CI, 0.63 to 0.81; I^2 =96.1%) (pooled estimate not shown in a figure). At lower cutoffs, sensitivity increased and specificity decreased, but no more than two studies among a general adult population were represented at each lower cutoff. Similarly, at higher (\geq 10-21) cutoffs, only one to two studies reported test accuracy data at each cutoff to detect any anxiety disorder. These studies followed the same trend with higher cutoffs yielding lower sensitivity and higher specificity and lower cutoffs yielding higher sensitivity and lower specificity.

The one study that examined the test accuracy of the GAD-7 to detect any anxiety disorder among older adults determined the optimal cutoff was \geq 5. ²⁷¹ Sensitivity was 0.71 (95% CI, 0.65 to 0.76) and specificity was 0.57 (95% CI, 0.54 to 0.59) (**Figure 26**), with an AUC of 0.695 (**Appendix F Table 3**). While lower cutoffs yielded higher sensitivities (ranging from 0.80 to 0.92), the corresponding specificity was lowered to unacceptable levels (ranging from 0.25 to 0.46). ²⁷¹ Similarly, higher cutoffs lowered sensitivity and increased specificity (**Appendix F Table 2**).

For the one study that recruited pregnant women, to detect any anxiety disorder, four cutoffs of the GAD-7 were reported ranging from ≥ 4 to $\geq 7.^{262}$ Sensitivity ranged from a low of 0.43 (95% CI, 0.27 to 0.61) at a cutoff of ≥ 7 to a high of 0.80 (95% CI, 0.63 to 0.90) and a cutoff of ≥ 4 . Corresponding specificity was 0.93 (95% CI, 0.91 to 0.94) and 0.71 (95% CI, 0.68 to 0.73), respectively. 262

Panic Disorder

Two studies among adults—one among primary care patients in the US—reported the test accuracy of the GAD-7 to detect panic disorder. At a cutoff of ≥ 6 (the cutoff required to adequately detect any anxiety disorder), sensitivity to detect panic disorder ranged from 0.70 (95% CI, 0.35 to 0.93) among high utilizers of primary care to 0.88 (95% CI, 0.78 to 0.95) among primary care patients in the US and specificity ranged from 0.64 (0.60 to 0.67) to 0.79 (95% CI, 0.72 to 0.86). At a cutoff of ≥ 10 (the cutoff needed to detect generalized anxiety disorder), sensitivity among high utilizers of primary care was only 0.40 (95% CI, 0.12 to 0.74)

and the specificity was 0.95 (95% CI, 0.90 to 0.98). Among primary care patients in the US, a cutoff of 10 yielded a sensitivity of 0.74 (95% CI, 0.62 to 0.84) and specificity of 0.81 (95% CI, 0.78, 0.83). Both studies showed an inverse relationship between sensitivity and specificity—where lower cutoffs increased sensitivity and decreased specificity—as the cutoff was adjusted (**Figure 27, Appendix F Table 4**). 264, 270

Social Anxiety Disorder

One study among primary care patients (n=965) in the US reported the test accuracy of the GAD-7 to detect social anxiety disorder. Reported cutoffs ranged from ≥ 5 to ≥ 10 . Sensitivity to detect social anxiety disorder ranged from 0.72 (95% CI, 0.59 to 0.83) at a cutoff of ≥ 10 to 0.88 (95% CI, 0.77 to 0.95) at a cutoff of ≥ 5 . Specificity ranged from 0.55 (95% CI, 0.52 to 0.59) at a cutoff of ≥ 5 to 0.80 (95% CI, 0.77 to 0.83) at a cutoff of ≥ 10 (**Appendix F Table 5**).

Other Anxiety Screeners

One study reported test accuracy of the geriatric anxiety scale (GAS) to identify any anxiety disorder among 110 older adults in the US.²⁶³ The study reported cutoffs ranging from >9 to >16 with a cutoff of >9 identified as yielding the optimal balance of sensitivity and specificity. At a cutoff of >9, sensitivity of the GAS to detect any anxiety disorder was 0.60 (95% CI, 0.31 to 0.83) and specificity was 0.75 (95% CI, 0.66 to 0.82). Sensitivity increased and specificity decreased with increasing cutoffs (**Appendix F Table 3**).²⁶³

Two studies^{262, 266} reported the accuracy of the EPDS anxiety subscale to identify any anxiety disorder among prenatal patients; one reported the sensitivity at a single cutoff only. At a cutoff of 5, sensitivity of the EPDS anxiety subscale to detect any anxiety disorder ranged from 0.54 (95% CI, 0.38 to 0.70)²⁶⁶ to 0.70 (95% CI, 0.52 to 0.83)²⁶². Corresponding specificity for the single study that reported it was 0.84 (95% CI, 0.81 to 0.86).²⁶² At a lower cutoff of 4, sensitivity improved slightly (0.73 [95% CI, 0.56 to 0.86]) but specificity was much lower (0.71 [95% CI, 0.68 to 0.74])²⁶² (**Appendix F Table 3**).

One study reported the test accuracy of the panic disorder module of the PHQ to detect panic disorder among US adults in primary care. ²⁶⁹ If all five items of the PHQ-PD were endorsed, the sensitivity of the PHQ-PD to detect panic disorder was 0.81 (95% CI, 0.69 to 0.93) and the specificity was 0.99 (95% CI, 0.98 to 1.0) (**Appendix F Table 4**). ²⁶⁹

KQ3. What Are the Harms Associated With Screening for Anxiety in Primary Care or Comparable Settings in Adults, Including Pregnant and Postpartum Persons?

Neither of the two studies of anxiety screening reported on harms, and there was no pattern of effects indicating that screening might paradoxically increase anxiety or mental health symptoms. ^{165, 259}

KQ4. Does Treatment of Anxiety (Psychotherapy or Pharmacotherapy) Result in Improved Health Outcomes in Adults, Including Pregnant and Postpartum Persons?

Summary

We included 26 RCTs (reported in 36 publications) among primary care patients ²⁷²⁻³⁰⁸ and 18 ESRs (not limited to primary care populations) addressing treatment for anxiety (**Tables 29–32**). ^{211, 215, 220, 232, 309-322} Among the 24 included RCTs of psychological interventions, 14 were in mixed populations of people with anxiety or depression, and tenwere limited to people with anxiety. Psychological interventions showed a relatively small but statistically significant reduction in anxiety symptom severity in primary care patients with anxiety (SMD, -0.41 [95% CI, -0.58 to -0.23]; 10 RCTs [n=2,075]; *I*²=40.2%, **Table 33, Figure 28**), but not among mixed populations of people with anxiety or depression (SMD, -0.18 [95% CI, -0.39 to 0.03]; 12 RCTs [n=1,868]; *I*²=66.7%). In the ESRs of psychological treatment, which included an estimated 144 RCTs and approximately 11,000 participants, treatment was associated with reduced anxiety symptoms; SMDs at post-treatment among broad adult populations were -0.80 and larger (e.g., among people with generalized anxiety disorder, SMD, -0.80 [95% CI, -0.93 to -0.67]; 31 RCTs, N and *I*² not reported; **Figure 29**). Psychological treatment was also associated with improved depression symptom severity and quality of life. More limited evidence suggested a benefit in older and perinatal patients as well.

There were only two RCTs of pharmacotherapy in primary care patients, addressing venlafaxine and escitalopram, and both showed a benefit. Broad ESRs (i.e., not limited to primary care patients) reported improved anxiety and other outcomes for people taking antidepressants and benzodiazepines compared to placebo. For example, among patients with generalized anxiety disorder, the SMD for change in anxiety symptom severity with SSRIs was -0.66 (95% CI, -0.90 to -0.43, 31 studies, N and I^2 not reported). For antidepressants, benefits were seen for a variety of anxiety outcomes among people with generalized anxiety disorder, social anxiety disorder, and panic disorder. Limited evidence suggested that antidepressants and benzodiazepines may improve anxiety symptoms in older adults, but evidence in perinatal patients was lacking. Improvements were also seen for depression and social functioning outcomes with pharmacotherapy.

Psychological Treatment of Anxiety

Primary Study Characteristics

We included 24 RCTs (N=5,307) that examined the benefits of psychological interventions to treat anxiety (**Table 29**), ²⁷⁴, ²⁷⁵, ²⁷⁷, ²⁷⁸, ²⁸⁰, ²⁸³-²⁸⁶, ²⁸⁹, ²⁹⁰, ²⁹²-²⁹⁹, ³⁰², ³⁰⁴-³⁰⁷ including ten trials in which all participants had anxiety disorders or symptoms ²⁷⁸, ²⁸⁹, ²⁹⁰, ²⁹³, ²⁹⁴, ²⁹⁷, ²⁹⁸, ³⁰⁴, ³⁰⁵, ³⁰⁷ and 14 studies of participants with either anxiety or depression (i.e., some participants may not have had anxiety). ²⁷⁴, ²⁷⁵, ²⁷⁷, ²⁸⁰, ²⁸³-²⁸⁶, ²⁹², ²⁹⁵, ²⁹⁶, ²⁹⁹, ³⁰², ³⁰⁷ All interventions were either specifically targeted at anxiety, or used flexible treatment approaches that are appropriate for anxiety (e.g.,

cognitive behavioral techniques, mindfulness, problem solving approaches). Most studies (k=16) were conducted in populations of general adults. $^{274, 275, 277, 278, 280, 283, 284, 286, 290, 292-296, 299, 304, 305}$ The remaining studies were conducted in populations of older adults $^{285, 297, 298, 302}$ or perinatal populations. $^{274, 306, 307}$

Seven of the trials were conducted in the US, ^{280, 286, 293, 294, 297, 298, 304} and the remaining were conducted in the UK, ^{277, 283, 284, 292, 305, 306} the Netherlands, ^{274, 295, 296} Canada, ^{302, 307} Sweden, ^{299, 299} Germany, ^{278, 289} Hong Kong, ²⁸⁵ and Spain ²⁷⁵. Most trials (k=18) recruited participants from primary care clinics or other primary care relevant settings; however, two trials recruited from other clinical settings (e.g., multispecialty medical organization, university health center), ^{298, 302} and two trials recruited from OB-GYN and midwifery practices. ^{274, 306} Thirteen of the trials used screening to identify eligible participants, either entirely ^{274, 275, 278, 285, 295, 296, 304, 305, 307} or for a subset of participants. ^{286, 292, 294, 307} Only four of the trials limited to people with anxiety used screening for participant recruitment. ^{278, 294, 305, 306}

Seven trials were rated as good quality, ^{280, 290, 293, 294, 298, 304, 306} and the remaining were rated as fair quality. Common reasons for downgrading included baseline differences between treatment groups that were not statistically controlled for in analyses, excessive or differential loss to followup between groups, or inadequate methods for handling missing data.

Sociodemographic information about the included RCTs is presented in **Appendix F Table 6** and summarized in **Table 34**. Across all studies, the mean age was 45.4 years, and 74.5 percent of participants were women. Among the six trials conducted in the US and reporting on race and ethnicity, ^{280, 286, 293, 294, 297, 298} the majority (68.5 percent) of participants were White, 16.3 percent were Hispanic/Latino, 15.3 percent were Black, 1.5 percent were Asian American or Pacific Islander and less than one percent were Native American or Alaska Native. In studies that reported race and ethnicity data, the percentage of White participants ranged from 56.6 to 81.8 percent. None of the studies appeared to target sub-populations with significant socioeconomic challenges (e.g., low income or homelessness).

Intervention characteristics of the RCTs are summarized in **Table 35** and detailed in **Appendix F Table 7**. The most commonly utilized intervention approach was cognitive behavior therapy (CBT), with or without a support group, which was used in eighteen studies.^{274, 275, 277, 278, 280, 284,} 289, 290, 292-295, 297, 298, 304-307 Common components of CBT-based interventions included psychoeducation, goal-setting, cognitive restructuring, behavioral activation, self-monitoring, and problem solving. Few studies involved primary care providers in the delivery of the intervention. However, one study intervention (Coordinated Anxiety Learning and Management, or CALM) allowed participants to choose CBT, medication, or both and was delivered by nonexpert care managers who also assisted primary care clinicians in promoting medication adherence.²⁹⁴ Another CBT intervention had the primary care provider delivering most or all of the intervention content, which included four individual sessions delivered in person, along with printed companion materials.²⁷⁸ The most intensive CBT intervention involved up to 14 weekly 90-minute in-person manualized CBT sessions followed by 3 monthly booster sessions. ³⁰⁵ The least intensive CBT intervention was a 22-session app-based intervention totaling 50 minutes of therapist phone contact over an 8-week period. The intervention was delivered via a combination of web, email, text, and phone contacts. ²⁸⁰ Less commonly utilized intervention approaches

included problem-solving therapy (alone or with case management), ^{283, 285, 286, 296} mindfulness-based approaches, ^{299, 302} or non-directive therapy. ²⁸⁴ Most studies used usual care as the control condition, however some studies utilized waitlist, attention, or minimal treatment controls.

ESR Characteristics

In addition to trial evidence, we included eight ESRs that addressed psychological treatment of anxiety (**Table 31, Appendix F Table 8**). ^{211, 215, 220, 313-315, 317, 321} We focused on results reflecting the impact on health outcomes in general populations or in a priori populations of interest, with minimal examination of effect modification by study or intervention characteristics. Four of the reviews include studies in general adult populations, ^{313, 314, 317, 321} while the other reviews limited their focus to older adults, ³¹⁵ general perinatal population, ³²³ Black and Hispanic/Latino perinatal population, ²¹¹ and rural populations. ²¹⁵ All reviews included studies that addressed generalized anxiety disorder, panic disorder, and social anxiety disorder. Some reviews covered additional anxiety disorders as well, but we did not include results that were specific to disorders outside of our scope (e.g., OCD, PTSD). The largest review included 144 studies, of which 90 were specifically targeted at generalized anxiety disorder, panic disorder, and social anxiety disorder. ³¹³

Results (Primary and ESR Evidence)

Detailed results for all outcomes are reported in **Appendix F**.

Anxiety Outcomes

Twenty-two of the RCTs among primary care patients reported on anxiety symptoms and could be included in the meta-analysis, ranging from 8 to 30 weeks' followup. ^{274, 275, 277, 278, 280, 285, 286, 289, 290, 292-299, 302, 304-307} The overall pooled effect size for all twenty-two studies was statistically significant, in favor of the intervention groups (SMD, -0.29 [95% CI, -0.44 to -0.15]; 22 RCTs [n=3,943]; *I*²=70.6%, **Figure 28, Table 33**). However, the pooled effect size for the twelve studies that included participants *with or without anxiety* was not statistically significant (SMD, -0.18 [95% CI, -0.39 to 0.03]; 12 RCTs [n=1,868]; *I*²=66.7%), whereas the pooled effect size for the ten studies which *required participants to have anxiety* was statistically significant (SMD, -0.41 [95% CI, -0.58 to -0.23]; 10 RCTs [n=2,075]; *I*²=40.2%). One RCT also reported on disorder-specific outcome measures for subgroups with specific anxiety disorder diagnoses. ²⁹⁴ In all cases, disorder-specific outcomes showed statistically significant improvement at 6 and 12-month followup (**Appendix F Table 9**).

One of the included RCTs offered primary care patients with panic disorder, social anxiety disorder, generalized anxiety disorder, or PTSD the choice between medication, CBT, or both in comparison to usual care.²⁹⁴ First choice medications included SSRIs or SNRIs but could be augmented by another antidepressant or a benzodiazepine for non-refractory patients. While the intervention participants demonstrated greater improvements on a number of outcomes, the study did not report results separately for participants who chose medication (with or without CBT) as part of their treatment. Therefore, this study was unable to determine which specific components of the blended intervention contributed to the results.²⁹⁴

Other less commonly reported anxiety related outcomes in the RCTs included anxiety response^{278, 297, 298} and anxiety remission,^{278, 280} variously defined. Both studies addressing remission found greater likelihood of remission for at least one outcome among those in the intervention group, but most findings for treatment response did not demonstrate a benefit (**Appendix F Table 10**).^{278, 280}

Among the ESRs, most effect sizes at the end of treatment were in the moderate to large range. For example, the broadest analyses showed clear benefits of CBT at the post-treatment assessment for generalized anxiety disorder (SMD, -0.80 [95% CI, -0.93 to -0.67]; 31 studies), social anxiety disorder (SMD, -0.88 [95% CI, -1.03 to -0.74]; 48 studies), ³¹³ and panic disorder (SMD, -0.81 [95% CI, -1.04 to -0.59]; 42 studies, N and *I*² not reported, **Figure 29, Appendix F Table 11**). Similar benefits were seen for perinatal women. Effect sizes tended to be smaller and based on fewer studies at followup beyond the post-treatment assessment. For older adult evidence was more sparse, effect sizes had wide confidence intervals, and were frequently not statistically significant, although SMDs were all -0.20 or larger, in the direction of benefit.

Other Mental Health Outcomes, Quality of Life, and Functioning

Twenty-two of the RCTs among primary care patients reported on depression symptoms ranging from 8 to 30 weeks' followup. $^{274, 275, 277, 278, 280, 284-286, 290, 292-299, 302, 304-307}$ The overall pooled effect size for all nineteen studies was statistically significant (SMD, -0.32 [95% CI, -0.46 to -0.19]; 22 RCTs [n=3,970]; I^2 =66.4%, **Figure 30, Table 33, Appendix F Table 12**), in favor of the intervention groups. The pooled effect was statistically significant both in the studies limited to people with anxiety (SMD, -0.49 [95% CI, -0.74 to -0.25]; 9 RCTs [n=1,990]; I^2 =68.4%) and in mixed populations with anxiety or depression (SMD, -0.20 [95% CI, -0.34 to -0.06]; 13 RCTs [n=1,980]; I^2 =39.9%; p=0.01 for the difference in effect size between studies requiring anxiety vs. those in mixed populations).

Only one RCT among primary care patients reported depression remission outcomes; that trial included people with anxiety or depression. Graham and colleagues (2020) defined treatment remission as PHQ-9 scores less than 5 or a 50 percent reduction from baseline. The rate of recovery from depression was 59.4 percent in the app-based CBT intervention group and 31.0 percent in the wait list control group. The odds of recovery for depression were 3.25 (95% CI, 1.54 to 6.86) times greater for intervention participants compared with the control group.

Ten RCTs among primary care patients reported on quality-of-life outcomes ranging from 8 to 30 weeks' followup. ^{285, 286, 290, 293-295, 297, 298, 302, 306} Few individual study findings were statistically significant, and the pooled effect sizes were small and not statistically significant for both the Mental Health Component scale of the SF-12 or SF-36 (SMD, 0.17 [95% CI, -0.03 to 0.38]; 7 RCTs [n=2,104]; *I*²=54.4%) and the Physical Component Scale (SMD, 0.03 [95% CI, -0.12 to 0.18]; 5 RCTs [n=1,656]; *I*²=54.4; **Figure 31**). Other health outcomes reported included global mental health symptoms, ^{277, 283, 284, 290} general functioning, ^{283, 284, 292, 294} infant outcomes (e.g., birth weight, gestational age, and Apgar scores), ²⁷⁴ and emergency room visits and hospitalizations, ²⁹³ and parenting adjustment. ^{306, 307} Very few individual findings for any of these outcomes showed statistically significant group differences (**Appendix F Tables 12–15**).

Among the included ESRs (which were not limited to primary care patients), one reported improvement in quality of life with CBT treatment for anxiety (SMD, -0.56 [95% CI, -0.80 to -0.32, 21 RCTs, N and I^2 not reported, **Figure 32, Appendix F Table 16**). Another review found that depression symptoms were improved with CBT among people with generalized anxiety disorder, panic disorder, and social anxiety disorder; these findings held up even when limited to studies rated as having a low risk of bias (**Figure 32, Appendix F Table 16**). 314

Effect Modification and Findings in Specific Populations

One of the primary RCTs by Rollman and colleagues (2018) reported subgroup analyses by age, gender, race (White vs. other race and ethnic groups), level of education, baseline GAD-7 and PHQ scores, and whether or not the participant lived alone. They reported better improvements in persons age 35-59 years relative to younger and older age groups on anxiety (p=.006), depression (p=.033), and global mental health (p=.01). Participants who were not White (88% of whom were Black) reported greater improvements in depression (p=.024) than White participants, and the effect was similar but not statistically significant for anxiety (p=.08). Persons who lived alone also showed greater improvements in depression (p=.008) and anxiety (p=.01). None of the other subgroup analyses resulted in statistically significant differences, although level of education approached significance (**Appendix F Table 9**).

We stratified forest plots of anxiety symptom severity from the primary RCTs among primary care patients by population (i.e., general adult, older adult, and perinatal), whether participants were recruited via screening, and several intervention characteristics (e.g., intervention type, modality, and total contact time) to determine other factors that may modify treatment effects. We combined all studies for these analyses, both those in which all participants had anxiety and those in mixed populations. None of these factors showed as strong an association with effect size as whether the population was limited to people with anxiety compared to mixed populations (**Figure 33**). However, given the limited number of studies and the many sources of variability, we have limited confidence in whether these analyses could clarify sources of effect modification. ^{278, 304}

Pharmacologic Treatment of Anxiety

Primary Study Characteristics

Two RCTs (N=423) among primary care patients examined the benefits of pharmacological interventions to treat anxiety (**Tables 30 and 36**). ^{287, 288} Both studies were rated as good quality. Mean age across the two studies was 57.5 and 60.0 percent of the participants were women. Only one study reported race or ethnicity data and participants were 82.5 percent White. ²⁸⁸ The first trial (N=244; UK) assessed the efficacy of venlafaxine XL (an SNRI) in participants with generalized anxiety disorder (with and without co-morbid depression) over a 24-week period. ²⁸⁷ Participants were recruited from primary care settings, were over 18 years old, met DSM-IV criteria for generalized anxiety disorder, and had a score of 20 or more on the HAM-A and a score of 23 or less on the MADRS. Participants were randomized to receive 75 mg of venlafaxine or matched placebo. After 2 weeks, the dose could be doubled if initial response was poor. The second trial (N=179; US) assessed the efficacy of escitalopram (an SSRI) in older

adults with generalized anxiety disorder over a 12-week period.²⁸⁸ Participants were recruited from primary care and specialty medical care (e.g., arthritis, geriatric medicine) clinics, were over 60 years old, and had a primary diagnosis of generalized anxiety disorder (defined as a score of 17 or more on the HAM-A). Participants were randomized to receive 10-20 mg of escitalopram or matched placebo.

ESR Characteristics

We also included ten ESRs of pharmacologic treatment of anxiety (**Table 32, Appendix F Table 17**), covering antidepressants, benzodiazepines, and buspirone. ^{232, 309-312, 316, 318-320, 322} Two reviews focused on trials in older adults ^{309, 316} and one focused on perinatal populations. ²³² Four of the reviews were not limited to a specific anxiety disorder, ^{232, 309, 316, 319} two focused on generalized anxiety disorder, ^{312, 320} three focused on panic disorder, ^{310, 311, 318} and one focused on social anxiety disorder. ³²² We could not determine the total number of included studies across all included reviews, but estimate that at least 227 RCTs (N approximately 40,000) were included.

All but one³¹⁹ of the included ESRs was rated good quality. The review rated as fair was downgraded because it lacked risk of bias assessment for included studies, however the focus of this review was on publication bias, and we felt risk of bias assessment was not central to this analysis. In this review, which addressed second generation antidepressants, the reviewers downloaded packets from the FDA website and submitted freedom of information requests for medications without packets. FDA information was compared with published studies to examine reporting bias, which was classified as study publication bias, outcome reporting bias, or spin. Four additional ESRs reported at least some efforts to include unpublished evidence. ^{232, 311, 318, 322}

Results

Detailed results for all outcomes are reported in **Appendix F**.

Primary Study Results

Anxiety and general mental health outcomes. In the trial of venlafaxine among primary care patients, participants taking venlafaxine showed greater improvement in the primary outcome of anxiety symptoms at 24 weeks followup, compared to placebo (mean difference at followup, -2.1 [95% CI, -4.2 to 0]; p = 0.05, **Appendix F Table 18**). Similar findings were observed for secondary outcomes of global mental health symptom score and the Mental Health subscale of the SF-36. Group differences were not statistically significant for treatment response, remission, or depression symptoms, although all of these trended in the direction of benefit for venlafaxine. ²⁸⁷

In the RCT of escitalopram, which was limited to older adults, more participants taking escitalopram met the criteria for a treatment response than those taking a placebo (OR, 1.87 [95% CI, 1.03 to 3.39]; 60% taking escitalopram compared to 45% taking a placebo, p = 0.05, **Appendix F Table 18**). Treatment response was defined as a clinician rating of improved or very much improved. Participants taking escitalopram also showed greater reduction in global

mental health symptoms and anxiety symptoms, but the finding for anxiety symptoms was not statistically significant (p=.06).²⁸⁸

ESR Results

Anxiety outcomes. The continuous outcome of anxiety symptom improvement was reported on for people with generalized anxiety disorder and panic disorder in general adult populations. (**Figure 34, Appendix F Table 19**). For generalized anxiety disorder, SMDs in anxiety symptoms scores ranged from -0.23 for serotonin modulators (95% CI, -0.53 to 0.06; 8 RCTs, N=1801; I^2 not reported) to -1.84 for bupropion (95% CI, -3.05 to -0.62; 1 RCT, N=11; I^2 not applicable). All but one of the seven effects were statistically significant with most in the medium to large effect size range. The effect for SSRIs was in the medium range, with the confidence intervals indicating a clearly statistically significant effect (SMD, -0.66 [95% CI, -0.90 to -0.43; 23 RCTs, N=2142; I^2 not reported).

Improvements in anxiety symptoms were also reported in three reviews addressing panic disorder, with the use of antidepressants,³¹⁰ buspirone,³¹⁸ and benzodiazepines.³¹¹ Antidepressant use was associated with improved anxiety symptoms broadly, panic symptoms, number of panic attacks, and agoraphobia symptoms.³¹⁰ SMDs ranged from -0.33 (95% CI, -0.47 to -0.20; 12 RCTs, N=2,477; *I*², 57%) for mean change in anxiety symptoms broadly to -0.69 (95% CI, -0.99 to -0.39; 13 RCTs, N=2,987; *I*², 91%) for endpoint agoraphobia scores. SSRIs showed a statistically significant benefit for all of these outcomes except for one agoraphobia outcome. TCAs showed a benefit for all but one agoraphobia and one broad anxiety symptom outcome. TCAs showed a benefit for all but one agoraphobia and one broad anxiety symptom outcome. Benzodiazepines were associated with improvements in panic symptoms and agoraphobia (range of effects: SMD, -0.35 [95% CI, -0.50 to -0.20; 13 RCTs, N=2,371; *I*², 58% to -0.92 [95% CI, -1.22 to -0.61; 7 RCTs, N=1,489, *I*², 77%).³¹¹ However, buspirone had no impact on symptoms of agoraphobia in one small RCT (SMD, -0.01 [95% CI, -0.56 to 0.53; N=52).³¹⁸

Two reviews reported on remission, for antidepressants³¹⁰ and benzodiazepines, both limited to studies among people with panic disorder (**Appendix F Table 20**).³¹¹ Both types of medication demonstrated a benefit at followup of up to 28 weeks. Antidepressants demonstrated a benefit; they were associated with a 17 percent lower likelihood of failure to remit (RR, 0.83 [95% CI, 0.78 to 0.88]; 24 RCTs, N=6,164; I^2 =40%; 51% taking antidepressants vs. 60% taking placebo had not remitted at post-treatment).³¹⁰ Benzodiazepines also demonstrated a benefit; they were associated with a 61 percent higher likelihood of remission (RR, 1.61 [95% CI, 1.38 to 1.88]; 15 RCTs, N=2,907; I^2 =62%; 63% taking benzodiazepines vs. 40% taking placebo were in remission at post-treatment).³¹¹ Remission was not reported for any other type of anxiety disorder.

Three reviews reported on response to treatment, for people with social anxiety disorder³²² and panic disorder (**Figure 35, Appendix F Table 21**).^{310, 311} The largest body of evidence for social anxiety disorder was for SSRIs, which were associated with a 65 percent increase in the likelihood of treatment response. (RR, 1.65 [95% CI, 1.48 to 1.85]; 24 RCTs, N=4,984; I^2 =50%; 54% taking SSRIs vs. 32% taking placebo met study criteria for responding to treatment).³²² For panic disorder, both antidepressants and benzodiazepines demonstrated an increased likelihood of response. Antidepressants were associated with a 28 percent reduced likelihood of failure to respond (RR, 0.72 [95% CI, 0.66 to 0.79]; 31 RCTs, N=6,500; I^2 =67%; 40% taking

antidepressants, 56% taking placebo had not responded at post-treatment, not shown in the figure because it reported the inverse of all other reviews). Benzodiazepines were associated with a 65 percent increased likelihood of response (RR, 1.65 [95% CI, 1.39 to 1.96]; 16 RCTs, N=2,476; *I*²=67%; 65% taking benzodiazepines, 41% taking placebo were in remission at post-treatment). For benzodiazepines, effect sizes were of similar magnitude and statistically significant when studies were excluded from the analyses that (a) had attrition higher than 20 percent, (b) were limited to patients with comorbidities, (c) were industry-funded, and (d) were not industry funded. ³¹¹

Other outcomes. Reviews of RCTs among people with panic disorder and social anxiety disorder found improvements in other important outcomes (**Figure 36, Appendix F Table 22**). Reviews among people with panic disorder found statistically significant improvements in depression and social functioning with antidepressant and benzodiazepine the effect was small and not statistically significant for quality of life with antidepressant use. For example, the standardized effect size for endpoint depression symptom score was -0.41 for antidepressants after 8 to 28 weeks (95% CI, -0.57 to -0.25; 12 RCTs, N=1,794; *I*², 43%) and -0.70 for benzodiazepines after 3 to 15 weeks (95% CI, -1.08 to -0.32; 8 RCTs, N=968; *I*², 78%). One RCT of buspirone did not demonstrate an impact on depression for people with panic disorder. For social anxiety disorder, SSRIs showed a benefit for depression, social functioning, family functioning, and work functioning, and benzodiazepines improved social and work functioning.

Effect modification and findings in specific populations. In addition to effect modification findings described above for specific outcomes, one review examined publication and reporting bias for second generation antidepressants, addressing any anxiety disorder. Among the 57 trials identified, the FDA interpreted 41 of the 57 trials (72%) to have positive results. However, 43 of the 45 published article conclusions (96%) were positive (P < .001). Trials that the FDA determined to be positive were five times more likely to be published compared with trials that were not positive (risk ratio, 5.20; 95% CI, 1.87 to 14.45; P < .001). The reviewers found evidence for study publication bias (P < .001), outcome reporting bias (P = .001), and spin (P = .001). The pooled effect size based on the published literature (Hedges' g, 0.38; 95% CI, 0.33 to 0.42; P < .001) was 15% higher than the effect size based on the FDA data (Hedges' g, 0.33; 95% CI, 0.29 to 0.38; P < .001), but this difference was not statistically significant (P = .001), significant (P = .001), the effect size adjusted for publication bias was statistically significant (P = .001).

Two narrative systematic reviews focused on trials of older adults, and found more limited evidence that antidepressants and benzodiazepines improved anxiety symptoms among older adults (**Appendix F Table 23**). One review found seven placebo or waitlist-controlled RCTs, most limited to patients with generalized anxiety disorder, and reported that antidepressants were associated with reduced anxiety symptoms after 8 to 15 weeks of treatment. Similarly, in three of four placebo-controlled trials limited to older adults with generalized anxiety disorder, panic disorder, or any anxiety disorder, benzodiazepines were associated with decreased anxiety during the 4- to 8-week study period (p<.05). Another review that addressed pharmacologic treatment of mental health disorders in perinatal patients

found no studies of pharmacologic treatment (benzodiazepines or other anxiolytics) for anxiety among perinatal patients (**Appendix F Table 23**).²³²

KQ5. What Are the Harms of Treatment of Anxiety (Psychotherapy or Pharmacotherapy) in Adults, Including Pregnant and Postpartum Persons?

Summary

None of the RCTs or ESRs of psychological treatment reported on adverse events, but there was no pattern of effects indicating an elevated risk of harm. For the harms of pharmacologic treatment, we included three RCTs (**Table 30**)^{287, 288, 324} and eight ESRs addressing medications other than antidepressants, which were addressed above under depression (**Table 32**).^{232, 309-311, 316, 318, 320, 322} Evidence indicated an increase in non-serious harms as measured by a higher percent of participants experiencing any adverse events or withdrawals due to adverse events if they were taking medication (vs. placebo). Serious adverse events were rare, and data were insufficient to determine whether the risk of serious harms was increased. Case-control studies found an association between benzodiazepine use and suicide death³²⁵ and spontaneous abortion.³²⁶ However, the inability to fully match cases and controls on severity of mental health symptoms and other health behaviors such as substance use limited our confidence in the causal nature of these associations.

Psychological Treatment of Anxiety

None of the included RCTs or ESRs of psychological treatment of anxiety reported on harms.

Pharmacologic Treatment of Anxiety

Three primary RCTs of medication use among primary care patients reported on adverse events (n=669, **Tables 29 and 37**). These included both RCTs described under KQ4 of venlafaxine²⁸⁷ and escitalopram²⁸⁸ as well as an RCT of buspirone that was not included for KQ4 because it had only 4 weeks of followup.³²⁴ All three medications were associated with statistically nonsignificant increases in the experience of any adverse effects (**Table 37**, **Appendix F Table 24**). Serious adverse effects were rare. In the trial of venlafaxine, four participants (3.3%) taking venlafaxine experienced serious adverse events compared with five (4.1%) who were taking placebo (RR, 0.79 [95% CI, 0.21 to 3.03], n=244).²⁸⁷ No participants experienced serious adverse events in the RCTs of either buspirone after 4 weeks or escitalopram after 12 weeks.²⁸⁸ Escitalopram had the greatest between-group difference in experiencing any adverse events (RR, 1.82 [95% CI, 0.94 to 3.51), N=177, 76% taking escitalopram vs 64% taking placebo). Among non-serious harms that were increased with escitalopram use were fatigue or somnolence (p<.001, 41% vs 11%) and urinary symptoms (p=.002, 9% vs 0%), but aches were higher in the placebo group (p=.05, 15% vs 6%).

Eight ESRs reported on harms or dropout for any reason (**Table 38**). ^{232, 309-311, 316, 318, 320, 322} Detailed results for all outcomes are shown in **Appendix F Table 25**. Dropout due to adverse events was increased with the use of antidepressants (for panic disorder), ³¹⁰ SSRIs and SNRIs (for social anxiety disorder), ³²² and benzodiazepines (for panic disorder) (**Figure 37**). In addition, persons with panic disorder were slightly more likely to experience any adverse events when taking antidepressants, compared to placebo (RR, 1.11 [95% CI, 1.07 to 1.15); 16 RCTs, N=4,246; *I*², 0%). ³¹⁰ The most common non-serious harms reported by older patients with anxiety included gastrointestinal complaints, feelings of fatigue or sedation, and sleep concerns. ³⁰⁹ The findings for dropout for any reason ranged from favoring pharmacotherapy to favoring placebo (**Figure 38**). Seven reviews addressing antidepressant use for any indication (including anxiety) were also included (**Table 38**), however we refer the reader to the results above under Depression (KQ5) for an examination of risks associated with antidepressant use. ²⁴⁴, ²⁴⁶, ²⁴⁸, ²⁵⁰, ²⁵³, ²⁵⁴

For benzodiazepine use, an extensive review of pharmacologic treatment of mental health conditions during the perinatal period concluded that the strength of evidence was low for an association with spontaneous abortion and NICU admissions (**Appendix F Table 26**). The review also concluded that evidence was insufficient for preeclampsia, perinatal death, birthweight, Apgar score, and infant respiratory distress. They found no evidence on the association of benzodiazepine use with 19 other serious outcomes included in their review. Among older adults, a review of five studies of benzodiazepine treatment for anxiety found that mild adverse effects such as drowsiness, faintness, and light-headedness were more common with benzodiazepines than placebo. One study in this review reported a serious adverse event (severe gastralgia) in one participant taking a placebo (at 15 days) (**Appendix F Table 26**).

Additional harms of antidepressants are reported above under the harms of depression treatment; many of those reviews included trials of antidepressant use for any indication (including anxiety disorders). Even findings in reviews specific to people with depression likely also apply to people with anxiety, given the high level of comorbidity between these two conditions.

We identified two additional case-control studies published in our search window (**Table 39**) examining the association between benzodiazepine use and spontaneous abortion (n=262,070)³²⁶ or suicide risk (n=308);³²⁵ outcomes that were not addressed in the ESRs. The good-quality study of spontaneous abortion was based on a cohort of 442,066 pregnancies in the Ouebec Pregnancies Cohort, a cohort drawn from the Quebec Public Prescription Drug Insurance Plan. 326 The final sample included 26,789 patients with spontaneous abortions between gestation weeks 6 and 20, and 134,305 matched controls with pregnancies in the same calendar year and gestational age. Confounding variables pulled from medication dispensing databases, other medical records, and demographic databases included: antidepressant use, antipsychotic use, maternal age, welfare recipient status, urban dweller status, past 12 months' healthcare utilization (inpatient, general practice, psychiatric, other specialty), past 12 months' mental health diagnoses (mood and anxiety disorders, insomnia), folic acid exposure, and medical comorbidities (hypertension, diabetes, asthma, thyroid disorders, tobacco, alcohol or other drug dependence). This study found that benzodiazepines were associated with an 85 percent higher risk of spontaneous abortion (OR, 1.85, 95% CI, 1.61 to 2.12; 1.4% of cases had benzodiazepines dispensed vs. 0.6% of controls). They also found higher risk levels for both long- and short-acting agents, and all

specific agents, as well as a dose-response effect (all p<.05). This was a well-executed study, however they could not directly measure symptom severity or other health behaviors that may be associated with mental health symptoms such as substance use, which could be independently related to spontaneous abortion.³²⁶

The fair-quality case-control study of suicide risk used Sweden's national cause of death records to identify people who had died by suicide, and matched them 1-to-1 with people with mental health service use in the same timeframe by age, sex, and primary mental health diagnosis. 325 Medication exposure was determined by a prescription database. Other potential confounders controlled for included: prescriptions for antidepressants, anticonvulsants, lithium, psychostimulants, antipsychotics and sedatives; previous suicide attempt; previous psychiatric inpatient stay; previous non-psychiatric inpatient stay; age; sex; and diagnostic group (mental and behavioral disorder due to substance use, schizophrenia and related conditions, bipolar disorder, depressive disorder, anxiety disorder, disorders of adult personality and behavior, Asperger's/ADHD, and substance use). This study found that benzodiazepines were associated with an 83 percent higher odds of suicide death (OR, 1.83, 95% CI, 1.06 to 3.14; 42% of cases had benzodiazepines prescribed vs. 28% of controls). As with the other case-control study, this was a well-executed study but could not directly measure symptom severity or other health behaviors that may be associated with mental health symptoms that may be important confounders. In addition, this study relied on prescriptions rather than dispensing as the measure of benzodiazepine exposure, which is even further removed from medication actually taken.³²⁵

Suicide Risk

KQ1. Do Suicide Risk Screening Programs in Primary Care or Comparable Settings Result in Improved Health Outcomes in Adults, Including Pregnant and Postpartum Persons?

KQ1a. Does Sending Suicide Risk Screening Test Results to Providers (With or Without Additional Care Management Supports) Result in Improved Health Outcomes?

Summary

We found one short-term RCT (n=443) that examined screening for suicide risk, which was limited to primary care patients who had screened positive for depression (**Table 40**).³²⁷ This trial reported no statistically significant group differences in suicidal ideation at 2 weeks' followup, and only a single suicide attempt among study participants.

Study Characteristics

One short-term RCT (n=443) was included for addressing the benefits of suicide screening, which was also included in the previous review (**Tables 40–42, Appendix G Table 1**).³²⁷ This

trial included adult primary care patients who had screened positive for depression in general practices in the UK. Patients were randomized to suicide screening or to answer health and lifestyle questions, with the primary aim of determining whether suicide screening increased the likelihood of suicidal ideation. Participants who screened positive for suicide risk were given information about helplines and other sources of help and were encouraged to use those resources. The mean age was 48 years (range, 18 to 92 years) and 70 percent were women. Retention was 81 percent at the 2-week followup.

Results

At 2 weeks' followup, one control group participant had attempted suicide and there were no suicide attempts in the screening group (**Table 43**).³²⁷ There were no statistically significant differences between groups in the proportion feeling that life was not worth living (28% in the screening group vs. 24% in the control group; OR, 1.23 [95% CI, 0.76 to 1.98]), wishing they were dead (23% in both groups; OR, 1.01 [95% CI, 0.61 to 1.66]), or reporting thoughts of taking their own life (15% in the screening group vs. 11% in the control group; OR, 1.36 [95% CI, 0.72 to 2.54).³²⁷ Thus, although some outcomes trended in the direction of harm, confidence intervals were wide, making it inadvisable to draw conclusions about the short-term impact of suicide screening.

KQ2. Do Instruments to Screen for High Suicide Risk Accurately Identify Adults, Including Pregnant and Postpartum Persons, With High Suicide Risk in Primary Care or Comparable Settings?

Summary of Results

We included three studies that screened for suicidal ideation (**Table 44**). 328-330 Most screening instruments reported sensitivity and specificity above 0.80 for at least one reported cutoff (**Figure 39**). However, there was no replication of any instrument and two of the three studies included only three 328 and 12330 individuals with suicidal ideation or at very high risk according to the reference standards. The study with the most events was limited to older adults. 329

Study Characteristics

Three studies screening for suicidal ideation were included; ³²⁸⁻³³⁰ two were included in the previous review (**Table 44**). ^{329, 330} Each study examined a different screening test, including two versions of the Geriatric Depression Scale (GDS), three separate questions about suicide from the Symptom Driven Diagnostic System for Primary Care (SDDS-PC) (feeling suicidal, thoughts of death, wishing you were dead), and an unnamed suicide risk assessment tool. All three studies were conducted in the US. Two recruited participants from primary care and the third recruited participants from the ED for any chief complaint (i.e., not limited to patients with mental health concerns). Sample sizes ranged from 124 to 1,001. Two studies recruited adults 18 years and

older while one study recruited older adults (≥65 years) (**Table 44**). Mean age ranged from 47 to 75 years (**Table 45**). Women were represented in higher proportions than men: 52 to 63 percent of participants were women. Race and ethnicity were reported in only one study;³²⁹ 93 percent were White. SES was reported in one study with a mean of 14 years of education. ^{329, 330}

Two studies used the SCID (one along with the HAM-D) to determine suicidal ideation, administered within a maximum of 4 days. ^{329, 330} The third used an unstructured interview from a psychiatrist administered on the day of the screening test. ³²⁸ The proportion of participants who were identified through interviews as being at risk of suicide ranged from 1.2 percent to 11 percent.

Results

GDS-15

One study reported test accuracy for the GDS-15 to identify suicidal ideation in older adults. The authors determined a GDS-15 cutoff of \geq 4 would maximize sensitivity and specificity, but the optimal cutoff for women alone was lower (\geq 3) and for men it was higher (\geq 5). At a GDS-15 cutoff of \geq 4, sensitivity to detect suicidal ideation was 0.75 (95% CI, 0.64 to 0.84) and specificity was 0.82 (95% CI, 0.78 to 0.85) (**Appendix G Table 2**). At higher cutoffs (\geq 5, \geq 6), sensitivity decreased and specificity increased; at lower cutoffs (\geq 2, \geq 3) sensitivity increased and specificity decreased.

GDS-SI

One study reported test accuracy for the GDS-SI. The GDS-SI is a 5-item subset of the GDS that addresses suicidal ideation (GDS items 3, 7, 11, 12, and 14). The authors identified a GDS-SI cutoff of \geq 1 as optimal to screen for suicidal ideation, with a sensitivity of 0.80 (95% CI, 0.69 to 0.88) and a specificity of 0.80 (95% CI, 0.77 to 0.84) (**Appendix G Table 2**). Stratified results showed at a GDS-SI cutoff of \geq 1; test performance was similar between men and women. At higher cutoffs (\geq 2, \geq 3), sensitivity decreased and specificity increased.

SDDS-PC

One study (n=1,001) reported the test accuracy of three questions from the SDDS-PC to screen for suicidal ideation in primary care.³³⁰ The sensitivity of the "feeling suicidal" symptom to identify suicidal ideation was 0.83 (95% CI, 0.62 to 1.0) and the specificity was 0.98 (95% CI, 0.97 to 0.99). The "thoughts of death" symptom resulted in a sensitivity of 1.0 (95% CI, 0.76 to 1.0) and a specificity of 0.81 (95% CI, 0.78 to 0.84). The last symptom—"wishing you were dead"—yielded a sensitivity of 0.92 (95% CI, 0.76 to 1.0) and a specificity of 0.93 (95% CI, 0.92 to 0.95) (**Appendix G Table 2**).³³⁰

Suicide Risk Assessment Tool

One newly identified study examined the accuracy of a new risk assessment tool.³²⁸ The aim of the tool was to predict the risk of committing suicide within 72 hours and to replicate a

psychiatrist-recommended intervention. The risk assessment tool was replicated with a sequentially recruited ED population (n=124). Compared with an interview from a psychiatrist, the sensitivity of the tool to identify moderate or high suicide risk was 0.42 (95% CI, 0.19 to 0.68) and the specificity was 0.98 (95% CI, 0.94 to 1.0). Only 12 participants were identified as at moderate or high risk of suicide (**Appendix G Table 2**). 328

KQ3. What Are the Harms Associated With Screening for Suicide Risk in Primary Care or Comparable Settings in Adults, Including Pregnant and Postpartum Persons?

The same short-term study (n=443) that was included for KQ1 was the only evidence included for assessing the harms of suicide screening (**Table 40**).³²⁷ This study was designed to determine whether screening for suicide among people with symptoms of depression increased the risk of suicidal ideation. As described above under KQ1, two of three suicidal ideation items indicated a possible higher risk with screening, however the findings were inconclusive due to the lack of statistical significance and very wide confidence intervals (**Table 43**).

KQ4. Does Treatment of High Suicide Risk (Psychotherapy or Pharmacotherapy) Result in Improved Health Outcomes in Adults, Including Pregnant and Postpartum Persons?

Summary of Results

We included 23 RCTs (reported in 36 articles, N=22,632) of suicide prevention among people at increased risk of suicide (**Table 46**). ³³¹⁻³⁶⁶ The impact of psychological interventions for suicide prevention on suicide deaths could not be determined due to the small number of events, however enough events were available to address suicide attempts. One large (n=18,882) goodquality multi-site trial conducted in US integrated care settings tested two suicide prevention interventions among adults with an elevated risk for suicide based on item 9 of the PHQ-9.³⁶⁵ This study found that, compared to usual care, a care management intervention had no impact on the rate of suicide attempts (HR, 1.07 [97.5% CI, 0.84 to 1.37]; p=.52) and a low-intensity online skills training intervention was associated with an *increased* risk of suicide attempts (HR, 1.29) [97.5% CI, 1.02 to 1.64]; p=.015) Most other studies reported five or fewer suicide attempts per study group and the pooled effect was not statistically significant (OR, 0.94 [95% CI, 0.73 to 1.22]; 12 RCTs [n=14,573]; I^2 =11.2%, including only the care management arm of the large trial; Figure 40, Table 47). Although there was a small statistically significant benefit for depression symptom severity, there was no clear improvement over usual care for suicidal ideation, self-harm, other mental outcomes, or emergency or inpatient healthcare utilization. (Table 47). Usual mental health care was the most common control group, and was in some cases enhanced or optimized, so most of the included studies could be considered comparative effectiveness studies. The study with the most favorable findings (n=598)used individually tailored depression care management for older adults who had screened positive for depression.³³⁷ This study reported improvements in depression outcomes for up to one year and

suicidal ideation for up to eight months, but only five suicide attempts and one suicide death over two years. One study examined the impact of a pharmacologic intervention and found no differences between those taking placebo or 600 mg/day of lithium for up to one year in any suicide-related outcome, although medication adherence was low in this study.

Study Characteristics

23 RCTs (N=2,694) examined the benefits of interventions to prevent suicide among those at increased risk (**Table 46**), ^{336-338, 340, 342, 343, 345, 347-351, 353-355, 358, 359, 361-366} including one that aimed to both reduce depression and prevent suicide among older adults with a depressive disorder. ³³⁷ Two studies were restricted to older adults, ^{337, 359} one was limited to young adults (ages 18-25 years), ³⁶⁶ and none were limited to perinatal women. Many of the studies were restricted to specific populations, however, including persons meeting the criteria for borderline personality disorder, ^{336, 340, 342, 349, 350, 355} veterans, ^{338, 345, 353, 362, 364} active duty members of the US Army, ³⁴⁷ and college students. ^{348, 354, 363}

Fifteen of the trials were conducted in the US, ^{337, 338, 343, 345, 347-349, 353, 354, 359, 361-365} and the remaining were in Australia, ^{340, 366} Canada, ³⁵⁰ The Netherlands, ³⁵⁸ Denmark, ³⁵¹ and the UK. ^{336, 342, 355} Studies used a wide range of recruitment strategies. The most common approaches were referral from medical or mental health practitioners, however three recruited through screening in primary care clinics ^{337, 353, 359} and one identified patients through examination of electronic medical records for PHQ-9 results, which was routinely administered at mental health visits and primary care visits for depression treatment in the participating health systems. ³⁶⁵ Three studies of a mobile app recruited patients from online forums, including some that focused on mental health or suicide prevention topics. ^{343, 351, 358} We excluded studies that recruited patients from emergency or inpatient settings who were in the midst of an acute suicidal crisis, due to limited applicability of the findings to patients who would be identified through screening in primary care settings.

Sociodemographic information about the included samples are presented in **Appendix G Table 3** and summarized in **Table 48**. Across all studies, the mean age was 33.8 years, and 66.3 percent of participants were women. Among the twelve trials conducted in the US and reporting on race or ethnicity, the percent of participants who were Black ranged from 18 to 31.9, the percent Hispanic/Latino ranged from 3.6 to 45.1, and the percent White ranged from 14.3 to 92. The highest proportions of Asian American or Pacific Islander, and Native American participants in any study were 16.1 percent and 4.8 percent, respectively. Only two trials included a sample in which less than half of participants were White, a study of veterans age 18-55³⁴⁵ and one of college students³⁶³. Two studies appeared to be primarily comprised of people with significant socioeconomic challenges.^{336, 361} One of these had a high proportion (54%) of participants who had experienced homelessness and 43 percent with an annual income below \$10,000.³⁶¹ In the other study, 47.7 percent were permanently disabled and only 11.4 percent were employed.³³⁶

One study examined the impact of a pharmacologic intervention (lithium)³⁶² and the remaining examined behavioral interventions, along with usual mental health care. The most common intervention approach was dialectical behavior therapy (DBT) or programs based on DBT principles, used in seven studies (**Table 49, Appendix G Table 4**).^{340, 345, 349, 350, 354, 355, 361, 365, 366}

The DBT studies were wide ranging in intensity and fidelity to original DBT approaches. They included some lower-intensity approaches such as a self-guided smartphone app, ³⁶⁶ a brief online skills development program with brief messages from an interventionist, ³⁶⁵ and a single 45to 60-minute session.³⁶¹ Higher contact interventions included weekly individual and group sessions for 6 months³⁴⁵ to 1 year.^{349, 354, 355} DBT includes cognitive behavioral elements and directly addresses suicidal thinking and behavior. Common elements included mindfulness, emotional regulation, distress tolerance, interpersonal effectiveness, and dialectics (i.e., understanding and tolerating two simultaneous yet opposing truths, such as acceptance of a current state or skill level and a desire to improve). Three other interventions used CBT approaches: one offered up to 30 CBT counseling sessions, ³⁴² one tested an app-based intervention³³⁸ and the third used a CBT program to improve sleep and was limited to people with suicidal ideation and insomnia. 353 Other traditional clinical approaches included a 60minute crisis planning meeting, ³³⁶ depression care management, ^{338, 365} and the Collaborative Assessment and Management of Suicidality (CAMS) approach. 347 Two other novel approaches that have not been widely used were an app-based intervention designed to increase aversion to self-injurious thoughts and behaviors through pairing of words and images, 343 and a series of expressive writing exercises.³⁴⁸

Control groups involved usual care. For most studies, this meant usual specialty mental health care (i.e., active treatment), due to the potential serious consequences of suicidal ideation. For some studies, usual care was enhanced in some way, such as by providing training to control providers, matching the amount of contact between the control and intervention groups, or limiting the control providers to those deemed to be expert clinicians in the community.

Five studies were rated as good quality^{336, 338, 342, 353, 365} and the remaining were rated as fair quality. The most common reasons for downgrading studies from good to fair included attrition greater than 10 percent, lack of information about allocation concealment and randomization procedures, and questions about the baseline comparability of the groups (often secondary to small sample sizes).

Results

Detailed results for all outcomes are reported in **Appendix G**.

Suicide-Related Outcomes

Two trials reported on suicide deaths by treatment group, both at 2 years' followup. ^{337, 349} One study was limited to older adults and reported one death by suicide. ³³⁷ The other study was among patients with borderline personality disorder and reported no suicide deaths (**Appendix G Table 5**). ³⁴⁹

Twelve trials reported suicide attempts and indicated no reduction in suicide attempts for the studied interventions. ^{337, 342, 345, 347, 349, 351, 354, 358, 361, 362, 364, 365} The interventions studied included DBT, CBT, CAMS, lithium, and care management. The best evidence on suicide attempts comes from a large (n=18,882) good-quality multi-site trial conducted in US integrated care settings. ³⁶⁵ This study tested two suicide prevention interventions among adults with an elevated risk for

suicide based on item 9 of the PHQ-9. This study found that, compared to usual care, a care management intervention had no impact on the rate of suicide attempts (HR, 1.07 [97.5% CI, 0.84 to 1.37]; p=.52) and an online DBT-based skills training intervention was associated with an *increased* risk of suicide attempts (HR, 1.29 [97.5% CI, 1.02 to 1.64]; p=.015). Estimated event rates of the primary outcome of fatal or nonfatal self harm were 3.3% for those offered care management, 3.9% for those offered skills training, and 3.1% for those receiving usual care. The skills training intervention involved minimal contact with skills coaches, who did not provide psychotherapy but sent messages through the electronic health record portal to reinforce each visit to the online program, encourage practice of specific skills, and reach out to participants without recent visits. Frequency of outreach depended on each participant's level of involvement but was at least monthly during the initial 6 months. The results for this trial held even among extensive sensitivity analyses.

Most of the remaining studies had only one to five suicide attempts in each group; only two other trials had more than ten suicide attempts in either group. Both of these trials were limited to people diagnosed with borderline personality disorder, and they used CBT³⁴² and DBT interventions. Of these two, a very high-intensity DBT intervention trial was the only study to find a statistically significant reduction in suicide attempts (OR, 0.34 [95% CI, 0.14 to 0.80], n=101). The intervention for this trial involved a median of 42 individual and 39 group DBT sessions. The overall pooled effect combining all twelve trials reporting this outcome (and including only the care management arm of the very large trial) was not statistically significant, with follow-up ranging from 3-months to 2-years (OR, 0.94 [95% CI, 0.73 to 1.22]; 12 RCTs [n=14,573]; $I^2=11.2\%$, Figure 40, Table 47).

Twelve trials reported on change in a continuous measure of suicidal ideation severity or number of days with suicidal ideation. $^{338, 343, 345, 348, 349, 351, 353, 354, 361, 363, 366}$ The pooled analysis indicated no impact of the interventions on suicidal ideation beyond usual care (SMD, 0.14 [95% CI, -0.31 to 0.02]; I^2 =54.8%, 12 RCTs, N=1,734, **Figure 41, Table 47, Appendix G Table 6**). Point estimates ranged in both directions, and only two of the individual trials reported a statistically significant improvement at any timepoint on a continuous measure of suicidal ideation. $^{354, 366}$ The trial of older adults who screened positive for depression reported a greater reduction in the percent of participants with suicidal ideation in the care management group (29.4% at baseline to 16.5% at followup) compared to usual care (20.1% to 17.1%, p=.01 for the difference between groups). 337

Other Mental Health Outcomes, Quality of Life, and Functioning

The other mental health outcomes reported most widely included depression-related outcomes (remission, response, ³³⁷ and symptom severity, ^{336, 337, 342, 345, 348-350, 353, 354, 361, 366} self-harm (nonsuicidal intent, or a mix of suicidal and non-suicidal intent), ^{336, 340, 350, 354, 355, 361} global mental health symptom severity, ^{336, 342, 347, 350, 355} and anxiety symptom severity (**Appendix G Tables 7 and 8**). ^{336, 342, 345, 361, 366}

We conducted meta-analysis for depression symptom severity scores and found that suicide prevention treatment in high-risk individuals was associated with a small, statistically significant reduction in depression symptoms (SMD, -0.22 [95% CI, -0.33 to -0.10]; 11 RCTs [n=2,177];

 I^2 =0%, **Figure 42**, **Table 47**). Three trials reported statistically significant reductions in depression symptoms, including the trial of a care management intervention among older adults who screened positive for depression; the intervention in this study also targeted depression. ³³⁷, ³⁵³, ³⁵⁴ This care management study found a 3.5-point greater reduction in the HAM-D for participants in the intervention group at four months post-baseline (mean difference in change from baseline [MD], -3.5 [95% CI, -4.7 to -2.3]; n=598). The effect size diminished over time, and group differences were not statistically significant at the final followup after 18 months (p=.06). This study also reported an increased likelihood of depression remission at up to 8 months' followup (OR, 2.1 [95% CI, 1.1 to 4.2]; n=487; 41.1% in the intervention group, 31.8% in the control group) and an increased likelihood of a clinically significant response at up to 1 year (OR, 2.0 [95% CI, 1.1 to 3.8]; n=405; 52.1% in the intervention group, 42.0 % in the control group reduced their HAM-D score by 50% or more). ³³⁷

Five trials reported self-harm, all were in trials among patients with a diagnosis of borderline personality disorder. ^{336, 340, 350, 354, 355} The findings were mixed and inconclusive (**Appendix G Table 6**). Four of these trials reported the proportion of participants with episodes of self-harm but the results were inconclusive; the pooled effect had wide confidence intervals (OR, 1.21 [95% CI, 0.71 to 2.07]; 7 RCTs [n=1,009]; *I*²=27.1%). On the other hand, two trials reported reductions in the number of self-harms episodes, among those with any self-harm episodes at baseline. ^{350, 355} One of these reported a reduced number of suicidal and self-injurious episodes at the final, 32-week followup (1.4 in the intervention group, 2.6 in the control group over the previous 12 weeks, p<.04). ³⁵⁰ The other trial reported a reduced number of days with self-harm in the previous 2 months (IRR, 0.91 [95% CI NR], p<.001). ³⁵⁵ These two studies and a third that showed a reduced proportion with self-harm were high-contact trials of DBT among patients diagnosed with borderline personality disorder. ³⁴⁹

Global mental health symptom severity measures generally showed very small, statistically non-significant differences in improvement favoring the intervention groups, with most group differences being one point or less on a wide variety of scales (**Appendix G Table 8**). Similarly, anxiety symptom severity, mental health-related quality of life, global quality of life, and social function were each reported in one to four studies, with null or mixed results.

Other Health Outcomes

The very large trial found no group differences in inpatient admissions with a mental health diagnosis. Two studies limited to patients with borderline personality disorder found no group differences in the proportion of patients with Accident and Emergency Department attendances or inpatient admissions (**Appendix G Table 9**). 336, 340

Effect Modification and Findings in Specific Populations

None of the trials reported on effect modification by age, gender, race, or ethnicity, nor was there sufficient evidence to explore effect size variability by study or intervention characteristics through stratified analyses or meta-regression. The very large trial found that several demographic characteristics (sex, age distribution, race and ethnicity) and clinical characteristics (location of index visit, rates of prior mental health diagnoses) varied across levels of

intervention uptake more than expected by chance. However, these comparisons did not show a consistent relationship between baseline indicators of risk and specific levels or types of intervention participation.³⁶⁵

KQ5. What Are the Harms of Treatment of High Suicide Risk (Psychotherapy or Pharmacotherapy) in Adults, Including Pregnant and Postpartum Persons?

Two of the included RCTs of suicide prevention that we examined reported on harms. ^{336, 362} There were no differences between groups at followup on an instrument designed to assess the perceived level of coercion experienced by service users during hospital admission. ³³⁶ There was no pattern of effect in the studies included for KQ4 to indicate paradoxical harms of treatment. The study of lithium found a higher rate of non-serious adverse events (75.7% with lithium, 69% with placebo, p-value not reported), a slightly higher rates of serious adverse events (38.8 % with lithium, 34.1% with placebo, p-value not reported) but but no difference in withdrawals due to adverse events (1.2% with lithium, 1.5% with placebo, p-value not reported). ³⁶²

Chapter 4. Discussion

Summary of Evidence

We addressed five key questions for each of anxiety, depression, and suicide risk, with varying levels of support for mental health screening (**Table 50**). We found both direct and indirect evidence to support screening for depression. The direct evidence is more equivocal than the indirect evidence, being a smaller body of evidence and having fewer statistically significant findings. There were some important limitations to the evidence for depression screening among older adults, where benefits were generally not seen. In addition, the lack of an unscreened control group and presence of additional program components beyond screening in many of the depression screening studies made it difficult to isolate the specific effects of screening alone in these studies. However, the indirect evidence is robust that feasible screening tools with reasonable accuracy are available, and that treatment is effective. The evidence on depression screening tools and benefits and harms of depression treatment in general and older adults were not addressed in the previous review so are newly considered. Since the USPSTF has a long-standing "B" recommendation and depression screening is becoming of the standard of care, it will grow increasingly difficult to add substantively to the evidence base of direct evidence.

We found clear evidence that there are effective treatments available to treat anxiety, particularly CBT, antidepressants, and benzodiazepines, but the direct evidence for screening for anxiety was extremely limited and did not suggest a benefit. Further, the evidence on the diagnostic accuracy of screening tools had minimal replication for anxiety disorders other than generalized anxiety disorder. Because we focused on a limited number of screening tools, there may be additional diagnostic accuracy studies available, however we believe they are unlikely to provide more robust evidence than we found.

The direct and indirect evidence on screening for suicide risk was limited, and the indirect evidence indicated that implementation of some interventions that are feasible for wide-spread use in health care systems may either have no impact on suicide attempts or may paradoxically *increase* the risk of a suicide attempt. However, the treatment evidence is predominantly compared with usual specialty mental health care, making it difficult to understand the absolute treatment effects. Unlike the previous review, the current review did not include treatment studies in persons seeking treatment in urgent or emergency settings due to their low applicability to screening in primary care settings, but with the completion of a very large implementation trial we are able to conclude that some interventions are likely ineffective or potentially harmful.

Screening for Depression

The direct evidence for the benefits of screening for depression was very similar to that in the previous review, with only two new studies added. ^{162, 165} Trials in general and perinatal populations demonstrate increased rates of depression remission or falling below a specified

symptom severity level after six to twelve months. The evidence in older adult populations is more limited and did not show a clear benefit. Only four studies examined screening in older adults and only one used a depression measure that was specifically designed for older adults. There is ample evidence that screening instruments can identify people with MDD with reasonable accuracy, and cutoffs could be optimized for specific local settings and populations. The studies included in our review generally confirmed previously determined optimal cutpoints. However, the evidence did raise some questions about the typical EPDS cutoff. While a previous meta-analysis had identified a cutoff of ≥ 12 as optimal to identify postpartum depression using the EPDS, the IPD meta-analysis included in our review determined that an EPDS cutoff of ≥ 11 yielded the best balance of sensitivity and specificity (**Figure 8**).

Aside from test accuracy studies, an independent stream of evidence supports the PHQ-9 for depression screening as well, based on broad positivity rates. From 2015-2016, 7.5 percent of US adults scored \geq 10 on the PHQ-9, according to National Health and Nutrition Examination Survey (NHANES) data. This is only slightly higher than the estimated percent of US adults with a major depressive episode in 2015 (6.7%), separation of the PHQ-9.

In contrast to our findings, the Canadian Task Force on Preventive Health Care (CTFPHC) does not recommend screening for depression, based on the lack of direct evidence on the benefits and harms of routinely screening asymptomatic adults. The review that this recommendation was based on only included studies in which the screening intervention was a normal part of care and that had an unscreened comparison group. Thus, only three of the screening studies included in our review could have met their inclusion criteria and were published at the time this review was conducted, and only one these was explicitly listed as examined and excluded from their review. This study did not integrate screening into the normal care process, but instead screening was undertaken by study staff. In addition, CTFPHC stated that it "had concerns about the potential harms of screening (e.g., false positive, unnecessary treatment, labelling and stigma) and appropriate use of limited resources."

Depression Treatment

We found evidence that psychological and pharmacologic treatment for depression improve depression as well as other outcomes (e.g., quality of life), in broad patient samples as well as in studies among primary care patients. The included reviews generally reported improvements in depression symptom severity in standardized units because specific measurement tools varied across studies. Unfortunately, it is difficult to understand the clinical importance of these effect sizes, beyond Cohen's rules of thumb that 0.20, 0.50, and 0.80 could correspond to small, medium, and large effects.³⁷¹ In several of the reviews by Cuijpers and colleagues, they estimated a Number Needed to Treat (NNT) to benefit one extra person with psychological interventions compared to control conditions.¹⁹⁵ For the broadest finding (SMD, -0.72 [95% CI, -0.78 to -0.67]), the review authors reported a NNT of 4.0 at the end of the acute treatment phase (typically 2-6 months), assuming a control group recovery rate of 19%. NNTs ranged from 2.5 to 8.4 in this review, across sensitivity analyses and subgroup analyses for different specific types of psychological interventions, suggesting clinically important effect sizes. A separate review reported pooled response rates for psychological treatment, defined as the

proportion with 50% reduction in depression symptoms.³⁷² The overall response rate in psychotherapies at two months after baseline was 41% (95% CI, 38 to 43), compared with 17% (95% CI, 15 to 20) for usual care and 16% (95% CI, 14 to 18) for waitlist.³⁷² We also found evidence that depression treatment improves quality of life and other outcomes that may be even more important to people with depression than depressive symptoms.³⁷³⁻³⁷⁵ While CBT was the most commonly studied specific psychological intervention and had the most support, the use of other counseling approaches was supported as well, both within our included evidence and as examined by other reviewers.³⁷⁶

While we found evidence that psychological treatment improved treatment response at one year and beyond, we found little synthesized information on the longer-term efficacy of pharmacologic treatment of depression. A network meta-analysis is underway to explore the efficacy, tolerability and acceptability of antidepressants in studies with 3-month followup or longer. 225 However, the published studies with longer-term outcomes appear to be primarily focused on whether it is beneficial to remain on antidepressants after remission, rather than on demonstrating a long-term benefit of the original course of antidepressants. Relapse prevention is outside the scope of our review; however, as an example, we did find an older review of pharmacotherapy for relapse prevention reporting that continued antidepressant use was associated with a reduction in relapse (OR = 0.35; 95% CI $0.32-0.39^{377}$). The review found that the effect size was not affected by patient age, drug class, depression subtype, or treatment duration. Another review that conducted a network meta-analysis examining sustained response for pharmacologic, psychological, and combination treatment, using outcomes reported at one year post-treatment initiation (or the closest available). 378 This review reported that sustained response was most likely with combination treatment, followed by psychological treatment alone. Pharmacologic treatment alone had lower rates of sustained response than either combination or psychological treatment and did not differ from usual care.

The synthesized evidence also reported effects in important patient populations. Benefits were reported for psychological treatment among studies limited to younger adults, older adults, perinatal patients, patients with or without medical comorbidities, primary care patients, and for adults who are not White (but specific race and ethnic groups were not further specified).

One important practice consideration for maximizing the effectiveness of treatment for depression is recognizing and minimizing stigma associated with depression³⁷⁹ and other mental health conditions. Stigma can impede access to care via multiple mechanisms.³⁸⁰ Like many Americans, some primary care clinicians carry stigmatizing attitudes toward depression, which may reduce their effectiveness in helping their patients with depression.³⁸¹ A recent survey of 71 primary care clinicians confirmed that clinicians varied in the level of stigma they felt about depression, and higher levels of stigma were found in men, medical residents, those without personal exposure to mental illness, younger clinicians, and those who reported treating depression less frequently than their counterparts. We found no studies that aimed to reduce mental health-related stigma in healthcare providers, but at the population level, anti-stigma campaigns can help reduce stigma, at least in the short term.³⁸²

Harms Associated With Treatment for Depression

We found that the risk of non-serious side effects is increased with the use of antidepressants, but the evidence on serious harms was more equivocal. The risk of suicide with the use of SSRIs is difficult to determine. A 2009 analysis of data from RCTs by the FDA concluded that there was an increase in the risk of suicidal behavior (suicide deaths, attempts, preparatory acts, and ideation combined) for persons younger than 25, no association for adults age 25 to 64, and a reduced risk in older adults.³⁸³ This finding is consistent with the black-box warning on antidepressants for persons age 24 years and younger. 384 More recent evidence covered by our review, including both RCTs and observational data, suggest an increased risk of suicide attempts in adult populations younger than age 65, with a very low level of absolute risk (0.7% with second generation antidepressants vs. 0.3% with placebo in RCTs). 256 The review that reported this finding conducted a number of analyses using different pooling methods. We selected the effect we believed to be most consistent with the AHRQ Evidence-based Practice Center (EPC) program guidance, which was the Peto OR. Other methods reported in the review and supported by the EPC program guidance included a fixed effect Mantel-Haenszel model and Bayesian approaches, and these models also demonstrated statistically significant increases in risk. However, this analysis was not stratified to determine effects in adults younger than 25 compared with those age 25 and older. We did find weak evidence that suicidal ideation is more likely to increase with antidepressant use in adults ages 18-24 than for those age 25 years and older, in whom suicidal ideation typically declined.

Suicide deaths in treatment studies are very rare, and analyses were typically underpowered. Based on an analysis of FDA regulatory data, the increased risk of suicide death was not statistically significant in placebo-controlled trials, but was based on only 41 deaths altogether, 37 of which occurred among participants taking SSRIs and other second-generation antidepressants. Both RCTs and observational studies found increases in the risk of suicide attempts among those taking second generation antidepressants. In RCTs, followup with typically only 8 weeks and was limited to people taking SSRIs for MDD. In observational studies, the increase in risk for the composite outcome suicide attempts or death was confirmed when antidepressants were used for depression as well as other indications. Interestingly, observational studies indicated no harmful association among 21 studies conducted in North America, but there was a harmful association among 36 studies conducted in Europe. Further, the harmful effect was present only among the 33 studies without a financial conflict of interest declared. These findings suggest a risk of publication or reporting bias among observational studies as we identified among RCTs. Observational studies are inherently limited, however, due to confounding by indication, disease severity, and other variables that are difficult or impossible to control for.

We found no recent ESRs that examined suicide outcomes of non-pharmacologic treatment of depression, and we have found no other evidence indicating the psychological treatment of depression may be associated with an increased risk of suicidality or any other harms.

Screening for Anxiety

The direct evidence for anxiety screening was extremely limited and did not suggest a benefit. In our examination of the accuracy of anxiety screening tools, we made an a priori decision to focus on a limited number of tools we believed to be most widely used, but only one of them was designed to detect panic disorder and none were designed for social anxiety disorder, specifically. The anxiety screening studies (KQ1) used a single item screener and the 90-item Symptom Checklist-90 to screen for anxiety, neither of which were included in our review for diagnostic accuracy. Two of our included anxiety treatment studies used the five-item Overall Anxiety Severity and Impairment Scale (OASIS) as a screening tool for identifying potential participants. We did not find any diagnostic accuracy studies for this tool among general (nonclinical) adult samples; however, a US-based study among primary care patients whose clinician suspected that they had anxiety reported a sensitivity of 0.89 and specificity of 0.71 at a cut-point of 8 for the OASIS, compared to a structured interview using the MINI. Because there are many disorders that manifest with anxiety symptoms (e.g., PTSD, OCD, ADHD, depression, autism-spectrum disorders), sensitivity may be the more important than specificity when evaluating these tools. If tools identify patients with other conditions that need treatment as well as anxiety disorders, there could still be a net value of screening.

Anxiety Treatment

We found broad evidence that treatment for anxiety disorders is effective, including samples with social anxiety disorder, panic disorder, generalized anxiety disorder and mixed samples with any of these anxiety disorders. We also found evidence to support a benefit of psychological treatment among primary care patients, albeit with a smaller effect size than that for anxiety treatment overall. The clinical importance of the effect among primary care patients is difficult to determine but may be judged by the findings in studies with effects close to the size of the overall pooled effect. In one study with a standardized symptom change score very close to the overall pooled effect, 57 percent of the intervention group participants had reduced their anxiety symptom score by 50 percent or more, compared to 37 percent in the usual care group, which suggests a clinically important effect.²⁹⁴ The other study with an effect very close to the pooled effect reported a difference in change between groups on the GAD-SS of 0.3 points, which was not statistically significant. However, the intervention group on average met this study's stated criteria for clinically important change of two or more points, with a mean (SD) change of -2.8 (3.8) points from baseline to followup; the control group did not meet this criterion (mean [SD] change, -1.6 [4.2]).²⁹⁸

Among studies in mixed populations of people with depression or anxiety, several studies used the Hospital Anxiety and Depression Scale (HADS) as the outcome measure, and differences between groups in absolute change scores were universally smaller than estimates of minimal clinically important difference³⁸⁵ of 1.7. However, we excluded the HADS in our examination of diagnostic accuracy because another review concluded that the underlying structure of the HADS is inconsistent across samples and highly dependent on the statistical methods used to establish that structure.³⁸⁶ The reviewers concluded that it should not be used to measure depression and anxiety specifically, but should only be used as a measure of general distress.

Commentators have suggested discontinuing the use of the HADS because it is not a dependable tool for assessing the absolute or relative levels of anxiety or depression.³⁸⁷

Most of the primary studies were conducted outside the US. Most participants included were White, and most studies targeted general adult (versus older adult or perinatal) populations. Most studies utilized CBT-based interventions and few studies directly involved primary care providers in the delivery of treatment. Few studies reported effect modification in specific populations of interest, but one US-based RCT reported that treatment was more effective in persons 35-59 years of age (relative to younger or older age groups), in White individuals (relative to persons of other racial or ethnic groups), and persons who live alone. A separate review found a standardized mean difference of -0.39 (95% CI, -0.63 to -0.15) for primary care patients with depression or anxiety treated with CBT.²¹⁸ This effect size is slightly larger than our findings of -0.21 (95% CI, -0.35 to -0.06) among people with anxiety or depression, and -0.31 [95% CI, -0.44 to -0.19] when limited to individuals with anxiety. Their analysis included some studies excluded from our review because they were limited to people with certain medical conditions or because they received poor-quality ratings.

Potential pharmacological treatments for anxiety include antidepressants (particularly SSRIs and SNRIs), antihistamines (such as hydroxyzine), beta-blockers (such as propranolol), and anti-convulsant medications (such as gabapentin). Benzodiazepines, such as alprazolam or clonazepam, are often prescribed for acute anxiety or panic attacks. Buspirone is often used as an alternative to benzodiazepines because it is associated with a lower risk of dependence. Despite the variety of treatment options, we found only two RCTs of pharmacotherapy in primary care patient populations; both studies reported benefits of treatment with antidepressants (specifically venlafaxine and escitalopram) for up to 24 weeks. Broad ESR evidence (not limited to primary care populations) also suggested improvements in anxiety and other outcomes (such as depression and social functioning) for general adults or older adults taking antidepressants or benzodiazepines for one to three months. Additional research is needed to address the benefit of pharmacological treatment for anxiety in perinatal populations.

Harms Associated With Treatment for Anxiety

Antidepressants are widely used for the treatment of anxiety, and many of the reviews we included examined the risk of harm for any indication (including anxiety). Thus, many of the findings on antidepressant use for depression also apply to antidepressant use for anxiety. Beyond antidepressants, we found very limited evidence on risk of serious harm with pharmacologic treatment for anxiety, in both primary studies and existing systematic reviews. One included study examined the risk of suicide with benzodiazepine use as a treatment for anxiety; this was a relatively small case-control study that included information on 154 suicide deaths. We also found a systematic review that examined studies reporting the association between benzodiazepines and suicide, although it did not meet our quality criteria because it searched only one database and did not examine risk of bias (which we felt was particularly important when synthesizing observational studies). However, it did identify 17 studies, most of which found an association between benzodiazepine use and suicide, covering a range of study populations. Although we did not find synthesized evidence on the risk of addiction or misuse of benzodiazepines in our search window, the FDA issued a warning in 2020:

"...even when taken at recommended dosages, [benzodiazepine] use can lead to misuse, abuse, and addiction. Abuse and misuse can result in overdose or death, especially when benzodiazepines are combined with other medicines, such as opioid pain relievers, alcohol, or illicit drugs. Physical dependence can occur when benzodiazepines are taken steadily for several days to weeks, even as prescribed. Stopping them abruptly or reducing the dosage too quickly can result in withdrawal reactions, including seizures, which can be life-threatening." 390

In addition, the FDA has issued a warning on the dangers of combined use of benzodiazepines with opioid medicines (including prescription pain and cough medications that contain opioids) and other central nervous system depressants.³⁹¹ This combination can result in slowed or difficult breathing and death. While the absolute number of overdose deaths associated with prescription benzodiazepine use is low, it increased by 21% between 2019 and 2020, from 921 to 1,122 per 100,000; 92.7% of these overdoses also involved opioids.³⁹² Thus, while effective, multiple streams of evidence suggested a need for caution and close monitoring for benzodiazepines. Benzodiazepines are controlled substances with the potential for abuse, and are known to be misused, particularly among people with a history of alcohol and substance misuse.³⁹³ They can also negatively affect cognition, even after discontinuation of use, although the clinical significance of the cognitive effects are unclear.³⁹⁴ Among older adults, benzodiazepines are association with harmful drug interactions, psychomotor slowing, cognitive dysfunction, an increased risk of falls at attendant hip and femur fractures, and an increased risk of motor vehicle crashes.³⁹³ We did not find any evidence on risks of treatment using anxiolytic medications other than benzodiazepines.

Screening for Suicide Risk

Suicide prevention efforts have the potential to save many American lives, and according to the CDC, success in preventing suicide is most likely if addressed at multiple levels and in multiple sectors. While there is surely an important role for healthcare settings, we found only one trial reporting direct evidence on suicide risk screening, in primary care patients who had screened positive for depression. The findings were inconclusive. We scoped the review to include evidence on screening in broad populations (not only those who screen positive for depression), but we found no such evidence. In addition, we found minimal evidence on the test performance of suicide risk screening instruments; no instrument was addressed in more than one study.

Studies without control groups (and therefore not included in our review) have indicated that asking adults about suicidality in mental health settings does not increase suicidality. 356, 395, 396 Similarly, a randomized trial among adults with borderline personality disorder comparing frequent and repeated mental health assessment (five times per day initially, then daily, then weekly) with or without items assessing suicidal ideation, found no increase in suicidal thoughts or behaviors with suicide-related screening compared with mental health screening without suicide-related items. 397 Some healthcare systems have implemented suicide risk screening in primary care settings, without reports of harms. These include the VA system, which recommends using the PHQ-9, 398 a depression screener that includes a suicide-related item, and the Chickasaw Nation Departments of Health and Family Services, 399 which recommends administering the full PHQ-9 to those who screen positive on the PHQ-2. Given the risks associated with suicidal ideation and significant wait times between referral and receipt of

appropriate mental health care that may occur in many settings, developing a safety plan for suicidal individuals while awaiting care must be considered.

Qualitative patient interviews among people who screened positive for depression on the PHQ-2 in primary care settings and subsequently completed the PHQ-9 indicated that being asked about suicidal thoughts felt appropriate and valuable, given the context of their positive depression screen. One theme that emerged, however, was difficulty answering the PHQ-9 item about suicide ("Thoughts that you would be better off dead, or thoughts of hurting yourself in some way"). For example, some felt that while they thought about suicide or wishing they were dead, they felt strongly that they would never attempt suicide. Another theme that emerged was that disclosing their thoughts of suicide or wishing to be dead involved weighing the hope for help against fears of negative consequences, such as fear of loss of autonomy, stigma, judgment, and feelings of shame and vulnerability. Another theme reinforced the importance of a trusting relationship with the provider and the value of the provider's willingness to listen without judgement.

However, there may be other potential harms of screening for suicide risk in primary care settings. For example, there are documented cases in which health care associated with suicide attempts has been denied coverage^{401, 402} by medical insurance, and having a positive suicide risk screener may increase the risk that some types of injuries could be interpreted as suicide attempts. Similarly, life insurance payouts could potentially be affected by findings of increased suicide risk in medical records, since most policies do not pay out for suicide deaths in the first two years of coverage.^{403, 404} Thus, a screening result in the medical record indicating an elevated risk of suicide could result in serious financial implications for people who struggle with mental health issues and their families. In addition, clinicians who fail to adequately intervene to prevent suicide in patients screening positive for suicidal ideation may be vulnerable to malpractice suits if a patient dies by suicide who screened positive for suicidal ideation,⁴⁰⁵ despite the fact that suicidal ideation has very limited accuracy in predicting suicide attempts and death in primary care settings. These types of structural barriers for patients and clinicians are examples of why multi-level and multi-sector efforts are needed to make suicide prevention programs as effective as possible.

Predicting Future Suicide Attempts (Contextual Question 4)

For the accuracy of suicide risk screening tools, our review focused on tools to determine the presence of *current* suicidal ideation, but we did not address the ability of these tools to predict *future* suicide attempts and deaths. The odds of a future suicide attempt and suicide death approximately double in the presence of suicidal ideation. One study found that mental health patients with nearly daily suicidal ideation according to the PHQ-9 suicidality item were five to eight times more likely to attempt suicide and three to eleven times more likely to die by suicide within 30 days than those without suicidal ideation. Similarly, the same group of researchers found that the 13% of patients in a large managed care system who reported thoughts of death or self-harm more than half the days or nearly every day according to the suicidality item of the PHQ-9 accounted for 53% of suicide attempts and 54% of suicide deaths over the 5 years of observation. In this health system, clinicians in all settings were encouraged to administer the PHQ-9 to patients with depression for symptom monitoring, so this was largely a sample of

patients known to have depression. The relationships between suicide thoughts and attempts and deaths were similar across age groups.

However, given the very rare nature of suicide (14/100,000 persons annually), the absolute predictive value of suicidal ideation to predict suicide attempts and deaths is very low, especially among non-psychiatric patients. Non-psychiatric patients with suicidal ideation have an estimated 0.23% absolute risk of suicide over the next year. Studies indicate that approximately 70% of people who die by suicide will have denied suicidal ideation at their last clinical contact. Por example, 67% of decedents in a study of 157 people who had died by suicide had denied suicidal ideation at last contact, and fifty percent of those who had been asked and denied suicidal ideation died within 2 days of that encounter. Thus, assessing for suicidal ideation is only part of the risk assessment process. A comprehensive risk assessment is needed to estimate future suicide risk, including access to means of suicide and factors such as depression, anxiety, substance use, chronic and current stressors, sleep, prior history of self-harm, and physical health.

We did not examine studies of suicide risk prediction models, which use electronic algorithms based on information in medical and administrative databases to estimate suicide risk. These approaches have the potential benefit of broad reach since they could be implemented across an entire health system at relatively low cost. However, a review of modern-generation risk prediction models, including those that use machine learning algorithms, concluded that these tools are also likely inadequate for widespread use. ⁴¹¹ This review found that PPVs for suicide deaths ranged from <0.1% to 19%, and ranged from 0% to 78% in predicting suicide attempts. ⁴¹¹ Risk prediction appears to be more successful in the context of specialty mental health, where one study found that people with risk scores in the top 5% accounted for 43% of subsequent suicide attempts and 48% of suicide deaths. ⁴¹² However, PPV is still quite low even among mental health patients. A systematic review of the PPV of tools for predicting suicide deaths or self-harm in cohorts of psychiatric patients found that an estimated 5.5% of patients stratified as high risk will die by suicide, compared with 0.9% of lower-risk patients, over an average followup of 63 months. ⁴¹³ In this review, an estimated 44 percent of suicide decedents would have been classified as low risk. ⁴¹³

Unfortunately, there may also be a risk of promoting health inequities with the use of some electronic prediction tools. Recent research showed that two different algorithms performed much more poorly in Black and Native American or Alaska Native patients than in White patients. For example, one algorithm had sensitivity of 62.2% for White patients compared with 10.0% for Black patients, and 6.7% for Native American or Alaska Native patients at the 90th percentile of risk. Results were very similar for the other algorithm examined in this study. Future studies of risk prediction tools should carefully assess the performance across racial, ethnic, and other important subgroups, such as age, gender and gender identity, and sexual orientation.

Given the limits of screening instruments and risk prediction tools for predicting suicide risk, the UK's National Institute for Health and Care Excellence guidance on longer-term management of self-harm suggests that clinicians "Do not use risk assessment tools and scales to predict future suicide or repetition of self-harm" and instead recommends conducting a

'needs assessment' to determine allocation of clinical aftercare. Similarly, The Prioritized Research Agenda for Suicide Prevention concluded that "there is great urgency to finding adequate suicide screening approaches for various sectors of medical care" and notes that the "science of screening is lagging behind practice" (p. 25). This group has proposed a number of research needs to help improve suicide risk prediction, including understanding current practice, developing intensive monitoring of lifetime high-risk patients, and testing combinations of potential markers for near-term suicide risk, among other recommendations.

Suicide Prevention Treatment

Although the studies of treatment to prevent suicide included in our review did not demonstrate a benefit and indicated a possible increase in risk for one intervention feasible for wide-spread implementation, the included body of evidence had some important limitations. Chiefly, the control groups for the included studies were usual care, typically including specialty mental health care, which is likely effective in reducing the risk of suicide attempts and deaths. Further, "usual care" was sometimes optimized, such as through increased training or selection of known community experts to act as control group clinicians. The very large study with negative findings enrolled participants based on PHQ-9 scores that had been entered into the electronic medical record, and most of these were in the context of usual depression care. Thus, the applicability of these findings to screening in people without known depression is uncertain. In addition, we excluded studies of people who were seeking treatment in acute care settings due to their suicide risk, as well as studies limited to people with substance use or serious mental health conditions like schizophrenia or bipolar disorder, to enhance applicability of our findings to persons who would be identified through screening in general primary care settings. Thus, we examined a fairly narrow slice of the larger body of suicide prevention intervention trials. Given the need for safety among research participants, it would be very difficult to design a study meeting ethical guidelines has a less intensive control group, so it will always be difficult to determine the absolute effectiveness of suicide prevention interventions.

Broader examination of the literature indicates that some treatment approaches are considered effective evidence-based approaches, such as CBT, dialectical behavioral therapy, pharmacologic treatment, and means restriction. To example, a meta-analysis of 32 RCTs⁴²⁰ found that adults who had received psychological treatment were less likely to attempt suicide during followup compared to those who received pharmacological interventions, general supportive interventions, telephone interviews, or treatment as usual. Another systematic review⁴²¹ concluded that interventions that directly targeted suicidal thoughts and behaviors were more effective in reducing suicide attempts and suicide compared to interventions that only addressed these factors indirectly. Psychotropic medications also have an important role to play in suicide prevention. Medications may be used for addressing specific mental health conditions that can increase the risk of suicide such as depression, anxiety, PTSD, and bipolar disorder. In addition, acute administration of ketamine and esketamine have been approved for suicide prevention, with onset of benefit within minutes to hours. However, the risk of adverse effects must still be considered.

In 2020, NIMH stated that one of its high priority research areas is "research aimed at implementing evidence-based practices in routine care" and endorsed the Zero Suicide

approach. The Zero Suicide initiative has developed a framework, roadmap, and implementation toolkit that includes elements addressing all levels of healthcare organizations. ⁴²⁵ One of the elements of this approach is comprehensive suicide risk screening. The elements of Zero Suicide are:

- Lead system-wide culture change committed to reducing suicides
- Train a competent, confident, and caring workforce
- Identify individuals with suicide risk via comprehensive screening and assessment
- Engage all individuals at-risk of suicide using a suicide care management plan
- Treat suicidal thoughts and behaviors directly using evidence-based treatments
- Transition individuals through care with warm hand-offs and supportive contacts
- Improve policies and procedures through continuous quality improvement

According to this model, screening alone would be unlikely to have an impact on suicide rates, but it may be a valuable piece of a whole-system intervention. An observational study of 110 outpatient mental health clinics demonstrated that using the Zero Suicide Initiative practices was associated with lower rates of suicide attempts and deaths. ⁴²⁶ A multisite implementation study is underway examining the efficacy the Zero Suicide Initiative framework of care in six different healthcare systems. ^{65, 427} It is unclear whether these implementation studies will include broad screening in primary care settings or whether they are focused on mental health settings. However, the findings of the large, included suicide prevention study indicates that further study is needed to determine effective suicide prevention interventions that could be feasible for widespread implementation in healthcare systems.

Screening for Depression, Anxiety, or Suicide Risk Separately Compared With Screening for One or More of These Conditions at the Same Time (Contextual Question 1)

We found no evidence on whether there are relative advantages to screening for a single condition versus multiple conditions simultaneously. One included screening (KQ1) study screened for both depression and anxiety, and found no differences between participants whose clinician received a report showing their symptom profiles and those who did not, but whether this was related to the combined versus single-condition screening approach cannot be determined. The commonly-used PHQ-9 screening tool includes an item addressing suicidal ideation, and while some patients reported having difficulty answering that item (as described above), the performance characteristics of the PHQ were very similar with or without the suicide-related item according to studies included in our review. In addition, among our included studies of anxiety treatment in primary care settings, studies that included people with anxiety or depression generally had smaller effect sizes on both anxiety and depression outcomes than studies that were limited to people with anxiety. This finding could be due to differences across the two groups of studies in mean baseline symptom severity, measures used, or other study characteristics. Our searches did not turn up any additional studies that helped address this question.

Mental Health Equity Across Racial and Ethnic Groups

We found minimal information on the effects of mental health screening in some important specific patient populations. The long history of discriminatory policies and institutions in the US have left an impact on the mental health of traditionally underserved communities, such as among people who identify as Black, Hispanic/Latino, Native American, and Asian American. The health care system has contributed to these inequities through inadvertent biases in diagnosis and by tolerating differential barriers to receiving appropriate treatment. For example, compared to White patients, misdiagnosis of mental health conditions appears to be more common in Black and Hispanic/Latino patients, 87, 88, 428 who are also less likely to receive mental health services than White or Asian Americans. 429, 430 Cost of treatment and lack of insurance are among the main barriers to receiving mental health services, 431 which tend to have a greater impact on Black Americans and other race and ethnic groups than on White Americans, given the structural policies in the US that have contributed to large inequities in wealth. 432 Implementation of routine depression screening may help in reducing inequities that stem from differential screening, as one large implementation study showed that a program of routine screening eliminated disparities between Black and other English-speaking primary care patients in a large health system. 433 See **Appendix H** for a more detailed examination of mental health inequities related to racial and ethnic background. More research is needed on the impact of mental health screening in Black, Hispanic/Latino, Native American, and Asian American communities in the US.

Validity of Screening Instruments Across Race and Ethnic Groups (Contextual Question 5)

Several studies noted similar psychometric properties of English versions of the PHQ-9^{91, 434, 435} and the EPDS⁴³⁶ across different American race and ethnic groups. However, we identified some variation in factor structure for some instruments, and differences in the relative patterns of item endorsement across race and ethnic groups, suggesting that some mental health screeners may perform differentially across cultural groups. For example, one study found a slightly different pattern of symptom endorsement for Chinese American and Hispanic/Latino participants compared to White participants, but no differences between White and Black participants for the PHQ-9.⁹¹ The 20-item CESD showed factor structure variability across American cultural groups in measuring depression, ^{437, 438} and poorer predictive ability for Black than for White adults. In addition, Black Americans had a different pattern of endorsement of anxiety symptoms on the GAD-7 than White Americans.⁹⁰ The GAD-7 factor structure was similar across Black, White, and Hispanic groups, however, indicating a single underlying factor. See **Appendix H** for a more detailed discussion on the validity of screening instruments across race and ethnic groups.

Mental Health Screening and Increased Recognition or Treatment of Depression (Contextual Question 2)

Some of the depression screening trials reported on whether screening increased the likelihood that patients' depression was recognized by their providers, whether they were offered treatment

or referred for treatment, and whether they received treatment (**Appendix I**). Five studies of depression screening reported on whether screening increased the likelihood that patients' depression was recognized by their clinician, typically measured by the presence of a diagnosis in the medical record. ^{153, 155, 159, 164, 439} Four of these five studies found an increased likelihood of clinician recognition, covering general, older, and perinatal populations. ^{153, 155, 159, 164} Three studies reported an increased likelihood of receiving psychological treatment for depression, among perinatal ^{159, 164} and general adult populations. ¹⁵² However, three other studies reported on whether patients were advised or referred for psychological treatment, and while they found effects in the direction of benefit, none of these findings were statistically significant. ^{149, 151, 163} Eight trials reported on prescriptions for or use of antidepressant medications. Across all populations, studies were evenly split between finding an increased likelihood of antidepressant prescription or use and finding no group differences (among general, ¹⁴⁹⁻¹⁵² older, ^{155, 157} and perinatal ^{161, 164} populations). None of the studies of anxiety or suicide risk screening reported on these outcomes.

Healthcare System Supports to Ensure Appropriate Diagnosis, Followup, and Treatment (Contextual Question 3)

Relatedly, an ongoing issue of concern has been ensuring that primary care patients who are identified as needing mental health services receive the appropriate mental health care. This concern is expressed in the current USPSTF recommendations on screening for depression, which state "Screening should be implemented with adequate systems in place to ensure accurate diagnosis, effective treatment, and appropriate followup." ¹³³ Integrated care models, such as collaborative care, have been designed to help address gaps in access to mental health treatment in primary care through the addition of behavioral health professionals (on- or offsite). Collaborative care programs use a multidisciplinary approach that includes behavioral health and psychiatric consultation within the care team. This model of care focuses on population-based care, patient-centered goal setting, stepped care, and measurement-based assessment. 440-442 Collaborative Care programs have been shown to be more effective than usual care for the initiation of treatment and improved outcomes for depression and anxiety. 443-447 For example, a 2012 Cochrane Collaboration review of 29 randomized trials (N=24,308) found Collaborative Care resulted in greater depression response (RR 1.32 [95% CI, 1.22 to 1.43], anxiety response (RR 1.50 [95% CI, 1.21 to 1.87]), and antidepressant medication use (RR 1.45 [95% CI, 1.33 to 1.63⁴⁴⁷]) compared with usual care at zero to six months. A 2021 IPDMA identified that while collaborative care has been shown to reduce suicidal ideation in patients with depression compared with usual care, the overall effect size is small⁴⁴⁸ (SMD, -0.11 [95%] CI, -0.15 to -0.08]).

Patient education, shared decision making, and family supports within Collaborative Care models can be used to increase patient and family involvement in the management of depression and anxiety. A systematic review from 2020 of Collaborative Care programs found that the most common engagement strategies employed across programs were patient education (87%) and self-management/self-help supports (47%). Care managers were largely responsible for delivering patient and family engagement and supports with engagement occurring most frequently within the first six- or twelve-months following treatment initiation. 440

81

The use of Collaborative care has been shown to improve the initiation of mental health care for individuals in traditionally underserved racial and ethnic groups, with the largest amount of evidence supporting benefits in Black and Hispanic/Latino patients. 449-451 A systematic review from 2020 found that among 12 studies comparing collaborative care to usual care for Black, Hispanic/Latino, Native, and Asian American patients, eight showed evidence for a benefit in depression symptoms. For example, one study of 400 primarily Hispanic/Latino adults in Los Angeles found that a culturally adapted CBT delivered through collaborative care showed significantly lower PHQ-9 scores at 16 weeks compared with usual care (8.6 vs 13.3, p<0.001). For patients with limited English proficiency, collaborative care delivered by bilingual providers may be more effective than usual care. Within a 2018 systematic review, three of four high-quality RCTs reported that 13 to 25 percent more patients had improved depressive symptoms when treated with culturally tailored collaborative care compared to usual care.

Despite these benefits shown by integrated care models, most care settings report insufficient resources to address the needs of the large number of patients in primary care. Telemedicine may offer an opportunity for integrated care within rural and lower resourced care settings. Remote Collaborative Care teams have shown effectiveness in treating depression and anxiety across settings. While the spread of telemedicine may help increase access to these integrated behavioral and medical care programs in mental health, it may also be a driver of disparities in access to care, particularly among lower SES populations; 442 therefore, flexibility in treatment setting will remain important.

Limitations of Our Approach

This report is not an exhaustive review of all evidence related to screening for depression, anxiety, and suicide risk. Given time and resource constraints, we focused on the evidence necessary to support the USPSTF in making a recommendation. That is, we made a priori decisions to focus this review on evidence to determine: whether screening in primary care (or similarly broad) populations improves health outcomes or causes harm; whether there are screening tools that are valid and feasible to use in primary care populations; and whether there are treatments available for persons with these conditions that are effective and not harmful. We did not aim to determine all possible screening instruments and treatments and their comparative effectiveness. We also excluded studies in narrow populations that were not widely applicable to screening in primary care settings, but are seen regularly in primary care settings nevertheless. For example, we did not include studies limited to persons with physical or developmental disabilities or to people with medical or other mental health comorbidities such as heart disease, cancer, substance use disorders, bipolar disorder, or PTSD. Similarly, the screening instruments selected for review may not apply to some important groups of patients, such as those with low literacy, low health literacy, limited verbal language, or patients who do not speak English. We also did not aim to provide an exhaustive exploration of variability in treatment effects and instrument accuracy across all possible patient subgroups and settings. As such, we can provide little guidance on matching tools and treatment to individual patient characteristics, nor can we provide guidance on specific necessary and sufficient intervention components. We also did not examine intervention approaches other than psychological and

FDA approved pharmacologic agents. There may be other interventions that could be beneficial, such as physical activity. We also did not include examination of some potentially valuable intervention tools such as virtual reality programs unless they were embedded in a broader psychological intervention.

For the accuracy of suicide risk screening tools, our review focused on tools to determine the presence of suicidal ideation, but we did not address the ability of these tools to predict future suicide attempts and deaths. Risk prediction requires a more extensive, multi-dimensional approach that would likely not be feasible for broad screening in primary care settings. We provide information above on a separate body of literature on the accuracy of tools to predict suicide attempts and deaths.

While not widely used to our knowledge, tools have been developed that simultaneously screen for anxiety, depression, or suicide risk with a single instrument, such as the 21-item DASS-21. Among adults from a virtual behavioral healthcare setting, 454 the depression and anxiety domains of the DASS-21 were strongly correlated with the PHQ-8 and the GAD-7, respectively. We did not, however, include test accuracy evidence for the DASS-21 or other combined screening instruments. While we recognize the utility of a single screening instrument, in practice these multi-condition instruments typically have a set of questions for each condition that are scored separately and would be similar to administering the PHQ and the GAD at the same clinical encounter.

Another limitation of our review is that, for the harms of included medications, we focused on synthesized literature published in the past 5 years, with the exception of some Cochrane reviews of well-established medications. In addition, we examined only observational studies published in our search window. To help mitigate these limitations, we supplemented our evidence with information from FDA safety monitoring materials in the Discussion above.

Limitations of the Studies and Future Research Needs

For depression screening, there is still uncertainty about the benefits of screening in older adults, and studies are needed that report outcomes using instruments specifically designed for older adults, and both short-term (<6-month) and long-term (2 years or more) outcomes. There are also limitations to our understanding of the direct impact of screening relative to other depression management supports. As depression screening becomes the standard of care, this is increasingly difficult to study. Nevertheless, rigorous examination of implementation programs are needed that report the percent of patients being screened, referred, and treated as well as patient health outcomes such as depression symptoms and quality of life, prior to program implementation and in control clinics. In addition, more research is needed to understand the impact of depression screening and most appropriate tools among Black, Hispanic/Latino, Asian-American, and Native American/Alaska Native communities. Native Americans/Alaska Native communities were not represented in the included studies, despite disproportionately high depression prevalence. Similarly, more information is needed on screening in other underrepresented groups such as gender non-conforming, immigrant, and non-English speaking communities. Relatedly, research is needed on whether implicit bias among primary care

clinicians is associated with lower likelihood of screening some patients or the likelihood of appropriate diagnosis and treatment.

For anxiety screening, more studies are needed on the diagnostic accuracy of screening tools that are feasible for use in primary care settings, tested among primary care patients or similar populations, using valid reference standards, and determining (and replicating) optimal cutoffs for any anxiety disorder. Additionally, more studies are needed that specifically address panic disorder and social anxiety disorder, where evidence was the weakest.

The evidence base to support broad suicide screening in primary care settings is limited and indicates that some approaches may be unhelpful or even potentially harmful. Foundational research is urgently needed in primary care populations, including determining which tools should be used, how screening should be implemented, and what interventions should be provided to people who screen positive. For example, what training is needed and for whom, what system-level supports are needed, and how to minimize the risk of harms such as feeling judged or stigmatized, feeling that a cry for help was ignored, or suffering unnecessary loss of autonomy. We support the NIMH call for research examining the use of the Zero Suicide approach described above under "Suicide prevention treatment." Patients who are considering suicide are seen in primary care settings on a regular basis, but it is important to determine what approaches are effective in helping these patients before making recommendations.

We identified several studies currently underway that address depression, anxiety, and suicide screening (**Appendix J Table 1**). Seven studies address implementation of depression screening programs, three of which focus on the effects of depression screening feedback to the patient or primary care clinician on depression severity, and three that address both depression and anxiety screening in perinatal populations. Two studies were identified that address suicide screening and focus on quality improvement within health systems where suicide-related interventions were previously implemented.

Conclusions

Both direct and indirect evidence support depression screening in primary care settings, including during pregnancy and postpartum. While there is clear evidence that treatment for anxiety is beneficial, there are important evidence gaps surrounding the direct benefits of screening and the best screening tools. There are numerous important gaps in the evidence for suicide risk screening in primary care settings.

References

- 1. O'Connor E, Rossom RC, Henninger M, et al. Screening for Depression in Adults: An Updated Systematic Evidence Review for the U.S. Preventive Services Task Force. 2016.
- 2. O'Connor E, Gaynes B, Burda BU, et al. Screening for Suicide Risk in Primary Care: A Systematic Evidence Review for the U.S. Preventive Services Task Force. Rockville (MD): 2013.
- 3. Centers for Disease Control and Prevention. Mental Health Conditions: Depression and Anxiety. https://www.cdc.gov/tobacco/campaign/tips/diseases/depression-anxiety.html. Accessed: 1/7/2019.
- 4. American Psychiatric Association. Diagnostic and Statistical Manual of Mental Disorders, Fifth Edition. Arlington, VA: American Psychiatric Association; 2013.
- 5. Committee on Obstetric Practice. ACOG Committee Opinion No. 757: Screening for Perinatal Depression. Obstetrics & Gynecology. 2018;132(5):e208-e12. PMID: 30629567. https://dx.doi.org/10.1097/AOG.0000000000002927
- 6. National Institute of Mental Health. Perinatal Depression.

 https://www.nimh.nih.gov/health/publications/perinatal-depression. Accessed: August 12, 2021.
- 7. Stone D, Holland K, Bartholow B, et al. Preventing Suicide: A Technical Package of Policies, Programs, and Practices. Atlanta, GA: National Center for Injury Prevention and Control, Centers for Disease Control and Prevention; 2017.
- 8. Substance Abuse and Mental Health Services Administration. Key substance use and mental health indicators in the United States: Results from the 2019 National Survey on Drug Use and Health (HHS Publication No. PEP20-07-01-001, NSDUH Series H-55). Rockville, MD: Center for Behavioral Health Statistics and Quality, Substance Abuse and Mental Health Services Administration: 2020.
- 9. Bauman BL, Ko JY, Cox S, et al. Vital signs: Postpartum depressive symptoms and provider discussions about perinatal depression—United States, 2018. Morbidity and Mortality Weekly Report. 2020;69(19):575. http://dx.doi.org/10.15585/mmwr.mm6919a2external
- 10. Centers for Disease Control and Prevention. Prevalence of Selected Maternal and Child Health Indicators for All PRAMS Sites, Pregnancy Risk Assessment Monitoring System (PRAMS), 2016–2019. https://www.cdc.gov/prams/prams-data/2019-selected-mchindicators.html. Accessed: 4/10/2023.
- 11. Greenberg PE, Fournier A-A, Sisitsky T, et al. The economic burden of adults with major depressive disorder in the United States (2010 and 2018). Pharmacoeconomics. 2021;39(6):653-65. https://doi.org/10.1007/s40273-021-01019-4
- 12. Albert PR. Why is depression more prevalent in women? Journal of psychiatry & neuroscience: JPN. 2015;40(4):219-21. PMID: 26107348. https://doi.org/10.1503/jpn.150205
- 13. Ma L, Xu Y, Wang G, et al. What do we know about sex differences in depression: A review of animal models and potential mechanisms. Progress in Neuro-Psychopharmacology and Biological Psychiatry. 2019;89:48-56. https://doi.org/10.1016/j.pnpbp.2018.08.026

- 14. National Institute of Mental Health. Major Depression.

 https://www.nimh.nih.gov/health/statistics/major-depression.shtml. Accessed: Jan 9, 2020.
- 15. Kessler RC, Merikangas KR, Wang PS. Prevalence, comorbidity, and service utilization for mood disorders in the United States at the beginning of the twenty-first century. Annual review of clinical psychology. 2007;3:137-58. PMID: 17716051. https://doi.org/10.1146/annurev.clinpsy.3.022806.091444
- 16. The Mayo Clinic. Depression (Major Depressive Disorder). https://www.mayoclinic.org/diseases-conditions/depression/symptoms-causes/syc-20356007. Accessed: 1/7/2019.
- 17. Gilman SE, Sucha E, Kingsbury M, et al. Depression and mortality in a longitudinal study: 1952-2011. CMAJ: Canadian Medical Association journal = journal de l'Association medicale canadienne. 2017;189(42):E1304-e10. PMID: 29061855. https://doi.org/10.1503/cmaj.170125
- 18. Gallo JJ, Hwang S, Joo JH, et al. Multimorbidity, Depression, and Mortality in Primary Care: Randomized Clinical Trial of an Evidence-Based Depression Care Management Program on Mortality Risk. Journal of general internal medicine. 2016;31(4):380-6. PMID: 26432693. https://dx.doi.org/10.1007/s11606-015-3524-y
- 19. Szegda K, Markenson G, Bertone-Johnson ER, et al. Depression during pregnancy: a risk factor for adverse neonatal outcomes? A critical review of the literature. J Matern Fetal Neonatal Med. 2014;27(9):960-7. PMID: 24044422. https://doi.org/10.3109/14767058.2013.845157
- 20. Jarde A, Morais M, Kingston D, et al. Neonatal Outcomes in Women With Untreated Antenatal Depression Compared With Women Without Depression: A Systematic Review and Meta-analysis. JAMA Psychiatry. 2016;73(8):826-37. PMID: 27276520. https://dx.doi.org/10.1001/jamapsychiatry.2016.0934
- 21. National Academies of Sciences E, Medicine, Division of B, et al. The National Academies Collection: Reports funded by National Institutes of Health. Fostering Healthy Mental, Emotional, and Behavioral Development in Children and Youth: A National Agenda. Washington (DC): National Academies Press (US)
- Copyright 2019 by the National Academy of Sciences. All rights reserved.; 2019.
- 22. Wall-Wieler E, Roos LL, Gotlib IH. Maternal depression in early childhood and developmental vulnerability at school entry. Pediatrics. 2020;146(3). PMID: 32817440. https://doi.org/10.1542/peds.2020-0794
- 23. National Institute of Mental Health. Mental Health Statistics. 2017. PMID.
- 24. Kessler RC, Petukhova M, Sampson NA, et al. Twelve-month and lifetime prevalence and lifetime morbid risk of anxiety and mood disorders in the United States. International journal of methods in psychiatric research. 2012;21(3):169-84. PMID: 22865617. https://doi.org/10.1002/mpr.1359
- 25. Terlizzi EP, Villarroel MA. Symptoms of Generalized Anxiety Disorder Among Adults: United States, 2019. NCHS data brief. 2020;378:1-8. PMID: 33054928.
- 26. Misri S, Abizadeh J, Sanders S, et al. Perinatal Generalized Anxiety Disorder: Assessment and Treatment. J Womens Health (Larchmt). 2015;24(9):762-70. PMID: 26125602. https://doi.org/10.1089/jwh.2014.5150
- 27. Vahratian A, Blumberg SJ, Terlizzi EP, et al. Symptoms of anxiety or depressive disorder and use of mental health care among adults during the COVID-19 pandemic—

- United States, August 2020–February 2021. Morbidity and Mortality Weekly Report. 2021;70(13):490. PMID: 33793459. http://doi.org/10.15585/mmwr.mm7013e2
- 28. Olatunji BO, Cisler JM, Tolin DF. Quality of life in the anxiety disorders: a meta-analytic review. Clin Psychol Rev. 2007;27(5):572-81. PMID: 17343963. https://doi.org/10.1016/j.cpr.2007.01.015
- 29. Kroenke K, Spitzer RL, Williams JB, et al. Anxiety disorders in primary care: prevalence, impairment, comorbidity, and detection. Ann Intern Med. 2007;146(5):317-25. PMID: 17339617. https://doi.org/https://doi.org/10.7326/0003-4819-146-5-200703060-00004
- 30. Hoffman DL, Dukes EM, Wittchen HU. Human and economic burden of generalized anxiety disorder. Depress Anxiety. 2008;25(1):72-90. PMID: 17146763. https://doi.org/10.1002/da.20257
- 31. Konnopka A, Konig H. Economic Burden of Anxiety Disorders: A Systematic Review and Meta-Analysis. Pharmacoeconomics. 2020;38(1):25-37. PMID: 31646432. https://doi.org/10.1007/s40273-019-00849-7
- 32. Bentley KH, Franklin JC, Ribeiro JD, et al. Anxiety and its disorders as risk factors for suicidal thoughts and behaviors: A meta-analytic review. Clin Psychol Rev. 2016;43:30-46. PMID: 26688478. https://doi.org/10.1016/j.cpr.2015.11.008
- 33. Baxter AJ, Vos T, Scott KM, et al. The global burden of anxiety disorders in 2010. Psychol Med. 2014;44(11):2363-74. https://doi.org/10.1017/S0033291713003243
- 34. Simning A, Seplaki CL. Association of the cumulative burden of late-life anxiety and depressive symptoms with functional impairment. Int J Geriatr Psychiatry. 2020;35(1):80-90. PMID: 31650615. https://doi.org/10.1002/gps.5221
- 35. Dong L, Freedman VA, Mendes de Leon CF. The Association of Comorbid Depression and Anxiety Symptoms With Disability Onset in Older Adults. Psychosom Med. 2020;82(2):158-64. PMID: 31688675. https://doi.org/10.1097/PSY.00000000000000763
- 36. Avraham L, Tamar W, Eyal S, et al. Perinatal outcomes and offspring long-term neuropsychiatric hospitalizations of mothers with anxiety disorder. Arch Womens Ment Health. 2020. PMID: 31993742. https://doi.org/10.1007/s00737-020-01018-y
- 37. Stone DM, Jones CM, Mack KA. Changes in Suicide Rates—United States, 2018–2019. Morbidity and Mortality Weekly Report. 2021;70(8):261. PMID: 33630824. https://doi.org/10.15585/mmwr.mm7008a1
- 38. Ivey-Stephenson AZ, Crosby AE, Hoenig JM, et al. Suicidal Thoughts and Behaviors Among Adults Aged >/=18 Years United States, 2015-2019. MMWR Surveill Summ. 2022;71(1):1-19. PMID: 34990443. https://doi.org/10.15585/mmwr.ss7101a1
- 39. Centers for Disease Control and Prevention. Web-based Injury Statistics Query and Reporting System (WISQARS) Injury Mortality Reports, 2017. Atlanta, GA: Centers for Disease Control and Prevention; 2019. PMID.
- 40. Hedegaard H, Curtin SC, Warner M. Suicide Mortality in the United States, 1999-2019. NCHS data brief. 2021;398:1-8. PMID: 33663651.
- 41. Curtin SC, Hedegaard H, Ahmad FB. Provisional Numbers and Rates of Suicide by Month and Demographic Characteristics: United States, 2020. U.S. Department of Health and Human Services, Centers for Disease Control and Prevention, National Center for Health Statistics, National Vital Statistics System; 2021.

- 42. Curtin S, Brown K, Jordan M. Suicide Rates for the Three Leading Methods by Race and Ethnicity: United States, 2000–2020. NCHS Data Brief, no 450. Hyattsville, MD: National Center for Health Statistics; 2022.
- 43. Centers for Disease Control and Prevention. Years of Potential Life Lost (YPLL) Before Age 85, 2017. Atlanta, GA: Centers for Disease Control and Prevention; 2019. PMID.
- 44. Klonsky ED, May AM, Saffer BY. Suicide, Suicide Attempts, and Suicidal Ideation. Annual review of clinical psychology. 2016;12:307-30. PMID: 26772209. https://doi.org/10.1146/annurev-clinpsy-021815-093204
- 45. Curtin S, Hedegaard H. Suicide rates for females and males by race and ethnicity: United States, 1999-2017. NCHS Health E-Stat; 2019. PMID.
- 46. Ramchand R, Gordon JA, Pearson JL. Trends in Suicide Rates by Race and Ethnicity in the United States. JAMA netw. 2021;4(5):e2111563-e. https://doi.org/10.1001/jamanetworkopen.2021.11563
- 47. Office of Mental Health and Suicide Prevention. National Veteran Suicide Prevention Annual Report. In: Affairs UDoV, editor.2019. PMID.
- 48. Bommersbach TJ, Rosenheck RA, Rhee TG. National Trends of Mental Health Care Among US Adults Who Attempted Suicide in the Past 12 Months. JAMA Psychiatry. 2022;79(3):219-31. PMID: 35044428. https://doi.org/10.1001/jamapsychiatry.2021.3958
- 49. Substance Abuse and Mental Health Services Administration. Key Substance Use and Mental Health Indicators in the United States: Results from the 2017 National Survey on Drug Use and Health. In: Services USDoHH, editor.2018. PMID.
- 50. Shepard DS, Gurewich D, Lwin AK, et al. Suicide and Suicidal Attempts in the United States: Costs and Policy Implications. Suicide Life Threat Behav. 2015/10/30 ed2016. p. 352-62. PMID: 26511788. https://doi.org/10.1111/sltb.12225
- 51. Harvard Health Publishing. What causes depression? Onset of depression more complex than a brain chemical imbalance. https://www.health.harvard.edu/mind-and-mood/what-causes-depression. Accessed: 1/9/2020.
- 52. Kessler RC, Berglund P, Demler O, et al. Lifetime prevalence and age-of-onset distributions of DSM-IV disorders in the National Comorbidity Survey Replication. Archives of general psychiatry. 2005;62(6):593-602. PMID: 15939837. https://doi.org/10.1001/archpsyc.62.6.593
- 53. de Girolamo G, Dagani J, Purcell R, et al. Age of onset of mental disorders and use of mental health services: needs, opportunities and obstacles. Epidemiol Psychiatr Sci. 2012;21(1):47-57. PMID: 22670412. https://doi.org/10.1017/s2045796011000746
- 54. Kendler KS, Aggen SH, Neale MC. Evidence for Multiple Genetic Factors Underlying DSM-IV Criteria for Major Depression. JAMA Psychiatry. 2013;70(6):599-607. https://doi.org/10.1001/jamapsychiatry.2013.751
- 55. Tsuang MT, Bar JL, Stone WS, et al. Gene-environment interactions in mental disorders. World psychiatry: official journal of the World Psychiatric Association (WPA). 2004;3(2):73-83. PMID: 16633461.
- 56. Genetics Home Reference. Depression. https://ghr.nlm.nih.gov/condition/depression#inheritance. Accessed: 1/9/2020.
- 57. Fernandez-Pujals AM, Adams MJ, Thomson P, et al. Epidemiology and Heritability of Major Depressive Disorder, Stratified by Age of Onset, Sex, and Illness Course in

- Generation Scotland: Scottish Family Health Study (GS:SFHS). PloS one. 2015;10(11):e0142197. PMID: 26571028. https://doi.org/10.1371/journal.pone.0142197
- 58. Weiss EL, Longhurst JG, Mazure CM. Childhood sexual abuse as a risk factor for depression in women: psychosocial and neurobiological correlates. Am J Psychiatry. 1999/06/09 ed1999. p. 816-28. PMID: 10360118. https://doi.org/10.1176/ajp.156.6.816
- 59. Dillon G, Hussain R, Loxton D, et al. Mental and Physical Health and Intimate Partner Violence against Women: A Review of the Literature. Int J Family Med. 2013;2013:313909. PMID: 23431441. http://doi.org/10.1155/2013/313909
- 60. Harshfield EL, Pennells L, Schwartz JE, et al. Association Between Depressive Symptoms and Incident Cardiovascular Diseases. JAMA. 2020;324(23):2396-405. https://doi.org/10.1001/jama.2020.23068
- 61. Qato DM, Ozenberger K, Olfson M. Prevalence of Prescription Medications With Depression as a Potential Adverse Effect Among Adults in the United States. JAMA. 2018;319(22):2289-98. PMID: 29896627. https://doi.org/10.1001/jama.2018.6741
- 62. Skovlund CW, Morch LS, Kessing LV, et al. Association of Hormonal Contraception With Depression. JAMA Psychiatry. 2016;73(11):1154-62. PMID: 27680324. https://doi.org/10.1001/jamapsychiatry.2016.2387
- 63. National Academies of Sciences E, and Medicine;. Social Isolation and Loneliness in Older Adults: Opportunities for the Health Care System. Washington, DC: The National Academies Press; 2020.
- 64. Hutchens BF, Kearney J. Risk Factors for Postpartum Depression: An Umbrella Review. J Midwifery Womens Health. 2020;65(1):96-108. PMID: 31970924. https://doi.org/10.17226/25663.10.1111/jmwh.13067
- 65. Bailey ZD, Krieger N, Agénor M, et al. Structural racism and health inequities in the USA: evidence and interventions. Lancet (London, England). 2017;389(10077):1453-63. PMID: 28402827 https://doi.org/10.1016/s0140-6736(17)30569-x
- 66. Muramatsu N. County-level income inequality and depression among older Americans. Health Serv Res. 2003;38(6 Pt 2):1863-83. PMID: 14727801 https://doi.org/10.1111/j.1475-6773.2003.00206.x
- 67. Messias E, Eaton WW, Grooms AN. Economic grand rounds: Income inequality and depression prevalence across the United States: an ecological study. Psychiatr Serv. 2011;62(7):710-2. PMID: 21724781 https://doi.org/10.1176/ps.62.7.pss6207_0710
- 68. Alegría M, NeMoyer A, Falgàs Bagué I, et al. Social Determinants of Mental Health: Where We Are and Where We Need to Go. Curr Psychiatry Rep. 2018;20(11):95. PMID: 30221308. https://dx.doi.org/10.1007/s11920-018-0969-9.
- 69. Assari S. Social Determinants of Depression: The Intersections of Race, Gender, and Socioeconomic Status. Brain sci. 2017;7(12). PMID: 29186800. http://doi.org/10.3390/brainsci7120156
- 70. Esterwood E, Saeed SA. Past Epidemics, Natural Disasters, COVID19, and Mental Health: Learning from History as we Deal with the Present and Prepare for the Future. Psychiatr Q2020. p. 1121-33. PMID: 32803472. http://doi.org/10.1007/s11126-020-09808-4
- 71. Paykel ES. Partial remission, residual symptoms, and relapse in depression. Dialogues in clinical neuroscience. 2008;10(4):431-7. PMID: 19170400. http://doi.org/10.31887/DCNS.2008.10.4/espaykel

- 72. Angstman KB, Pietruszewski P, Rasmussen NH, et al. Depression remission after six months of collaborative care management: role of initial severity of depression in outcome. Mental health in family medicine. 2012;9(2):99-106. PMID: 23730334.
- 73. Novick D, Montgomery W, Vorstenbosch E, et al. Recovery in patients with major depressive disorder (MDD): results of a 6-month, multinational, observational study. Patient preference and adherence. 2017;11:1859-68. PMID: 29184393. https://dx.doi.org/10.2147/ppa.S138750
- 74. Fuller-Thomson E, Agbeyaka S, LaFond DM, et al. Flourishing after depression: Factors associated with achieving complete mental health among those with a history of depression. Psychiatry Res. 2016;242:111-20. PMID: 27267442. https://doi.org/10.1016/j.psychres.2016.04.041
- 75. Bandelow B, Michaelis S. Epidemiology of anxiety disorders in the 21st century. Dialogues in clinical neuroscience. 2015;17(3):327-35. PMID: 26487813. http://doi.org/10.31887/DCNS.2015.17.3/bbandelow
- 76. Moreno-Peral P, Conejo-Ceron S, Motrico E, et al. Risk factors for the onset of panic and generalised anxiety disorders in the general adult population: a systematic review of cohort studies. Journal of affective disorders. 2014;168:337-48. PMID: 25089514. https://dx.doi.org/10.1016/j.jad.2014.06.021
- 77. Lamers F, van Oppen P, Comijs HC, et al. Comorbidity patterns of anxiety and depressive disorders in a large cohort study: the Netherlands Study of Depression and Anxiety (NESDA). The Journal of clinical psychiatry. 2011;72(3):341-8. PMID: 21294994. https://dx.doi.org/10.4088/JCP.10m06176blu
- 78. Fuller-Thomson E, Ryckman K. Achieving complete mental health despite a history of generalized anxiety disorders: Findings from a large, nationally representative Canadian survey. Journal of affective disorders. 2020;265:687-94. PMID: 32090786. https://doi.org/10.1016/j.jad.2019.12.004
- 79. World Health Organization. Preventing Suicide: A Global Imperative. Geneva, Switzerland2014. PMID.
- 80. Barzilay S, Apter A. Psychological models of suicide. Arch Suicide Res. 2014;18(4):295-312. PMID: 24568371. https://dx.doi.org/10.1080/13811118.2013.824825
- 81. National Institute of Mental Health. Suicide Prevention. https://www.nimh.nih.gov/health/topics/suicide-prevention. Accessed: Mar 4, 2020.
- 82. Berman AL. Risk Factors Proximate to Suicide and Suicide Risk Assessment in the Context of Denied Suicide Ideation. Suicide & life-threatening behavior. 2018;48(3):340-52. PMID: 28429385. https://dx.doi.org/10.1111/sltb.12351
- 83. Trost SL, Beauregard JL, Smoots AN, et al. Preventing Pregnancy-Related Mental Health Deaths: Insights From 14 US Maternal Mortality Review Committees, 2008-17. Health Aff (Millwood). 2021/10/05 ed2021. p. 1551-9. PMID: 34606354. https://dx.doi.org/10.1377/hlthaff.2021.00615
- 84. Mitchell AJ, Vaze A, Rao S. Clinical diagnosis of depression in primary care: a meta-analysis. Lancet. 2009/07/31 ed2009. p. 609-19. PMID: 19640579. https://dx.doi.org/10.1016/s0140-6736(09)60879-5
- 85. Roberge P, Normand-Lauziere F, Raymond I, et al. Generalized anxiety disorder in primary care: mental health services use and treatment adequacy. BMC Fam Pract. 2015;16:146. PMID: 26492867. https://doi.org/10.1186/s12875-015-0358-y

- Wang PS, Angermeyer M, Borges G, et al. Delay and failure in treatment seeking after first onset of mental disorders in the World Health Organization's World Mental Health Survey Initiative. World psychiatry: official journal of the World Psychiatric Association (WPA). 2007;6(3):177-85. PMID: 18188443.
- 87. Olbert CM, Nagendra A, Buck B. Meta-analysis of Black vs. White racial disparity in schizophrenia diagnosis in the United States: Do structured assessments attenuate racial disparities? J Abnorm Psychol. 2018;127(1):104-15. PMID: 29094963. https://dx.doi.org/10.1037/abn0000309
- 88. Strakowski SM, Keck PE, Jr., Arnold LM, et al. Ethnicity and diagnosis in patients with affective disorders. The Journal of clinical psychiatry. 2003;64(7):747-54. PMID: 12934973. https://dx.doi.org/10.4088/jcp.v64n0702
- 89. Strakowski SM, Hawkins JM, Keck PE, Jr., et al. The effects of race and information variance on disagreement between psychiatric emergency service and research diagnoses in first-episode psychosis. The Journal of clinical psychiatry. 1997;58(10):457-63; quiz 64-5. PMID: 9375599. https://dx.doi.org/10.4088/jcp.v58n1010a
- 90. Parkerson HA, Thibodeau MA, Brandt CP, et al. Cultural-based biases of the GAD-7. Journal of Anxiety Disorders. 2015;31:38-42. http://dx.doi.org/10.1016/j.janxdis.2015.01.005
- 91. Huang FY, Chung H, Kroenke K, et al. Using the Patient Health Questionnaire-9 to measure depression among racially and ethnically diverse primary care patients. Journal of general internal medicine. 2006;21(6):547-52. PMID: 16808734. https://dx.doi.org/10.1111/j.1525-1497.2006.00409.x
- 92. Maurer DM. Screening for depression. American family physician. 2012;85(2):139-44. PMID: 22335214.
- 93. Runeson B, Odeberg J, Pettersson A, et al. Instruments for the assessment of suicide risk: A systematic review evaluating the certainty of the evidence. PLoS One. 2017/07/21 ed2017. p. e0180292. PMID: 28723978. https://dx.doi.org/10.1371/journal.pone.0180292
- 94. Plummer F, Manea L, Trepel D, et al. Screening for anxiety disorders with the GAD-7 and GAD-2: a systematic review and diagnostic metaanalysis. Gen Hosp Psychiatry. 2016/01/01 ed2016. p. 24-31. PMID: 26719105. https://dx.doi.org/10.1016/j.genhosppsych.2015.11.005
- 95. Substance Abuse and Mental Health Services Administration. Clinical Practice: Screening Tools. https://www.integration.samhsa.gov/clinical-practice/screening-tools. Accessed: Mar 3, 2020.
- 96. Quinlivan L, Cooper J, Davies L, et al. Which are the most useful scales for predicting repeat self-harm? A systematic review evaluating risk scales using measures of diagnostic accuracy. BMJ Open. 2016;6(2):e009297. PMID: 26873046. https://doi.org/10.1136/bmjopen-2015-009297
- 97. Pence BW, O'Donnell JK, Gaynes BN. The depression treatment cascade in primary care: a public health perspective. Curr Psychiatry Rep. 2012;14(4):328-35. PMID: 22580833. https://doi.org/10.1007/s11920-012-0274-y
- 98. Substance Abuse and Mental Health Services Administration. Behavioral Health Treatments and Services. https://www.samhsa.gov/find-help/treatment. Accessed: Mar 3, 2020.

- 99. Simon G. Unipolar major depression in adults: Choosing initial treatment. <a href="https://www.uptodate.com/contents/unipolar-major-depression-in-adults-choosing-initial-
- 100. Craske MG, Bystritsky A. Approach to treating generalized anxiety disorder.

 <a href="https://www.uptodate.com/contents/approach-to-treating-generalized-anxiety-disorder-in-adults?search=anxiety%20treatment&source=search_result&selectedTitle=2~150&usage_type=default&display_rank=2. Accessed: Mar 3, 2020.
- 101. Prada P, Perroud N, Rüfenacht E, et al. Strategies to deal with suicide and non-suicidal self-injury in borderline personality disorder, the case of DBT. Front Psychol. 2018;9:2595. PMID: 30619004. https://doi.org/10.3389/fpsyg.2018.02595
- 102. Paris J. Suicidality in borderline personality disorder. Medicina (Kaunas). 2019;55(6):223. PMID: 31142033. https://doi.org/10.3390/medicina55060223
- 103. Barlow DH, Farchione TJ, Bullis JR, et al. The Unified Protocol for Transdiagnostic Treatment of Emotional Disorders Compared With Diagnosis-Specific Protocols for Anxiety Disorders: A Randomized Clinical Trial. JAMA Psychiatry. 2017;74(9):875-84. PMID: 28768327. https://doi.org/10.1001/jamapsychiatry.2017.2164
- 104. National Institute of Mental Health. Research Domain Criteria (RDoC). https://www.nimh.nih.gov/research/research-funded-by-nimh/rdoc/index.shtml. Accessed: Mar 3, 2020.
- 105. Kato E, Borsky AE, Zuvekas SH, et al. Missed Opportunities for Depression Screening and Treatment in the United States. Journal of the American Board of Family Medicine: JABFM. 2018;31(3):389-97. PMID: 29743222. https://doi.org/10.3122/jabfm.2018.03.170406
- 106. Akincigil A, Matthews EB. National Rates and Patterns of Depression Screening in Primary Care: Results From 2012 and 2013. Psychiatr Serv. 2017;68(7):660-6. PMID: 28196461. https://doi.org/10.1176/appi.ps.20160009610.1176/appi.ps.201600096
- 107. Bhattacharjee S, Goldstone L, Vadiei N, et al. Depression Screening Patterns, Predictors, and Trends Among Adults Without a Depression Diagnosis in Ambulatory Settings in the United States. Psychiatr Serv. 2018;69(10):1098-100. PMID: 29983110. https://doi.org/10.1176/appi.ps.201700439
- 108. Ko J, Farr S, Dietz P, et al. Depression and treatment among U.S. pregnant and nonpregnant women of reproductive age, 2005-2009. J Womens Health (Larchmt). 2012;21(8):830-6. PMID: 22691031. https://doi.org/10.1089/jwh.2011.3466
- 109. Wittchen HU, Kessler RC, Beesdo K, et al. Generalized anxiety and depression in primary care: prevalence, recognition, and management. The Journal of clinical psychiatry. 2002;63 Suppl 8:24-34. PMID: 12044105.
- 110. Feldman MD, Franks P, Duberstein PR, et al. Let's not talk about it: suicide inquiry in primary care. Ann Fam Med. 2007/09/26 ed2007. p. 412-8. PMID: 17893382. https://doi.org/10.1370/afm.719
- 111. Ahmedani BK, Simon GE, Stewart C, et al. Health care contacts in the year before suicide death. J Gen Intern Med. 2014/02/26 ed2014. p. 870-7. PMID: 24567199. https://doi.org/10.1007/s11606-014-2767-3

- 112. Colorafi K, Vanselow J, Nelson T. Treating Anxiety and Depression in Primary Care: Reducing Barriers to Access. Family practice management. 2017;24(4):11-6. PMID: 28812852.
- 113. Substance Abuse and Mental Health Services Administration. *Key substance use and mental health indicators in the United States: Results from the 2018 National Survey on Drug Use and Health* (HHS Publication No. PEP19-5068, NSDUH Series H-54). Rockville, MD: Center for Behavioral Health Statistics and Quality, Substance Abuse and Mental Health Services Administration; 2019.
- 114. Grenard JL, Munjas BA, Adams JL, et al. Depression and medication adherence in the treatment of chronic diseases in the United States: a meta-analysis. Journal of general internal medicine. 2011;26(10):1175-82. PMID: 21533823. https://doi.org/10.1007/s11606-011-1704-y
- 115. Maurer DM, Raymond TJ, Davis BN. Depression: Screening and Diagnosis. American family physician. 2018;98(8):508-15. PMID: 30277728.
- 116. Nimalasuriya K, Compton MT, Guillory VJ. Screening adults for depression in primary care: A position statement of the American College of Preventive Medicine. The Journal of family practice. 2009;58(10):535-8. PMID: 19874732.
- 117. Community Preventive Services Task Force. Mental Health and Mental Illness: Collaborative Care for the Management of Depressive Disorders. Atlanta, GA: The Community Guide; 2010. PMID.
- 118. Trangle M, Gursky J, Haight R, et al. Adult Depression in Primary Care Bloomington, MN: Institute for Clinical Systems Improvement; 2016.
- 119. Department of Veterans Affairs, Department of Defense. VA/DoD Clinical Practice Guideline. The Management of Major Depressive Disorder. Washington, DC: U.S. Government Printing Office; 2022.
- 120. Joffres M, Jaramillo A, Dickinson J, et al. Recommendations on screening for depression in adults. CMAJ: Canadian Medical Association journal = journal de l'Association medicale canadienne. 2013;185(9):775-82. PMID: 23670157. https://doi.org/10.1503/cmaj.130403
- 121. National Institute for Health and Care Excellence. Depression in adults: treatment and management (update) In development [GID-CGWAVE0725]. 2021.
- 122. UK National Screening Committee. Adult Screening Programme Depression. https://view-health-screening-recommendations.service.gov.uk/depression/. Accessed: 3/18/2022.
- 123. Earls MF, Yogman MW, Mattson G, et al. Incorporating Recognition and Management of Perinatal Depression Into Pediatric Practice. Pediatrics. 2019;143(1):e20183259. https://doi.org/10.1542/peds.2018-3259
- 124. Austin M, Highet N, Expert Writing Group. Mental Health Care in the Perinatal Period: Australian Clinical Practice Guideline. Melbourne: Centre of Perinatal Excellence; 2017.
- 125. National Institute for Health and Care Excellence. Common mental health problems: identification and pathways to care: Clinical guideline [CG123]. 2011. PMID.
- 126. Gregory KD, Chelmow D, Nelson HD, et al. Screening for Anxiety in Adolescent and Adult Women: A Recommendation From the Women's Preventive Services Initiative. Annals of Internal Medicine. 2020;09:09. PMID: 32510990. https://dx.doi.org/10.7326/M20-0580

- 127. U.S. Department of Veterans Affairs. Assessment and Management of Patients at Risk for Suicide 2019. PMID.
- 128. The Joint Commission. Suicide Prevention. 2019. PMID.
- 129. Heisel M, Grek A, Moore S, et al. National Guidelines for Seniors' Mental Health: The Assessment of Suicide Risk and Prevention of Suicide. Canadian Journal of Geriatrics. 2006.
- 130. Michigan Quality Improvement Consortium. Michigan Quality Improvement Consortium Guideline: Primary Care Diagnosis and Management of Adults with Depression. Detroit, MI: Michigan Quality Improvement Consortium; 2020.
- 131. U.S. Department of Health and Human Services. Health People 2030 [Website]. https://health.gov/healthypeople. Accessed: Sep 9, 2021.
- 132. National Committee for Quality Assurance. Healthcare Effectiveness Data and Information Set [HEDIS] Measures and Technical Resources. https://www.ncqa.org/hedis/measures/. Accessed: Mar 9, 2020.
- 133. Siu AL, Force USPST, Bibbins-Domingo K, et al. Screening for Depression in Adults: US Preventive Services Task Force Recommendation Statement. JAMA. 2016;315(4):380-7. PMID: 26813211. https://doi.org/10.1001/jama.2015.18392
- 134. US Preventive Services Task Force, Mangione C, Barry M, et al. Screening for Depression and Suicide Risk in Children and Adolescents: US Preventive Services Task Force Recommendation Statement. JAMA. 2022;328(15):1534-42. PMID: 36219440. https://doi.org/10.1001/jama.2022.16946
- 135. US Preventive Services Task Force, Curry SJ, Krist AH, et al. Interventions to Prevent Perinatal Depression: US Preventive Services Task Force Recommendation Statement. Jama. 2019;321(6):580-7. PMID: 30747971. https://doi.org/10.1001/jama.2019.0007
- 136. U. S. Preventive Services Task Force, Mangione CM, Barry MJ, et al. Screening for Anxiety in Children and Adolescents: US Preventive Services Task Force Recommendation Statement. JAMA. 2022;328(14):1438-44. PMID: 36219403. https://doi.org/10.1001/jama.2022.16936
- 137. LeFevre ML, Force USPST. Screening for suicide risk in adolescents, adults, and older adults in primary care: U.S. Preventive Services Task Force recommendation statement. Ann Intern Med. 2014;160(10):719-26. PMID: 24842417. https://doi.org/10.7326/M14-0589
- 138. U.S. Preventive Services Task Force. Screening for Depression, Anxiety, and Suicide Risk in Children and Adolescents: Research Plan [Website].

 https://www.uspreventiveservicestaskforce.org/uspstf/draft-update-summary/screening-depression-anxiety-suicide-risk-children-adolescents. Accessed: June 14, 2022.
- 139. Pollock M, Fernandes R, Newton A, et al. A decision tool to help researchers make decisions about including systematic reviews in overviews of reviews of healthcare interventions. Syst Rev. 2019;8. https://doi.org/10.1186/s13643-018-0768-8
- 140. Cuijpers P, Karyotaki E, Ciharova M. A meta-analytic database of randomised trials on psychotherapies for depression. Open Science Foundation. 2019. http://doi.org/10.17605/OSF.IO/825C6
- 141. U.S. Preventive Services Task Force. U.S. Preventive Services Task Force Procedure Manual. Rockville (MD): Agency for Healthcare Research and Quality (US); 2021.

- 142. Whiting P, Savovic J, Higgins JP, et al. ROBIS: A new tool to assess risk of bias in systematic reviews was developed. J Clin Epidemiol. 2016;69:225-34. PMID: 26092286. https://dx.doi.org/10.1016%2Fj.jclinepi.2015.06.005
- 143. Whiting PF, Rutjes AW, Westwood ME, et al. QUADAS-2: a revised tool for the quality assessment of diagnostic accuracy studies. Ann Intern Med. 2011;155(8):529-36. PMID: 22007046. https://doi.org/10.7326/0003-4819-155-8-201110180-00009
- 144. Raudenbush SW. Analyzing effect sizes: Random-effects models. In: Cooper H, Hedges LV, Valentine JC, editors. The Handbook of Research Synthesis and Meta-Analysis. 2nd ed. New York, New York: Russell Sage Foundation; 2009. p. 296-314.
- 145. Knapp G, Hartung J. Improved tests for a random effects meta-regression with a single covariate. Stat Med. 2003;22(17):2693-710. PMID: 12939780. https://dx.doi.org/10.1002/sim.1482
- 146. DerSimonian R, Laird N. Meta-analysis in clinical trials. Control Clin Trials. 1986;7(3):177-88. PMID: 3802833. https://doi.org/10.1016/0197-2456(86)90046-2
- 147. Berkman ND, Lohr KN, Ansari MT, et al. Grading the strength of a body of evidence when assessing health care interventions: an EPC update. J Clin Epidemiol. 2015;68(11):1312-24. PMID: 25721570. https://doi.org/10.1016/j.jclinepi.2014.11.023
- 148. Atkins D, Best D, Briss PA, et al. Grading quality of evidence and strength of recommendations. BMJ (Clinical research ed). 2004;328(7454):1490. PMID: 15205295. https://doi.org/10.1136/bmj.328.7454.1490
- 149. Bergus GR, Hartz AJ, Noyes R, Jr., et al. The limited effect of screening for depressive symptoms with the PHQ-9 in rural family practices. J Rural Health. 2005;21(4):303-9. PMID: 16294652. http://doi.org/10.1111/j.1748-0361.2005.tb00099.x
- 150. Jarjoura D, Polen A, Baum E, et al. Effectiveness of screening and treatment for depression in ambulatory indigent patients. Journal of general internal medicine. 2004;19(1):78-84. PMID: 14748864. http://doi.org/10.1111/j.1525-1497.2004.21249.x
- 151. Rost K, Nutting P, Smith J, et al. Improving depression outcomes in community primary care practice: a randomized trial of the quEST intervention. Quality Enhancement by Strategic Teaming. Journal of general internal medicine. 2001;16(3):143-9. PMID: 11318908. http://doi.org/10.1111/j.1525-1497.2001.00537.x
- 152. Wells KB, Sherbourne C, Schoenbaum M, et al. Impact of disseminating quality improvement programs for depression in managed primary care: A randomized controlled trial. JAMA. 2000;283(2):212-20. PMID: 10634337. http://doi.org/10.1001/jama.283.2.212
- 153. Williams J, CD M, Kroenke K. Case-finding for depression in primary care: A randomized trial. The American journal of medicine. 1999;106(1):36-43. PMID: 10320115. http://doi.org/10.1016/s0002-9343(98)00371-4
- 154. Bijl D, van Marwijk HWJ, Ader HJ, et al. A randomised controlled trial to improve the recognition, diagnosis and treatment of major depression in elderly people in general practice primary and secondary outcomes of the West Friesland Study. Diemen: College Voor Zortgverskeringen; 2003.
- 155. Callahan CM, Hendrie HC, Dittus RS, et al. Improving treatment of late life depression in primary care: a randomized clinical trial. J Am Geriatr Soc. 1994;42(8):839-46. PMID: 8046193. http://doi.org/10.1111/j.1532-5415.1994.tb06555.x
- 156. van der Weele GM, de Waal MW, van den Hout WB, et al. Effects of a stepped-care intervention programme among older subjects who screened positive for depressive

- symptoms in general practice: the PROMODE randomised controlled trial. Age Ageing. 2012;41(4):482-8. PMID: 22427507. http://doi.org/10.1093/ageing/afs027
- 157. Whooley M, Stone B. Randomized trial of case-finding for depression in elderly primary care patients. Journal of general internal medicine. 2000;15(5):293-300. PMID: 10840264. http://doi.org/10.1046/j.1525-1497.2000.04319.x
- 158. Glavin K, Smith L, Sorum R, et al. Redesigned community postpartum care to prevent and treat postpartum depression in women--a one-year follow-up study. J Clin Nurs. 2010;19(21-22):3051-62. PMID: 20726926. http://doi.org/10.1111/j.1365-2702.2010.03332.x
- 159. Leung SS, Leung C, Lam TH, et al. Outcome of a postnatal depression screening programme using the Edinburgh Postnatal Depression Scale: a randomized controlled trial. J Public Health (Oxf). 2011;33(2):292-301. PMID: 20884642. http://doi.org/10.1093/pubmed/fdq075
- 160. MacArthur C, Winter HR, Bick DE, et al. Effects of redesigned community postnatal care on womens' health 4 months after birth: a cluster randomised controlled trial. Lancet (London, England). 2002;359(9304):378-85. PMID: 11844507. http://doi.org/10.1016/s0140-6736(02)07596-7
- 161. Morrell CJ, Slade P, Warner R, et al. Clinical effectiveness of health visitor training in psychologically informed approaches for depression in postnatal women: pragmatic cluster randomised trial in primary care. BMJ (Clinical research ed). 2009;338:a3045. PMID: 19147636. http://doi.org/10.1136/bmj.a3045
- van der Zee-van den Berg AI, Boere-Boonekamp MM, Groothuis-Oudshoorn CG, et al. Post-up study: Postpartum depression screening in well-child care and maternal outcomes. Pediatrics. 2017;140(4):1-8. PMID: 28882876. https://doi.org/10.1542/peds.2017-0110
- 163. Wickberg B, Tjus T, Hwang P. Using the EPDS in routine antenatal care in Sweden: a naturalistic study. J Reprod Infant Psychol. 2005;23(1):33-41. https://doi.org/10.1080/02646830512331330956
- 164. Yawn BP, Dietrich AJ, Wollan P, et al. TRIPPD: a practice-based network effectiveness study of postpartum depression screening and management. Annals of family medicine. 2012;10(4):320-9. PMID: 22778120. https://doi.org/10.1370/afm.1418
- 165. Kroenke K, Talib TL, Stump TE, et al. Incorporating PROMIS Symptom Measures into Primary Care Practice-a Randomized Clinical Trial. Journal of general internal medicine. 2018;33(8):1245-52. PMID: 29623512. https://dx.doi.org/10.1007/s11606-018-4391-0
- 166. Alves Apostolo JL, Bobrowicz-Campos EM, Carvalho dos Reis IA, et al. Exploring the screening capacity of the European Portuguese version of the 15-item Geriatric Depression Scale. Revista de Psicopatologia y Psicologia Clinica. 2018;23(2):99-107. http://dx.doi.org/10.5944/rppc.vol.23.num.2.2018.21050
- 167. Blank K, Gruman C, Robison JT. Case-finding for depression in elderly people: balancing ease of administration with validity in varied treatment settings. J Gerontol A Biol Sci Med Sci. 2004;59(4):378-84. PMID: 15071082. https://doi.org/10.1093/gerona/59.4.m378
- 168. Broekman BF, Niti M, Nyunt MS, et al. Validation of a brief seven-item response biasfree geriatric depression scale. Am J Geriatr Psychiatry. 2011;19(6):589-96. PMID: 21606902. https://doi.org/10.1097/JGP.0b013e3181f61ec9

- 169. Davison TE, McCabe MP, Mellor D. An examination of the "gold standard" diagnosis of major depression in aged-care settings. Am J Geriatr Psychiatry. 2009;17(5):359-67. PMID: 19390293. https://doi.org/10.1097/JGP.0b013e318190b901
- 170. Eriksen S, Bjorklof GH, Helvik AS, et al. The validity of the hospital anxiety and depression scale and the geriatric depression scale-5 in home-dwelling old adults in Norway. Journal of affective disorders. 2019;256:380-5. PMID: 31212233. https://dx.doi.org/10.1016/j.jad.2019.05.049
- 171. Izal M, Montorio I, Nuevo R, et al. Optimising the diagnostic performance of the Geriatric Depression Scale. Psychiatry Res. 2010;178(1):142-6. PMID: 20452060. https://doi.org/10.1016/j.psychres.2009.02.018
- 172. Jung YE, Kim MD, Bahk WM, et al. Validation of the Korean Version of the Depression in Old Age Scale and Comparison with Other Depression Screening Questionnaires Used in Elderly Patients in Medical Settings. Clin. 2019;17(3):369-76. PMID: 31352703. https://dx.doi.org/10.9758/cpn.2019.17.3.369
- 173. Licht-Strunk E, van der Kooij KG, van Schaik DJ, et al. Prevalence of depression in older patients consulting their general practitioner in The Netherlands. Int J Geriatr Psychiatry. 2005;20(11):1013-9. PMID: 16250082. https://doi.org/10.1002/gps.1391
- 174. Marc LG, Raue PJ, Bruce ML. Screening performance of the 15-item geriatric depression scale in a diverse elderly home care population. Am J Geriatr Psychiatry. 2008;16(11):914-21. PMID: 18978252. https://doi.org/10.1097/JGP.0b013e318186bd67
- 175. Pellas J, Damberg M. Accuracy in detecting major depressive episodes in older adults using the Swedish versions of the GDS-15 and PHQ-9. Ups J Med Sci. 2021;126. PMID: 34754407. https://dx.doi.org/10.48101/ujms.v126.7848
- 176. Rait G, Burns A, Baldwin R, et al. Screening for depression in African-Caribbean elders. Fam Pract. 1999;16(6):591-5. PMID: 10625132. https://doi.org/10.1093/fampra/16.6.591
- 177. Shin C, Park MH, Lee SH, et al. Usefulness of the 15-item geriatric depression scale (GDS-15) for classifying minor and major depressive disorders among community-dwelling elders. Journal of affective disorders. 2019;259:370-5. PMID: 31470180. https://dx.doi.org/10.1016/j.jad.2019.08.053
- 178. Stefan AM, Baban A. The Romanian version of the Geriatric Depression Scale: Reliability and validity. Cognition, Brain, Behavior: An Interdisciplinary Journal. 2017;21(3):175-87. http://dx.doi.org/10.24193/cbb.2017.21.10
- van Marwijk HW, Wallace P, de Bock GH, et al. Evaluation of the feasibility, reliability and diagnostic value of shortened versions of the geriatric depression scale. The British journal of general practice: the journal of the Royal College of General Practitioners. 1995;45(393):195-9. PMID: 7612321.
- 180. Bosanquet K, Bailey D, Gilbody S, et al. Diagnostic accuracy of the Whooley questions for the identification of depression: a diagnostic meta-analysis. BMJ Open. 2015;5(12):e008913. PMID: 26656018. https://dx.doi.org/10.1136/bmjopen-2015-008913
- 181. He C, Levis B, Riehm KE, et al. The Accuracy of the Patient Health Questionnaire-9 Algorithm for Screening to Detect Major Depression: An Individual Participant Data Meta-Analysis. Psychother Psychosom. 2020;89(1):25-37. PMID: 31593971. https://dx.doi.org/10.1159/000502294

- 182. Levis B, Negeri Z, Sun Y, et al. Accuracy of the Edinburgh Postnatal Depression Sscale (EPDS) for Screening to Detect Major Depression among Pregnant and Postpartum Women: Systematic Review and Meta-analysis of Individual Participant Data. BMJ (Clinical research ed). 2020;371:m4022. PMID: 33177069. https://doi.org/10.1136/bmj.m4022
- 183. Levis B, Sun Y, He C, et al. Accuracy of the PHQ-2 Alone and in Combination With the PHQ-9 for Screening to Detect Major Depression: Systematic Review and Meta-analysis. JAMA. 2020;323(22):2290-300. PMID: 32515813. https://dx.doi.org/10.1001/jama.2020.6504
- 184. Vilagut G, Forero CG, Barbaglia G, et al. Screening for Depression in the General Population with the Center for Epidemiologic Studies Depression (CES-D): A Systematic Review with Meta-Analysis. PLoS ONE [Electronic Resource]. 2016;11(5):e0155431. PMID: 27182821. https://dx.doi.org/10.1371/journal.pone.0155431
- 185. Wang L, Kroenke K, Stump TE, et al. Screening for perinatal depression with the Patient Health Questionnaire depression scale (PHQ-9): A systematic review and meta-analysis. General hospital psychiatry. 2021;68:74-82. PMID: 33360526. https://dx.doi.org/10.1016/j.genhosppsych.2020.12.007
- 186. Wu Y, Levis B, Riehm KE, et al. Equivalency of the diagnostic accuracy of the PHQ-8 and PHQ-9: a systematic review and individual participant data meta-analysis. Psychol Med. 2019:1-13. PMID: 31298180. https://dx.doi.org/10.1017/S0033291719001314
- 187. Harel D, Levis B, Sun Y, et al. External validation of a shortened screening tool using individual participant data meta-analysis: A case study of the Patient Health Questionnaire-Dep-4. Methods. 2022;204:300-11. PMID: 34780986. https://dx.doi.org/10.1016/j.ymeth.2021.11.005
- 188. Negeri ZF, Levis B, Sun Y, et al. Accuracy of the Patient Health Questionnaire-9 for screening to detect major depression: updated systematic review and individual participant data meta-analysis. BMJ (Clinical research ed). 2021;375:n2183. PMID: 34610915. https://dx.doi.org/10.1136/bmj.n2183
- 189. Smith RD, Shing JSY, Lin J, et al. Meta-analysis of diagnostic properties of the Whooley questions to identify depression in perinatal women. Journal of affective disorders. 2022;315:148-55. PMID: 35931230. https://dx.doi.org/10.1016/j.jad.2022.07.026
- 190. Levis B, Benedetti A, Thombs BD, et al. Accuracy of Patient Health Questionnaire-9 (PHQ-9) for screening to detect major depression: individual participant data meta-analysis. BMJ (Clinical research ed). 2019;365:11476. PMID: 30967483. https://dx.doi.org/10.1136/bmj.11476
- 191. Aherne D, Fitzgerald A, Aherne C, et al. Evidence for the treatment of moderate depression: a systematic review. Ir J Psychol Med. 2017;34(3):197-204. PMID: 30115148. https://dx.doi.org/10.1017/ipm.2017.10
- 192. Castro A, Gili M, Ricci-Cabello I, et al. Effectiveness and adherence of telephone-administered psychotherapy for depression: A systematic review and meta-analysis. Journal of affective disorders. 2020;260:514-26. PMID: 31539688. https://dx.doi.org/10.1016/j.jad.2019.09.023

- 193. Collado A, Lim AC, MacPherson L. A systematic review of depression psychotherapies among Latinos. Clin Psychol Rev. 2016;45:193-209. PMID: 27113679. https://dx.doi.org/10.1016/j.cpr.2016.04.001
- 194. Cuijpers P. Four decades of outcome research on psychotherapies for adult depression: An overview of a series of meta-analyses. Canadian Psychology/Psychologie canadienne. 2017;58(1):7-19. http://dx.doi.org/10.1037/cap0000096
- 195. Cuijpers P, Karyotaki E, de Wit L, et al. The effects of fifteen evidence-supported therapies for adult depression: A meta-analytic review. Psychother. 2020;30(3):279-93. PMID: 31394976. https://dx.doi.org/10.1080/10503307.2019.1649732
- 196. Cuijpers P, Karyotaki E, Reijnders M, et al. Was Eysenck right after all? A reassessment of the effects of psychotherapy for adult depression. Epidemiol Psychiatr Sci. 2019;28(1):21-30. PMID: 29486804. https://dx.doi.org/10.1017/s2045796018000057
- 197. Cuijpers P, Karyotaki E, Reijnders M, et al. Who benefits from psychotherapies for adult depression? A meta-analytic update of the evidence. Cognitive Behav Ther. 2018;47(2):91-106. PMID: 29345530. https://dx.doi.org/10.1080/16506073.2017.1420098
- 198. Cuijpers P, Quero S, Papola D, et al. Care-as-usual control groups across different settings in randomized trials on psychotherapy for adult depression: a meta-analysis. Psychol Med. 2019:1-11. PMID: 31843031. https://dx.doi.org/10.1017/S0033291719003581
- 199. Driessen E, Hollon SD, Bockting CL, et al. Does Publication Bias Inflate the Apparent Efficacy of Psychological Treatment for Major Depressive Disorder? A Systematic Review and Meta-Analysis of US National Institutes of Health-Funded Trials. PLoS ONE [Electronic Resource]. 2015;10(9):e0137864. PMID: 26422604. https://dx.doi.org/10.1371/journal.pone.0137864
- 200. Harerimana B, Forchuk C, O'Regan T. The use of technology for mental healthcare delivery among older adults with depressive symptoms: A systematic literature review. Int J Ment Health Nurs. 2019;28(3):657-70. PMID: 30666762. https://dx.doi.org/10.1111/inm.12571
- 201. Harper Shehadeh M, Heim E, Chowdhary N, et al. Cultural Adaptation of Minimally Guided Interventions for Common Mental Disorders: A Systematic Review and Meta-Analysis. JMIR Ment Health. 2016;3(3):e44. PMID: 27670598. https://dx.doi.org/10.2196/mental.5776
- 202. Holvast F, Massoudi B, Oude Voshaar RC, et al. Non-pharmacological treatment for depressed older patients in primary care: A systematic review and meta-analysis. PLoS ONE [Electronic Resource]. 2017;12(9):e0184666. PMID: 28938015. https://dx.doi.org/10.1371/journal.pone.0184666
- 203. Huang L, Zhao Y, Qiang C, et al. Is cognitive behavioral therapy a better choice for women with postnatal depression? A systematic review and meta-analysis. PLoS ONE [Electronic Resource]. 2018;13(10):e0205243. PMID: 30321198. https://dx.doi.org/10.1371/journal.pone.0205243
- 204. Karyotaki E, Ebert DD, Donkin L, et al. Do guided internet-based interventions result in clinically relevant changes for patients with depression? An individual participant data meta-analysis. Clin Psychol Rev. 2018;63:80-92. PMID: 29940401. https://dx.doi.org/10.1016/j.cpr.2018.06.007

- 205. Karyotaki E, Riper H, Twisk J, et al. Efficacy of Self-guided Internet-Based Cognitive Behavioral Therapy in the Treatment of Depressive Symptoms: A Meta-analysis of Individual Participant Data. JAMA Psychiatry. 2017;74(4):351-9. PMID: 28241179. https://dx.doi.org/10.1001/jamapsychiatry.2017.0044
- 206. Letourneau NL, Dennis CL, Cosic N, et al. The effect of perinatal depression treatment for mothers on parenting and child development: A systematic review. Depress Anxiety. 2017;34(10):928-66. PMID: 28962068. https://dx.doi.org/10.1002/da.22687
- 207. Massoudi B, Holvast F, Bockting CLH, et al. The effectiveness and cost-effectiveness of e-health interventions for depression and anxiety in primary care: A systematic review and meta-analysis. Journal of affective disorders. 2019;245:728-43. PMID: 30447572. https://dx.doi.org/10.1016/j.jad.2018.11.050
- 208. Nair U, Armfield NR, Chatfield MD, et al. The effectiveness of telemedicine interventions to address maternal depression: A systematic review and meta-analysis. Journal of Telemedicine & Telecare. 2018;24(10):639-50. PMID: 30343660. https://dx.doi.org/10.1177/1357633X18794332
- 209. Nieuwenhuijsen K, Verbeek JH, Neumeyer-Gromen A, et al. Interventions to improve return to work in depressed people. Cochrane Database Syst Rev. 2020;10:CD006237. PMID: 33052607. https://doi.org/10.1002/14651858.CD006237.pub4
- 210. Pineros-Leano M, Liechty JM, Piedra LM. Latino immigrants, depressive symptoms, and cognitive behavioral therapy: A systematic review. Journal of affective disorders. 2017;208:567-76. PMID: 27810273. https://dx.doi.org/10.1016/j.jad.2016.10.025
- 211. Ponting C, Mahrer NE, Zelcer H, et al. Psychological interventions for depression and anxiety in pregnant Latina and Black women in the United States: A systematic review. Clinical Psychology & Psychotherapy. 2020;27(2):249-65. PMID: 31960525. https://dx.doi.org/10.1002/cpp.2424
- 212. Rojas-Garcia A, Ruiz-Perez I, Rodriguez-Barranco M, et al. Healthcare interventions for depression in low socioeconomic status populations: A systematic review and meta-analysis. Clin Psychol Rev. 2015;38:65-78. PMID: 25797906. https://dx.doi.org/10.1016/j.cpr.2015.03.001
- 213. Roman M, Constantin T, Bostan CM. The efficiency of online cognitive-behavioral therapy for postpartum depressive symptomatology: a systematic review and meta-analysis. Women Health. 2020;60(1):99-112. PMID: 31057080. https://dx.doi.org/10.1080/03630242.2019.1610824
- 214. Thomas WJ, Hauson AO, Lambert JE, et al. A meta-analysis of the effectiveness of cognitive-behavioural therapies for late-life depression. Canadian Journal of Counselling and Psychotherapy. 2018;52(1):78-117.
- 215. Weaver A, Himle JA. Cognitive-behavioral therapy for depression and anxiety disorders in rural settings: A review of the literature. Journal of Rural Mental Health. 2017;41(3):189-221. http://dx.doi.org/10.1037/rmh0000075
- 216. Weitz E, Kleiboer A, van Straten A, et al. The effects of psychotherapy for depression on anxiety symptoms: a meta-analysis. Psychol Med. 2018;48(13):2140-52. PMID: 29361995. https://dx.doi.org/10.1017/s0033291717003622
- 217. Xiang X, Wu S, Zuverink A, et al. Internet-delivered cognitive behavioral therapies for late-life depressive symptoms: a systematic review and meta-analysis. Aging Ment Health. 2019:1-11. PMID: 30913898. https://dx.doi.org/10.1080/13607863.2019.1590309

- 218. Zhang A, Borhneimer LA, Weaver A, et al. Cognitive behavioral therapy for primary care depression and anxiety: a secondary meta-analytic review using robust variance estimation in meta-regression. J Behav Med. 2019;42(6):1117-41. PMID: 31004323. https://dx.doi.org/10.1007/s10865-019-00046-z
- 219. Zhang A, Franklin C, Jing S, et al. The effectiveness of four empirically supported psychotherapies for primary care depression and anxiety: A systematic review and meta-analysis. Journal of affective disorders. 2019;245:1168-86. PMID: 30699860. https://dx.doi.org/10.1016/j.jad.2018.12.008
- 220. Li X, Laplante DP, Paquin V, et al. Effectiveness of cognitive behavioral therapy for perinatal maternal depression, anxiety and stress: A systematic review and meta-analysis of randomized controlled trials. Clin Psychol Rev. 2022;92:102129. PMID: 35123346. https://dx.doi.org/10.1016/j.cpr.2022.102129
- 221. Arroll B, Chin WY, Martis W, et al. Antidepressants for treatment of depression in primary care: a systematic review and meta-analysis. J Prim Health Care. 2016;8(4):325-34. PMID: 29530157. https://dx.doi.org/10.1071/HC16008
- 222. Baune BT, Brignone M, Larsen KG. A Network Meta-Analysis Comparing Effects of Various Antidepressant Classes on the Digit Symbol Substitution Test (DSST) as a Measure of Cognitive Dysfunction in Patients with Major Depressive Disorder. Int J Neuropsychopharmcol. 2018;21(2):97-107. PMID: 29053849. https://dx.doi.org/10.1093/ijnp/pyx070
- 223. Boesen K, Paludan-Muller AS, Munkholm K. Network meta-analysis of antidepressants. The Lancet. 2018;392(10152):1011. http://dx.doi.org/10.1016/S0140-6736%2818%2931783-5
- 224. Cipriani A, Furukawa TA, Salanti G, et al. Comparative efficacy and acceptability of 21 antidepressant drugs for the acute treatment of adults with major depressive disorder: a systematic review and network meta-analysis. Lancet (London, England). 2018;391(10128):1357-66. PMID: 29477251. https://dx.doi.org/10.1016/S0140-6736(17)32802-7
- 225. Cipriani A, Furukawa TA, Salanti G, et al. Comparative Efficacy and Acceptability of 21 Antidepressant Drugs for the Acute Treatment of Adults With Major Depressive Disorder: A Systematic Review and Network Meta-Analysis. Focus. 2018;16(4):420-9. PMID: 32021580. https://dx.doi.org/10.1176/appi.focus.16407
- 226. Cuijpers P, de Wit L, Weitz E, et al. The combination of psychotherapy and pharmacotherapy in the treatment of adult depression: A comprehensive meta-analysis. Journal of Evidence-Based Psychotherapies. 2015;15(2):147-68.
- 227. Krause M, Gutsmiedl K, Bighelli I, et al. Efficacy and tolerability of pharmacological and non-pharmacological interventions in older patients with major depressive disorder: A systematic review, pairwise and network meta-analysis. Eur Neuropsychopharmacol. 2019;29(9):1003-22. PMID: 31327506. https://dx.doi.org/10.1016/j.euroneuro.2019.07.130
- 228. Lee Y, Rosenblat JD, Lee J, et al. Efficacy of antidepressants on measures of workplace functioning in major depressive disorder: A systematic review. Journal of affective disorders. 2018;227:406-15. PMID: 29154157. https://dx.doi.org/10.1016/j.jad.2017.11.003

- 229. Lisinski A, Hieronymus F, Naslund J, et al. Item-based analysis of the effects of duloxetine in depression: A patient-level post hoc study. Neuropsychopharmacology. 2020;45(3):553-60. PMID: 31521062. http://dx.doi.org/10.1038/s41386-019-0523-4
- 230. Munkholm K, Paludan-Muller AS, Boesen K. Considering the methodological limitations in the evidence base of antidepressants for depression: a reanalysis of a network meta-analysis. BMJ Open. 2019;9(6):e024886. PMID: 31248914. https://dx.doi.org/10.1136/bmjopen-2018-024886
- 231. Rabinowitz J, Werbeloff N, Mandel FS, et al. Initial depression severity and response to antidepressants v. placebo: patient-level data analysis from 34 randomised controlled trials. Br J Psychiatry. 2016;209(5):427-8. PMID: 27198482. http://doi.org/10.1192/bjp.bp.115.173906
- 232. Viswanathan M, Middleton JC, Stuebe AM, et al. Maternal, Fetal, and Child Outcomes of Mental Health Treatments in Women: A Meta-Analysis of Perinatal Pharmacotherapy. Psychiatric Research and Clinical Practice. 2021;3(3):123-40. https://doi.org/10.1176/appi.prcp.20210001
- 233. Cuijpers P, Reijnders M, Karyotaki E, et al. Negative effects of psychotherapies for adult depression: A meta-analysis of deterioration rates. Journal of affective disorders. 2018;239:138-45. PMID: 30005327. https://dx.doi.org/10.1016/j.jad.2018.05.050
- 234. Ebert DD, Donkin L, Andersson G, et al. Does Internet-based guided-self-help for depression cause harm? An individual participant data meta-analysis on deterioration rates and its moderators in randomized controlled trials. Psychol Med. 2016;46(13):2679-93. PMID: 27649340. https://dx.doi.org/10.1017/S0033291716001562
- 235. Jonsson U, Bertilsson G, Allard P, et al. Psychological Treatment of Depression in People Aged 65 Years and Over: A Systematic Review of Efficacy, Safety, and Cost-Effectiveness. PLoS ONE [Electronic Resource]. 2016;11(8):e0160859. PMID: 27537217. https://dx.doi.org/10.1371/journal.pone.0160859
- 236. Karyotaki E, Kemmeren L, Riper H, et al. Is self-guided internet-based cognitive behavioural therapy (iCBT) harmful? An individual participant data meta-analysis. Psychol Med. 2018;48(15):2456-66. PMID: 29540243. https://dx.doi.org/10.1017/s0033291718000648
- 237. Valuck RJ, Libby AM, Anderson HD, et al. Comparison of antidepressant classes and the risk and time course of suicide attempts in adults: propensity matched, retrospective cohort study. Br J Psychiatry. 2016;208(3):271-9. PMID: 26635328. https://dx.doi.org/10.1192/bjp.bp.114.150839
- 238. Braun C, Bschor T, Franklin J, et al. Suicides and Suicide Attempts during Long-Term Treatment with Antidepressants: A Meta-Analysis of 29 Placebo-Controlled Studies Including 6,934 Patients with Major Depressive Disorder. Psychother Psychosom. 2016;85(3):171-9. PMID: 27043848. https://dx.doi.org/10.1159/000442293
- 239. Chan JYC, Yiu KKL, Kwok TCY, et al. Depression and Antidepressants as Potential Risk Factors in Dementia: A Systematic Review and Meta-analysis of 18 Longitudinal Studies. J Am Med Dir Assoc. 2019;20(3):279-86.e1. PMID: 30711460. https://dx.doi.org/10.1016/j.jamda.2018.12.004
- 240. Gibbons RD, Brown CH, Hur K, et al. Suicidal thoughts and behavior with antidepressant treatment: reanalysis of the randomized placebo-controlled studies of

- fluoxetine and venlafaxine. Archives of general psychiatry. 2012;69(6):580-7. PMID: 22309973. https://dx.doi.org/10.1001/archgenpsychiatry.2011.2048
- 241. Hengartner MP, Amendola S, Kaminski JA, et al. Suicide risk with selective serotonin reuptake inhibitors and other new-generation antidepressants in adults: a systematic review and meta-analysis of observational studies. J Epidemiol Community Health. 2021. PMID: 33685964. https://dx.doi.org/10.1136/jech-2020-214611
- 242. Jacobsen PL. Antidepressant-associated sexual dysfunction in patients with depression: A meta-analysis of sexual functioning data collected via prospective questionnaires. Dissertation Abstracts International: Section B: The Sciences and Engineering. 2019;80(8-B(E)):No Pagination Specified.
- 243. Jakobsen JC, Katakam KK, Schou A, et al. Selective serotonin reuptake inhibitors versus placebo in patients with major depressive disorder. A systematic review with meta-analysis and Trial Sequential Analysis. BMC Psychiatry. 2017;17(1):58. PMID: 28178949. https://dx.doi.org/10.1186/s12888-016-1173-2
- 244. Jensen MP, Ziff OJ, Banerjee G, et al. The impact of selective serotonin reuptake inhibitors on the risk of intracranial haemorrhage: A systematic review and meta-analysis. European Stroke Journal. 2019;4(2):144-52. PMID: 31259262. https://dx.doi.org/10.1177/2396987319827211
- 245. Kaminski JA, Bschor T. Antidepressants and suicidality: A re-analysis of the reanalysis. Journal of affective disorders. 2020;266:95-9. PMID: 32056952. https://dx.doi.org/10.1016/j.jad.2020.01.107
- 246. Khanassov V, Hu J, Reeves D, et al. Selective serotonin reuptake inhibitor and selective serotonin and norepinephrine reuptake inhibitor use and risk of fractures in adults: A systematic review and meta-analysis. Int J Geriatr Psychiatry. 2018;33(12):1688-708. PMID: 30247774. https://dx.doi.org/10.1002/gps.4974
- 247. KoKoAung E, Cavenett S, McArthur A, et al. The association between suicidality and treatment with selective serotonin reuptake inhibitors in older people with major depression: a systematic review. JBI Database System Rev Implement Rep. 2015;13(3):174-205. PMID: 26447056. https://dx.doi.org/10.11124/jbisrir-2015-2272
- 248. Kunutsor SK, Seidu S, Khunti K. Depression, antidepressant use, and risk of venous thromboembolism: systematic review and meta-analysis of published observational evidence. Ann Med. 2018;50(6):529-37. PMID: 30001640. https://dx.doi.org/10.1080/07853890.2018.1500703
- 249. Maslej MM, Bolker BM, Russell MJ, et al. The Mortality and Myocardial Effects of Antidepressants Are Moderated by Preexisting Cardiovascular Disease: A Meta-Analysis. Psychother Psychosom. 2017;86(5):268-82. PMID: 28903117. https://dx.doi.org/10.1159/000477940
- 250. Na KS, Jung HY, Cho SJ, et al. Can we recommend mirtazapine and bupropion for patients at risk for bleeding?: A systematic review and meta-analysis. Journal of affective disorders. 2018;225:221-6. PMID: 28841484. https://dx.doi.org/10.1016/j.jad.2017.08.002
- 251. Naslund J, Hieronymus F, Lisinski A, et al. Effects of selective serotonin reuptake inhibitors on rating-scale-assessed suicidality in adults with depression. The British Journal of Psychiatry. 2018;212(3):148-54. http://dx.doi.org/10.1192/bjp.2017.24

- 252. Sobieraj DM, Martinez BK, Hernandez AV, et al. Adverse Effects of Pharmacologic Treatments of Major Depression in Older Adults. J Am Geriatr Soc. 2019;67(8):1571-81. PMID: 31140587. https://dx.doi.org/10.1111/jgs.15966
- 253. Trajkova S, d'Errico A, Soffietti R, et al. Use of Antidepressants and Risk of Incident Stroke: A Systematic Review and Meta-Analysis. Neuroepidemiology. 2019;53(3-4):142-51. PMID: 31216542. https://dx.doi.org/10.1159/000500686
- 254. Wang YC, Tai PA, Poly TN, et al. Increased Risk of Dementia in Patients with Antidepressants: A Meta-Analysis of Observational Studies. Behav. 2018;2018:5315098. PMID: 30123386. https://dx.doi.org/10.1155/2018/5315098
- 255. Gumusoglu SB, Schickling BM, Vignato JA, et al. Selective serotonin reuptake inhibitors and preeclampsia: A quality assessment and meta-analysis. Pregnancy Hypertens. 2022;30:36-43. PMID: 35963154. https://dx.doi.org/10.1016/j.preghy.2022.08.001
- 256. Khan A, Fahl Mar K, Gokul S, et al. Decreased suicide rates in recent antidepressant clinical trials. Psychopharmacology (Berl). 2018;235(5):1455-62. PMID: 29480436. https://dx.doi.org/10.1007/s00213-018-4856-1
- 257. Vlenterie R, van Gelder M, Anderson HR, et al. Associations Between Maternal Depression, Antidepressant Use During Pregnancy, and Adverse Pregnancy Outcomes: An Individual Participant Data Meta-analysis. Obstetrics and gynecology. 2021;138(4):633-46. PMID: 34623076. https://dx.doi.org/10.1097/AOG.0000000000004538
- 258. Fifer S, Mathias S, Patrick D, et al. Untreated anxiety among adult primary care patients in a Health Maintenance Organization. Archives of general psychiatry. 1994;51(9):740-50. PMID: CN-00713166.
- 259. Mathias SD, Fifer SK, Mazonson PD, et al. Necessary but not sufficient: the effect of screening and feedback on outcomes of primary care patients with untreated anxiety. Journal of general internal medicine. 1994;9(11):606-15. PMID: 7853069. http://doi.org/10.1007/BF02600303
- 260. Yelin E, Mathias SD, Buesching DP, et al. The impact on unemployment of an intervention to increase recognition of previously untreated anxiety among primary care physicians. Soc Sci Med. 1996;42(7):1069-75. PMID: 8730912. https://doi.org/10.1016/0277-9536(95)00297-9
- 261. Ahn JK, Kim Y, Choi KH. The Psychometric Properties and Clinical Utility of the Korean Version of GAD-7 and GAD-2. Front Psychiatr. 2019;10:127. PMID: 30936840. https://dx.doi.org/10.3389/fpsyt.2019.00127
- 262. Austin MV, Mule V, Hadzi-Pavlovic D, et al. Screening for anxiety disorders in third trimester pregnancy: a comparison of four brief measures. Arch Women Ment Health. 2021;05:05. PMID: 34350480. https://dx.doi.org/10.1007/s00737-021-01166-9
- 263. Gould CE, Segal DL, Yochim BP, et al. Measuring anxiety in late life: a psychometric examination of the geriatric anxiety inventory and geriatric anxiety scale. Journal of Anxiety Disorders. 2014;28(8):804-11. PMID: 25271176. https://dx.doi.org/10.1016/j.janxdis.2014.08.001
- 264. Kujanpaa T, Ylisaukko-Oja T, Jokelainen J, et al. Prevalence of anxiety disorders among Finnish primary care high utilizers and validation of Finnish translation of GAD-7 and GAD-2 screening tools. Scand J Prim Health Care. 2014;32(2):78-83. PMID: 24920316. https://dx.doi.org/10.3109/02813432.2014.920597

- 265. Makulowich AA. Identification of patients with anxiety symptoms in an integrated community care clinic among a predominantly Latino patient population. Dissertation Abstracts International: Section B: The Sciences and Engineering. 2019;80(1-B(E)):No Pagination Specified.
- 266. Matthey S, Valenti B, Souter K, et al. Comparison of four self-report measures and a generic mood question to screen for anxiety during pregnancy in English-speaking women. Journal of affective disorders. 2013;148(2-3):347-51. PMID: 23380518. https://doi.org/10.1016/j.jad.2012.12.022
- 267. Nath S, Ryan EG, Trevillion K, et al. Prevalence and identification of anxiety disorders in pregnancy: the diagnostic accuracy of the two-item Generalised Anxiety Disorder scale (GAD-2). BMJ Open. 2018;8(9):e023766. PMID: 30185582. https://dx.doi.org/10.1136/bmjopen-2018-023766
- 268. Preville M, Boyer R, Grenier S, et al. The epidemiology of psychiatric disorders in Quebec's older adult population. Can J Psychiatry. 2008;53(12):822-32. PMID: 19087480. https://dx.doi.org/10.1177/070674370805301208
- 269. Spitzer RL, Kroenke K, Williams JB. Validation and utility of a self-report version of PRIME-MD: the PHQ primary care study. Primary Care Evaluation of Mental Disorders. Patient Health Questionnaire. Jama. 1999/11/24 ed1999. p. 1737-44. PMID: 10568646. https://dx.doi.org/10.1001/jama.282.18.1737
- 270. Spitzer RL, Kroenke K, Williams JB, et al. A brief measure for assessing generalized anxiety disorder: the GAD-7. Arch Intern Med. 2006;166(10):1092-7. PMID: 16717171. https://doi.org/10.1001/archinte.166.10.1092
- 271. Vasiliadis HM, Chudzinski V, Gontijo-Guerra S, et al. Screening instruments for a population of older adults: The 10-item Kessler Psychological Distress Scale (K10) and the 7-item Generalized Anxiety Disorder Scale (GAD-7). Psychiatry Res. 2015;228(1):89-94. PMID: 25956759. https://dx.doi.org/10.1016/j.psychres.2015.04.019
- 272. Brettschneider C, Gensichen J, Hiller TS, et al. Cost-effectiveness of Practice Team-Supported Exposure Training for Panic Disorder and Agoraphobia in Primary Care: a Cluster-Randomized Trial. Journal of general internal medicine. 2020;35(4):1120-6. PMID: 31965532. https://dx.doi.org/10.1007/s11606-020-05658-9
- 273. Brown LA, Krull JL, Roy-Byrne P, et al. An examination of the bidirectional relationship between functioning and symptom levels in patients with anxiety disorders in the CALM study. Psychol Med. 2015;45(3):647-61. PMID: 25272965. https://dx.doi.org/10.1017/S0033291714002062
- 274. Burger H, Verbeek T, Aris-Meijer JL, et al. Effects of psychological treatment of mental health problems in pregnant women to protect their offspring: randomised controlled trial. Br J Psychiatry. 2020;216(4):182-8. PMID: 31806071. https://dx.doi.org/10.1192/bjp.2019.260
- 275. Corpas J, Moriana JA, Vencesla JF, et al. Effectiveness of brief group transdiagnostic therapy for emotional disorders in primary care: A randomized controlled trial identifying predictors of outcome. Psychother. 2021:1-14. PMID: 34269640. https://dx.doi.org/10.1080/10503307.2021.1952331
- 276. Craske MG, Stein MB, Sullivan G, et al. Disorder-specific impact of coordinated anxiety learning and management treatment for anxiety disorders in primary care. Archives of general psychiatry. 2011;68(4):378-88. PMID: 21464362. https://dx.doi.org/10.1001/archgenpsychiatry.2011.25

- 277. Fletcher J, Lovell K, Bower P, et al. Process and Outcome of a Non-Guided Self-Help Manual for Anxiety and Depression in Primary Care: A Pilot Study. Behav. 2005;33(3):319-31. https://dx.doi.org/10.1017/S1352465805002079
- 278. Gensichen J, Hiller TS, Breitbart J, et al. Panic Disorder in Primary Care. Dtsch. 2019;116(10):159-66. PMID: 30995952. https://dx.doi.org/10.3238/arztebl.2019.0159
- 279. Geramita EM, Herbeck Belnap B, Abebe KZ, et al. The Association Between Increased Levels of Patient Engagement With an Internet Support Group and Improved Mental Health Outcomes at 6-Month Follow-Up: Post-Hoc Analyses From a Randomized Controlled Trial. J Med Internet Res. 2018;20(7):e10402. PMID: 30021711. https://dx.doi.org/10.2196/10402
- 280. Graham AK, Greene CJ, Kwasny MJ, et al. Coached Mobile App Platform for the Treatment of Depression and Anxiety Among Primary Care Patients: A Randomized Clinical Trial. JAMA Psychiatry. 2020;20:20. PMID: 32432695. https://dx.doi.org/10.1001/jamapsychiatry.2020.1011
- 281. Jonassaint CR, Belnap BH, Huang Y, et al. Racial Differences in the Effectiveness of Internet-Delivered Mental Health Care. Journal of general internal medicine. 2020;35(2):490-7. PMID: 31745855. https://dx.doi.org/10.1007/s11606-019-05542-1
- Jonassaint CR, Gibbs P, Belnap BH, et al. Engagement and outcomes for a computerised cognitive-behavioural therapy intervention for anxiety and depression in African Americans. BJPsych open. 2017;3(1):1-5. PMID: 28058109. https://dx.doi.org/10.1192/bjpo.bp.116.003657
- 283. Kendrick T, Simons L, Mynors-Wallis L, et al. A trial of problem-solving by community mental health nurses for anxiety, depression and life difficulties among general practice patients. The CPN-GP study. Health Technol Assess. 2005;9(37):1-104, iii. PMID: 16153354. https://dx.doi.org/10.3310/hta9370
- 284. King M, Sibbald B, Ward E, et al. Randomised controlled trial of non-directive counselling, cognitive-behaviour therapy and usual general practitioner care in the management of depression as well as mixed anxiety and depression in primary care. Health Technol Assess. 2000;4(19):1-83. PMID: 11086269.
- 285. Lam CLK, Fong DYT, Chin WY, et al. Brief problem-solving treatment in primary care (PST-PC) was not more effective than placebo for elderly patients screened positive of psychological problems. Int J Geriatr Psychiatry. 2010;25(10):968. https://dx.doi.org/10.1002/gps.2435
- 286. Lang AJ, Norman GJ, Casmar PV. A randomized trial of a brief mental health intervention for primary care patients. J Consult Clin Psychol. 2006;74(6):1173-9. PMID: 17154746. https://dx.doi.org/10.1037/0022-006x.74.6.1173
- 287. Lenox-Smith AJ, Reynolds A. A double-blind, randomised, placebo controlled study of venlafaxine XL in patients with generalised anxiety disorder in primary care. Br J Gen Pract. 2003;53(495):772-7. PMID: 14601352.
- 288. Lenze EJ, Rollman BL, Shear MK, et al. Escitalopram for older adults with generalized anxiety disorder: a randomized controlled trial. Jama. 2009;301(3):295-303. PMID: 19155456. https://dx.doi.org/10.1001/jama.2008.977
- 289. Linden M, Zubraegel D, Baer T, et al. Efficacy of cognitive behaviour therapy in generalized anxiety disorders. Results of a controlled clinical trial (Berlin CBT-GAD Study). Psychother Psychosom. 2005;74(1):36-42. PMID: 15627855. https://dx.doi.org/10.1159/000082025

- 290. Nordgren LB, Hedman E, Etienne J, et al. Effectiveness and cost-effectiveness of individually tailored Internet-delivered cognitive behavior therapy for anxiety disorders in a primary care population: a randomized controlled trial. Behav Res Ther. 2014;59:1-11. PMID: 24933451. https://dx.doi.org/10.1016/j.brat.2014.05.007
- 291. Proudfoot J, Goldberg D, Mann A, et al. Computerized, interactive, multimedia cognitive-behavioural program for anxiety and depression in general practice. Psychol Med. 2003;33(2):217-27. PMID: 12622301. https://dx.doi.org/10.1017/s0033291702007225
- 292. Proudfoot J, Ryden C, Everitt B, et al. Clinical efficacy of computerised cognitive-behavioural therapy for anxiety and depression in primary care: randomised controlled trial. Br J Psychiatry. 2004;185:46-54. PMID: 15231555. https://dx.doi.org/10.1192/bjp.185.1.46
- 293. Rollman BL, Herbeck Belnap B, Abebe KZ, et al. Effectiveness of Online Collaborative Care for Treating Mood and Anxiety Disorders in Primary Care: A Randomized Clinical Trial. JAMA Psychiatry. 2018;75(1):56-64. PMID: 29117275. https://dx.doi.org/10.1001/jamapsychiatry.2017.3379
- 294. Roy-Byrne P, Craske MG, Sullivan G, et al. Delivery of evidence-based treatment for multiple anxiety disorders in primary care: a randomized controlled trial. JAMA. 2010;303(19):1921-8. PMID: 20483968. https://doi.org/10.1001/jama.2010.608
- 295. Schreuders B, van Marwijk H, Smit J, et al. Primary care patients with mental health problems: outcome of a randomised clinical trial. British Journal of General Practice. 2007;57(544):886-91. PMID: 17976289. http://doi.org/10.3399/096016407782317829
- 296. Seekles W, van Straten A, Beekman A, et al. Effectiveness of guided self-help for depression and anxiety disorders in primary care: a pragmatic randomized controlled trial. Psychiatry Res. 2011;187(1-2):113-20. PMID: 21145112. https://dx.doi.org/10.1016/j.psychres.2010.11.015
- 297. Stanley MA, Wilson NL, Amspoker AB, et al. Lay providers can deliver effective cognitive behavior therapy for older adults with generalized anxiety disorder: a randomized trial. Depress Anxiety. 2014;31(5):391-401. PMID: 24577847. https://dx.doi.org/10.1002/da.22239
- 298. Stanley MA, Wilson NL, Novy DM, et al. Cognitive behavior therapy for generalized anxiety disorder among older adults in primary care: a randomized clinical trial. Jama. 2009;301(14):1460-7. PMID: 19351943. https://dx.doi.org/10.1001/jama.2009.458
- 299. Sundquist J, Lilja Å, Palmér K, et al. Mindfulness group therapy in primary care patients with depression, anxiety and stress and adjustment disorders: randomised controlled trial. Br J Psychiatry. 2015;206(2):128-35. PMID: 25431430. https://dx.doi.org/10.1192/bjp.bp.114.150243
- 300. Sundquist J, Palmer K, Johansson LM, et al. The effect of mindfulness group therapy on a broad range of psychiatric symptoms: A randomised controlled trial in primary health care. Eur Psychiatry. 2017;43:19-27. PMID: 28365464. https://dx.doi.org/10.1016/j.eurpsy.2017.01.328
- 301. Sundquist J, Palmér K, Memon AA, et al. Long-term improvements after mindfulness-based group therapy of depression, anxiety and stress and adjustment disorders: a randomized controlled trial. Early intervention in psychiatry. 2018. PMID: CN-01628896. https://dx.doi.org/10.1111/eip.12715

- 302. Torres-Platas SG, Escobar S, Belliveau C, et al. Mindfulness-Based Cognitive Therapy Intervention for the Treatment of Late-Life Depression and Anxiety Symptoms in Primary Care: A Randomized Controlled Trial. Psychother Psychosom. 2019;88(4):254-6. PMID: 31288245. https://dx.doi.org/10.1159/000501214
- 303. Wolitzky-Taylor K, Brown LA, Roy-Byrne P, et al. The impact of alcohol use severity on anxiety treatment outcomes in a large effectiveness trial in primary care. Journal of Anxiety Disorders. 2015;30:88-93. PMID: 25615523. https://dx.doi.org/10.1016/j.janxdis.2014.12.011
- 304. Vera M, Oben A, Juarbe D, et al. Randomized pilot trial of cognitive-behavioral therapy and acceptance-based behavioral therapy in the treatment of Spanish-speaking Latino primary care patients with generalized anxiety disorder. Journal of Behavioral and Cognitive Therapy. 2021;31(2):91-103. PMID: 35813157. http://dx.doi.org/10.1016/j.jbct.2020.11.007
- 305. Clark DM, Wild J, Warnock-Parkes E, et al. More than doubling the clinical benefit of each hour of therapist time: a randomised controlled trial of internet cognitive therapy for social anxiety disorder. Psychol Med. 2022:1-11. PMID: 35835726. https://dx.doi.org/10.1017/S0033291722002008
- 306. O'Mahen HA, Ramchandani PG, King DX, et al. Adapting and testing a brief intervention to reduce maternal anxiety during pregnancy (ACORN): report of a feasibility randomized controlled trial. BMC Psychiatry. 2022;22(1):129. PMID: 35177019. https://dx.doi.org/10.1186/s12888-022-03737-1
- 307. Suchan V, Peynenburg V, Thiessen D, et al. Transdiagnostic Internet-Delivered Cognitive Behavioral Therapy for Symptoms of Postpartum Anxiety and Depression: Feasibility Randomized Controlled Trial. JMIR Form Res. 2022;6(9):e37216. PMID: 36066958. https://dx.doi.org/10.2196/37216
- 308. Suchan VAM. Examining the acceptability and effectiveness of transdiagnostic, internet-delivered cognitive behaviour therapy for symptoms of postpartum anxiety and depression: A randomized controlled trial. Dissertation Abstracts International: Section B: The Sciences and Engineering. 2022;83(10-B):No Pagination Specified.
- 309. Balasubramaniam M, Joshi P, Alag P, et al. Antidepressants for anxiety disorders in late-life: A systematic review. Ann Clin Psychiatry. 2019;31(4):277-91. PMID: 31369663.
- 310. Bighelli I, Castellazzi M, Cipriani A, et al. Antidepressants versus placebo for panic disorder in adults. Cochrane Database Syst Rev. 2018;4:CD010676. PMID: 29620793. https://dx.doi.org/10.1002/14651858.CD010676.pub2
- 311. Breilmann J, Girlanda F, Guaiana G, et al. Benzodiazepines versus placebo for panic disorder in adults. Cochrane Database Syst Rev. 2019;3:CD010677. PMID: 30921478. https://dx.doi.org/10.1002/14651858.CD010677.pub2
- 312. Chen TR, Huang HC, Hsu JH, et al. Pharmacological and psychological interventions for generalized anxiety disorder in adults: A network meta-analysis. J Psychiatr Res. 2019;118:73-83. PMID: 31494377. https://dx.doi.org/10.1016/j.jpsychires.2019.08.014
- 313. Cuijpers P, Cristea IA, Karyotaki E, et al. How effective are cognitive behavior therapies for major depression and anxiety disorders? A meta-analytic update of the evidence. World psychiatry: official journal of the World Psychiatric Association (WPA). 2016;15(3):245-58. PMID: 27717254. https://dx.doi.org/10.1002/wps.20346

- 314. Cuijpers P, Cristea IA, Weitz E, et al. The effects of cognitive and behavioural therapies for anxiety disorders on depression: a meta-analysis. Psychol Med. 2016;46(16):3451-62. PMID: 27659840. https://dx.doi.org/10.101https://dx.doi.org/7/S0033291716002348
- 315. Gould RL, Coulson MC, Howard RJ. Efficacy of cognitive behavioral therapy for anxiety disorders in older people: a meta-analysis and meta-regression of randomized controlled trials. J Am Geriatr Soc. 2012;60(2):218-29. PMID: 22283717. https://dx.doi.org/10.1111/j.1532-5415.2011.03824.x
- 316. Gupta A, Bhattacharya G, Farheen SA, et al. Systematic review of benzodiazepines for anxiety disorders in late life. Ann Clin Psychiatry. 2020;32(2):114-27. PMID: 32343283.
- 317. Hofmann SG, Wu JQ, Boettcher H. Effect of cognitive-behavioral therapy for anxiety disorders on quality of life: a meta-analysis. J Consult Clin Psychol. 2014;82(3):375-91. PMID: 24447006. https://dx.doi.org/10.1037/a0035491
- 318. Imai H, Tajika A, Chen P, et al. Azapirones versus placebo for panic disorder in adults. Cochrane Database Syst Rev. 2014(9). PMID: CD010828. https://dx.doi.org/10.1002/14651858.CD010828.pub2
- 319. Roest AM, de Jonge P, Williams CD, et al. Reporting Bias in Clinical Trials Investigating the Efficacy of Second-Generation Antidepressants in the Treatment of Anxiety Disorders: A Report of 2 Meta-analyses. JAMA Psychiatry. 2015;72(5):500-10. PMID: 25806940. https://dx.doi.org/10.1001/jamapsychiatry.2015.15
- 320. Slee A, Nazareth I, Bondaronek P, et al. Pharmacological treatments for generalised anxiety disorder: a systematic review and network meta-analysis. Lancet (London, England). 2019;393(10173):768-77. PMID: 30712879. https://doi.org/10.1016/S0140-6736(18)31793-8
- 321. van Dis EAM, van Veen SC, Hagenaars MA, et al. Long-term Outcomes of Cognitive Behavioral Therapy for Anxiety-Related Disorders: A Systematic Review and Meta-analysis. JAMA Psychiatry. 2020;77(3):265-73. PMID: 31758858. https://dx.doi.org/10.1001/jamapsychiatry.2019.3986
- 322. Williams T, Hattingh CJ, Kariuki CM, et al. Pharmacotherapy for social anxiety disorder (SAnD). Cochrane Database Syst Rev. 2017;10:CD001206. PMID: 29048739. https://dx.doi.org/10.1002/14651858.CD001206.pub3
- 323. Maguire PN, Clark GI, Wootton BM. The efficacy of cognitive behavior therapy for the treatment of perinatal anxiety symptoms: A preliminary meta-analysis. Journal of Anxiety Disorders. 2018;60:26-34. PMID: 30388545. https://dx.doi.org/10.1016/j.janxdis.2018.10.002
- 324. Lader M, Scotto JC. A multicentre double-blind comparison of hydroxyzine, buspirone and placebo in patients with generalized anxiety disorder. Psychopharmacology (Berl). 1998;139(4):402-6. PMID: 9809861. https://dx.doi.org/10.1007/s002130050731
- 325. Cato V, Hollandare F, Nordenskjold A, et al. Association between benzodiazepines and suicide risk: a matched case-control study. BMC Psychiatry. 2019;19(1):317. PMID: 31655565. https://dx.doi.org/10.1186/s12888-019-2312-3
- 326. Sheehy O, Zhao JP, Berard A. Association Between Incident Exposure to Benzodiazepines in Early Pregnancy and Risk of Spontaneous Abortion. JAMA Psychiatry. 2019;15:15. PMID: 31090881. https://dx.doi.org/10.1001/jamapsychiatry.2019.0963

- 327. Crawford MJ, Thana L, Methuen C, et al. Impact of screening for risk of suicide: randomised controlled trial. Br J Psychiatry. 2011;198:379-84. PMID: 21525521. http://doi.org/10.1192/bjp.bp.110.083592
- 328. Desjardins I, Cats-Baril W, Maruti S, et al. Suicide Risk Assessment in Hospitals: An Expert System-Based Triage Tool. Journal of Clinical Psychiatry. 2016;77(7):e874-82. PMID: 27314465. https://dx.doi.org/10.4088/JCP.15m09881
- 329. Heisel MJ, Duberstein PR, Lyness JM, et al. Screening for suicide ideation among older primary care patients. Journal of the American Board of Family Medicine: JABFM. 2010;23(2):260-9. PMID: 20207936. http://doi.org/10.3122/jabfm.2010.02.080163
- 330. Olfson M, Weissman MM, Leon AC, et al. Suicidal ideation in primary care. Journal of general internal medicine. 1996;11(8):447-53. PMID: 8872781. http://doi.org/10.1007/BF02599038
- 331. Alexopoulos GS, Reynolds CF, III, Bruce ML, et al. Reducing suicidal ideation and depression in older primary care patients: 24-month outcomes of the PROSPECT study. Am J Psychiatry. 2009;166(8):882-90. PMID: 19528195. http://doi.org/10.1176/appi.ajp.2009.08121779
- 332. Bao Y, Alexopoulos GS, Casalino LP, et al. Collaborative depression care management and disparities in depression treatment and outcomes. Archives of General Psychiatry2011. p. 627-36. PMID: 21646579. https://doi.org/10.1001/archgenpsychiatry.2011.55
- 333. Barnicot K, Savill M, Bhatti N, et al. A pragmatic randomised controlled trial of dialectical behaviour therapy: effects on hospitalisation and post-treatment follow-up. Psychother Psychosom. 2014;83(3):192-3. PMID: 24752222. https://dx.doi.org/10.1159/000357365
- 334. Bogner HR, Joo JH, Hwang S, et al. Does a Depression Management Program Decrease Mortality in Older Adults with Specific Medical Conditions in Primary Care? An Exploratory Analysis. J Am Geriatr Soc. 2016;64(1):126-31. PMID: 26782861. https://dx.doi.org/10.1111/jgs.13711
- 335. Bogner HR, Morales KH, Post EP, et al. Diabetes, depression, and death: a randomized controlled trial of a depression treatment program for older adults based in primary care (PROSPECT). Diabetes Care. 2007;30(12):3005-10. PMID: 17717284. http://doi.org/10.2337/dc07-0974
- 336. Borschmann R, Barrett B, Hellier JM, et al. Joint crisis plans for people with borderline personality disorder: feasibility and outcomes in a randomised controlled trial. Br J Psychiatry. 2013;202(5):357-64. PMID: 23637110. https://dx.doi.org/10.1192/bjp.bp.112.117762
- 337. Bruce ML, Ten Have TR, Reynolds CF, III, et al. Reducing suicidal ideation and depressive symptoms in depressed older primary care patients: a randomized controlled trial. JAMA. 2004;291(9):1081-91. PMID: 14996777. http://doi.org/10.1001/jama.291.9.1081
- 338. Bush NE, Smolenski DJ, Denneson LM, et al. A Virtual Hope Box: Randomized Controlled Trial of a Smartphone App for Emotional Regulation and Coping With Distress. Psychiatr Serv. 2017;68(4):330-6. PMID: 27842473. https://dx.doi.org/10.1176/appi.ps.201600283
- 339. Byers AL, Bruce ML, Raue P. Suicidal ideation in non-depressed elderly primary care patients: The PROSPECT Study. Am J Geriatr Psychiatry. 2009;17:A86.

- 340. Carter GL, Willcox CH, Lewin TJ, et al. Hunter DBT project: randomized controlled trial of dialectical behaviour therapy in women with borderline personality disorder. Aust N Z J Psychiatry. 2010;44(2):162-73. PMID: 20113305. http://doi.org/10.3109/00048670903393621
- 341. Coyne JC, Koppel J, Colenda CC, et al. Interventions for treatment of depression in primary care. JAMA. 2004;291(23):2814-6. PMID: 15199023. https://doi.org/10.1001/jama.291.23.2814-a
- 342. Davidson K, Norrie J, Tyrer P, et al. The effectiveness of cognitive behavior therapy for borderline personality disorder: results from the borderline personality disorder study of cognitive therapy (BOSCOT) trial. J Pers Disord. 2006;20(5):450-65. PMID: 17032158. https://doi.org/10.1521/pedi.2006.20.5.450
- 343. Franklin JC, Fox KR, Franklin CR, et al. A brief mobile app reduces nonsuicidal and suicidal self-injury: Evidence from three randomized controlled trials. J Consult Clin Psychol. 2016;84(6):544-57. PMID: 27018530. https://dx.doi.org/10.1037/ccp0000093
- 344. Gallo JJ, Bogner HR, Morales KH, et al. The effect of a primary care practice-based depression intervention on mortality in older adults: a randomized trial. Ann Intern Med. 2007;146(10):689-98. PMID: 17502629. http://doi.org/10.7326/0003-4819-146-10-200705150-00002
- 345. Goodman M, Banthin D, Blair NJ, et al. A Randomized Trial of Dialectical Behavior Therapy in High-Risk Suicidal Veterans. Journal of Clinical Psychiatry. 2016;77(12):e1591-e600. PMID: 27780335. https://dx.doi.org/10.4088/JCP.15m10235
- 346. Harned MS, Jackson SC, Comtois KA, et al. Dialectical behavior therapy as a precursor to PTSD treatment for suicidal and/or self-injuring women with borderline personality disorder. Journal of Traumatic Stress2010. p. 421-9. PMID: 20648564. https://doi.org/10.1002/jts.20553
- 347. Jobes D, Comtois K, Gutierrez P, et al. A Randomized Controlled Trial of the Collaborative Assessment and Management of Suicidality versus Enhanced Care as Usual With Suicidal Soldiers. Psychiatry (new york). 2017;80(4):339-56. PMID: CN-01466006. https://dx.doi.org/10.1080/00332747.2017.1354607
- 348. Kovac SH, Range LM. Does writing about suicidal thoughts and feelings reduce them? Suicide & life-threatening behavior. 2002;32(4):428-40. PMID: 12501967. http://doi.org/10.1521/suli.32.4.428.22335
- 349. Linehan MM, Comtois KA, Murray AM, et al. Two-year randomized controlled trial and follow-up of dialectical behavior therapy vs therapy by experts for suicidal behaviors and borderline personality disorder. Archives of general psychiatry. 2006;63(7):757-66. PMID: 16818865. http://doi.org/10.1001/archpsyc.63.7.757
- 350. McMain SF, Guimond T, Barnhart R, et al. A randomized trial of brief dialectical behaviour therapy skills training in suicidal patients suffering from borderline disorder. Acta Psychiatr Scand. 2017;135(2):138-48. PMID: 27858962. https://dx.doi.org/10.1111/acps.12664
- 351. Muhlmann C, Madsen T, Hjorthoj C, et al. Effectiveness of an Internet-Based Self-help Therapy Program for Suicidal Ideation With Follow-up at 6 Months: Results of a Randomized Controlled Trial. Journal of Clinical Psychiatry. 2021;82(5):31. PMID: 34464522. https://dx.doi.org/10.4088/JCP.20m13803
- 352. Norrie J, Davidson K, Tata P, et al. Influence of therapist competence and quantity of cognitive behavioural therapy on suicidal behaviour and inpatient hospitalisation in a

- randomised controlled trial in borderline personality disorder: further analyses of treatment effects in the BOSCOT study. Psychol Psychother. 2013;86(3):280-93. PMID: 23420622. https://dx.doi.org/10.1111/papt.12004
- 353. Pigeon WR, Funderburk JS, Cross W, et al. Brief CBT for insomnia delivered in primary care to patients endorsing suicidal ideation: a proof-of-concept randomized clinical trial. Transl Behav Med. 2019;9(6):1169-77. PMID: 31271210. https://dx.doi.org/10.1093/tbm/ibz108
- 354. Pistorello J, Fruzzetti AE, Maclane C, et al. Dialectical behavior therapy (DBT) applied to college students: a randomized clinical trial. J Consult Clin Psychol. 2012;80(6):982-94. PMID: 22730955. https://dx.doi.org/10.1037/a0029096
- 355. Priebe S, Bhatti N, Barnicot K, et al. Effectiveness and cost-effectiveness of dialectical behaviour therapy for self-harming patients with personality disorder: a pragmatic randomised controlled trial. Psychother Psychosom. 2012;81(6):356-65. PMID: 22964561. https://dx.doi.org/10.1159/000338897
- 356. Reynolds SK, Lindenboim N, Comtois KA, et al. Risky assessments: participant suicidality and distress associated with research assessments in a treatment study of suicidal behavior. Suicide Life Threat Behav. 2006;36(1):19-34. PMID: 16676622. http://doi.org/10.1521/suli.2006.36.1.19
- 357. Thombs BD, Ziegelstein RC. Diabetes, depression, and death: a randomized controlled trial of a depression treatment program for older adults based in primary care (PROSPECT): response to Bogner et al. Diabetes Care. 2008;31(6):e54-e. PMID: 18509141. http://doi.org/10.2337/dc08-0446
- 358. van Spijker B, van Straten A, Kerkhof A. Effectiveness of online self-help for suicidal thoughts: results of a randomised controlled trial. PloS one. 2014;9(2):e90118. PMID: 24587233. https://dx.doi.org/10.1371/journal.pone.0090118
- 359. Van Orden KA, Arean PA, Conwell Y. A Pilot Randomized Trial of Engage Psychotherapy to Increase Social Connection and Reduce Suicide Risk in Later Life. Am J Geriatr Psychiatry. 2021;29(8):789-800. PMID: 33952416. https://dx.doi.org/10.1016/j.jagp.2021.03.009
- 360. Ward-Ciesielski EF. An open pilot feasibility study of a brief dialectical behavior therapy skills-based intervention for suicidal individuals. Suicide & life-threatening behavior. 2013;43(3):324-35. PMID: 23409778. https://dx.doi.org/10.1111/sltb.12019
- 361. Ward-Ciesielski EF, Tidik JA, Edwards AJ, et al. Comparing brief interventions for suicidal individuals not engaged in treatment: A randomized clinical trial. Journal of affective disorders. 2017;222:153-61. PMID: 28709022. https://dx.doi.org/10.1016/j.jad.2017.07.011
- 362. Katz IR, Rogers MP, Lew R, et al. Lithium Treatment in the Prevention of Repeat Suicide-Related Outcomes in Veterans With Major Depression or Bipolar Disorder: A Randomized Clinical Trial. JAMA Psychiatry. 2022;79(1):24-32. PMID: 34787653. https://dx.doi.org/10.1001/jamapsychiatry.2021.3170
- 363. Pistorello J, Jobes DA, Gallop R, et al. A Randomized Controlled Trial of the Collaborative Assessment and Management of Suicidality (CAMS) Versus Treatment as Usual (TAU) for Suicidal College Students. Arch. 2021;25(4):765-89. PMID: 32275480. https://dx.doi.org/10.1080/13811118.2020.1749742
- 364. Riblet NB, Kenneally L, Stevens S, et al. A virtual, pilot randomized trial of a brief intervention to prevent suicide in an integrated healthcare setting. General hospital

- psychiatry. 2022;75:68-74. PMID: 35202942. https://dx.doi.org/10.1016/j.genhosppsych.2022.02.002
- 365. Simon GE, Shortreed SM, Rossom RC, et al. Effect of Offering Care Management or Online Dialectical Behavior Therapy Skills Training vs Usual Care on Self-harm Among Adult Outpatients With Suicidal Ideation: A Randomized Clinical Trial. JAMA. 2022;327(7):630-8. PMID: 35166800. https://dx.doi.org/10.1001/jama.2022.0423
- 366. Torok M, Han J, McGillivray L, et al. The effect of a therapeutic smartphone application on suicidal ideation in young adults: Findings from a randomized controlled trial in Australia. PLoS Med. 2022;19(5):e1003978. PMID: 35639672. https://dx.doi.org/10.1371/journal.pmed.1003978
- 367. Hewitt C, Gilbody S, Brealey S, et al. Methods to identify postnatal depression in primary care: an integrated evidence synthesis and value of information analysis. Health Technol Assess. 2009;13(36):1-145, 7-230. PMID: 19624978. https://dx.doi.org/10.3310/hta13360
- 368. Rhee TG, Wilkinson ST, Steffens DC, et al. Prevalence of Treatment for Depression Among US Adults Who Screen Positive for Depression, 2007-2016. JAMA Psychiatry. 2020;77(11):1193-5. https://dx.doi.org/10.1001/jamapsychiatry.2020.1818
- 369. Administration SAaMHS. Key Substance Use And Mental Health Indicators In The United States: Results From The 2015 National Survey On Drug Use And Health. Rockville, MD: Center for Behavioral Health Statistics and Quality, Substance Abuse and Mental Health Services Administration; 2017.
- 370. Canadian Task Force on Preventive Health Care. Summary of recommendations for clinicians and policy-makers. https://canadiantaskforce.ca/guidelines/published-guidelines/depression/. Accessed: 3/18/2022.
- 371. Cohen J. A power primer. Psychol Bull. 1992;112(1):155-9. PMID: 19565683. https://dx.doi.org/10.1037//0033-2909.112.1.155
- 372. Cuijpers P, Karyotaki E, Ciharova M, et al. The effects of psychotherapies for depression on response, remission, reliable change, and deterioration: A meta-analysis. Acta Psychiatr Scand2021. p. 288-99. PMID: 34107050. http://doi.org/10.1111/acps.13335
- 373. Zimmerman M, McGlinchey JB, Posternak MA, et al. How should remission from depression be defined? The depressed patient's perspective. Am J Psychiatry. 2006;163(1):148-50. PMID: 16390903. https://dx.doi.org/10.1176/appi.ajp.163.1.148
- 374. Zimmerman M, Martinez JA, Attiullah N, et al. Why do some depressed outpatients who are in remission according to the Hamilton Depression Rating Scale not consider themselves to be in remission? The Journal of clinical psychiatry. 2012;73(6):790-5. PMID: 22569085. https://dx.doi.org/10.4088/JCP.11m07203
- 375. Zimmerman M, Martinez JH, Attiullah N, et al. A new type of scale for determining remission from depression: the Remission from Depression Questionnaire. J Psychiatr Res. 2013;47(1):78-82. PMID: 23102820. https://dx.doi.org/10.1016/j.jpsychires.2012.09.006
- 376. Barkham M, Moller NP, Pybis J. How should we evaluate research on counselling and the treatment of depression? A case study on how the National Institute for Health and Care Excellence's draft 2018 guideline for depression considered what counts as best evidence. Counselling & Psychotherapy Research. 2017;17(4):253-68. http://dx.doi.org/10.1002/capr.12141

- 377. Glue P, Donovan MR, Kolluri S, et al. Meta-analysis of relapse prevention antidepressant trials in depressive disorders. Aust N Z J Psychiatry. 2010;44(8):697-705. PMID: 20636190. https://dx.doi.org/10.3109/00048671003705441
- 378. Furukawa TA, Shinohara K, Sahker E, et al. Initial treatment choices to achieve sustained response in major depression: a systematic review and network meta-analysis. World psychiatry: official journal of the World Psychiatric Association (WPA). 2021;20(3):387-96. PMID: 34505365. http://doi.org/10.1002/wps.20906
- 379. Dingfelder S.F. Stigma: Alive and well. Monitor on Psycology. 2009;40(6).
- 380. Henderson C, Evans-Lacko S, Thornicroft G. Mental illness stigma, help seeking, and public health programs. Am J Public Health. 2013;103(5):777-80. PMID: 23488489. https://dx.doi.org/10.2105/ajph.2012.301056
- 381. Kluemper A, Heath L, Loeb D, et al. Depression-related stigma among primary care providers. Ment Health Clin. 2021;11(3):175-80. PMID: 34026392. https://dx.doi.org/10.9740/mhc.2021.05.175
- 382. Thornicroft G, Mehta N, Clement S, et al. Evidence for effective interventions to reduce mental-health-related stigma and discrimination. Lancet (London, England). 2016;387(10023):1123-32. PMID: 26410341. https://dx.doi.org/10.1016/s0140-6736(15)00298-6
- 383. Stone M, Laughren T, Jones ML, et al. Risk of suicidality in clinical trials of antidepressants in adults: analysis of proprietary data submitted to US Food and Drug Administration. BMJ (Clinical research ed). 2009;339:b2880. PMID: 19671933. https://dx.doi.org/10.1136/bmj.b2880
- 384. Food and Drug Administration. Revisions to Product Labeling. https://www.fda.gov/media/77404/download. Accessed: 08/31/2021.
- 385. Lemay KR, Tulloch HE, Pipe AL, et al. Establishing the Minimal Clinically Important Difference for the Hospital Anxiety and Depression Scale in Patients With Cardiovascular Disease. J Mol Signal. 2019;39(6):E6-E11. PMID: 30489438. https://dx.doi.org/10.1097/HCR.000000000000000379
- 386. Cosco TD, Lachance CC, Blodgett JM, et al. Latent structure of the Centre for Epidemiologic Studies Depression Scale (CES-D) in older adult populations: a systematic review. Aging Ment Health. 2020;24(5):700-4. PMID: 30661386. https://dx.doi.org/10.1080/13607863.2019.1566434
- 387. Coyne JC, van Sonderen E. The Hospital Anxiety and Depression Scale (HADS) is dead, but like Elvis, there will still be citings. Journal of psychosomatic research. 2012;73(1):77-8. https://doi.org/10.1016/j.jpsychores.2012.04.002
- 388. Casarella J. Understanding Generalized Anxiety Disorder -- Diagnosis and Treatment. https://www.webmd.com/anxiety-panic/guide/understanding-anxiety-treatment. Accessed: 8/31/2021.
- 389. Dodds TJ. Prescribed Benzodiazepines and Suicide Risk: A Review of the Literature. Prim Care Companion CNS Disord. 2017;19(2):02. PMID: 28257172. https://dx.doi.org/10.4088/PCC.16r02037
- 390. U.S. Food and Drug Administration. FDA requiring Boxed Warning updated to improve safe use of benzodiazepine drug class: Includes potential for abuse, addiction, and other serious risks. https://www.fda.gov/drugs/drug-safety-and-availability/fda-requiring-boxed-warning-updated-improve-safe-use-benzodiazepine-drug-class. Accessed: 08/31/2021.

- 391. U.S. Food and Drug Administration. FDA Drug Safety Communication: FDA warns about serious risks and death when combining opioid pain or cough medicines with benzodiazepines; requires its strongest warning. https://www.fda.gov/drugs/drug-safety-communication-fda-warns-about-serious-risks-and-death-when-combining-opioid-pain-or. Accessed: 08/31/2021.
- 392. Liu S, O'Donnell J, Gladden RM, et al. Trends in Nonfatal and Fatal Overdoses Involving Benzodiazepines 38 States and the District of Columbia, 2019-2020. MMWR Morb Mortal Wkly Rep. 2021;70(34):1136-41. PMID: 34437522. https://dx.doi.org/10.15585/mmwr.mm7034a2
- 393. Longo L, Johnson B. Addiction: Part I. Benzodiazepines—Side Effects, Abuse Risk and Alternatives. Am Fam Physician 2000. p. 2121-8. PMID: 10779253.
- 394. Crowe SF, Stranks EK. The residual medium and long-term cognitive effects of benzodiazepine use: An updated meta-analysis. Arch Clin Neuropsychol. 2018;33(7):901-11. http://dx.doi.org/10.1093/arclin/acx120
- 395. Cukrowicz K, Smith P, Poindexter E. The effect of participating in suicide research: does participating in a research protocol on suicide and psychiatric symptoms increase suicide ideation and attempts? Suicide & life-threatening behavior. 2010;40(6):535-43. PMID: 21198322. https://dx.doi.org/10.1521/suli.2010.40.6.535
- 396. Lang M, Uttaro T, Caine E, et al. Implementing routine suicide risk screening for psychiatric outpatients with serious mental disorders: II. Quantitative results. Arch Suicide Res. 2009;13(2):169-77. PMID: 19363753. https://dx.doi.org/10.1080/13811110902835106
- 397. Law MK, Furr RM, Arnold EM, et al. Does assessing suicidality frequently and repeatedly cause harm? A randomized control study. Psychol Assess. 2015;27(4):1171-81. https://dx.doi.org/10.1037/pas0000118
- 398. Department of Veterans Affairs, Department of Defense. VA/DoD Clinical Practice Guideline for the Assessment and Management of Patients at Risk for Suicide. Version 2.0-2019. Washington, DC: Department of Veterans Affairs, Department of Defense; 2019.
- 399. Chickasaw Nation Departments of Health and Family Services. Zero Suicide. https://zerosuicide.edc.org/evidence/outcome-story/chickasaw-nation-departments-health-and-family-services. Accessed: 08/31/2021.
- 400. Richards JE, Hohl SD, Whiteside U, et al. If You Listen, I Will Talk: the Experience of Being Asked About Suicidality During Routine Primary Care. Journal of general internal medicine. 2019;34(10):2075-82. PMID: 31346911. https://dx.doi.org/10.1007/s11606-019-05136-x
- 401. Andrews M. Despite Law, Health Plans Refuse Medical Claims Related To Suicide. Shots-Health News [serial on the Internet]. 2014 [cited Writing: Available from: https://www.npr.org/sections/health-shots/2014/02/18/279014945/despite-law-health-plans-refuse-medical-claims-related-to-suicide.
- 402. Koons C, Tozzi J. As Suicides Rise, Insurers Find Ways to Deny Mental Health Coverage: Red tape and a lack of in-network providers frustrate those seeking treatment. Bloomberg Businessweek. 2019 10/21/2021 (col. Writing).
- 403. Lee R. Does life insurance cover death by suicide? https://www.businessinsider.com/personal-finance/does-life-insurance-cover-suicide. Accessed: Jan 7, 2023.

- 404. National Alliance on Mental Illness. Factsheet: Suicide and Life Insurance. St. Paul, MN: National Alliance on Mental Illness: Minnesota; 2021. PMID.
- 405. Simpson S, Berman L, Stefan S. Legal and Liability Issues in Suicide Care. In: Moderator: Julie Goldstein Grumet PhD, Director of Prevention and Practice, Suicide Prevention Resource Center, editors. ZeroSuicide in Health and Behavioral Health Care; 2015.
- 406. Ribeiro JD, Franklin JC, Fox KR, et al. Self-injurious thoughts and behaviors as risk factors for future suicide ideation, attempts, and death: a meta-analysis of longitudinal studies. Psychol Med. 2016;46(2):225-36. PMID: 26370729. https://dx.doi.org/10.1017/s0033291715001804
- 407. Rossom RC, Coleman KJ, Ahmedani BK, et al. Suicidal ideation reported on the PHQ9 and risk of suicidal behavior across age groups. Journal of affective disorders. 2017;215:77-84. http://dx.doi.org/10.1016/j.jad.2017.03.037
- 408. Simon GE, Rutter CM, Peterson D, et al. Does response on the PHQ-9 Depression Questionnaire predict subsequent suicide attempt or suicide death? Psychiatric Services. 2013;64(12):1195-202. PMID: 24036589. https://dx.doi.org/10.1176/appi.ps.201200587
- 409. Hubers AAM, Moaddine S, Peersmann SHM, et al. Suicidal ideation and subsequent completed suicide in both psychiatric and non-psychiatric populations: a meta-analysis. Epidemiol Psychiatr Sci. 2018;27(2):186-98. PMID: 27989254. https://dx.doi.org/10.1017/s2045796016001049
- 410. Louzon SA, Bossarte R, McCarthy JF, et al. Does Suicidal Ideation as Measured by the PHQ-9 Predict Suicide Among VA Patients? Psychiatr Serv. 2016;67(5):517-22. PMID: 26766757. https://dx.doi.org/10.1176/appi.ps.201500149
- 411. Belsher BE, Smolenski DJ, Pruitt LD, et al. Prediction Models for Suicide Attempts and Deaths: A Systematic Review and Simulation. JAMA Psychiatry. 2019;76(6):642-51. PMID: 30865249. https://dx.doi.org/10.1001/jamapsychiatry.2019.0174
- 412. Simon GE, Johnson E, Lawrence JM, et al. Predicting Suicide Attempts and Suicide Deaths Following Outpatient Visits Using Electronic Health Records. Am J Psychiatry. 2018;175(10):951-60. PMID: 29792051. https://dx.doi.org/10.1176/appi.ajp.2018.17101167
- 413. Large M, Kaneson M, Myles N, et al. Meta-Analysis of Longitudinal Cohort Studies of Suicide Risk Assessment among Psychiatric Patients: Heterogeneity in Results and Lack of Improvement over Time. PloS one. 2016;11(6):e0156322. PMID: 27285387. https://dx.doi.org/10.1371/journal.pone.0156322
- 414. Coley RY, Johnson E, Simon GE, et al. Racial/Ethnic Disparities in the Performance of Prediction Models for Death by Suicide After Mental Health Visits. JAMA Psychiatry. 2021;78(7):726-34. PMID: 33909019. https://dx.doi.org/10.1001/jamapsychiatry.2021.0493
- 415. National Collaborating Centre for Mental Health (UK). Self-Harm: Longer-Term Management. Leicester (UK): 2012.
- 416. National Action Alliance for Suicide Prevention: Research Prioritization Task Force. A prioritized research agenda for suicide prevention: An action plan to save lives. Rockville, MD: National Institute of Mental Health and the Research Prioritization Task Force; 2014.

- 417. Brodsky BS, Spruch-Feiner A, Stanley B. The Zero Suicide Model: Applying Evidence-Based Suicide Prevention Practices to Clinical Care. Front Psychiatry. 2018;9:33. PMID: 29527178. https://dx.doi.org/10.3389/fpsyt.2018.00033
- 418. Sall J, Brenner L, Millikan Bell AM, et al. Assessment and Management of Patients at Risk for Suicide: Synopsis of the 2019 U.S. Department of Veterans Affairs and U.S. Department of Defense Clinical Practice Guidelines. Ann Intern Med. 2019;171(5):343-53. PMID: 31450237. https://dx.doi.org/10.7326/m19-0687
- 419. D'Anci KE, Uhl S, Giradi G, et al. Treatments for the Prevention and Management of Suicide: A Systematic Review. Annals of Internal Medicine. 2019;171(5):334-42. PMID: 31450239. https://dx.doi.org/10.7326/M19-0869
- 420. Calati R, Courtet P. Is psychotherapy effective for reducing suicide attempt and non-suicidal self-injury rates? Meta-analysis and meta-regression of literature data. J Psychiatr Res. 2016;79:8-20. PMID: 27128172. https://dx.doi.org/10.1016/j.jpsychires.2016.04.003
- 421. Meerwijk EL, Parekh A, Oquendo MA, et al. Direct versus indirect psychosocial and behavioural interventions to prevent suicide and suicide attempts: a systematic review and meta-analysis. Lancet Psychiatry. 2016;3(6):544-54. PMID: 27017086. https://dx.doi.org/10.1016/S2215-0366(16)00064-X
- 422. Xiong J, Lipsitz O, Chen-Li D, et al. The acute antisuicidal effects of single-dose intravenous ketamine and intranasal esketamine in individuals with major depression and bipolar disorders: A systematic review and meta-analysis. J Psychiatr Res. 2021;134:57-68. PMID: 33360864. https://doi.org/10.1016/j.jpsychires.2020.12.038
- 423. Ceban F, Rosenblat JD, Kratiuk K, et al. Prevention and Management of Common Adverse Effects of Ketamine and Esketamine in Patients with Mood Disorders. CNS Drugs. 2021;35(9):925-34. PMID: 34363603. https://doi.org/10.1007/s40263-021-00846-5
- 424. Gordon JA, Avenevoli S, Pearson JL. Suicide Prevention Research Priorities in Health Care. JAMA Psychiatry. 2020;77(9):885-6. PMID: 32432690. https://dx.doi.org/10.1001/jamapsychiatry.2020.1042
- 425. Education Development Center, The Suicide Prevention Resource Center, The National Action Alliance for Suicide Prevention. Zero Suicide. https://zerosuicide.edc.org/. Accessed: 08/31/2021.
- 426. Layman DM, Kammer J, Leckman-Westin E, et al. The Relationship Between Suicidal Behaviors and Zero Suicide Organizational Best Practices in Outpatient Mental Health Clinics. Psychiatr Serv. 2021:appips202000525. PMID: 33730886. https://dx.doi.org/10.1176/appi.ps.202000525
- 427. Ahmedani B, Simon G, Boggs J, et al. An Evaluation of the National Zero Suicide Model Across Learning Healthcare Systems. NIMH; 2017. PMID.
- 428. Stockdale SE, Lagomasino IT, Siddique J, et al. Racial and ethnic disparities in detection and treatment of depression and anxiety among psychiatric and primary health care visits, 1995-2005. Med Care. 2008;46(7):668-77. PMID: 18580385 https://dx.doi.org/10.1097/MLR.0b013e3181789496
- 429. Hines AL, Cooper LA, Shi L. Racial and ethnic differences in mental healthcare utilization consistent with potentially effective care: The role of patient preferences. General hospital psychiatry. 2017;46:14-9. PMID: 28622809. https://dx.doi.org/10.1016/j.genhosppsych.2017.02.002

- 430. Coleman KJ, Stewart C, Waitzfelder BE, et al. Racial-Ethnic Differences in Psychiatric Diagnoses and Treatment Across 11 Health Care Systems in the Mental Health Research Network. Psychiatr Serv. 2016;67(7):749-57. PMID: 27079987. https://dx.doi.org/10.1176/appi.ps.201500217
- 431. Substance Abuse and Mental Health Services Administration. Racial/Ethnic Differences in Mental Health Service Use among Adults. Rockville, MD: 2015.
- 432. McIntosh K, Moss E, Nunn R, et al. Examining the Black-white wealth gap. Up Front [serial on the Internet]. 2020 [cited Writing: Available from: https://www.brookings.edu/blog/up-front/2020/02/27/examining-the-black-white-wealth-gap/.
- 433. Garcia ME HL, Neuhaus J, Feldman M, Livaudais-Toman J, Karliner LS,. Equitability of Depression Screening After Implementation of General Adult Screening in Primary Care. JAMA Netw Open. 2022;5(8):e2227658. PMID: 35980633. https://dx.doi.org/10.1001/jamanetworkopen.2022.27658
- 434. Patel JS, Oh Y, Rand KL, et al. Measurement invariance of the patient health questionnaire-9 (PHQ-9) depression screener in U.S. adults across sex, race/ethnicity, and education level: NHANES 2005-2016. Depress Anxiety. 2019;36(9):813-23. PMID: 31356710. https://dx.doi.org/10.1002/da.22940
- 435. Harry ML, Waring SC. The measurement invariance of the Patient Health Questionnaire-9 for American Indian adults. Journal of affective disorders. 2019;254:59-68. PMID: 31108281. https://dx.doi.org/10.1016/j.jad.2019.05.017
- 436. Di Florio A, Putnam K, Altemus M, et al. The impact of education, country, race and ethnicity on the self-report of postpartum depression using the Edinburgh Postnatal Depression Scale. Psychol Med. 2017;47(5):787-99. http://dx.doi.org/10.1017/S0033291716002087
- 437. Kim G, Decoster J, Huang CH, et al. Race/ethnicity and the factor structure of the Center for Epidemiologic Studies Depression Scale: a meta-analysis. Cultur Divers Ethnic Minor Psychol. 2011;17(4):381-96. PMID: 21988578. https://dx.doi.org/10.1037/a0025434
- 438. Moazen-Zadeh E, Assari S. Depressive Symptoms Predict Major Depressive Disorder after 15 Years among Whites but Not Blacks. Front Public Health. 2016;4:13. PMID: 26925396. https://dx.doi.org/10.3389/fpubh.2016.00013
- 439. Platform; WHOICTR. Stepped care to support trauma recovery: a feasibility study2019 [cited KQ Search_Diag Acc Cochrane NCT]: Available from: https://www.cochranelibrary.com/central/doi/10.1002/central/CN-02064817/full.
- 440. Menear M, Dugas M, Careau E, et al. Strategies for engaging patients and families in collaborative care programs for depression and anxiety disorders: A systematic review. Journal of affective disorders. 2020;263:528-39. PMID: 31744737. https://dx.doi.org/10.1016/j.jad.2019.11.008
- 441. Jackson-Triche ME, Unützer J, Wells KB. Achieving Mental Health Equity: Collaborative Care. Psychiatr Clin North Am. 2020;43(3):501-10. PMID: 32773077. https://dx.doi.org/10.1016/j.psc.2020.05.008
- 442. Moise N, Wainberg M, Shah RN. Primary care and mental health: Where do we go from here? World J Psychiatry. 2021;11(7):271-6. PMID: 34327121. https://dx.doi.org/10.5498/wjp.v11.i7.271

- 443. Gilbody S, Whitty P, Grimshaw J, et al. Educational and organizational interventions to improve the management of depression in primary care: a systematic review. Jama. 2003;289(23):3145-51. PMID: 12813120. https://dx.doi.org/10.1001/jama.289.23.3145
- 444. Moise N, Falzon L, Obi M, et al. Interventions to Increase Depression Treatment Initiation in Primary Care Patients: a Systematic Review. Journal of general internal medicine. 2018;33(11):1978-89. PMID: 30109586. https://dx.doi.org/10.1007/s11606-018-4554-z
- 445. Gilbody S, Bower P, Fletcher J, et al. Collaborative care for depression: a cumulative meta-analysis and review of longer-term outcomes. Arch Intern Med. 2006;166(21):2314-21. PMID: 17130383. https://dx.doi.org/10.1001/archinte.166.21.2314
- 446. Carron T, Rawlinson C, Arditi C, et al. An Overview of Reviews on Interprofessional Collaboration in Primary Care: Effectiveness. Int J Integr Care. 2021;21(2):31. PMID: 34220395. https://dx.doi.org/10.5334/ijic.5588
- 447. Archer J, Bower P, Gilbody S, et al. Collaborative care for depression and anxiety problems. Cochrane Database Syst Rev. 2012;10:CD006525. PMID: 23076925. https://dx.doi.org/10.1002/14651858.CD006525.pub2
- 448. Grigoroglou C, van der Feltz-Cornelis C, Hodkinson A, et al. Effectiveness of collaborative care in reducing suicidal ideation: An individual participant data meta-analysis. General hospital psychiatry. 2021;71:27-35. PMID: 33915444. https://dx.doi.org/10.1016/j.genhosppsych.2021.04.004
- 449. Lee-Tauler SY, Eun J, Corbett D, et al. A Systematic Review of Interventions to Improve Initiation of Mental Health Care Among Racial-Ethnic Minority Groups. Psychiatr Serv. 2018;69(6):628-47. PMID: 29716446. https://dx.doi.org/10.1176/appi.ps.201700382
- 450. Garcia ME, Ochoa-Frongia L, Moise N, et al. Collaborative Care for Depression among Patients with Limited English Proficiency: a Systematic Review. Journal of general internal medicine. 2018;33(3):347-57. PMID: 29256085. https://dx.doi.org/10.1007/s11606-017-4242-4
- 451. Hu J, Wu T, Damodaran S, et al. The Effectiveness of Collaborative Care on Depression Outcomes for Racial/Ethnic Minority Populations in Primary Care: A Systematic Review. Psychosomatics. 2020;61(6):632-44. PMID: 32381258. https://dx.doi.org/10.1016/j.psym.2020.03.007
- 452. Lagomasino IT, Dwight-Johnson M, Green JM, et al. Effectiveness of Collaborative Care for Depression in Public-Sector Primary Care Clinics Serving Latinos. Psychiatric Services. 2017;68(4):353-9. PMID: 27842470. https://dx.doi.org/10.1176/appi.ps.201600187
- Whitfield J, Lepoire E, Stanczyk B, et al. Remote Collaborative Care with Off-Site Behavioral Health Care Managers: A Systematic Review of Clinical Trials. J Acad Consult Liaison Psychiatry. 2021. PMID: 34389509. https://dx.doi.org/10.1016/j.jaclp.2021.07.012
- 454. Peters L, Peters A, Andreopoulos E, et al. Comparison of DASS-21, PHQ-8, and GAD-7 in a virtual behavioral health care setting. Heliyon. 2021;7(3):e06473. PMID: 33817367. https://dx.doi.org/10.1016/j.heliyon.2021.e06473

- 455. Substance Abuse and Mental Health Services Administration. National Survey on Drug Use and Health, 2019. Rockville, MD: Center for Behavioral Health Statistics and Quality; 2020.
- 456. Harvard Medical School. National Comorbidity Survey (NCS). https://www.hcp.med.harvard.edu/ncs/index.php. Accessed.
- 457. Kroenke K, Spitzer RL, Williams JB. The PHQ-9: validity of a brief depression severity measure. Journal of general internal medicine. 2001;16(9):606-13. PMID: 11556941. https://doi.org/10.1046/j.1525-1497.2001.016009606.x
- 458. Kroenke K, Spitzer RL, Williams JB. The Patient Health Questionnaire-2: validity of a two-item depression screener. Med Care. 2003;41(11):1284-92. PMID: 14583691. https://doi.org/10.1097/01.MLR.0000093487.78664.3C
- 459. Radloff L. The CES-D scale: A self report depression scale for research in the general population. Applied Psychological Measurements. 1977;1:385-401. https://doi.org/10.1177/014662167700100306
- 460. Lewinsohn P, Seeley J, Roberts R, et al. Center for Epidemiological Studies-Depression Scale (CES-D) as a screening instrumetn for depression among community-residing older adults. Psychology and Aging. 1997;12:277-87. PMID: 9189988. https://doi.org/10.1037//0882-7974.12.2.277
- 461. Cox JL, Holden JM, Sagovsky R. Detection of postnatal depression. Development of the 10-item Edinburgh Postnatal Depression Scale. Br J Psychiatry. 1987;150:782-6. PMID: 3651732. https://doi.org/10.1192/bjp.150.6.782
- 462. Sheikh J, Yesavage J. Geriatric Depression Scale (GDS): Recent evidence and development of a shorter version. Clinical Gerontologist. 1986;5:165. https://doi.org/10.1300/J018v05n01_09
- 463. Matthey S. Using the Edinburgh Postnatal Depression Scale to screen for anxiety disorders. Depress Anxiety. 2008;25:926-31. PMID: 18041072. https://doi.org/10.1002/da.20415
- 464. Segal DL, June A, Payne M, et al. Development and initial validation of a self-report assessment tool for anxiety among older adults: the Geriatric Anxiety Scale. J Anxiety Disord. 2010;24(7):709-14. PMID: 20558032. https://doi.org/https://doi.org/10.1016/j.janxdis.2010.05.002
- 465. Pachana NA, Byrne GJ, Siddle H, et al. Development and validation of the Geriatric Anxiety Inventory. Int Psychogeriatr. 2007;19(1):103-14. PMID: 16805925. https://doi.org/10.1017/S1041610206003504
- 466. Byrne GJ, Pachana NA. Development and validation of a short form of the Geriatric Anxiety Inventory--the GAI-SF. Int Psychogeriatr. 2011;23(1):125-31. PMID: 20561386. https://doi.org/10.1017/S1041610210001237
- 467. Kroenke K, Baye F, Lourens SG. Comparative validity and responsiveness of PHQ-ADS and other composite anxiety-depression measures. Journal of affective disorders. 2019;246:437-43. PMID: 30599366. https://doi.org/10.1016/j.jad.2018.12.098
- 468. The Columbia Lighthouse Project, Center for Suicide Risk Assessment. The Columbia Suicide Severity Rating Scale (C-SSRS). http://cssrs.columbia.edu/the-columbia-scale-c-ssrs/evidence/. Accessed: Mar 3, 2020.
- 469. Patterson WM, Dohn HH, Bird J, et al. Evaluation of suicidal patients: the SAD PERSONS scale. Psychosomatics. 1983;24(4):343-5, 8-9. PMID: 6867245. https://doi.org/10.1016/S0033-3182(83)73213-5

- 470. Cooper J, Kapur N, Dunning J, et al. A clinical tool for assessing risk after self-harm. Ann Emerg Med. 2006;48(4):459-66. PMID: 16997684. https://doi.org/10.1016/j.annemergmed.2006.07.944
- 471. Steeg S, Kapur N, Webb R, et al. The development of a population-level clinical screening tool for self-harm repetition and suicide: the ReACT Self-Harm Rule. Psychol Med. 2012;42(11):2383-94. PMID: 22394511. https://doi.org/10.1017/S0033291712000347
- 472. Beck A, Steer R. BHS, Beck hopelessness scale: manual. New York, NY: Psychological Corp.; Harcourt Brace Jovanovich; 1988.
- 473. Jacobs D. Suicide Assessment Five-step Evaluation and Triage. Screenign for Mental Health, Inc in collaboration with the Suicide Prevention Resource Center: 2007.
- 474. McCarron RM, Vanderlip ER, Rado J. Depression. Annals of Internal Medicine. 2016;165(7):ITC49-ITC64. https://doi.org/10.7326/aitc201610040
- 475. American College of Obstetricians and Gynecologists. Guidelines for Women's Health Care. 4 ed2014.
- 476. American Psychiatric Association. Position Statement on Screening and Treatment of Mood and Anxiety Disorders During Pregnancy and Postpartum. APA Official Actions 2018. PMID.
- 477. Association of Women's Health OaNNPS. Mood and Anxiety Disorders in Pregnant and Postpartum Women. Journal of Obstetrics, Gynecologic & Neonatal Nursing. 2015;44(5):687-9. https://doi.org/10.1111/1552-6909.12734
- 478. National Institute for Health and Care Excellence. Clinical Guideline [90]: Depression in adults: recognition and management. London: National Institute for Health and Care Excellence; 2009.
- 479. UK National Screening Committee. UK NSC Recommendations. https://view-health-screening-recommendations.service.gov.uk/. Accessed: 3/18/2022.
- 480. Tompkins EL, O'Malley PG. Women's Preventive Services Initiative recommends screening women for anxiety. Annals of Internal Medicine. 2020;173(10):JC50. PMID: 33197351. https://doi.org/10.7326/ACPJ202011170-050
- 481. Michigan Quality Improvement Consortium. Michigan Quality Improvement Consortium Guideline: Routine Preventive Services for Children and Adolescents (Ages 2-21). Detroit, MI: Michigan Quality Improvement Consortium; 2019.

Figure 1. Analytic Framework

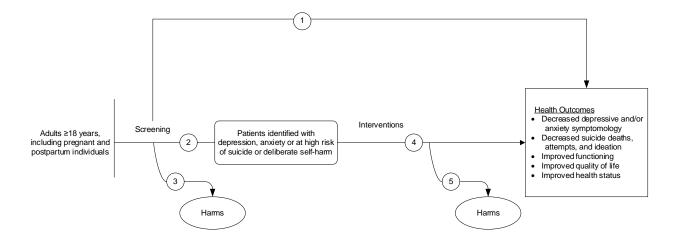
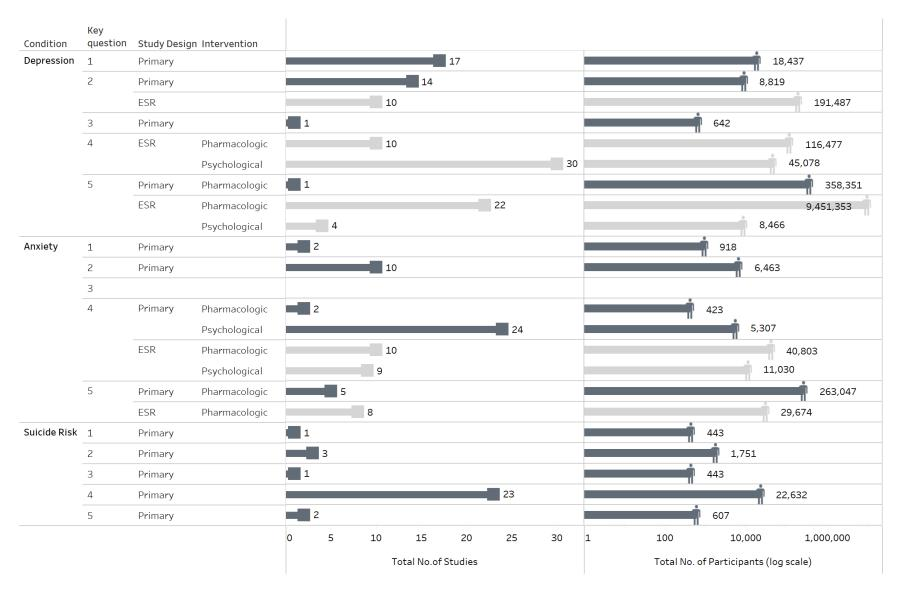


Figure 2. Overview of Included Studies



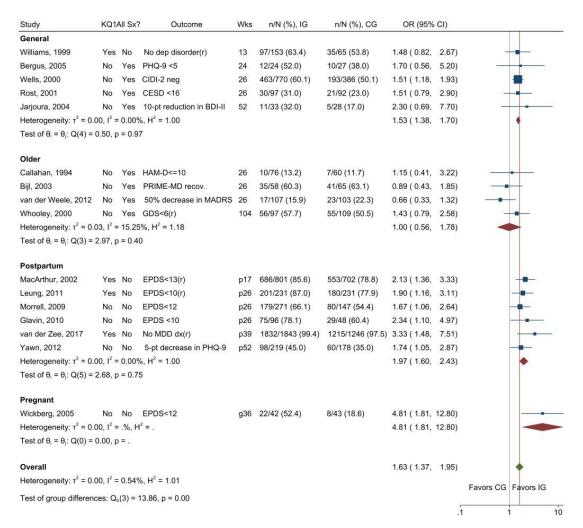
NOTE: Studies may be counted under multiple Key Questions and/or conditions. **Abbreviations:** ESR = existing systematic review; no. = number.

Figure 3. Key Study Design Features Among Depression Screening Studies (KQ1)



Abbreviations: CG = control group; KQ = key question.

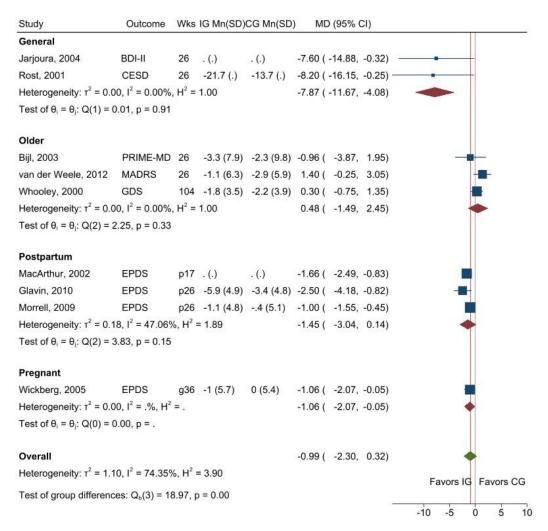
Figure 4. Forest Plot Showing a Combined Outcome Representing Reduced Depression From Depression Screening Studies (KQ1): Depression Remission or Scoring Below a Cutoff, Depression Prevalence or Scoring Above a Cutoff (Reversed), and Depression Response



(r)Reversal of a study-provided result from above to below cutoff

Abbreviations: BDI = Beck Depression Inventory; CES-D = Center for Epidemiologic Studies Depression scale; CIDI = Composite International Diagnostic Interview; CG = control group; CI = confidence interval; EPDS = Edinburgh Postnatal Depression Scale; GDS = Geriatric Depression Scale; HAM-D = Hamilton Rating Scale for Depression; IG = intervention group MADRS = Montgomery—Asberg Depression Rating Scale; MDD = major depressive disorder; OR = odds ratio; PHQ = Patient Health Questionnaire; PRIME-MD = Primary Care Evaluation of Mental Disorders.

Figure 5. Forest Plot Showing the Difference Between Groups in Change From Baseline Depression Symptom Score in Depression Screening Studies (KQ1)



Abbreviations: BDI = Beck Depression Inventory; CES-D = Center for Epidemiologic Studies Depression scale; CG = control group; CI = confidence interval; EPDS = Edinburgh Postnatal Depression Scale; GDS = Geriatric Depression Scale; IG = intervention group; MADRS = Montgomery—Asberg Depression Rating Scale; MD = mean difference; NR = not reported; PRIME-MD = Primary Care Evaluation of Mental Disorders.

Figure 6. Test Accuracy of the GDS-15 to Detect MDD, at Cutoffs of 5, 6, and 7 (KQ2)

Author,		Total	Percent		
year	Population	n	with MDD	Sensitivity (95% CI)	Specificity (95% C
≥5					
Alves Apostolo, 20	118≥65 years	139	16.5	→ 0.96 (0.79, 0.99) →	0.53 (0.44, 0.61)
Broekman, 2011	≥60 years	4253	3.5	◆ 0.97 (0.94, 1.00)	◆ 0.95 (0.95, 0.96)
Davison, 2009	Assisted living re	sidents 168	16.1	→ 0.93 (0.76, 0.99)	0.77 (0.69, 0.84)
Izal, 2010	≥60 years	105	8.6	→ 1.00 (0.66, 1.00)	→ 0.88 (0.79, 0.93)
Jung, 2019	≥60 years	385	11.7	→ 0.91 (0.79, 0.96) →	0.75 (0.70, 0.79)
Marc, 2008	≥65 years	492	14.4	→ 0.72 (0.60, 0.81) →	0.78 (0.74, 0.82)
Pellas, 2021	≥65 years	113	15	→ 1.00 (0.80, 1.00) →	- 0.81 (0.72, 0.88)
Total				O.94 (0.85, 0.98) \$\begin{align*} \text{\$P^2=84.4\%}	> 0.81 (0.70, 0.89) I ² =98.9%
≥6					
Alves Apostolo, 20	118≥65 years	139	16.5		0.58 (0.49, 0.66)
Blank, 2004	≥60 years	125	11.2	→ 0.79 (0.51, 0.94) →	0.75 (0.71, 0.77)
Davison, 2009	Assisted living re	sidents 168	16.1	0.85 (0.66, 0.96)	• 0.84 (0.76, 0.89)
Jung, 2019	≥60 years	385	11.7	0.89 (0.77, 0.95)	0.82 (0.78, 0.86)
Marc, 2008	≥65 years	492	14.4	0.61 (0.49, 0.71)	◆ 0.86 (0.83, 0.89)
Pellas, 2021	≥65 years	113	15	→ 0.94 (0.71, 1.00)	→ 0.88 (0.79, 0.93)
	·			O.81 (0.70, 0.89)	0.80 (0.72, 0.86) <i>l</i> ² =90.8%
≥7					
Alves Apostolo, 20	018≥65 years	139	16.5	0.74 (0.54, 0.87)	0.64 (0.55, 0.72)
Jung, 2019	≥60 years	385	11.7	0.80 (0.66, 0.89)	◆ 0.91 (0.88, 0.94)
Marc, 2008	≥65 years	492	14.4	0.55 (0.43, 0.66)	◆ 0.91 (0.88, 0.94)
Pellas, 2021	≥65 years	113	15	── 0.88 (0.64, 0.99)	→ 0.91 (0.83, 0.96)
Total				0.74 (0.59, 0.85) l ² =75.2%	0.87 (0.75, 0.93) /²=91.9%

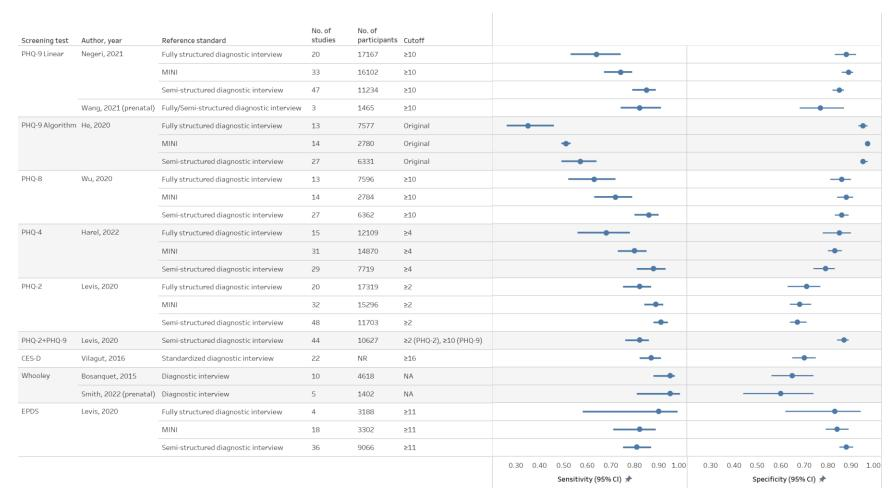
Abbreviations: CI = confidence interval; MDD = major depressive disorder.

Figure 7. Summary of Included ESR and Primary Evidence for Test Accuracy of Screening Instruments to Detect Depression (KQ2)

Condition	Screening Test	Population	No. of studies	No. of participants	Cutoff	Sensitivity (95% CI)	Specificity (95% CI)											
Major	GDS-15	Older Adults	7	5,655	≥5	0.94 (0.85, 0.98)	0.81 (0.70, 0.89)					-	-				-	-
Depression	PHQ-9	Adults	100	44,503	≥10	0.85 (0.79, 0.89)	0.85 (0.82, 0.87)					-						-
		Pregnant/Postpartum Women	3	1,465	≥10	0.82 (0.74, 0.91)	0.77 (0.68, 0.87)						-				_	•
	PHQ-8	Adults	54	16,742	≥10	0.86 (0.80, 0.90)	0.86 (0.83, 0.89)					-	-					-
	PHQ-2	Adults	100	44,318	≥2	0.91 (0.88, 0.94)	0.67 (0.64, 0.71)						•				-	
	PHQ-2+PHQ-9	Adults	100	44,318	≥2/≥10	0.82 (0.76, 0.86)	0.87 (0.84, 0.89)											-
	Whooley	Adults	10	4,618	NA	0.95 (0.88, 0.97)	0.65 (0.56, 0.74)						-				-	-
		Pregnant Women	5	1,402	NA	0.95 (0.81, 0.99)	0.60 (0.44, 0.74)					_	-			_	•	-
	CES-D	Adults	28	10,617	≥16	0.87 (0.82, 0.91)	0.70 (0.65, 0.75)					-	-				-	- :
	EPDS	Pregnant Women	58	15,557	≥11	0.81 (0.75, 0.87)	0.88 (0.85, 0.91)					-						-
	PHQ-4	Adults	75	34,698	≥4	0.88 (0.81, 0.93)	0.79 (0.74, 0.83)						_					-
								0.0	0.2	0.4	0.6	0.8	1.	0.0	0.2	0.4	0.6	0.8
										Sensitiv	ity (95% CI)				Specificity	(95% CI)	

Abbreviations: CES-D = Center for Epidemiologic Studies Depression scale; CI = confidence interval; EPDS = Edinburgh Postnatal Depression Scale; GAD = Generalized Anxiety Disorder; GDS = Geriatric Depression Scale; GDS-SI = Geriatric Depression Scale – Suicide Ideation; NA = not applicable; PHQ = Patient Health Questionnaire; SDDS-PC = Symptom Driven Diagnostic System for Primary Care.

Figure 8. Test Accuracy of PHQ, CES-D, Whooley, and the EPDS From Published SERs (KQ2)



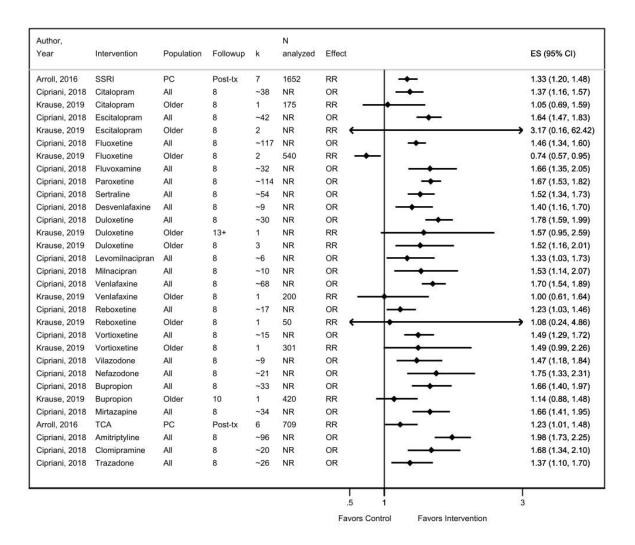
Abbreviations: CES-D = Center for Epidemiologic Studies Depression scale; CI = Confidence interval; EPDS = Edinburgh Postnatal Depression Scale; MINI = Mini International Neuropsychiatric Interview; NA = Not applicable; NR = Not reported; PHQ = Patient Health Questionnaire; SER = systematic evidence review.

Figure 9. Forest Plot of Standardized Mean Differences Between Groups in Depression Symptom Severity by Intervention Type, Population, Control Group Type, and Followup for Psychological Treatment of Depression (KQ4)

Year	Intervention	Population	Control	Followup	k	analyzed	SMD (95% CI)
Cuijpers, 2020	Psych (any)	All	Any	Post-tx	385	~33,000 💠	-0.72 (-0.78, -0.6
Cuijpers, 2019	Psych (any)	All	Any	Post-tx	103	NR -	-0.86 (-0.97, -0.79
Cuijpers, 2019	Psych (any)	All	Any	Post-tx	128	NR -	-0.87 (-0.98, -0.7
Cuijpers, 2019	Psych (any)	All	Any	Post-tx	80	NR -	-0.68 (-0.80, -0.5
Cuijpers, 2020	Psych (any)	All	UC	Post-tx	165	NR +	-0.63 (-0.70, -0.5
Cuijpers, 2019	Psych (any)	All	UC	Post-tx	158	NR -	-0.61 (-0.70, -0.5
Cuijpers, 2020	Psych (any)	All	WL	Post-tx	157	NR •	-0.73 (-0.77, -0.6)
Cuijpers, 2020	Psych (any)	All	Oth	Post-tx	63	NR -	-0.57 (-0.70, -0.43
Zhang, 2019	Psych (any)	PC	Any	Post-tx	59	NR	-0.42 (-0.56, -0.29
Rojas-Garcia, 2015	Psych (any)	Low SES	UC or EUC	FUP 13+	4	381	-0.53 (-1.12, 0.05
Rojas-Garcia, 2015	Psych (any)	Low SES	UC or EUC	FUP 0-12	5	424	-0.66 (-0.92, -0.4
Castro, 2020	Psych, phone	All	UC or WL	Post-tx	4	288	-0.85 (-1.56, -0.19
Massoudi, 2019	Psych, e-health	PC	Any	26-65	9	2707	-0.22 (-0.35, -0.09
Massoudi, 2019	Psych, e-health	PC	Any	16+	11	2952	-0.19 (-0.31, -0.06
Massoudi, 2019	Psych, e-health	PC	UC	26-65	3	561 -	-0.45 (-0.62, -0.29
Massoudi, 2019	Psych, e-health	PC	UC	16+	9	2241	-0.14 (-0.26, -0.02
Rojas-Garcia, 2015	Couns (NOS)	Low SES	UC or EUC	FUP 13+	3	182	-0.41 (-0.70, -0.12
Rojas-Garcia, 2015	Couns (NOS)	Low SES	UC or EUC	FUP 0-12	2	180	-0.25 (-0.54, 0.04
Cuijpers, 2020	СВТ	All	Any	Post-tx	205	NR +	-0.73 (-0.80, -0.69
Zhang, 2019a	CBT	PC	Any	Post-tx	51	NR -	-0.42 (-0.60, -0.29
Thomas, 2018	CBT	Older	Any	Post-tx	52	2,925	-0.63 (-0.76, -0.49
Thomas, 2018	CBT	Older	Any	43-52	5	NR	-0.14 (-0.42, 0.14
Thomas, 2018	CBT	Older	Any	4-13	12	NR —	-0.60 (-1.00, -0.19
Thomas, 2018	CBT	Older	Any	26-39	10	NR —	-0.49 (-0.81, -0.11
Holvast, 2017	CBT	Older, PC	Any	Post-tx	4	274	-0.16 (-0.34, 0.02
Holvast, 2017	CBT	Older, PC	Any	26	4	445	-0.21 (-0.40, -0.03
Li, 2022	CBT	Perinatal	Any	Post-tx	54	5393	-0.69 (-0.83, -0.5
Li, 2022	CBT	Perinatal	Any	Long-term (~12m)	37	4374	-0.59 (-0.75, -0.42
Xiang, 2020	eCBT	Older	Any	Post-tx	4	214	-1.18 (-1.73, -0.6
Roman, 2020	eCBT	Postpartum	UC or WL	10-69	6	635	-0.55 (-0.76, -0.34
Karyotaki, 2017		All	Any	6-16	13	NR	-0.33 (-0.46, -0.19
Cuijpers, 2020	IPT	All	Any	Post-tx	27	NR —	-0.60 (-0.86, -0.34
Cuijpers, 2020	PST	All	Any	Post-tx	30	NR —	-0.75 (-0.97, -0.5
Cuijpers, 2020	BAT	All	Any	Post-tx	21	NR —	-1.05 (-1.30, -0.8
Cuijpers, 2020	3rd wave	All	Any	Post-tx	19	NR —	-0.85 (-1.07, -0.65
Cuijpers, 2020	Psychodynamic	All	Any	Post-tx	12	NR -	-0.39 (-0.62, -0.1)
Cuijpers, 2020	Non-directive	All	Any	Post-tx	19	NR -	-0.58 (-0.75, -0.4
Cuijpers, 2020	Life review	All	Any	Post-tx	14	NR —	-1.10 (-1.51, -0.6)
Cuijpers, 2020	Other type	All	Any	Post-tx	52	NR -	-0.70 (-0.84, -0.5
7.0	7,1		7				(0.04, 0.0
						1	-

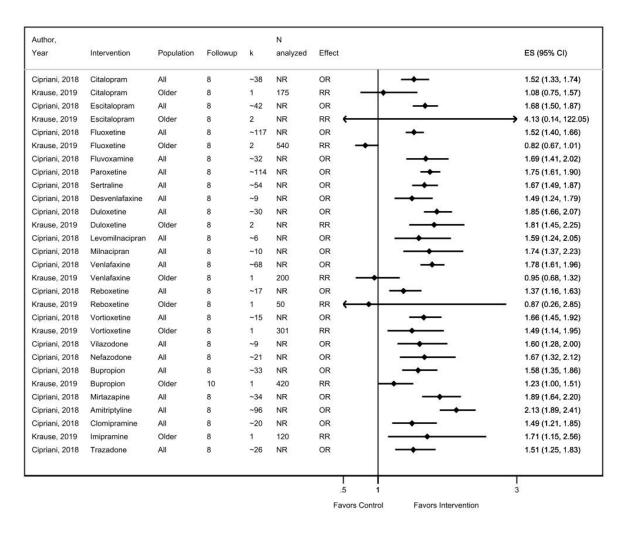
Abbreviations: BAT = Behavioral Activation Therapy; CBT = cognitive behavioral therapy; CI: confidence interval; eCBT = enhanced cognitive behavioral therapy; EUC = enhanced usual care; IPT = interpersonal therapy; NOS = not otherwise specified; NR = not reported; PC = primary care; PST = problem solving therapy; SES = socioeconomic status; SMD = standardized mean difference; UC = usual care; WL = waitlist.

Figure 10. Forest Plot of Group Differences in Depression Remission With Pharmacological Treatment of Depression Compared to Placebo (KQ4)



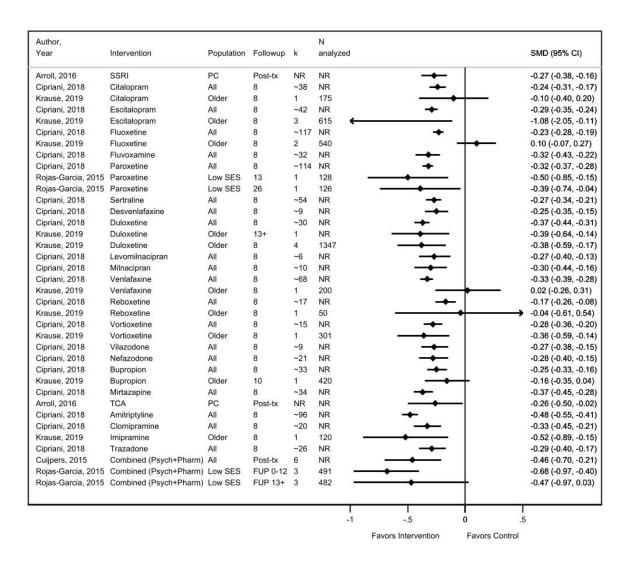
Abbreviations: CI = confidence interval; ES = effect size; NR = not reported; OR = odds ratio, PC = primary care; RR = relative risk; SSRI = selective serotonin reuptake inhibitor; TCA = tricyclic antidepressant.

Figure 11. Forest Plot of Group Differences in Depression Response With Pharmacological Treatment of Depression Compared to Placebo (KQ4)



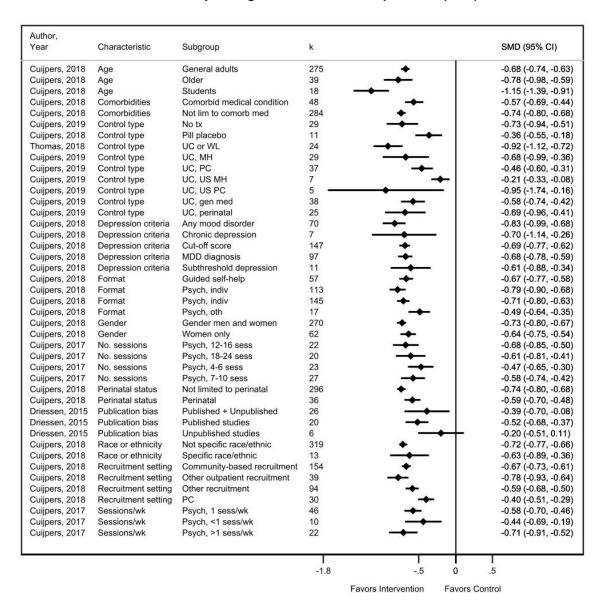
Abbreviations: CI = confidence interval; ES = effect size; NR = not reported; OR = odds ratio, RR = relative risk.

Figure 12. Forest Plot of Standardized Mean Differences Between Groups in Depression Symptom Severity for Pharmacological Treatment of Depression Compared to Placebo (KQ4)



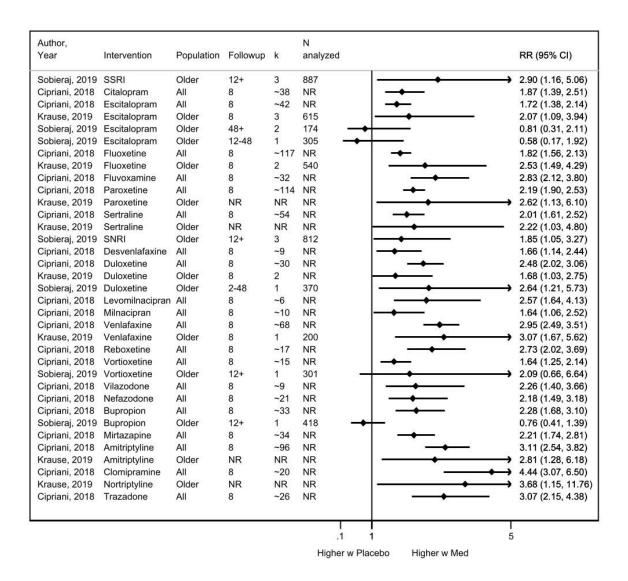
Abbreviations: CI: confidence interval; FUP = followup; NR = not reported; OR = odds ratio, PC = primary care; RR = relative risk; SES = socioeconomic status; SMD = standardized mean difference; SSRI = selective serotonin reuptake inhibitor; TCA = tricyclic antidepressant.

Figure 13. Forest Plot of Standardized Mean Differences Between Groups in Depression Symptoms Severity by Study, Intervention, and Population Characteristics Where Effect Modification Was Assessed for Psychological Treatment of Depression (KQ4)



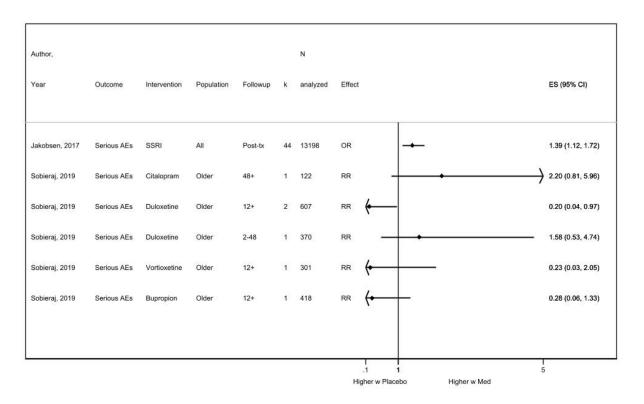
Abbreviations: CI = confidence interval; MDD = major depressive disorder; MH = mental health; PC = primary care; SMD = standardized mean difference; UC = usual care; WL = wait list.

Figure 14. Forest Plot of Group Differences in Dropout Due to Adverse Events With Pharmacological Treatment of Depression Compared to Placebo (KQ5)



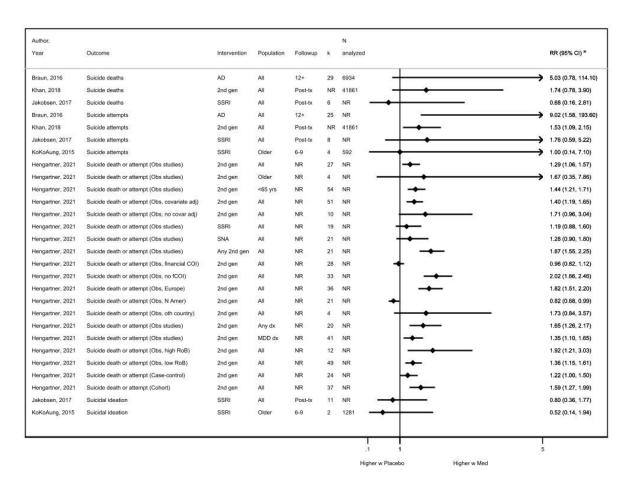
Abbreviations: CI = confidence interval; NR = not reported; RR = relative risk; SMD = standardized mean difference; SSRI = selective serotonin reuptake inhibitor.

Figure 15. Forest Plot of Group Differences in Any Serious Adverse Events With Pharmacological Treatment of Depression Compared to Placebo (KQ5)



Abbreviations: AE = adverse event; ES = effect size; CI = confidence interval; NR = not reported; OR = odds ratio; RR = relative risk; SMD = standardized mean difference; SSRI = selective serotonin reuptake inhibitor.

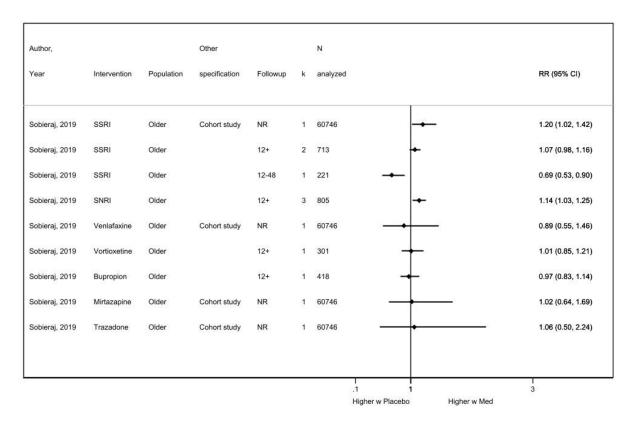
Figure 16. Forest Plot of Group Differences in Suicide-Related Outcomes With Pharmacological Treatment of Depression Compared to Placebo (KQ5)



^{*}The following effects are ORs rather than RRs: suicide deaths with 2nd generation antidepressants; suicide attempts with 2nd generation antidepressants; suicide attempts with SSRIs for older adults; suicidal ideation with SSRIs for older adults.

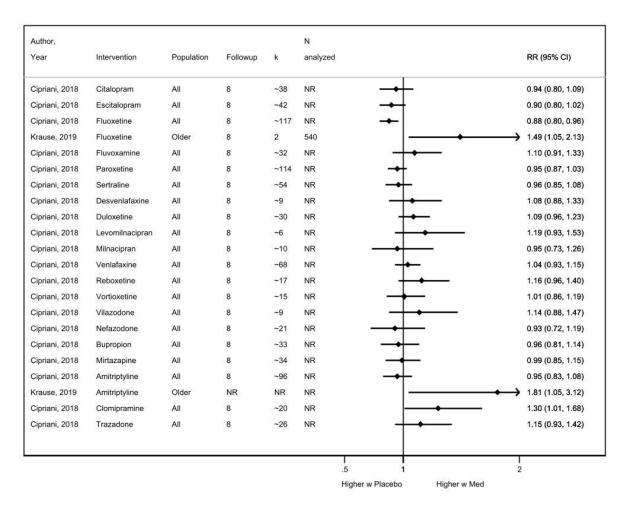
Abbreviations: AD = antidepressant; COI = conflict of interest; MDD = major depressive disorder; NR = not reported; SNA = serotonergic-noradrenergic antidepressant; SSRI = selective serotonin reuptake inhibitor; RR = relative risk.

Figure 17. Forest Plot of Group Differences in Any Adverse Events With Pharmacological Treatment of Depression Compared to Placebo (KQ5)



Abbreviations: CI = confidence interval; NR = not reported; RR = relative risk; SNRI = Serotonin and norepinephrine reuptake inhibitors; SSRI = selective serotonin reuptake inhibitor.

Figure 18. Forest Plot of Group Differences in Dropout for Any Reason With Pharmacological Treatment of Depression Compared to Placebo (KQ5)



Abbreviations: CI = confidence interval; NR = not reported; RR = relative risk.

Figure 19. Forest Plot of Group Differences in Falls or Fractures With Pharmacological Treatment of Depression Compared to Placebo (KQ5)

Author,					N			
Year	Outcome	Intervention	Followup	k	analyzed	Effect		ES (95% CI)
Sobieraj, 2019	Falls (Cohort study)	SSRI	NR	1	60746	HR	•	1.66 (1.58, 1.73
Khanassov, 2018	Falls (Cohort studies)	SSRI or SNRI	NR	3	NR	RR	•	1.66 (1.59, 1.74
Sobieraj, 2019	Falls	Duloxetine	12+	2	681	RR	+ •	1.46 (0.84, 2.55
Sobieraj, 2019	Falls	Duloxetine	2-48	1	370	RR	-	1.69 (1.03, 2.76
Sobieraj, 2019	Falls (Cohort study)	Venlafaxine	NR	1	60746	HR	-	1.67 (1.48, 1.88
Sobieraj, 2019	Falls (Cohort study)	Mirtazapine	NR	1	60746	HR	-	1.18 (1.04, 1.36
Sobieraj, 2019	Falls (Cohort study)	Trazadone	NR	1	60746	HR		1.54 (1.28, 1.87
Khanassov, 2018	Fractures (Obs studies controlling for MDD)	SSRI	NR	10	NR	RR		1.62 (1.39, 1.90
Khanassov, 2018	Fractures (Obs studies not controlling for MDD)	SSRI	NR	12	NR	RR	-	1.73 (1.60, 1.87)
Khanassov, 2018	Fractures (Obs studies)	SSRI	NR	23	NR	RR	-	1.67 (1.56, 1.79
Sobieraj, 2019	Fractures (Cohort study)	SSRI	NR	1	60746	HR	+	1.58 (1.48, 1.68
Sobieraj, 2019	Fractures (Cohort study)	Venlafaxine	NR	1	60746	HR		1.85 (1.58, 2.18
Sobieraj, 2019	Fractures (Cohort study)	Mirtazapine	NR	1	60746	HR	-	1.44 (1.23, 1.73
Sobieraj, 2019	Fractures (Cohort study)	Trazadone	NR	1	60746	HR	-	0.95 (0.70, 1.35
						1		1
						.1 Higher w F	1 Placebo Higher w Med	. 3

Abbreviations: CI = confidence interval; ES = effect size; HR = hazard ratio; MDD = major depressive disorder; NR = not reported; RR = relative risk; SNRI = Serotonin and norepinephrine reuptake inhibitor; SSRI = selective serotonin reuptake inhibitor.

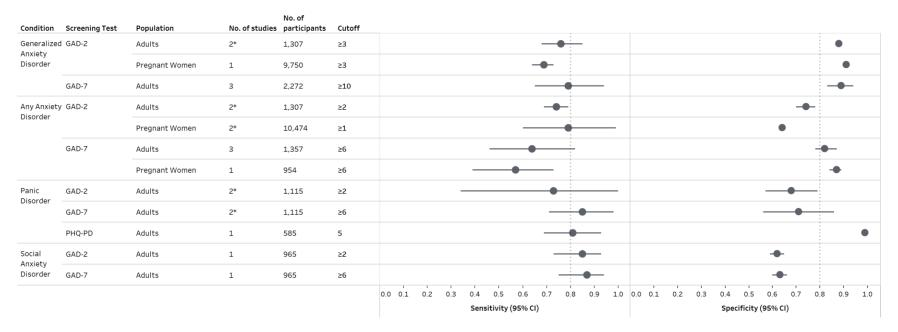
Figure 20. Forest Plot of Group Differences in Cardiovascular-Related Outcomes With Pharmacological Treatment of Depression Compared to Placebo (KQ5)*

Author,						N	
Year	Outcome	Intervention	Population	Followup	k	analyzed	ES (95% CI)
Maslej, 2017	CVD events (Cohort + RCT)	AD	All	NR	NR	NR +	1.05 (0.92, 1.20
Maslej, 2017	CVD events (Cohort + RCT)	AD	General	NR	NR	NR -	1.14 (1.08, 1.2
Maslej, 2017	CVD events (Cohort + RCT)	AD	CVD pts	NR	NR	NR -	0.93 (0.82, 1.0
Maslej, 2017	CVD events (Cohort + RCT)	SSRI or SNRI	All	NR	NR	NR —	1.05 (0.90, 1.24
Maslej, 2017	CVD events (Cohort studies)	TCA	All	NR	NR	NR —	0.99 (0.83, 1.16
Maslej, 2017	CVD events (Cohort + RCT)	Oth 2nd gen	All	NR	NR	NR —	1.06 (0.87, 1.29
Trajkova, 2019	Stroke (Cohort studies, pts with MDD)	AD	All	NR	5	NR —	1.33 (1.12, 1.5
Trajkova, 2019	Stroke (Obs studies)	AD	All	NR	16	NR —	1.41 (1.13, 1.69
Trajkova, 2019	Stroke (Obs studies, adj for MDD)	AD	All	NR	NR	NR —	1.23 (1.07, 1.39
Trajkova, 2019	Stroke (Obs studies)	SSRI	All	NR	16	NR —	1.41 (1.13, 1.69
Trajkova, 2019	Stroke (Obs studies, adj for MDD)	SSRI	All	NR	NR	NR —	1.27 (1.07, 1.4
Trajkova, 2019	Stroke (Obs studies, pts with MDD)	SSRI	All	NR	6	NR —	1.27 (1.11, 1.4
Trajkova, 2019	Stroke (Cohort studies, adjusted for MDD)	TCA	All	NR	2	NR -	1.20 (0.88, 1.5
Trajkova, 2019	Stroke (Obs studies)	TCA	All	NR	9	NR —	1.08 (0.93, 1.2
Trajkova, 2019	Stroke (Obs studies, pts with MDD)	TCA	All	NR	5	NR —	1.21 (1.02, 1.40
Jensen, 2019	Intracranial hemorrhage (Obs studies)	SSRI	All	NR	27	845,655	1.26 (1.11, 1.4)
Jensen, 2019	Intracranial hemorrhage (Obs studies, 1st ICrH)	SSRI	All	NR	24	4,730,264	1.31 (1.15, 1.4
Jensen, 2019	Intracranial hemorrhage (Obs studies, recurrent IC	r B \$RI	All	NR	3	21,246	0.95 (0.83, 1.09
Kunutsor, 2018	Venous thromboembolism (Obs studies)	AD	All	0.9-13.5y	6	828,327	1.27 (1.06, 1.5
Kunutsor, 2018	Venous thromboembolism (Obs studies)	SSRI	All	0.9-13.5y	4	58,088	1.12 (1.02, 1.2
Kunutsor, 2018	Venous thromboembolism (Obs studies)	TCA	All	0.9-13.5y	4	59,161	1.16 (1.06, 1.2
Kunutsor, 2018	Venous thromboembolism (Obs studies)	Oth 2nd gen	All	0.9-13.5y	4	3,198	1.59 (1.21, 2.09
					_	- 1 - 	T T
						.5 1	2

^{*}Effects are RRs for all outcomes except those reported by Maslej, 2017, which are HRs.

Abbreviations: AD = antidepressant; CI = confidence interval; CVD = cardiovascular disease; ES = effect size; HR = hazard ratio; ICrH = intracranial hemorrhage; MDD = major depressive disorder; NR = not reported; RCT = randomized controlled trials; SNRI = Serotonin and norepinephrine reuptake inhibitor; SSRI = selective serotonin reuptake inhibitor; TCA = tricyclic antidepressant.

Figure 21. Summary of Test Accuracy of Screening Instruments to Detect Anxiety Disorders (KQ2)



^{*} Pooled results for fewer than 3 studies shown only for illustrative purposes.

Note: The number of participants for Generalized Anxiety Disorder and Any Anxiety Disorder, GAD-2, pregnant women are totaling with an extrapolated sample from one study.

Abbreviations: CI = Confidence interval; GAD = Generalized Anxiety Disorder.

Figure 22. Test Accuracy of the GAD-2 to Detect Generalized Anxiety Disorder, by Cutoff (KQ2)

Author,		Total	Percent with													
year	Population	n	Anxiety						Sensitivity (95% CI)						Specificity (95% CI)
≥1																
Nath, 2018	Pregnant women	9750	4.5					•	1.00 (0.99, 1.00)				•			0.60 (0.60, 0.61)
≥2																
Ahn, 2019	Adults	1157	7.8				_	+	0.93 (0.86, 0.97)				•	•		0.69 (0.68, 0.69)
Kujanpaa, 2014	Adults (high utilizers)	150	4				-	_	0.83 (0.36, 0.99)				-	←		0.75 (0.67, 0.82)
Spitzer, 2006	Adults	965	7.6				-	+	0.95 (0.87, 0.98)				+			0.64 (0.64, 0.67)
•																
≥3																
Ahn, 2019	Adults	1157	7.8			_	—		0.76 (0.66, 0.83)					•		0.88 (0.87, 0.88)
Kujanpaa, 2014	Adults (high utilizers)	150	4				•	_	0.83 (0.36, 0.99)					4	-	0.90 (0.84, 0.95)
Nath, 2018	Pregnant women	9750	4.5			-	-		0.69 (0.64, 0.73)					•	•	0.91 (0.90, 0.91)
Spitzer, 2006	Adults	965	7.6				—	•	0.86 (0.76, 0.93)					•		0.83 (0.80, 0.85)
•																
≥4																
Ahn, 2019	Adults	1157	7.8						0.60 (0.50, 0.69)						•	0.93 (0.92, 0.94)
Kujanpaa, 2014	Adults (high utilizers)	150	4	-				-	0.67 (0.22, 0.96)					,	→	0.95 (0.90, 0.98)
			Ι	Т	Т	T		Т		<u> </u>	ı	T	ı	T	Т	
			0	.2	.4	.6	.8	1		0	.2	.4	.6	.8	1	

Note: Pooled results for the three general adult studies are not shown. At a cutoff of ≥ 2 , pooled sensitivity was 0.94 (95% CI, 0.90 to 0.98; I^2 =0%) and pooled specificity was 0.68 (95% CI, 0.64 to 0.72; I^2 =94.5%). At a cutoff of ≥ 3 , pooled sensitivity was 0.81 (95% CI, 0.73 to 0.89; I^2 =28.8%) and pooled specificity was 0.86 (95% CI, 0.83 to 0.90; I^2 =84.5%).

Abbreviations: CI = Confidence interval; GAD = Generalized Anxiety Disorder; n = number of participants.

Figure 23. Test Accuracy of the GAD-2 to Detect Any Anxiety Disorder, by Cutoff (KQ2)

Author, year	Population	Total n	Percent with Anxiety					Sensitivity (95% C)						Specificity (95% CI)
≥1															
Ahn, 2019	Adults	1157	18.8				-	0.83 (0.78, 0.87)				•			0.55 (0.53, 0.56)
Austin, 2021	Pregnant women	954	3.1					- 0.90 (0.74, 0.97)				+			0.63 (0.59, 0.66)
Nath, 2018	Pregnant women	9520 (ext)	16.1			4	•	0.70 (0.68, 0.73)				•			0.64 (0.63, 0.65)
≥2															
Ahn, 2019	Adults	1157	18.8			-	-	0.74 (0.69, 0.79)				•	•		0.73 (0.71, 0.74)
Spitzer, 2006	Adults	965	19.5				-	0.86 (0.80, 0.90)				•	-		0.70 (0.67, 0.74)
Kujanpaa, 2014	Adults (high utilizers)	150	17.3		_	-	_	0.62 (0.43, 0.78)					—		0.80 (0.72, 0.86)
Austin, 2021	Pregnant women	954	3.1			—	—	0.70 (0.52, 0.83)					•		0.82 (0.80, 0.85)
≥3															
Ahn, 2019	Adults	1157	18.8		-	-		0.50 (0.44, 0.55)					•		0.90 (0.89, 0.91)
Spitzer, 2006	Adults	965	19.5			—		0.65 (0.57, 0.71)					•		0.88 (0.85, 0.90)
Kujanpaa, 2014	Adults (high utilizers)	150	17.3	_	-	_		0.38 (0.22, 0.57)					4	-	0.93 (0.87, 0.96)
Austin, 2021	Pregnant women	954	3.1	—				0.30 (0.17, 0.48)						•	0.98 (0.96, 0.98)
Nath, 2018	Pregnant women	9520 (ext)	16.1	*				0.26 (0.24, 0.29)					•	•	0.91 (0.90, 0.92)
•															
≥4															
Kujanpaa, 2014	Adults (high utilizers)	150	17.3	→				0.27 (0.14, 0.46)					1	→	0.97 (0.92, 0.99)
			Т	一	1	ı	1	T	- - -	1	1	\neg	$\overline{}$	1	
			0	.2	.4	.6	.8	1	0	.2	.4	.6	.8	1	

Note: Pooled results for the three general adult studies are not shown. At a cutoff of ≥ 2 , pooled sensitivity was 0.76 (95% CI, 0.65 to 0.87; I^2 =85.8%) and pooled specificity was 0.73 (95% CI, 0.69 to 0.76; I^2 =67.7%). At a cutoff of ≥ 3 , pooled sensitivity was 0.53 (95% CI, 0.39 to 0.66; I^2 =86.8%) and pooled specificity was 0.90 (95% CI, 0.88 to 0.92; I^2 =48.1%).

Abbreviations: CI = Confidence interval; ext = extrapolated; GAD = Generalized Anxiety Disorder; n = number of participants.

Figure 24. Test Accuracy of the GAD-2 to Detect Panic Disorder, by Cutoff (KQ2)

Author,		Total	Percent with												
year	Population	n	Anxiety						Sensitivity (95% CI)					Specificity (95% CI)
≥2															
Kujanpaa, 2014	Adults (high utilizers)	150	6.7			•			0.50 (0.19, 0.81)				_	←	0.74 (0.66, 0.81)
Spitzer, 2006	Adults	965	6.8					—	- 0.91 (0.81, 0.97)				+		0.63 (0.60, 0.66)
≥3															
Kujanpaa, 2014	Adults (high utilizers)	150	6.7	_					0.30 (0.07, 0.65)					-	0.89 (0.82, 0.93)
Spitzer, 2006	Adults	965	6.8				_	←	0.76 (0.64, 0.85)					+	0.81 (0.79, 0.84)
≥4															
Kujanpaa, 2014	Adults (high utilizers)	150	6.7	_			_		0.20 (0.03, 0.56)					-	0.94 (0.88, 0.97)
				T	T	Ţ	1	T]		T	ı	T	T	<u> </u>
				0	.2	.4	.6	.8	1	0	.2	.4	.6	.8	1

Abbreviations: CI = confidence interval; GAD = generalized anxiety disorder.

Figure 25. Test Accuracy of the GAD-7 to Detect Generalized Anxiety Disorder, by Cutoff (KQ2)

Author,		Total	Percent with				
year	Population	n	Anxiety		Sensitivity (95% CI)		Specificity (95% CI
≥8							
Ahn, 2019	Adults	1157	7.8		0.81 (0.72, 0.99)	•	0.85 (0.84, 0.85)
Kujanpaa, 2014	Adults (high utilizers)	150	4		0.83 (0.36, 0.99)	-	0.88 (0.82, 0.93)
Spitzer, 2006	Adults	965	7.6	-	0.92 (0.83, 0.96)	•	0.76 (0.73, 0.79)
Subtotal				\Diamond	0.89 (0.82, 0.96)	\Diamond	0.83 (0.76, 0.89)
≥9							
Ahn, 2019	Adults	1157	7.8		0.78 (0.68, 0.85)	•	0.87 (0.86, 0.88)
Kujanpaa, 2014	Adults (high utilizers)	150	4	-	0.83 (0.36, 0.99)	-	0.94 (0.89, 0.97)
Spitzer, 2006	Adults	965	7.6	—	0.90 (0.82, 0.95)	•	0.79 (0.76, 0.82)
Subtotal				\Diamond	0.84 (0.74, 0.94)	\Diamond	0.87 (0.80, 0.93)
≥10							
Ahn, 2019	Adults	1157	7.8		0.72 (0.63, 0.80)	•	0.89 (0.88, 0.90)
Kujanpaa, 2014	Adults (high utilizers)	150	4 -		0.67 (0.22, 0.96)	-	0.95 (0.90, 0.98)
Spitzer, 2006	Adults	965	7.6	—	0.89 (0.80, 0.94)	•	0.82 (0.79, 0.84)
					0.79 (0.65, 0.94)	^	0.89 (0.83, 0.94)

Abbreviations: CI = Confidence interval; GAD = Generalized Anxiety Disorder; n = number of participants.

Figure 26. Test Accuracy of the GAD-7 to Detect Any Anxiety Disorder, by Cutoff (KQ2)

Author, year	Population	Total n	Percent with Anxiety				Sensitivity (95% CI)				Specificity (95% CI
≥3											
Makulowich, 2018	Adults	50	32			—	0.69 (0.41, 0.89)		_	-	0.71 (0.52, 0.85)
Vasiliadis, 2015	Older adults	1715	14.6			+	0.87 (0.82, 0.90)		•		0.35 (0.33, 0.37)
≥4											
Ahn, 2019	Adults	1157	18.8			-	0.78 (0.72, 0.83)		•	•	0.66 (0.65, 0.68)
Makulowich, 2018	Adults	50	32	_	•		0.63 (0.35, 0.85)				0.88 (0.73, 0.97)
Vasiliadis, 2015	Older adults	1715	14.6			-	0.80 (0.75, 0.85)		•		0.46 (0.43, 0.49)
Austin, 2021	Pregnant women	954	3.1		_		0.80 (0.63, 0.90)			+	0.71 (0.68, 0.73)
≥5											
Ahn, 2019	Adults	1157	18.8		-	*	0.73 (0.67, 0.78)			•	0.74 (0.73, 0.76)
Spitzer, 2006	Adults	965	19.5			+	0.90 (0.85, 0.94)		•	•	0.63 (0.60, 0.66)
Kujanpaa, 2014	Adults (high utilizers)	150	17.3			—	0.81 (0.62, 0.91)			—	0.81 (0.73, 0.87)
Vasiliadis, 2015	Older adults	1715	14.6		-	←	0.71 (0.65, 0.76)		•		0.57 (0.54, 0.59)
Austin, 2021	Pregnant women	954	3.1		—		0.67 (0.49, 0.81)			•	0.80 (0.77, 0.82)
≥6											
Ahn, 2019	Adults	1157	18.8		-	_	0.66 (0.60, 0.71)			•	0.80 (0.79, 0.81)
Makulowich, 2018	Adults	50	32				0.38 (0.16, 0.65)				0.91 (0.76, 0.98)
Spitzer, 2006	Adults	965	19.5			—	0.85 (0.79, 0.90)			+	0.71 (0.68, 0.74)
Kujanpaa, 2014	Adults (high utilizers)	150	17.3			→	0.77 (0.58, 0.89)			-	0.87 (0.80, 0.92)
Vasiliadis, 2015	Older adults	1715	14.6				0.56 (0.50, 0.62)			•	0.70 (0.68, 0.72)
Austin, 2021	Pregnant women	954	3.1	=	-	_	0.57 (0.39, 0.73)			•	0.87 (0.84, 0.89)
			<u> </u>	П 1		1	I	1 1	1 1	1	T

Note: Pooled results for the four general adult studies are not shown. At a cutoff of ≥ 6 , pooled sensitivity was 0.67 (95% CI, 0.48 to 0.81; I^2 =90.5%) and pooled specificity was 0.81 (95% CI, 0.73 to 0.87; I^2 =91.0%). At a cutoff of ≥ 5 , pooled sensitivity was 0.81 (95% CI, 0.68 to 0.95; I^2 =91.4%) and pooled specificity was 0.72 (95% CI, 0.63 to 0.81; I^2 =96.1%) (k=3).

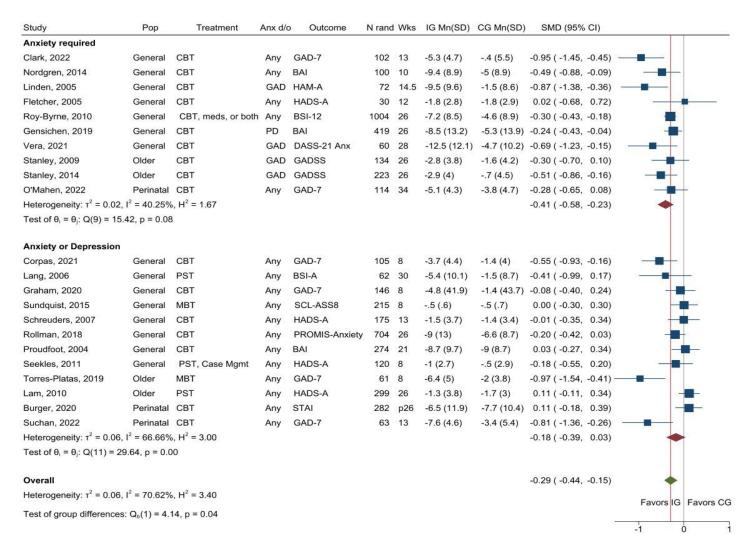
Abbreviations: CI = confidence interval; GAD = Generalized Anxiety Disorder; n = number of participants.

Figure 27. Test Accuracy of the GAD-7 to Detect Panic Disorder, by Cutoff (KQ2)

year	Population	Total n	Percent with Anxiety				Sensitivity (95% CI)		Specificity (95% CI
≥5									
Kujanpaa, 2014	Adults (high utilizers)	150	6.7				0.70 (0.35, 0.94)		0.73 (0.65, 0.80)
Spitzer, 2006	Adults	965	6.8			-	0.94 (0.85, 0.98)	•	0.56 (0.53, 0.59)
-									
≥6									
Kujanpaa, 2014	Adults (high utilizers)	150	6.7				0.70 (0.35, 0.93)		0.79 (0.72, 0.86)
Spitzer, 2006	Adults	965	6.8			—	0.88 (0.78, 0.95)	+	0.64 (0.60, 0.67)
≥7									
	Adults (high utilizers)	150	6.7	_		—	0.60 (0.26, 0.88)	-	0.82 (0.75, 0.88)
Spitzer, 2006	Adults	965	6.8			—	0.83 (0.72, 0.91)	•	0.69 (0.66, 0.72)
•							·		, , ,
≥8									
Kujanpaa, 2014	Adults (high utilizers)	150	6.7		•		0.40 (0.12, 0.74)	-	0.87 (0.80, 0.92)
Spitzer, 2006	Adults	965	6.8			—	0.82 (0.70, 0.90)	+	0.75 (0.72, 0.78)
≥9									
Kujanpaa, 2014	Adults (high utilizers)	150	6.7		-		0.40 (0.12, 0.74)	-	0.93 (0.87, 0.97)
Spitzer, 2006	Adults	965	6.8				0.79 (0.67, 0.88)	•	0.78 (0.75, 0.80)
•									
≥10									
Kujanpaa, 2014	Adults (high utilizers)	150	6.7		•		0.40 (0.12, 0.74)	-	• 0.95 (0.90, 0.98)
Spitzer, 2006	Adults	965	6.8				0.74 (0.62, 0.84)	•	0.81 (0.78, 0.83)
			I 0	.2	.4 .	I I 6 .8 ´	I I 0 .2	I I I 2 .4 .6 .8	1

Abbreviations: CI = confidence interval; GAD = Generalized Anxiety Disorder.

Figure 28. Forest Plot Showing the Difference Between Groups in Change From Baseline in Anxiety Symptoms, for Primary Studies of Psychological Intervention for Treatment of Anxiety in Primary Care Populations Reported in Primary RCTs (KQ4)



Abbreviations: BAI = Beck Anxiety Inventory; BSI = Brief Symptom Inventory; CBT = cognitive behavioral therapy; CG = control group; GAD = generalized anxiety disorder; GADSS = Generalized Anxiety Disorder Severity Scale; HADS-A = Hospital Anxiety and Depression Scale – Anxiety; Hamilton Anxiety Rating Scale; IG = intervention group; MBT mindfulness-based therapy; PROMIS – Anxiety = Patient-Reported Outcomes Measurement Information System – Anxiety; PST = problem solving therapy; SCL-ASS8 = Symptom Checklist – Anxiety Symptom Scale; SD = standard deviation; SMD = standardized mean difference; STAI = State Trait Anxiety Inventory.

Figure 29. Forest Plot of Standardized Mean Differences Between Groups in Anxiety Symptom Severity for Psychological Treatment of Anxiety Compared to Controls Reported in ESRs (KQ4)

Year	Population	Intervention	Outcome	Followup	k	analyzed		SMD (95% CI)
Cuijpers, 2016	GAD	CBT	Anxiety Sx	Post-tx	31	NR	-	-0.80 (-0.93, -0.6
van Dis, 2020	GAD	CBT	Anxiety Sx	FUP 52+	10	NR	-	-0.22 (-0.42, -0.0
van Dis, 2020	GAD	CBT	Anxiety Sx	FUP 4-26	3	NR		-0.07 (-0.63, 0.50
van Dis, 2020	GAD	CBT	Anxiety Sx	FUP 26-52	11	NR		-0.40 (-0.67, -0.1
Cuijpers, 2016	GAD	CBT	Anxiety Sx (Adj for publication	biasPost-tx	42	NR	→	-0.59 (-0.75, -0.4
Cuijpers, 2016	GAD	CBT	Anxiety Sx (Low RoB only)	Post-tx	9	NR	→	-0.82 (-1.04, -0.6
Cuijpers, 2016	SAnD	CBT	Anxiety Sx	Post-tx	48	NR	→	-0.88 (-1.03, -0.7
van Dis, 2020	SAnD	CBT	Anxiety Sx	FUP 52+	3	NR		-0.42 (-0.79, -0.0
van Dis, 2020	SAnD	CBT	Anxiety Sx	FUP 4-26	4	NR		-0.60 (-0.85, -0.3
van Dis, 2020	SAnD	CBT	Anxiety Sx	FUP 26-52	3	NR		-0.34 (-0.61, -0.0
Cuijpers, 2016	SAnD	CBT	Anxiety Sx (Low RoB only)	Post-tx	8	NR		-0.76 (-1.06, -0.4
Cuijpers, 2016	PD	CBT	Anxiety Sx	Post-tx	42	NR	→	-0.81 (-1.04, -0.5
van Dis, 2020	PD	CBT	Anxiety Sx	FUP 52+	5	NR		-0.14 (-0.47, 0.19
van Dis, 2020	PD	CBT	Anxiety Sx	FUP 4-26	6	NR	-	-0.27 (-0.55, 0.01
van Dis, 2020	PD	CBT	Anxiety Sx	FUP 26-52	9	NR		-0.35 (-0.59, -0.1
Cuijpers, 2016	PD	CBT	Anxiety Sx (Low RoB only)	Post-tx	4	NR		-0.61 (-0.96, -0.2
Gould, 2012	Older	CBT	Anxiety Sx	Post-tx	7	215	7 	-0.66 (-0.94, -0.3
Gould, 2012	Older	CBT	Anxiety Sx	Post-tx	7	348		-0.20 (-0.42, 0.01
Gould, 2012	Older	CBT	Anxiety Sx	52	3	172		-0.21 (-0.76, 0.35
Gould, 2012	Older	CBT	Anxiety Sx	26	4	202		-0.29 (-0.57, -0.0
Gould, 2012	Older	CBT	Anxiety Sx	13	3	164		-0.40 (-0.91, 0.12
Maguire, 2018	Perinatal	CBT	Anxiety Sx	p26-39	2	NR		-0.40 (-0.94, 0.14
Maguire, 2018	Perinatal	CBT	Anxiety Sx	Post-tx	7	NR		-0.49 (-0.80, -0.0
Li, 2022	Perinatal	CBT	Anxiety Sx	Post-tx	33	3063	→	-0.63 (-0.83, -0.4
Li, 2022	Perinatal	CBT	Anxiety Sx	Long-term (~12m)	13	919		-0.79 (-1.16, -0.4

Abbreviations: CBT = cognitive behavioral therapy; CI = confidence interval; FUP = followup; GAD = generalized anxiety disorder; NR = not reported; RoB = risk of bias; PD = panic disorder; SaND = social anxiety disorder; SMD = standardized mean difference.

Figure 30. Forest Plot Showing the Difference Between Groups in Change From Baseline in Depression Symptoms, for Primary Studies of Psychological Intervention for Treatment of Anxiety in Primary Care Populations (KQ4)

Study	Pop	Treatment	Anx d/c	Outcome	N	Wks	IG Mn(SD)	CG Mn(SD)	SMD (95%	CI)	
Anxiety required											
Clark, 2022	General	CBT	Any	PHQ-9	67	13	-4.4 (4.4)	.3 (5.4)	-0.94 (-1.44,	-0.44) -	-
Nordgren, 2014	General	CBT	Any	MADRS	100	10	-8.8 (7.1)	-1.9 (7.1)	-0.96 (-1.37,	-0.55)	
Fletcher, 2005	General	CBT	Any	HADS-D	30	12	-1.4 (3.3)	-1.6 (3)	0.06 (-0.64,	0.76)	
Roy-Byrne, 2010	General	CBT, meds, or both	Any	PHQ-8	1004	26	-5.1 (5.9)	-3.4 (6.2)	-0.28 (-0.41,	-0.16)	
Gensichen, 2019	General	CBT	PD	PHQ-9	419	26	-3.8 (5.2)	-1.8 (5.6)	-0.37 (-0.56,	-0.18)	-
Vera, 2021	General	CBT	GAD	PHQ-9	51	28	-6.2 (5.9)	-1 (5.5)	-0.89 (-1.46,	-0.32) -	
Stanley, 2009	Older	CBT	GAD	BDI-II	95	26	-7 (7.6)	-5.5 (9)	-0.18 (-0.58,	0.22)	
Stanley, 2014	Older	CBT	GAD	PHQ-8	128	26	-3.7 (5.7)	8 (5.8)	-0.50 (-0.85,	-0.15)	
O'Mahen, 2022	Perinatal	CBT	Any	EPDS	96	34	-5.7 (4.7)	-3 (5.1)	-0.55 (-0.96,	-0.15)	
Heterogeneity: τ ² = 0.05	$I^2 = 68.37\%$	$_{0}$, $H^{2} = 3.16$							-0.49 (-0.74,	-0.25)	
Test of $\theta_i = \theta_j$: Q(8) = 21	.76, p = 0.01										
Anxiety or Depression											
Corpas, 2021	General	CBT	Any	PHQ-9	105	8	-3 (4.1)	-1.4 (3.3)	-0.44 (-0.82,	-0.06)	
Sundquist, 2015	General	MBT	Any	SCL-D6	173	8	9 (.8)	9 (.8)	0.07 (-0.23,	0.37)	
Proudfoot, 2004	General	CBT	Any	BDI	164	21	-15.3 (9.8)	-11.2 (9.8)	-0.42 (-0.73,	-0.11)	
Graham, 2020	General	CBT	Any	PHQ-9	146	8	-6.8 (45.3)	-2.2 (51.1)	-0.09 (-0.42,	0.23)	-
Rollman, 2018	General	CBT	Any	PROMIS-Depression	402	26	-8.9 (14.7)	-6.5 (8.1)	-0.18 (-0.41,	0.05)	-
Lang, 2006	General	PST	Any	BSI-D	46	30	-2.7 (9.1)	-3 (8.5)	0.03 (-0.54,	0.60)	_
Schreuders, 2007	General	CBT	Any	HADS-D	130	13	-1.9 (3.8)	-1.3 (3.6)	-0.18 (-0.52,	0.17)	
King, 2000	General	CBT	Any	BDI	118	17	-14.9 (9)	-9.3 (10.7)	-0.56 (-0.93,	-0.19)	
Seekles, 2011	General	PST, Case Mgmt	Any	IDS	108	8	-4.2 (7.5)	-4.5 (7.5)	0.03 (-0.34,	0.41)	-
Torres-Platas, 2019	Older	MBT	Any	PHQ-9	53	8	-7.9 (4.4)	-4 (4.7)	-0.84 (-1.40,	-0.29) -	-
Lam, 2010	Older	PST	Any	HADS-D	299	26	.7 (4.3)	.9 (4.6)	-0.04 (-0.27,	0.19)	
Burger, 2020	Perinatal	CBT	Any	EPDS	182	p26	-1.8 (4.8)	-1.4 (4.8)	-0.08 (-0.37,	0.21)	-
Suchan, 2022	Perinatal	СВТ	Any	EPDS	54	13	-5.7 (4.3)	-3.9 (5.4)	-0.36 (-0.90,	0.17)	
Heterogeneity: τ ² = 0.02	$I^2 = 39.39\%$	$_{0}$, $H^{2} = 1.65$							-0.20 (-0.34,	-0.06)	•
Test of $\theta_i = \theta_j$: Q(12) = 2	20.83, p = 0.0	05									
Overall									-0.32 (-0.46,	-0.19)	•
Heterogeneity: τ ² = 0.05	, I ² = 66.41%	$_{0}$, $H^{2} = 2.98$									
Test of group difference	s: Q _b (1) = 6.2	28, p = 0.01									Favors IG Favors CG
										=	-1 0

Abbreviations: BDI = Beck Depression Inventory; BSI = Brief Symptom Inventory; CBT = cognitive behavioral therapy; CG = control group; EPDS = Edinburgh Postnatal Depression Scale; GAD = Generalized Anxiety Disorder; HADS-D = Hospital Anxiety and Depression Scale – Depression; IDS = Inventory of Depressive Symptomatology; IG = intervention group; MBT = mindfulness-based therapy; p26 = Assessment at 26 weeks postpartum; PHQ = Patient Health Questionnaire; PROMIS – Depression = Patient-Reported Outcomes Measurement Information System – Depression; PST = problem solving therapy; SCL-D6 = Symptom Checklist – Core Depression; SD = standard deviation; SMD = standardized mean difference.

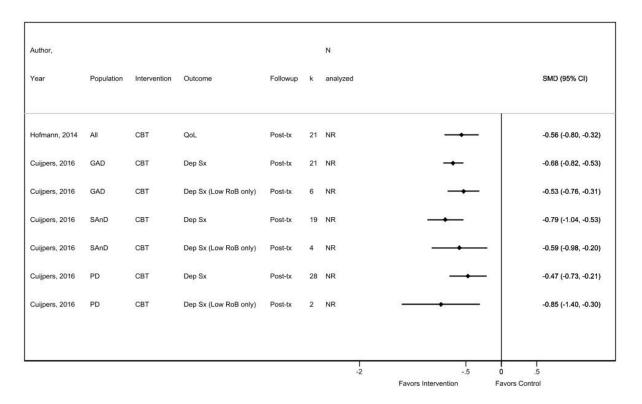
Figure 31. Forest Plot Showing the Difference Between Groups in Change From Baseline in Quality of Life Measures, for Primary Studies of Psychological Intervention for Treatment of Anxiety in Primary Care Populations (KQ4)*

Study	Pop	Treatment	Anx d/o	Outcome	N	Wks	IG Mn(SD)	CG Mn(SD)	SMD (95% CI)	
EQ-5D										
Torres-Platas, 2019	Older	MBT	Any	EQ-5D	53	8	6 (3.5)	.4 (2)	0.34 (-0.19, 0.88)	(
D'Mahen, 2022	Perinatal	CBT	Any	EQ-5D	96	34	6 (1.4)	8 (1.2)	-0.08 (-0.48, 0.32)	-
Heterogeneity: $\tau^2 = 0$.	03, $I^2 = 36$.	26%, H ² = 1.57							0.09 (-2.57, 2.75)	
est of $\theta_i = \theta_j$: Q(1) =	1.57, p = 0	.21								
QOLI										
Nordgren, 2014	General	CBT	Any	QOLI	100	10	.9 (1.6)	.2 (1.6)	0.45 (0.06, 0.84)	1
Heterogeneity: $\tau^2 = 0$.	$00, I^2 = .\%,$	$H^2 = .$							0.45 (0.06, 0.84)	•
Test of $θ_i = θ_j$: Q(0) =	0.00, p = .									
F-12/SF-36 MCS										
Roy-Byrne, 2010	General	CBT, meds, or both	Any	SF-12 MCS	1004	26	12.3 (31.7)	7.9 (11.2)	0.19 (0.06, 0.31)	
ang, 2006	General	PST	Any	SF-12 MCS	46	30	8.9 (13.1)	2.6 (10.6)	0.53 (-0.05, 1.11)	-
Rollman, 2018	General	CBT	Any	SF-12 MCS	402	26	12.3 (21.7)	10.4 (11.2)	0.10 (-0.13, 0.32)	
chreuders, 2007	General	CBT	Any	SF-36 MCS	130	13	3.7 (10.6)	2.5 (11.8)	0.11 (-0.23, 0.45)	-
stanley, 2009	Older	CBT	GAD	SF-12 MCS	95	26	8.8 (9.3)	5.7 (10)	0.32 (-0.08, 0.72)	-
Stanley, 2014	Older	CBT	GAD	SF-12 MCS	128	26	6.5 (10.3)	1.7 (10)	0.48 (0.13, 0.83)	-
am, 2010	Older	PST	Any	SF-36 MCS	299	26	5 (13)	1.2 (12)	-0.13 (-0.36, 0.09)	
Heterogeneity: $\tau^2 = 0$.	02, $I^2 = 54$.	41%, H ² = 2.19							0.17 (-0.03, 0.36)	•
est of $\theta_i = \theta_j$: Q(6) =	12.19, p =	0.06								
SF-12/SF-36 PCS										
Roy-Byrne, 2010	General	CBT, meds, or both	Any	SF-12 PCS	1004	26	-1.2 (13.2)	-2.1 (11.6)	0.07 (-0.05, 0.19)	
schreuders, 2007	General	CBT	Any	SF-36 PCS	130	13	2.8 (10.6)	2.3 (11.7)	0.05 (-0.29, 0.39)	-
Stanley, 2009	Older	CBT	GAD	SF-12 PCS	95	26	-1.6 (8.1)	-3.8 (9.4)	0.25 (-0.15, 0.65)	-
Stanley, 2014	Older	CBT	GAD	SF-12 PCS	128	26	.5 (12.1)	.1 (11.6)	0.04 (-0.31, 0.38)	-
am, 2010	Older	PST	Any	SF-36 PCS	299	26	5 (10.6)	1.1 (11)	-0.15 (-0.38, 0.07)	-
Heterogeneity: $\tau^2 = 0$.	$00, I^2 = 12.$	97%, H ² = 1.15							0.03 (-0.12, 0.18)	•
Test of $\theta_i = \theta_j$: Q(4) =	4.12, p = 0	.39								
Overall									0.12 (0.01, 0.23)	•
Heterogeneity: $\tau^2 = 0$.	01, $I^2 = 44$.	01%, H ² = 1.79								Favors CG Favors IG
Test of group differen	ces: Q _b (3)	= 5.19, p = 0.16								1 avois CG Pavois IG
. cc. or group unicities	200. Q ₀ (0)	0p = 0o							Ĩ	3 0

^{*}For the EQ-5D, a higher score indicates a worse outcome (unlike all other QoL outcomes shown), so the effect for EQ-5D is in the direction of benefit.

Abbreviations: CBT = cognitive behavioral therapy; CG = control group; EQ-5D = EuroQol-5D; GAD = generalized anxiety disorder; QOLI = Quality of Life Inventory; MBT mindfulness-based therapy; MCS = Mental Component Score; SF = Short Form; PCS = Physical Component Score; PST = problem solving therapy.

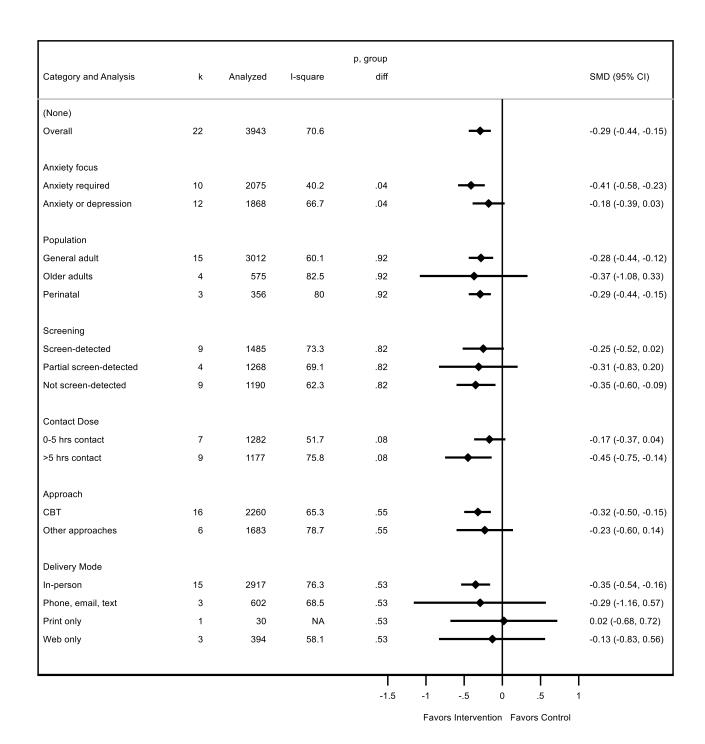
Figure 32. Forest Plot of Standardized Mean Differences Between Groups in Other Outcomes for Psychological Treatment of Anxiety Compared to Controls (KQ4)*



^{*}For the EQ-5D, a higher score indicates a worse outcome (unlike all other QoL outcomes shown), so the effect for EQ-5D is in the direction of benefit.

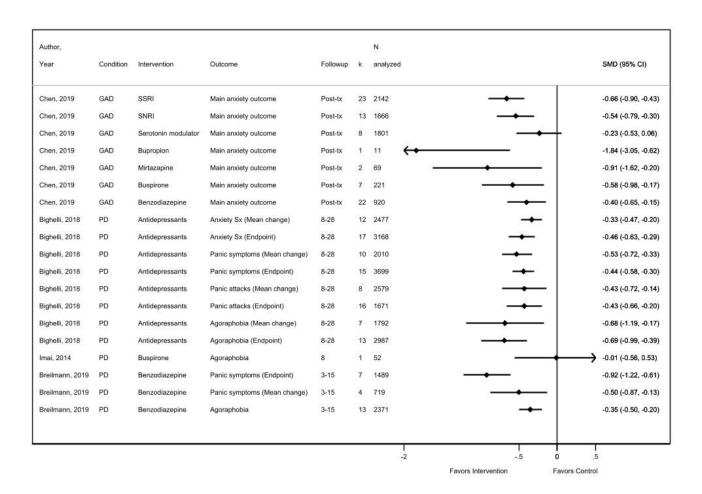
Abbreviations: CBT = cognitive behavioral therapy; GAD = generalized anxiety disorder; QoL = Quality of Life; NR = not reported; PD = panic disorder; SaND = social anxiety disorder; SMD = standardized mean difference.

Figure 33. Stratified Analyses Examining Effect Modification for Anxiety Symptom Severity in Primary Studies of Anxiety Treatment Among Primary Care Patients (KQ4)



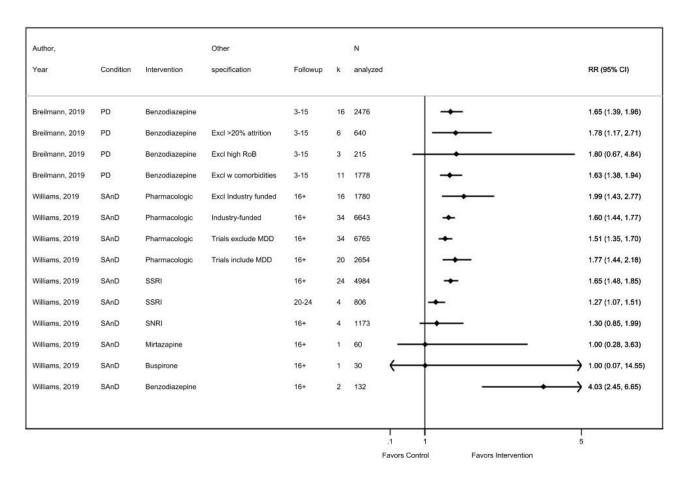
 $\textbf{Abbreviations:} \ CBT = cognitive \ behavioral \ the rapy; \ CI = confidence \ interval; \ NA = not \ applicable; \ SMD = standardized \ mean \ difference.$

Figure 34. Forest Plot of Standardized Mean Differences Between Groups in Anxiety Symptom Severity for Pharmacologic Treatment of Anxiety Compared to Controls (KQ4)



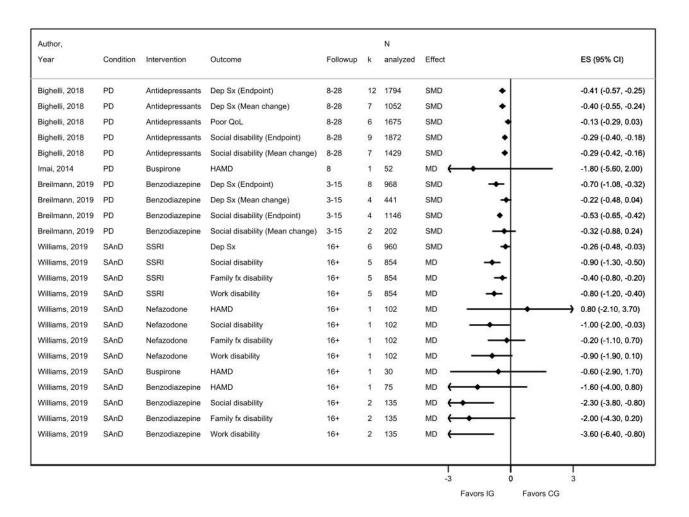
Abbreviations: CI = confidence interval; GAD = generalized anxiety disorder; PD = panic disorder; SMD = standardized mean difference; SNRI = Serotonin and norepinephrine reuptake inhibitor; SSRI = selective serotonin reuptake inhibitor.

Figure 35. Forest Plot of Odds Ratios for Group Differences in the Odds of Treatment Response With Pharmacological Treatment of Anxiety Compared to Placebo (KQ4)



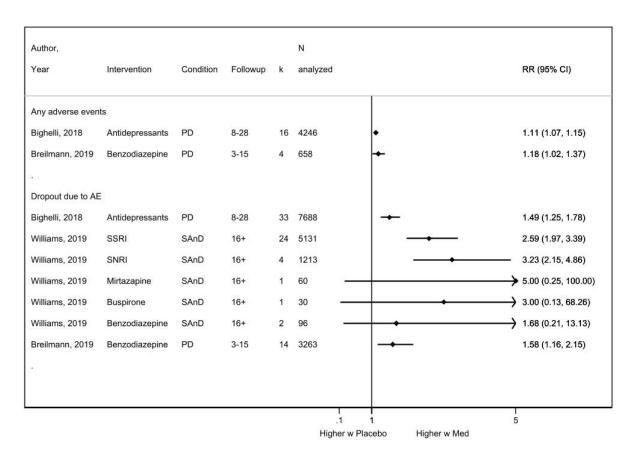
Abbreviations: CI = confidence interval; GAD = generalized anxiety disorder; MDD = major depressive disorder; PD = panic disorder; RoB = risk of bias; RR = relative risk; SaND = social anxiety disorder; SNRI = Serotonin and norepinephrine reuptake inhibitor; SSRI = selective serotonin reuptake inhibitor.

Figure 36. Forest Plot of Groups in Other Outcomes for Pharmacologic Treatment of Anxiety Compared to Placebo (KQ4)



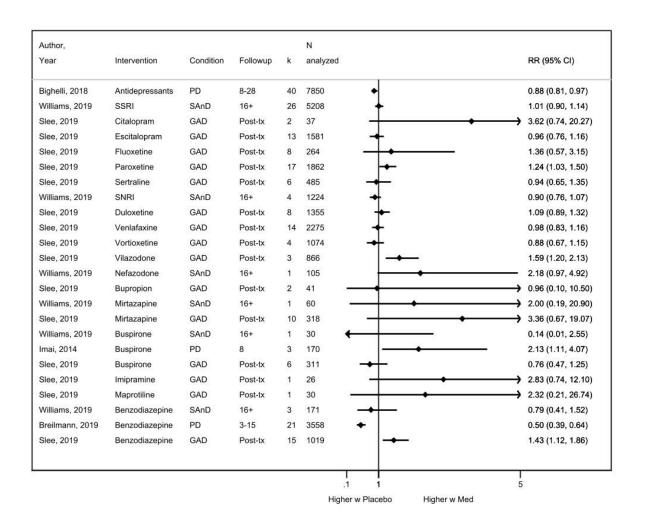
Abbreviations: CG = control group; CI = confidence interval; ES = effect size; HAMD = Hamilton Rating Scale for Depression; IG = intervention group; MD = mean difference; MDD = major depressive disorder; PD = panic disorder; QoL = quality of life; SaND = social anxiety disorder; SNRI = Serotonin and norepinephrine reuptake inhibitor; SSRI = selective serotonin reuptake inhibitor.

Figure 37. Forest Plot of Group Differences in Dropout Due to Adverse Events in ESRs With Pharmacological Treatment of Anxiety Compared to Placebo (KQ5)



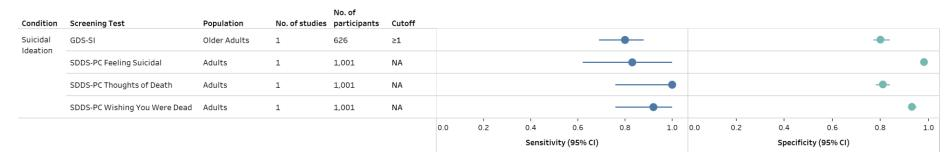
Abbreviations: AE = adverse event; CI = confidence interval; PD = panic disorder; RR = relative risk; SaND = social anxiety disorder; SNRI = Serotonin and norepinephrine reuptake inhibitor; SSRI = selective serotonin reuptake inhibitor.

Figure 38. Forest Plot of Group Differences in Dropout for Any Reason in ESRs With Pharmacological Treatment of Anxiety Compared to Placebo (KQ5)



Abbreviations: CI = confidence interval; GAD = generalized anxiety disorder; PD = panic disorder; RR = relative risk; SaND = social anxiety disorder; SNRI = Serotonin and norepinephrine reuptake inhibitor; SSRI = selective serotonin reuptake inhibitor.

Figure 39. Summary of Test Accuracy of Screening Tools to Detect High Risk of Suicide (KQ2)



Abbreviations: CI = Confidence interval; GDS-SI = Geriatric Depression Scale – Suicide Ideation; NA = Not applicable; SDDS-PC = Symptom Driven Diagnostic System for Primary Care.

Figure 40. Forest Plot of Proportion With a Suicide Attempt From the Suicide Prevention Trials (KQ4)

Study	Population	Interv.	Wks	n/N (%), IG	n/N (%), CG	OR (95%	CI)		
Mühlmann, 2021	General	CBT	32	22/196 (11.2)	22/206 (10.7)	1.06 (0.57,	1.98)	-	_
Simon, 2022	General	Care mgmt	78	172/6230 (3.3)	162/6187 (3.1)	1.06 (0.85,	1.31)		
Ward-Ciesielski, 2017	General	DBT	12	3/46 (6.5)	3/47 (6.4)	1.02 (0.20,	5.35)	8	
van Spijker, 2014	General	CBT	6	4/116 (3.4)	7/120 (5.8)	0.58 (0.16,	2.02)	-	_
Jobes, 2017	Military	CAMS	52	8/73 (11.1)	4/75 (5.3)	2.18 (0.63,	7.60)	¥2 <u>—</u>	-
Goodman, 2016	Veteran	DBT	26	3/46 (6.5)	5/45 (11.1)	0.56 (0.13,	2.49)		<u>r y</u> r
Katz, 2022	Veteran	Lithium	52	11/225 (4.3)	10/264 (3.8)	1.31 (0.54,	3.13)	 	-
Riblet, 2022	Veteran	Other	13	0/10 (0.0)	0/10 (0.0)	1.00 (0.02,	55.27) —		
Bruce, 2004	Older	Care mgmt	52	1/221 (0.4)	1/191 (0.5)	0.86 (0.05,	13.90)	-	<u> </u>
Pistorello, 2012	College	DBT	26	1/31 (4.5)	1/32 (4.0)	1.03 (0.06,	17.28)	4	
Davidson, 2006	With BPD	CBT	52	18/48 (37.0)	21/53 (46.0)	0.77 (0.29,	2.03)	-	
Linehan, 2006	With BPD	DBT	104	12/52 (23.1)	23/49 (46.7)	0.34 (0.14,	0.80)	-	
Overall						0.94 (0.73,	1.22)		
Heterogeneity: $\tau^2 = 0.02$	2, I ² = 11.179	$% H^{2} = 1.13$						Favors IG	Favors CG
Test of $\theta = 0$: $t(11) = -0$.50, p = 0.62							1 avois iO	i avois oo
							(C)	.1	1 10

Abbreviations: BPD = bipolar disorder; CAMS = Collaborative Assessment and Management of Suicidality; CBT = cognitive behavioral therapy; CG = control group; CI = Confidence interval; DBT = dialectical behavioral therapy; GDS-SI = Geriatric Depression Scale – Suicide Ideation; IG = intervention group; NA = Not applicable; OR = odds ratio; SDDS-PC = Symptom Driven Diagnostic System for Primary Care.

Figure 41. Forest Plot of Standardized Mean Difference in Change From Baseline of Continuous Suicidal Ideation Measures From the Suicide Prevention Trials (KQ4)

Study	Population	Interv.	Outcome	Wks	IG Mn(SD)	CG Mn(SD)	SMD (95% CI)	
van Spijker, 2014	General	СВТ	BSS	6	-4.5 (8.7)	-2.3 (6.6)	-0.28 (-0.54, -0.03)	
Ward-Ciesielski, 2017	General	DBT	SSI	12	-9.2 (7.7)	-10.2 (7.7)	0.13 (-0.34, 0.60)	-
Mühlmann, 2021	General	CBT	BSS	32	-9.6 (8.3)	-8 (8.3)	-0.19 (-0.38, 0.01)	
Torok, 2022	General	DBT	SIDAS	6	-7.9 (9.4)	-3.1 (8.8)	-0.52 (-0.71, -0.34)	
Franklin, 2016	General	TEC app	Days w suicidal ideation	4	-6.1 (12.2)	-4.3 (11.3)	-0.15 (-0.52, 0.22)	
Bush, 2017	Veteran	CBT	BSS	12	1 (2.7)	4 (2.8)	0.08 (-0.27, 0.44)	•
Pigeon, 2019	Veteran	CBT	C-SSRS	6	-6.9 (5.9)	-4.2 (5.5)	-0.47 (-1.03, 0.08)	-
Riblet, 2022	Veteran	Other	BSS	13	-3.9 (15.7)	.2 (9.1)	-0.31 (-1.15, 0.54)	
Pistorello, 2021	College	CAMS	SSI	13	-8.1 (5.9)	-6.4 (6.8)	-0.28 (-0.82, 0.27)	-
Kovac, 2002	College	Writing	ASIQ	6	7 (20.8)	-4.4 (15.8)	0.19 (-0.36, 0.75)	-
Pistorello, 2012	College	DBT	SBQ	26	-8.1 (16.9)	-9 (18)	0.06 (-0.43, 0.54)	-
Linehan, 2006	With BPD	DBT	SBQ	52	-21.9 (22.7)	-27.1 (24.3)	0.22 (-0.17, 0.61)	=
Overall							-0.15 (-0.31, 0.02)	•
Heterogeneity: $\tau^2 = 0.04$	4, I ² = 54.75%	$\%, H^2 = 2.2$	1					Favors IG Favors CG
Test of $\theta = 0$: $t(11) = -2$.00, p = 0.07							1 avois io Tavois Co
								-3 0 3

Note: "IG/CG Mn(SD)" show change from baseline in the native units of the measures reported.

Abbreviations: ASIQ = Adult Suicidal Ideation Questionnaire; BPD = bipolar disorder; BSS = Beck Scale for Suicide ideation; CBT = cognitive behavioral therapy; CG = control group; CI = Confidence interval; C-SRRS = Columbia-Suicide Severity Rating Scale; DBT = dialectical behavioral therapy; IG = intervention group; SBQ = Suicide Behaviors Questionnaire; SD = standard deviation; SMD = standardized mean difference; SSI = Scale for Suicidal Ideation.

Figure 42. Forest Plot of Depression Symptom Severity Scores From the Suicide Prevention Trials (KQ4)

Study	Population	Interv.	Outcome	Wks	IG Mn(SD)	CG Mn(SD)	SMD (95%	CI)		
Torok, 2022	General	DBT	PHQ-9	6	-4.1 (6.1)	-3.1 (6.1)	-0.17 (-0.35,	0.01)		
Ward-Ciesielski, 2017	General	DBT	PHQ-9	12	-3.7 (6.5)	-4.2 (6.5)	0.07 (-0.39,	0.54)	+	2
Mühlmann, 2021	General	CBT	HAM-D	32	-5.2 (5.1)	-4.3 (5.3)	-0.18 (-0.38,	0.01)		l e
van Spijker, 2014	General	CBT	BDI-II	6	-3.9 (10.1)	-1.8 (8.8)	-0.22 (-0.48,	0.03)		
Pigeon, 2019	Veteran	CBT	PHQ-9	6	-9 (4.9)	-3.9 (5.3)	-0.99 (-1.57,	-0.41)	-	
Bruce, 2004	Older	Care management	HAM-D	35	-8.2 (6.8)	-6.2 (6.8)	-0.29 (-0.45,	-0.13)		
Kovac, 2002	College	Writing	ZSDS	6	-2.9 (10.2)	-1.2 (8.9)	-0.18 (-0.73,	0.37)	-	_
Pistorello, 2012	College	DBT	BDI-II	26	-15.8 (8.9)	-9.9 (14)	-0.50 (-0.99,	-0.00)	-	
Linehan, 2006	With BPD	DBT	HAM-D	52	-6.2 (6.7)	-4.7 (7.8)	-0.21 (-0.59,	0.18)	-	
Borschmann, 2013	With BPD	Crisis plan	HADS-D	26	-1.6 (5)	-1.3 (4)	-0.06 (-0.53,	0.40)		- a
McMain, 2017	With BPD	DBT	BDI-II	32	-4.7 (14.2)	-7.2 (14.1)	0.17 (-0.25,	0.60)	8	4
Overall							-0.22 (-0.33,	-0.10)		
Heterogeneity: $\tau^2 = 0.00$	$0, I^2 = 0.00\%$	$H^2 = 1.00$							Favora IC	Favors CG
Test of θ = 0: t(10) = -4.	.17, p = 0.00								ravois iG	ravois CG
								-	-3 (3

Note: "IG/CG Mn(SD)" show change from baseline in the native units of the measures reported.

Abbreviations: BDI = Beck Depression Inventory; BPD = bipolar disorder; CBT = cognitive behavioral therapy; CG = control group; CI = Confidence interval; DBT = dialectical behavioral therapy; HADS-D = Hospital Anxiety and Depression Scale — Depression; HAM-D = Hamilton Rating Scale for Depression; IG = intervention group; PHQ = Patient Health Questionnaire; SD = standard deviation; SMD = standardized mean difference; ZSDS = Zung Self-rating Depression Scale.

Table 1. Percent of U.S. Adults With a Major Depressive Episode in the Past Year, 2019

Category	Total (2019)	Male (2019)	Female (2019)
Total	7.8	6.0	9.6
Age, yrs			
18-25	15.2	11.1	19.4
26-49	8.9	6.6	11.1
50 or Older	4.7	3.8	5.6
65 or Older	3.3	3.0	3.5
Hispanic origin and race			
Not Hispanic or Latino	8.0	NR	NR
White	8.5	NR	NR
Black or African American	6.3	NR	NR
American Indian or Alaska Native	9.4	NR	NR
Native Hawaiian or Pacific	3.5	NR	NR
Islander			
Asian American	4.7	NR	NR
Two or more races	13.7	NR	NR
Hispanic or Latino	6.8	NR	NR

Source: SAMHSA, Center for Behavioral Health Statistics and Quality, National Survey on Drug and Health, 2019. 455

Abbreviation: NR = not reported.

Table 2. 12-Month Prevalence of DSM-IV/WMH-CIDI Disorders by Sex and Cohort (n=9,282)⁴⁵⁶

Demographic characteristic	Any anxiety disorder, %	Panic disorder	Generalized anxiety disorder	Social phobia*		
Total	19.1	2.7	2.7	7.1		
Gender						
Male	14.3	1.6	1.9	6.1		
Female	23.4	3.8	3.4	8.0		
Age	Age					
18-29	22.3	2.8	2.0	9.1		
30-44	22.7	3.7	3.5	8.7		
45-59	20.6	3.1	3.4	6.8		
60+	9.0	0.8	1.5	3.1		

^{*}Social phobia was the term used at the time of the original survey and was replaced by the term "Social Anxiety Disorder."

Abbreviations: DSM-IV = Diagnostic and Statistical Manual of Mental Disorders, 4th edition; WMH-CIDI = World Health Organization World Mental Health Composite International Diagnostic Interview.

Table 3. Annual Number and Age-Adjusted* Rate of Suicide[†] per 100,000 Population, National Vital Statistics System, United States, 2019³⁷

Demographic characteristic	Total no. (rate)	Male no. (rate)	Female no. (rate)
Total	47,511 (13.9)	37,256 (22.4)	10,255 (6.0)
Age group, yrs			
10-14	534 (2.6)	331 (3.1)	203 (2.0)
15-24	5,954 (14.0)	4,800 (22.0)	1,154 (5.5)
25-34	8,059 (17.5)	6,533 (28.0)	1,526 (6.8)
35-44	7,525 (18.1)	5,815 (28.0)	1,526 (6.8)
45-54	8,012 (19.6)	5,856 (29.0)	2,156 (10.4)
55-64	8,238 (19.4)	6,290 (30.7)	1,948 (8.9)
65-74	4,867 (15.5)	3,882 (26.4	985 (5.9)
75-84	2,977 (18.6)	2,567 (36.7)	410 (4.6)
≥85	1,329 (20.1)	1,171 (49.3)	158 (3.7)
Hispanic origin and race		·	
White	37,428 (17.7)	29,382 (28.1)	8,046 (7.7)
Black or African American	3,115 (7.5)	2,491 (12.5)	624 (2.9)
American Indian/Alaska Native	546 (22.5)	401 (33.0)	145 (12.1)
Native Hawaiian/Pacific Islander	90 (14.4)	72 (22.1)	18 (-)
Asian	1,342 (6.7)	950 (10.1)	392 (3.7)
Multiracial	527 (8.8)	405 (14.2)	122 (3.9)
Hispanic	4,331 (7.3)	3,445 (11.6)	886 (3.0)
Unknown	132 (-)	110 (-)	22 (-)

Table 4. Percent of U.S. Adults With Serious Thoughts of Suicide/a Suicide Attempt and in the Past Year, 2019⁴⁵⁵

Demographic characteristic	Aged 18+ (2019)	Aged 18-25 (2019)	Aged 26-49 (2019)	Aged 50+ (2019)
Total	4.8 / 0.6	11.8 / 1.8	5.3 / 0.6	2.4 / 0.2
Gender				
Male	4.5 / 0.4	9.8 / 1.3	4.8 / 0.5	2.5 / 0.1
Female	5.1 / 0.7	13.7 / 2.3	5.8 / 0.6	2.3 / 0.3
Hispanic origin and race	Hispanic origin and race			
Not Hispanic or Latino	4.8 / 0.5	12.3 / 2.0	5.4 / 0.6	2.4 / 0.2
White	5.0 / 0.5	13.1 / 1.8	5.9 / 0.5	2.6 / 0.2
Black or African American	4.0 / 0.8	10.0 / 2.4	4.3 / 0.9	1.4 / 0.1
American Indian/Alaska Native	5.1 / 0.5	11.4 / 1.8	5.0 / 0.6	*
Native Hawaiian/Pacific Islander	2.3 / 0.4	*	0.9 / 0.1	*
Asian	3.6 / 0.4	9.1 / 2.0	3.5 / 0.2	1.6 / *
Two or more races	6.9 / 1.5	15.9 / 4.5	6.9 / 1.2	* / 0.1
Hispanic or Latino	5.0 / 0.6	10.0 / 1.2	4.9 / 0.6	2.2 / 0.2

^{* =} low precision.

Table 5. Most Commonly Used and Recommended Depression, Anxiety, and Suicide Risk Screening Tools for Relevant Patient Populations

Condition	Instrument	No. of items (range of scores)	Typical cut-points
Depression	Patient Health Questionnaire—Depression (PHQ-9) ^{269, 457} (2-item version is also available) ⁴⁵⁸	9 (0 to 27)	<5 = minimal 5 to 9 = mild 10 to 14 = moderate 15 to 19 = moderately severe 20 to 27 = severe
	Patient Health Questionnaire—Panic Disorder (PHQ-PD) ²⁶⁹	5 (NA, algorithm used)	NA, positive score is indicated if questions 3a–d are all answered with yes (sum score 4) in combination with four or more other items of question 4 answered with yes (sum score ≥4)
	Center for Epidemiologic Studies Depression Scale (CES-D) ^{459, 460}	20 (0 to 60)	≥16
	Edinburgh Postnatal Depression Scale (EPDS) ⁴⁶¹	10 (0 to 30)	0 to 9 = mild distress 10 to 12 = moderate distress 13 = high likelihood of diagnosis
	Geriatric Depression Scale, 15-item (GDS Short Form) ⁴⁶²	15 (0 to 15)	≥6
Anxiety	Generalized Anxiety Disorder scale (GAD), 2-and 7-item versions ^{29, 270}	2 (0 to 6)	≥3
		7 (0 to 21)	0 to 4 = minimal 5 to 9 = mild 10 to 14 = moderate 15 to 21 = severe
	EPDS-Anxiety subscale ⁴⁶³	3 0 to 9	≥6
	Geriatric Anxiety Scale (GAS),464 GAS-10	30 (0 to 75)	NR
		10 (0 to 30)	NR
	Geriatric Anxiety Inventory (GAI), ⁴⁶⁵ GAI- Short Form (GAI-SF) ⁴⁶⁶	20 (0 to 20)	≥11
		5 (0-5)	≥3

Table 5. Most Commonly Used and Recommended Depression, Anxiety, and Suicide Risk Screening Tools for Relevant Patient Populations

Condition	Instrument	No. of items (range of scores)	Typical cut-points
Depression and	Patient Health Questionnaire—Anxiety-	16	0 to 9 = minimal
anxiety	Depression Scale (PHQ-ADS) ⁴⁶⁷	(0 to 48)	10 to 19 = mild
	(Combination of the PHQ-9 and GAD-7)		20 to 29 = moderate
			30 to 48 = severe
Suicide risk	PHQ-9 suicide item ^{269, 457}	1	1
		(0 to 1)	
	Columbia-Suicide Severity Rating Scale (C-	6	NA, 4 levels of risk with different clinical
	SSRS) ⁴⁶⁸	(NA, algorithm used)	actions
	SAD PERSONS Scale ⁴⁶⁹	10	0 to 4 = low
		(0 to 10)	5 to 6 = moderate
			7 to 10 = high
	Manchester Self-Harm Rule ⁴⁷⁰	4	Yes to any item
		(NA)	
	ReACT Self-Harm Rule ⁴⁷¹	4	Yes to any item
		(NA)	
	Beck Hopelessness Scale ⁴⁷²	20	0 to 3 = normal
		(0 to 20)	4 to 8 = mild hopelessness
			9 to14 = moderate hopelessness
			>14 = severe hopelessness
	SAFE-T ⁴⁷³	NA, semi-structured	Assessment of risk level (Low,
		assessment	Moderate, or High) based on clinical
			judgement, after completing proposed
			steps 1 through 3

Abbreviations: EPDS-Anxiety subscale = Edinburgh Postnatal Depression Scale - Anxiety subscale; NA = not applicable; NR = not reported; SAD PERSONS = Sex, Age, Depression, Previous attempt, Ethanol abuse, Rational thinking loss, Social supports lacking, Organized plan, No spouse, Sickness; SAFE-T = Suicide Assessment Five-step Evaluation and Triage.

Table 6. Pharmacotherapy Treatment

Drug class	Generic names
Selective serotonin reuptake inhibitors (SSRIs)	Citalopram, escitalopram, fluoxetine, fluvoxamine (CR), paroxetine (CR), sertraline
Selective serotoninin norephinephrine re- uptake inhibitors (SNRI)	Desvenlafaxine, duloxetine, levomilnacipran, milnacipran, venlafaxine (XR)
Atypical agents	Bupropion, mirtazapine
Serotonin modulators	nefazodone, trazodone, vilazodone, vortioxetine
Tricyclic and tetracyclic	Amitriptyline, amoxapine, clomipramine, desipramine,
antidepressants	doxepin, imipramine, ma protiline, nortriptyline, protriptyline, trimipramine
Azapirone	Buspirone
Neuroactive steroid gamma-aminobutyric acid (for perinatal depression only)	Brexanolone
Antimanic agents (for suicide risk only)	Lithium
Benzodiazepines (for anxiety only)	Alprazolam, chlordiazepoxide, clonazepam, clorazepate, diazepam, estazolam, flurazepam, lorazepam, midazolam, oxazepam, temazepam, triazolam, quazepam

Abbreviations: CR = controlled release; XR = extended release.

Table 7. Other Relevant Guidelines on Screening for Depression, Anxiety, and Suicide

Condition	Organization, year	Recommendation(s)
Depression	American Academy of Family Physicians (AAFP), 2018 American Academy of Pediatrics (AAP), 2019	The AAFP recommends screening for depression in the general adult population. Screening must be implemented with adequate systems in place to ensure accurate diagnosis, effective treatment, and appropriate followup. Pregnant women should be screened for depression at least once during the perinatal period using a validated screening instrument such as the Edinburgh Postnatal Depression Scale or the PHQ-9. Consider screening at least once during pregnancy and again 4 to 8 weeks after delivery. These recommendations are based on the 2016 USPSTF recommendation. The AAP recommends that pediatricians screen mothers for postpartum depression at the infant's 1-, 2-, and 4-month visits.
	American College of Physicians (ACP), 2013	The ACP recommends clinicians screen for depression as the first step in a systematic evaluation of mood disorders in all adults. Adults who are postpartum, have a personal or family history of depression, or have comorbid medical illnesses are at increased risk. The ACP states the PHQ-2 is a widely used and efficient screening tool for depression. ⁴⁷⁴
	American College of Preventive Medicine (ACPM), 2009	ACPM recommends universal screening for depression for all adults and that the earliest and best opportunities to identify depression are in the clinics of primary care providers. 116
	American College of Obstetricians and Gynecologists (ACOG), 2018	ACOG recommends that all obstetrician—gynecologists and other obstetric care providers complete a full assessment of mood and emotional well-being (including screening for postpartum depression and anxiety with a validated instrument) during the comprehensive postpartum visit for each patient. If a patient is screened for depression and anxiety during pregnancy, additional screening should then occur during the comprehensive postpartum visit. There is evidence that screening alone can have clinical benefits, although initiation of treatment or referral to mental health care providers offers maximum benefit. ⁵ All patients with depression should be evaluated for suicidal thinking and previous suicide attempts; this evaluation is best done by direct questioning. If a woman has specific plans or significant risk of suicide, such as prior attempts or hopelessness, a mental health specialist should be consulted immediately. ⁴⁷⁵
	American Psychiatric Association (APA), 2018	All perinatal patients should be evaluated for depressive, anxiety, and psychotic disorders throughout the pregnancy and postpartum period. We recommend screening for depression with a validated screening tool twice during pregnancy, once in early pregnancy for pre-existing psychiatric disorders and once later in the pregnancy; we also recommend postpartum patients be screened for depression during pediatric visits throughout the first 6 months postpartum as recommended by the American Academy of Pediatrics. A systematic response to screening should be in place to ensure that psychiatric disorders are appropriately assessed, treated, and followed. ⁴⁷⁶
	Association of Women's Health,	All pregnant and postpartum women should be screened for mood and anxiety disorders. Nurses are in key positions to screen women, provide education regarding perinatal mood and anxiety disorders to pregnant and postpartum women and their families, and ensure appropriate treatment referrals. ⁴⁷⁷

Table 7. Other Relevant Guidelines on Screening for Depression, Anxiety, and Suicide

Condition	Organization, year	Recommendation(s)
	Obstetric and Neonatal Nurses (AWHONN), 2022	
	Canadian Task Force on Preventive Health Care (CTFPHC), 2013	The CTFPHC recommends against routinely screening for depression in adults who are at average risk of depression or in subgroups of the population who may be at increased risk of depression. ¹²⁰
	Centre of Perinatal Excellence (COPE), 2017	COPE endorses using the Edinburgh Postnatal Depression Scale (EPDS) to screen for a possible depressive disorder in the perinatal period and to arrange further assessment of perinatal women with an EPDS score ≥13. The recommended timeline for screening is as follows: ¹²⁴
		ii. Complete the first antenatal screening as early as practical in pregnancy and repeat screening at least once later in pregnancy. iii. Complete the first postnatal screening 6–12 weeks after birth and repeat screening at least once in the first postnatal year. iv. For a woman with an EPDS score between 10 and 12, monitor and repeat the EPDS in 2–4 weeks as her score may increase subsequently. v. Repeat the EPDS at any time in pregnancy and in the first postnatal year if clinically indicated.
	Community Preventive Services Task Force (CPSTF), 2010	The CPSTF recommends collaborative care for managing depressive disorders, which includes improving the routine screening and diagnosis of depressive disorders and increasing provider use of evidence-based protocols for proactive management of diagnosed depressive disorders. The CPSTF recommends primary providers actively screen for and diagnose depressive disorders, initiate treatment for depression, and refer patients to mental health specialists as needed. ¹¹⁷
	National Institute for Health and Care Excellence (NICE), 2009	NICE encourages providers to conduct a brief, question-based screener to patients who may have depression; if patients answer "yes" to either question, providers should refer the patient to a mental health provider or conduct further screening using a validated tool, such as the PHQ-9 or HADS. 121, 478
	Institute for Clinical Systems	ICSI endorses universal screening for suspected depression based on patient presentation, risk factors, and special populations (e.g., pregnant and postpartum persons, individuals with cognitive impairment). ICSI recommends the use of a standardized screening instrument (such as the PHQ-9) and use of DSM-5 criteria. 118

Table 7. Other Relevant Guidelines on Screening for Depression, Anxiety, and Suicide

Condition	Organization, year	Recommendation(s)
	Improvement (ICSI), 2016	
	UK National Screening Committee (NSC)	UK NSC does not recommend screening for depression in adults or in new mothers. 479
	VA/DoD, 2022	The VA/DoD suggest that all patients not currently receiving treatment for depression be screened for depression. If screening results are positive, followup should be standard clinical practice. States that providers may use any validated instrument for appropriate populations, but the PHQ-2 is recommended within the VA and DoD. Recommends pregnant and postpartum women be screened for depression during their initial antenatal and postnatal visits; in addition, states screening to be repeated in the postpartum period at 4 to 6 weeks and 3 to 4 months after birth.PHQ-2 and PHQ-9 are the primary recommended screening and assessment tools in older populations. ¹¹⁹
Anxiety	National Institute for Health and Care Excellence (NICE), 2011	NICE encourages providers to be alert to possible anxiety disorders in patients and to consider asking the person about their feelings of anxiety and their ability to stop or control worry, using the 2-item Generalized Anxiety Disorder scale. NICE includes next steps depending on GAD-2 responses. ¹²⁵
	Centre of Perinatal Excellence (COPE), 2017	COPE advises providers to include anxiety screening in the broader clinical assessment of all perinatal women due to its high prevalence. As part of the clinical assessment, use anxiety items from other screening tools (e.g., EPDS items 3, 4, and 5; DASS anxiety items and K-10 items 2, 3, 5, and 6) and relevant items in structured psychosocial assessment tools (e.g., ANRQ). ¹²⁴
	American College of Obstetricians and Gynecologists (ACOG), 2018	ACOG recommends that all obstetrician—gynecologists and other obstetric care providers complete a full assessment of mood and emotional well-being (including screening for postpartum depression and anxiety with a validated instrument) during the comprehensive postpartum visit for each patient. If a patient is screened for depression and anxiety during pregnancy, additional screening should then occur during the comprehensive postpartum visit. There is evidence that screening alone can have clinical benefits, although initiation of treatment or referral to mental health care providers offers maximum benefit. ⁵
	American Psychiatric Association (APA), 2018	All perinatal patients should be evaluated for depressive, anxiety, and psychotic disorders throughout the pregnancy and postpartum period. We recommend screening for depression with a validated screening tool twice during pregnancy, once in early pregnancy for pre-existing psychiatric disorders and once later in the pregnancy; we also recommend postpartum patients be screened for depression during pediatric visits throughout the first 6 months postpartum as recommended by the American Academy of Pediatrics. A systematic response to screening should be in place to ensure that psychiatric disorders are appropriately assessed, treated, and followed. ⁴⁷⁶

Table 7. Other Relevant Guidelines on Screening for Depression, Anxiety, and Suicide

Condition	Organization, year	Recommendation(s)
	Association of Women's Health, Obstetric and Neonatal Nurses (AWHONN), 2022	All pregnant and postpartum women should be screened for mood and anxiety disorders. Nurses are in key positions to screen women, provide education regarding perinatal mood and anxiety disorders to pregnant and postpartum women and their families, and ensure appropriate treatment referrals. ⁴⁷⁷
	Women's Preventive Services Initiative (WPSI), 2020	The WPSI recommends considering screening adolescents (≥13 years) and adult women (including pregnant and postpartum women) who have not been recently screened for anxiety. Clinical judgment should be used to determine screening frequency in those without a diagnosis of anxiety. ⁴⁸⁰
Suicide risk	Department of Veterans Affairs and the Joint Commission, 2019	The VA and Joint Commission both endorse universal screening to identify individuals at-risk of suicidal behavior (the PHQ-9, item 9, is recommended). They also recommend an assessment of risk factors as part of a comprehensive evaluation of suicide risk. 127, 128
	Canadian Coalition for Seniors' Mental Health, 2006	Healthcare providers should assess for suicide risk. 129
	Michigan Quality Improvement Consortium, 2019	The Michigan Quality Improvement Consortium recommends to assess risk of suicide in individuals diagnosed with a depressive disorder at each encounter addressing depression until patient is treated to remission. ¹³⁰ It also recommends education and counseling for suicide threats among parents, children, and adolescents, as well as annual screening for psychological, behavioral, depression, and suicide among those ages 10 to 21 years. ⁴⁸¹

Abbreviations: ANRQ = ANtenatal Risk Questionnaire; DASS = Depression Anxiety Stress Scales; DoD = Department of Defence; DSM-5 = Diagnostic and Statistical Manual of Mental Disorders, 5th edition; EPDS = Edinburgh Postnatal Depression Scale; GAD-2 = generalized anxiety disorder 2-item scale; HADS = Hospital Anxiety and Depression Scale; PHQ = Patient Health Questionnaire; VA = Veterans Affairs.

Table 8. Characteristics of Depression Screening Studies (KQ1)

Author, Year	Quality rating	Study design (unscreened control?)	All have sx?	Study N	Broad population	Country	Specific population	FUP, wks	Screening approach	Condition criteria	Benefit (KQ1)	Harm (KQ3)
Bergus, 2005 ¹⁴⁹	Fair	RCT (No)	Yes	59	General adults	USA	Adult primary care patients in rural clinics screening positive for depression.	4, 10, 24	Screening results	PHQ-2 positive	X	
Bijl, 2003 ¹⁵⁴	Fair	Cluster RCT (No)	Yes	145	Older adults	NLD	Primary care patients age ≥55 years with MDD.	8, 26, 52	Screening results, GP training	GDS ≥5 and PRIME-MD interview positive	Х	
Callahan, 1994 ¹⁵⁵	Fair	Cluster RCT (No)	Yes	175	Older adults	USA	Medically indigent primary care patients age ≥60 years screening positive for depression.	4, 13, 26, 39	Screening results, treatment protocol	CES-D ≥16 and HAM-D ≥15	Х	
Glavin, 2010 ¹⁵⁸	Fair	CCT (No)	No	2,247	Postpartum	NOR	Postpartum patients age ≥ 18 years in participating municipality.	p13, p26	Screening results, redesigned postpartum care	NA (all included)	X	
Jarjoura, 2004 ¹⁵⁰	Fair	RCT (No)	Yes	61	General adults	USA	Primary care patients age ≥18 years screening positive for depression and not	26, 52	Screening results, treatment protocol	Positive response on the PRIME- MD	X	

Table 8. Characteristics of Depression Screening Studies (KQ1)

Author, Year	Quality rating	Study design (unscreened control?)	All have sx?	Study N	Broad population	Country	Specific population	FUP, wks	Screening approach	Condition criteria	Benefit (KQ1)	Harm (KQ3)
							currently receiving or seeking mental health treatment.					
Kroenke, 2018 ¹⁶⁵	Good	RCT (No)	Yes	300	General adults	USA	Primary care patients age ≥18 years screening positive for sleep, pain, anxiety, depression, or fatigue symptoms.	13	Screening results	Scored ≥4 (out of 10) on anxiety, depression, sleep, fatigue, or pain sx	Х	
Leung, 2011 ¹⁵⁹	Good	RCT (Yes)	No	462	Postpartum	HKG	Patients at 8 weeks postpartum at participating maternal health centers.	p26, p78	Screening	NA (all included)	X	X
MacArthur, 2002 ¹⁶⁰	Fair	Cluster RCT (Yes)	No	2,064	Postpartum	GBR	General practice patients at 4 weeks postpartum.	p17	Screening, midwife training in depression care	NA (all included)	Х	
Morrell, 2009 ¹⁶¹	Fair	Cluster RCT (No)	No	3,449	Postpartum	GBR	Adults age ≥18 years at 6 weeks postpartum at	p26	Screening results, health visitor- delivered counseling	NA (all included)	Х	

Table 8. Characteristics of Depression Screening Studies (KQ1)

Author, Year	Quality rating	Study design (unscreened control?)	All have sx?	Study N	Broad population	Country	Specific population	FUP, wks	Screening approach	Condition criteria	Benefit (KQ1)	Harm (KQ3)
							participating practices.					
Rost, 2001 ¹⁵¹	Good	Cluster RCT (No)	Yes	479	General adults	USA	Primary care patients age ≥18 years screening positive for depression.	26, 52, 104	Screening results, provider training and supports	WHO-CIDI- positive and IDD ≥5	X	
van der Weele, 2012 ¹⁵⁶	Good	Cluster RCT (No)	Yes	239	Older adults	NLD	Adults age ≥75 years registered at participating practices screening positive for untreated depression.	26, 52	Screening results, referral for stepped care	GDS-15 ≥5	Х	
van der Zee, 2017 ¹⁶²	Fair	CCT (Yes)	No	3,089	Postpartum	NLD	Patients at 2–3 weeks postpartum visiting participating well-child care centers.	p39, p52	Screening, PCP training and supports	NA (all included)	X	
Wells, 2000 ¹⁵²	Fair	Cluster RCT (No)	Yes	1,356	General adults	USA	Primary care patients age ≥18 years screening positive for depression.	26, 52, 104, 290	IG1: Screening results, PCP training and supports, tx	Positive on WHO CIDI- 2	Х	

Table 8. Characteristics of Depression Screening Studies (KQ1)

Author, Year	Quality rating	Study design (unscreened control?)	All have sx?	Study N	Broad population	Country	Specific population	FUP, wks	Screening approach	Condition criteria	Benefit (KQ1)	Harm (KQ3)
	Fair	Cluster RCT (No)	Yes	1,356	General adults	USA	Primary care patients age ≥18 years screening positive for depression.	26, 52, 104, 290	IG2: Screening results, PCP training and supports, CBT	Positive on WHO CIDI- 2	X	
	Fair	Cluster RCT (No)	Yes	1356	General adults	USA	Primary care patients age ≥18 years screening positive for depression.	26, 52, 104, 290	IG3: Screening results, PCP training and supports, medication adherence	Positive on WHO CIDI- 2	X	
Whooley, 2000 ¹⁵⁷	Fair	Cluster RCT (No)	Yes	331	Older adults	USA	Primary care patients age ≥65 years screening positive for depression.	104	Screening results, brief provider training	GDS ≥6	X	
Wickberg, 2005 ¹⁶³	Fair	Cluster CCT (No)	No	669	Pregnant	SWE	Pregnant patients registered at participating prenatal care centers.	g36	Screening results, brief midwife training	NA (all included)	Х	

Table 8. Characteristics of Depression Screening Studies (KQ1)

Author, Year	Quality rating	Study design (unscreened control?)	All have sx?	Study N	Broad population	Country	Specific population	FUP, wks	Screening approach	Condition criteria	Benefit (KQ1)	Harm (KQ3)
Williams, 1999 ¹⁵³	Fair	RCT (Yes)	No	969	General adults	USA	Adult primary care patients.	13	IG1: Case- finding (1- or 20-item)	NA (all included)	X	
	Fair	RCT (Yes)	No	969	General adults	USA	Adult primary care patients.	13	IG2: Case- finding (20- item)	NA (all included)	X	
	Fair	RCT (Yes)	No	969	General adults	USA	Adult primary care patients.	13	IG3: Case- finding (1- item)	NA (all included)	X	
Yawn, 2012 ¹⁶⁴	Fair	Cluster RCT (No)	No	2,343	Postpartum	USA	Patients aged ≥18 years, 5-12 weeks postpartum, receiving care at the participating family practice.	p52	Screening results, provider training and supports	NA (all included)	X	

Abbreviations: CBT = cognitive behavioral therapy; CCT = controlled clinical trial; CES-D = Center for Epidemiologic Studies Depression scale; FUP = followup; GBR = Great Britain; GDS = Geriatric Depression Scale; GP = general practice; HAM-D = Hamilton Rating Scale for Depression; HKG = Hong Kong; IDD = Inventory to Diagnose Depression; IG1 = intervention group 1; IG2 = intervention group 2; IG3 = intervention group 3; MDD = major depressive disorder; NA = not applicable; NLD = Netherlands; NOR = Norway; PCP = primary care provider; PHQ = Patient Health Questionnaire; PRIME-MD = Primary Care Evaluation of Mental Disorders; RCTs = randomized controlled trials; SWE = Sweden; sx = symptoms; tx = treatment; USA = United States of America; WHO CIDI = World Health Organization Composite International Diagnostic Interview; WHO CIDI-2 = World Health Organization World Mental Health Composite International Diagnostic Interview.

Table 9. Summary of Meta-Analysis Results for Depression Outcomes Among Depression Screening Studies (KQ1)

Outcome	No. studies (n analyzed)	Type of effect	Pooled result (95% CI)*	l², %	Tau ²	Range of effects [†]	Median (IQR) effects [†]
Prevalence (me	t criteria for dep	ression or scor	e above cutoff)	•	•		
All studies	8 (10,244)	OR	0.60 (0.50 to 0.73)	0	0.0	0.30 to 1.11	0.67 (0.47 to 0.80)
						ARD: -9.1 to +1.4	ARD: -5.2 (-6.8 to -2)
General	1 (218)	OR	0.67 (0.37 to 1.21)	NA	NA	0.67 ARD: -9	NA (1 effect total)
Older	1 (206)	OR	0.70 (0.38 to 1.26)	NA	NA	0.70 to 0.80 ARD: -8 to -5	NA (2 effects total)
Postpartum	5 (9,202)	OR	0.54 (0.40 to 0.73)	25.6	0.02	0.30 to 1.11 ARD: -9.1 to +1.4	0.50 (0.40 to 0.67) ARD: -5.2 (-6.1 to -1.9)
Pregnant	1 (618)	OR	0.80 (0.48 to 1.35)	NA	NA	0.80 ARD: -2	NA (1 effect total)
Remission (did i	not meet criteria	for depression	or score below cutoff.	among t	hose with	symptoms at baseline)	
All studies	8 (2,302)	OR	1.58 (1.23 to 2.02)	0	0	0.81 to 4.81	1.41 (1.14 to 1.95)
	, ,		,			ARD: -18 to +33.8	ARD: 7.2 (2.9 to 15.2)
General	3 (1,396)	OR	1.52 (1.41 to 1.63)	0	0	0.81 to 4.06 ARD: -5 to +33	1.41 (1.14 to 1.70) ARD: 7.7 (3 to 14)
Older	2 (259)	OR	0.97 (0.21 to 4.41)	0	0	0.83 to 2.49 ARD: -18 to +5	1.14 (0.89 to 1.33) ARD: -0.6 (-4.7 to +3)
Postpartum	2 (562)	OR	1.83 (0.27 to 12.27)	0	0	1.67 to 2.34 ARD: 11.7 to 19	2.34 (1.67 to 2.34) ARD: 17.7 (11.7 to 19)
Pregnant	1 (85)	OR	4.81 (1.81 to 12.80)	NA	NA	4.81 ARD: 33.8	NA (1 effect total)
Combined reduc	ced depression [‡]			•	•		
All studies	16 (8,448)	OR	1.63 (1.37 to 1.95)	0.5	0	§	§
General	5 (1,675)	OR	1.53 (1.38 to 1.70)	0	0	§	§
Older	4 (675)	OR	1.00 (0.56 to 1.78)	15.2	0.02	§	§
Postpartum	6 (6,013)	OR	1.98 (1.60 to 2.43)	0	0	§	§
Pregnant	1 (85)	OR	4.81 (1.81 to 12.80)	NA	NA	§	§
Symptom sever	ity (change in de	epression symp	otom scores)				
All studies	9 (5,543)	Mean difference in change	-1.0 (-2.3 to 0.3)	74.4	1.1	-8.2 to +2.6	-1 (-2.5 to +0.3)
All studies	6 (3,790)	SMD	09 (-0.36 to 0.18)	79.6	0.04	NR	NR

^{*}Effect based on restricted maximum likelihood model with the Knapp-Hartung adjustment for small samples.

[†]Range of effects for all study arms, subgroup analyses, and timepoints (i.e., not limited to records in the meta-analysis).

[‡]As available, selected depression remission or scoring below a cutoff first, depression prevalence or scoring above a cutoff (reversed) second, and depression response third.

Table 9. Summary of Meta-Analysis Results for Depression Outcomes Among Depression Screening Studies (KQ1)

§Not shown because reversal of results from some studies creates misleading ARD values.

Abbreviations: ARD = absolute risk difference; CI = confidence interval; IQR =interquartile range; NA = not applicable; NR = not reported; OR = odds ratio; SMD = standardized mean difference.

Table 10. Summary of Participant Demographic Characteristics Among Studies of Depression Screening (KQ1): Weighted Mean (Number of Studies Reporting), Unless Otherwise Indicated

Population	No. of studies (No. US-based studies)	Total N	Mean age	% Women*	Race or ethnicity (US-based studies only [k=9])	Race or ethnicity, range of % of participants among US-based studies
All	17 (9)	18,437	38.2 (13)	93.6 (17)	Black: 17.6 (6) Asian/Asian-Amer: 7.5 (1) Native Amer/AN: NR (0) Hispanic/Latino: 25.4 (4) White: 51.3 (6)	Black: 7.1 to 51.2 Asian/Asian-Amer: NA Native Amer/AN: NA Hispanic/Latino: 4.5 to 59.3 White: 29 to 94.1
General	6 (6)	3,224	48.3 (6)	72.7 (6)	Black: 13.1 (3) Asian/Asian-Amer: NR (0) Native Amer/AN: NR (0) Hispanic/Latino: 25.4 (2) White: 51.3 (5)	Black: 7.1 to 49.3 Asian-Amer/PI: NA Native Amer/AN: NA Hispanic/Latino: 29.6 to 59.3 White: 29 to 94.1
Older	4 (2)	890	73.3 (4)	66.3 (4)	Black: 39.0 (2) Asian/Asian-Amer: 7.5 (1) Native Amer/AN: NR (0) Hispanic/Latino: 4.5 (1) White: 43.9 (1)	Black: 32.6 to 51.2 Asian-Amer/PI: NA Native Amer/AN: NA Hispanic/Latino: NA White: NA
Postpartum	6 (1)	13,654	29.9 (3)	100* (0)	Black: 18.0 (1) Asian/Asian-Amer: NR (0) Native Amer/AN: NR (0) Hispanic/Latino: 12.0 (1) White: NR (0)	NA
Pregnant	1 (0)	669	NR	100* (0)	NR	NA

^{*}Gender was not reported in studies of perinatal patients so participants are counted as women, recognizing that there may be some individuals who do not identify as women; non-binary/gender nonconforming categories were not reported in any studies.

Abbreviations: Amer = American; Native Amer/AN = Native American/Alaska Native; NA = not applicable; NR = not reported; US = United States.

Table 11. Summary of Intervention Components in Addition to Screening in Depression Screening Studies (KQ1)

Author, Year	Tng in Screening	Tng in Diagnosis	Tng in treatment		Generic handout	Pt- specific tx rec	Referral support	Sx monitoring	Monitoring med use	Med use counseling	Therapeutic approach	IG Num Sessions	PCP Role
General a	dults	•	•			•						•	
Bergus, 2005 ¹⁴⁹											NA	NA	Most/ all
Jarjoura, 2004 ¹⁵⁰			X	Х	X		Х				NA	NA	Most/ all
Kroenke, 2018 ¹⁶⁵											NR	NA	Most/ all
Rost, 2001 ¹⁵¹	Х	Х	Х	Х	X		Х	Х	Х	Х	NA	NA	Some
Wells, 2000 ¹⁵²		Х	Х	Х	Х		Х	Х	Х	Х	CBT, Medication management	NR	Some
Wells, 2000 ¹⁵²		X	X	Х	Х		Х	Х	Х	Х	CBT	NR	Some
Wells, 2000 ¹⁵²		Х	Х	Х	Х		Х	Х	Х	Х	Medication management	NR	Some
Williams, 1999 ¹⁵³											NA	NA	Most/ all
Williams, 1999 ¹⁵³											NA	NA	Most/ all
Williams, 1999 ¹⁵³											NA	NA	Most/ all
Older adu	Its			•	•								
Bijl, 2003 ¹⁵⁴	X	Х	X								NA	NA	Most/ all
Callahan, 1994 ¹⁵⁵				Х	Х	Х					PCP followup visits	3	Most/ all
van der Weele, 2012 ¹⁵⁶										X	СВТ	1-2 (home visits), 10 (group)	
Whooley, 2000 ¹⁵⁷		X	X	X							Psycho- education group	6 (group), 1 (booster group)	Some

Table 11. Summary of Intervention Components in Addition to Screening in Depression Screening Studies (KQ1)

Author, Year	Tng in Screening		trootmont	Generic tx guide	Generic	Pt- specific tx rec	Referral support	Sx monitoring	Monitoring med use	Med use counseling	Therapeutic approach	IG Num Sessions	PCP Role
Perinatal													
Glavin, 2010 ¹⁵⁸		X	X	X	X						Non- directive	≥1	None
Leung, 2011 ¹⁵⁹											Non- directive	NR	Most/ all
MacArthur, 2002 ¹⁶⁰			X	X							NA	NA	None
Morrell, 2009 ¹⁶¹		Х	Х	Х							CBT	≤8	None
van der Zee, 2017 ¹⁶²	Х			Х			Х				NA	NA	Some
Wickberg, 2005 ¹⁶³		Х	Х								NA	NA	None
Yawn, 2012 ¹⁶⁴	Х	Х	Х	Х	Х		Х	Х	Х	Х	NR	1-6 (median: 1)	Some

Abbreviations: CBT = cognitive behavioral therapy; IG = intervention group; NA = not applicable; NR = not reported; Num = number; PCP = primary care provider; pt = patient; sx = symptoms; Tng = training; tx = treatment.

Table 12. Characteristics of Primary Studies Examining Test Accuracy of the Geriatric Depression Scale for Detecting Depression (KQ2)

Author, year	Quality	Country	Brief population description	N Screened and analyzed	Diagnostic interview	Diagnostic criteria	Screening test	Condition
Alves Apostolo, 2018 ¹⁶⁶	Fair	Portugal	Older than 65 years*	139	Unspecified semi-structured interview	DSM-5	GDS-15	MDD
Blank, 2004 ¹⁶⁷	Fair	USA	60 years and older*	360	DIS	DSM-IV	GDS-15 GDS-30	MDD MDD
Broekman, 2011 ¹⁶⁸	Fair	Singapore	Regular social services users 60 years and older*	4253	SCID	DSM-IV	GDS-15 GDS-7	MDD MDD
Davison, 2009 ¹⁶⁹	Good	Australia	Assisted living residents*	168	SCID	DSM-IV	GDS-15	MDD
Eriksen, 2019 ¹⁷⁰	Fair	Norway	Community- dwelling adults 60 years and older	194	Unspecified structured interview	ICD-10	GDS-5	Any symptom of depression
Izal, 2010 ¹⁷¹	Fair	Spain	60 years or older	105	SCID	DSM-IV	GDS-5 GDS-10 GDS-15 GDS-30 GDS-R	MDD MDD MDD MDD MDD
Jung, 2019 ¹⁷²	Fair	The Republic of Korea	Outpatients 60 years and older*	385	MINI	DSM-IV	GDS-15	Minor and major depressive disorder MDD
Licht-Strunk, 2005 ¹⁷³	Fair	The Netherlands	Visiting the GP age 55 and older*	948	PRIME-MD	DSM-IV	GDS-15	MDD
Marc, 2008 ¹⁷⁴	Fair	USA	New admission age 65 years and older	492	SCID	DSM-IV	GDS-15	MDD
Pellas, 2021 ¹⁷⁵	Fair	Sweden	65 years and older	113	MINI	DSM-5	GDS-15	MDE

Table 12. Characteristics of Primary Studies Examining Test Accuracy of the Geriatric Depression Scale for Detecting Depression (KQ2)

Author, year	Quality	Country	Brief population description	N Screened and analyzed	Diagnostic interview	Diagnostic criteria	Screening test	Condition
Rait, 1999 ¹⁷⁶	Fair	UK	Community African Caribbean resident age 60 years or older	130	GMS-AGECAT	Geriatric Mental Scale	GDS-15	Score ≥3 (depression)
Shin, 2019 ¹⁷⁷	Fair	The Republic of Korea	60 years and older*	774	Unspecified structured interview	DSM-IV	GDS-15	MDD
Stefan, 2017 ¹⁷⁸	Fair	Romania	60 years and	172	Unspecified	DSM-IV	GDS-15	MDD
			older*		semi- structured interview		GDS-30	MDD
van Marwijk,	Fair	The	65 years and	586	DIS	DSM-IV	GDS-1	MDD
1995 ¹⁷⁹		Netherlands	older*				GDS-4	MDD
							GDS-10	MDD
							GDS-15	MDD
							GDS-30	MDD

^{*}Excluded participants with low cognitive function scores or with a diagnosis of major neurocognitive disorder or dementia.

Abbreviations: DIS = diagnostic interview schedule; DSM-IV = Diagnostic and Statistical Manual of Mental Disorders, 4th edition; DSM-5 = Diagnostic and Statistical Manual of Mental Disorders, 5th edition; GDS = Geriatric Depression Scale; GMS AGECAT = Geriatric Mental State-Automated Geriatric Examination for Computer Assisted Taxonomy; GP = general practice; ICD = International Statistical Classification of Diseases; MDD = major depressive disorder; MDE = major depressive episodes; MINI = Mini-International Neuropsychiatric Interview; N = number of participants; PRIME-MD = Primary Care Evaluation of Mental Disorders; SCID = Structured Clinical Interview for DSM Disorders; UK = United Kingdom; USA = United States of America.

Table 13. Characteristics of ESRs of Test Accuracy of Screening Tools to Detect Major Depression

Screening Test	Author, year	No. of studies	Reference standards	No. of participants	No. with depression (%)
PHQ-9 Linear	Negeri, 2021 ¹⁸⁸ *	100	Fully structured diagnostic interview Semi-structured diagnostic interview (excluding MINI), MINI	44,503	4,541 (10.2)
	Wang, 2021 ¹⁸⁵	4	Fully structured diagnostic interview Semi-structured diagnostic interview	2,344	85 (5.8) [†]
PHQ-9 Algorithm	He, 2020 ¹⁸¹ *	54	Fully structured diagnostic interview Semi-structured diagnostic interview (excluding MINI), MINI	16,688	2,091 (13)
PHQ-8	Wu, 2020 ¹⁸⁶ *	16,742	2,097 (12.5)		
PHQ-4	Harel, 2022 ¹⁸⁷ *	75	interview (excluding MINI), MINI Fully structured diagnostic interview Semi-structured diagnostic interview (excluding MINI), MINI	34,698	3,392 (9.8)
PHQ-2, PHQ- 2+PHQ-9	Levis, 2020 ¹⁸³ *	100	Fully structured diagnostic interview Semi-structured diagnostic interview (excluding MINI), MINI	44,318	4,572 (10.3)
Whooley	Bosanquet, 2015 ¹⁸⁰	10	Diagnostic interview	4,618	602 (13.0)
	Smith, 2022 ¹⁸⁹	5	Diagnostic interview	1,402	115 (9.6)
CES-D	Vilagut, 2016 ¹⁸⁴	28	Standardized diagnostic interview	10,617	807 (7.6)
EPDS	DS Levis, 2020 ^{183*} 58 Fully structured diagnostic interview Semi-structured diagnostic interview (excluding MINI), MINI			15,557	2,069 (13.3)

^{*} IPD meta-analysis.

Abbreviations: CES-D = Center for Epidemiologic Studies Depression scale; EPDS = Edinburgh Postnatal Depression Scale; MINI = Mini International Neuropsychiatric Interview; PHQ = Patient Health Questionnaire.

[†] k=3, n=1,465.

Table 14. Participant Characteristics for Studies of Test Accuracy of Depression Screening Instruments (KQ2)

Author, year	N analyzed	Major depressive disorder, n (%)	Mean age, years	Age range, years	% Women*	Race or ethnicity, %	SES
Alves Apostolo, 2018 ¹⁶⁶	139	23 (16.5)	78	65-96	60	NR	Mean education, years: 5.6
Blank, 2004 ¹⁶⁷	125	14 (11.2)	76.8	≥60	76	White: 90 Other: 10	Education, % 6th grade or less: 0 7-11th grade: 35 12th grade or more: 65 Annual income, %
							<10,000: 19 10-19,999: 52 20-29,999: 9 30-39,999: 11 ≥40,000: 9
Broekman, 2011 ¹⁶⁸	4,253	147 (3.5)	74	≥60	59	Asian: 100	NR
Davison, 2009 ¹⁶⁹	168	27 (16.1)	85	67-97	77	NR	NR
Eriksen, 2019 ¹⁷⁰	194	56 (28.9) [†]	73.4	≥60	74	NR	NR
Izal, 2010 ¹⁷¹	105	9 (8.6)	73	≥60	58	NR	NR
Jung, 2019 ¹⁷²	385	45 (11.7)	70.2	60-85	60.0	NR	Education, % <6 years: 45.0 6-12 years: 45.2 >12 years: 9.8 Self-reported SES, % High: 5.8 Middle: 71.1 Low: 22.1
Licht-Strunk, 2005 ¹⁷³	948	NA (13.7)‡	NR	≥55	64.5	NR	NR
Marc, 2008 ¹⁷⁴	492	71 (14.4)	78.3	≥65	65.1	White: 85.0 Black: 10.4 Hispanic: 3.9	Educational attainment, % <high 10.8<="" 17.0="" 30.6="" 31.7="" 9.9="" college:="" high="" post-college:="" school:="" some="" td=""></high>
Pellas, 2021 ¹⁷⁵	113	17 (15.0) §	76	≥65	74	NR	NR

Table 14. Participant Characteristics for Studies of Test Accuracy of Depression Screening Instruments (KQ2)

Author, year	N analyzed	Major depressive disorder, n (%)	Mean age, years	Age range, years	% Women*	Race or ethnicity, %	SES
Rait, 1999 ¹⁷⁶	130	13 (10)**	69 (Jamaican only)	≥60	50 (Jamaican only)	Black: 100	NR
Shin, 2019 ¹⁷⁷	774	30 (3.9)	69	≥60	60	NR	Mean total educational years: 7.19
Stefan, 2017 ¹⁷⁸	172	24 (14.0)	74	60-89	60	NR	Average years of education: 10
van Marwijk, 1995 ¹⁷⁹	586	33 (5.6)	74	65-94	60	NR	NR

^{*}Non-binary/gender nonconforming categories were not reported in any studies.

Abbreviations: ICD-10 = International Statistical Classification of Diseases, 10th revision; N = number of participants; NA = not applicable; NR = not reported; SES = socioeconomic status.

[†]Any symptom of depression, identified using ICD-10.

[‡]Adjusted for partial verification.

[§]Major depressive episodes.

^{**}Depression identified using the Geriatric Mental Scale with a depression score of 3 or more.

Table 15. Characteristics of Existing Systematic Reviews Included to Address the Benefits of Psychological Treatment of Depression (KQ4)

Author, Year	Cuijpers database	Quality	Outcomes	Population	Intervention	Last search date	Total # of included studies	Total N	Included study designs (Note if conducted IPD analysis)
Aherne, 2017 ¹⁹¹	No	Good	Depression	Moderate-level depression	Psychological	Jan- 2014	4 CBT (14 total)	1,743	RCTs, ESRs
Castro, 2020 ¹⁹²	No	Good	Depression	General population	Telemedicine	Sep- 2017	10	1,392	RCTs
Collado, 2016 ¹⁹³	No	Good	Depression	Hispanic/Latino	Psychological	Jul- 2015	36 (22 RCT and 14 OLT)	NR	RCTs, open- label trial
Cuijpers, 2017 ¹⁹⁴	Yes	Good	Depression, Anxiety, QoL or functioning, Maternal or fetal, Suicide- related	General population	Psychological	NR	NR	NR	RCTs, ESRs
Cuijpers, 2018 ¹⁹⁷	Yes	Good	Depression	General population	Psychological	Jan- 2016	256	34,921	RCTs
Cuijpers, 2019 ¹⁹⁶	Yes	Good	Depression	General population	Psychological	Jan- 2019	289 (369 comparisons)	NR	RCTs
Cuijpers, 2019 ¹⁹⁸	Yes	Good	Depression	General population	Psychological	Jan- 2019	140	15,419	RCTs
Cuijpers, 2020 ¹⁹⁵	Yes	Good	Depression	General population	Psychological	Jan- 2018	309 (385 comparisons)	NR	RCTs
Driessen, 2015 ¹⁹⁹	Yes	Good	Depression	General population	Psychological	Jun- 2013	57	2,103	RCTs
Harerimana, 2019 ²⁰⁰	No	Good	Depression	Older adults	E- interventions	Nov- 2017	9	2,032	RCTs, Obsrv, QuasiRCT
Harper Shehadeh, 2016 ²⁰¹	No	Good	Depression, Anxiety	Specific racial/ethnic	Self-help (or minimally guided)	Jul- 2015	8	NR	RCTs, nonrandomized experimental studies
Holvast, 2017 ²⁰²	No	Good	Depression	Older adult primary care patients	Psychological	Jan- 2017	11 (10 RCTs and 1 cohort study)	1,543 (1,529 RCT, 14 cohort)	No restrictions

Table 15. Characteristics of Existing Systematic Reviews Included to Address the Benefits of Psychological Treatment of Depression (KQ4)

Author, Year	Cuijpers database	Quality	Outcomes	Population	Intervention	Last search date	Total # of included studies	Total N	Included study designs (Note if conducted IPD analysis)
Huang, 2018 ²⁰³	No	Good	Depression	Perinatal	CBT-specific	Mar- 2017	20	3,623	RCTs
Karyotaki, 2017 ²⁰⁵	Yes	Good	Depression	General population	E- interventions	Jan- 2016	13	3,876	RCTs (IPD)
Karyotaki, 2018 ²⁰⁴	Yes	Good	Depression	General population	E- interventions	Jan- 2016	24	4,889	RCTs (IPD)
Letourneau, 2017 ²⁰⁶	No	Good	Depression	Perinatal	Psychological	NR	36	>5,000	RCTs, QuasiRCT
Li, 2022 ²²⁰	No	Good	Depression, Anxiety	Perinatal	CBT-specific	Apr- 2020	77 (68 in MA)	11,221	RCTs, QuasiRCT
Massoudi, 2019 ²⁰⁷	No	Good	Depression, Anxiety	Primary care patients	E- interventions	Jan- 2018	14	4,183	RCTs
Nair, 2018 ²⁰⁸	No	Good	Depression	Perinatal	Telemedicine	Apr-18	10	1,138	RCTs
Nieuwenhuijsen, 2020 ²⁰⁹	No	Good	QoL or functioning	General population	Psychological	April- 2020	45	13,669	RCTs
Pineros-Leano, 2017 ²¹⁰	No	Good	Depression	Hispanic/Latino immigrant	CBT-specific	Jul- 2016	11	NR	RCTs, Obsrv, QuasiRCT
Ponting, 2020 ²¹¹	No	Good	Depression	Perinatal Black and Hispanic/Latino	Psychological	Sep- 2018	13 (10 RCTs)	1,971	RCTs, CCTs
Rojas-Garcia, 2015 ²¹²	No	Good	Depression	Low SES	Any behavioral delivered in healthcare setting	Apr- 2013	11 (13 comparisons)	2,261	RCTs, QuasiRCT
Roman, 2020 ²¹³	No	Good	Depression	Perinatal	CBT-specific	2017	6	635	RCTs
Thomas, 2018 ²¹⁴	No	Good	Depression	Older adults	CBT-specific	Jan- 2015	53	3,568	RCTs, Nonrandomized experimental studies
Weaver, 2017 ²¹⁵	No	Good	Depression, Anxiety	Rural settings	CBT-specific	Apr- 2015	16	1,193	No restrictions
Weitz, 2018 ²¹⁶	Yes	Good	Anxiety	General population	Psychological	Jan- 2016	51	5,737	RCTs

Table 15. Characteristics of Existing Systematic Reviews Included to Address the Benefits of Psychological Treatment of Depression (KQ4)

Author, Year	Cuijpers database	Quality	Outcomes	Population	Intervention	Last search date	Total # of included studies	Total N	Included study designs (Note if conducted IPD analysis)
Xiang, 2020 ²¹⁷	No	Good	Depression	Older adults	E- interventions	Nov- 2017	9	1,272	RCTs, Obsrv, CCTs
Zhang, 2019 ²¹⁹	No	Good	Depression	Primary care patients	Psychological	Apr- 2017	65	10,951	RCTs
Zhang, 2019a ²¹⁸	No	Good	Depression	Primary care patients	CBT-specific	Nov- 2018	57	10,701	RCTs

Abbreviations: CBT = cognitive behavioral therapy; CBT-specific = cognitive behavioral therapy-specific; CCTs = controlled clinical trials; E-Interventions = electronic interventions; ESRs = existing systematic reviews; IPD = individual participant data; MA = meta-analysis; N = number of participants; NR = not reported; Obsrv = observation; OLT = open label trial; QoL = quality of life; QuasiRCT = quasi-randomized controlled trial; RCTs = randomized controlled trials; RCTs (IPD) = randomized controlled trial individual participant data; SES = socioeconomic status.

Table 17. Meta-Analysis Results for Depression Remission and Depression Response in ESRs of Psychological Treatment of Depression (KQ4)

Author, Year	Quality	Outcomes	Population	Intervention	Last search date	Total # of included studies	Total N	Included study designs (Note if conducted IPD analysis)
Arroll, 2016 ²²¹	Good	Depression	Primary care patients	AD	Oct-2015	17	NR	RCTs
Baune, 2018 ²²²	Good	QoL or functioning	General population	AD	Nov-2014	12	NR	RCTs, Obsrv, CCTs
Cipriani, 2018 ²²⁴	Good	Depression, Harms	General population	AD	Jan-2016	522 (814 tx groups)	116, 477	RCTs
Cuijpers, 2015 ²²⁶	Good	Depression	General population	AD, SSRIs, SNRIs, Any pharm	January- 2014	53	4,740	RCTs
Krause, 2019 ²²⁷	Good	Depression, QoL or functioning, Harms	Older adults	Any pharm	Dec-2017	53	9,274	RCTs
Lee, 2018 ²²⁸	Fair	QoL or functioning	General population	AD	Jun-2017	17	NR	RCTs
Lisinski, 2020 ²²⁹	Fair	Depression, Harms	General population	Duloxetine	NR	15	3575	RCTs (IPD)
Rabinowitz, 2016 ²³¹	Fair	Depression	General population	AD	NA	34	10,737	RCTs (IPD)
Rojas-Garcia, 2015 ²¹²	Good	Depression	Low SES	Any pharm	Apr-2013	11 (13 comparisons)	2,261	RCTs, QuasiRCT
Viswanathan, 2021 ²³²	Good	Depression, QoL or functioning, Maternal or fetal, Harms	Perinatal	Any pharm	Jun-2020	164	NR	RCTs, Obsrv, CCTs

Abbreviations: AD = antidepressant; CCTs = controlled clinical trials; IPD = individual participant data; N = number of participants; NA = not applicable; NR = not reported; Obsrv = observation; pharm = pharmacotherapy; QoL = quality of life; QuasiRCT = quasi-randomized controlled trial; RCTs = randomized controlled trials; RCTs (IPD) = randomized controlled trial individual participant data; SES = socioeconomic status; SSRIs = selective serotonin reuptake inhibitors; SNRIs = serotonin and norepinephrine reuptake inhibitor; tx = treatment.

Table 17. Meta-Analysis Results for Depression Remission and Depression Response in ESRs of Psychological Treatment of Depression (KQ4)

Author, Year	Intervention	Outcome	Population	Control	FUP, wks	k	N analyzed	Effect	ES (95% CI)	<i>f</i> ² (%)
Huang, 2018 ²⁰³	CBT	Depression remission	Postpartum mothers	Any	Short- term	4	590	OR	6.57 (1.84 to 23.48)	60
Huang, 2018 ²⁰³	CBT	Depression remission	Postpartum mothers	Any	Long- term	9	1,558	OR	2.00 (1.61 to 2.48)	0
Karyotaki, 2018 ²³⁶	Guided internet-based	Depression remission	All participants	Any	5-13	26	4,867	OR	2.41 (2.07 to 2.79)	NR
Karyotaki, 2017 ²⁰⁵	Self-guided iCBT	Depression response	All participants	Any	NR	13	3,795	Standardized regression coefficient (IPD MA)	0.53 (NR, p<.05)	NA
Cuijpers, 2017 ¹⁹⁴	Psychological (any)	Depression response	All participants	Any	52	11	NR	OR	1.59 (1.14 to 2.21)	55
Karyotaki, 2018 ²³⁶	Guided internet-based	Depression response	All participants	Any	5-13	26	4,867	OR	2.49 (2.17 to 2.85)	NR

Abbreviations: CBT = cognitive behavioral therapy; CI = confidence interval; ES = evidence synthesis; ESRs = existing systematic reviews; FUP = followup; iCBT = internet-based cognitive behavior therapy; IPD MA = individual participant data meta-analysis; NA = not applicable; NR = not reported; OR = odds ratio.

Table 18. Characteristics of ESRs Addressing Harms of Psychological Treatment of Depression (KQ5)

Author, Year	Cuijpers database	Quality	Outcomes	Population	Intervention	Last search date	Total # of included studies	Total N	Included study designs (Note if conducted IPD analysis)
Cuijpers, 2018 ¹⁹⁷	Yes	Good	Harms	General population	Psychological	Jan- 2017	18 (23 comparison)	1,655	RCTs
Ebert, 2016 ²³⁴	Yes	Good	Harms	General population	E-interventions (guided)	Jan- 2014	18	2,079	RCTs (IPD)
Jonsson, 2016 ²³⁵	No	Good	Harms	Older adults	Psychological	May- 2016	14	927	RCTs
Karyotaki, 2018 ²³⁶	Yes	Good	Harms	General population	E-interventions (self-help)	Jan- 2016	13	3,805	RCTs (IPD)

Abbreviations: E-Interventions = electronic interventions; ESRs = existing systematic reviews; IPD = individual participant data; N = number of participants; RCTs = randomized controlled trials; RCTs (IPD) = randomized controlled trial individual participant data.

Table 19. Characteristics of ESRs in General Adult Populations Addressing Harms of Pharmacologic Treatment of Depression (KQ5)

Author, Year	Quality	Outcomes	Population	Intervention	Last search date	Total # of included studies	Total N	Included study designs (Note if conducted IPD analysis)
Braun, 2016 ²³⁸	Fair	Suicide- related	General population	AD	Sep- 2014; Mar- 2015	29	6,934	RCTs
Chan, 2019 ²³⁹	Good	Harms	General population	AD	Nov- 2018	18	2,119,627	Obsrv
Cipriani, 2018 ²²⁴	Good	Depression, Harms	General population	AD	Jan- 2016	522 (814 tx groups)	116,477	RCTs
Gibbons, 2012 ²⁴⁰	Fair	Suicide- related	General population, Older adults	Fluoxetine, venlafaxine	NR	41	9,185 (2 deaths, 20 attempts)	RCTs (IPD)
Hengartner, 2021 ²⁴¹	Good	Suicide- related	General population	SSRIs, SNA	Jan- 2020	27	1,447,480	Obsrv
Jacobsen, 2019 ²⁴²	Good	Harms	General population	AD	Mar- 2016	17	9,475	RCTs
Jakobsen, 2017 ²⁴³	Good	Harms, Suicide- related	General population	SSRIs	Jan- 2016	195 (131 in MA)	27,422	RCTs
Jensen, 2019 ²⁴⁴	Good	Harms	General population	SSRIs	Dec- 2017	30 (3 RCTs, 27 obs)	>845,655	RCTs, Obsrv
Kaminski, 2020 ²⁴⁵	Fair	Suicide- related	General population	2nd gen AD	2016	14 investigational AD programs	40,857	RCTs
Khanassov, 2018 ²⁴⁶	Good	Harms	General population	SSRIs and SNRIs	Nov- 2016	33	>1.3 million	Obsrv
Kunutsor, 2018 ²⁴⁸	Good	Harms	General population	AD	Apr- 2018	8	960,113 (9,027 VTEs)	Obsrv
Maslej, 2017 ²⁴⁹	Good	Harms	General population	AD	Jun- 2014	16 (1 RCTs, 15 obs)	378,400	RCTs, Obsrv
Na, 2018 ²⁵⁰	Good	Harms	General population	Bupropion, Mirtazapine	May- 2017	7	128,480	Obsrv
Naslund, 2018 ²⁵¹	Fair	Suicide- related	General population	SSRIs	NR	28	8,262	RCTs (IPD)

Table 19. Characteristics of ESRs in General Adult Populations Addressing Harms of Pharmacologic Treatment of Depression (KQ5)

Author, Year	Quality	Outcomes	Population	Intervention	Last search date	Total # of included studies	Total N	Included study designs (Note if conducted IPD analysis)
Trajkova, 2019 ²⁵³	Good	Harms	General population	AD	Sep- 2018	31	3,103,686	Obsrv

Abbreviations: AD = antidepressant; CCTs = controlled clinical trials; ESRs = existing systematic reviews; IPD = individual participant data; MA = meta-analysis; N = number of participants; NR = not reported; Obsrv or obs = observation; pharm = pharmacotherapy; QoL = quality of life; QuasiRCT = quasi-randomized controlled trial; RCTs = randomized controlled trials; RCTs (IPD) = randomized controlled trial individual participant data; SNA = spherical nucleic acid; SNRIs = serotonin and norepinephrine reuptake inhibitor; SSRIs = selective serotonin reuptake inhibitors; tx = treatment; VTEs = venous thromboembolism.

Table 20. Characteristics of ESRs Limited to Perinatal or Older Adult Populations Addressing Harms of Pharmacologic Treatment of Depression (KQ5)

Author, Year	Quality	Outcomes	Population	Intervention	Last search date	Total # of included studies	Total N	Included study designs (Note if conducted IPD analysis)
Gumusoglu, 2022 ²⁵⁵	Fair	Harms, maternal HTN or preeclampsia	Perinatal	SSRIs	Jun-2020	9	1,287,539	Obsrv
KoKoAung, 2015 ²⁴⁷	Good	Harms, Suicide-related	Older adults	SSRIs	Nov-2012	13 (8 RCTs, 5 Obs)	NR	RCTs, Obsrv, QuasiRCT
Krause, 2019 ²²⁷	Good	Depression, QoL or functioning, Harms	Older adults	Any pharm	Dec-2017	53	9,274	RCTs
Sobieraj, 2019 ²⁵²	Good	Harms	Older adults	SSRIs, SNRIs, bupropion, mirtazapine, trazodone, vilazodone, vortioxetine	May-2018	21 (19 RCTs, 2 obs)	NR	RCTs, Obsrv, QuasiRCT
Viswanathan, 2021 ²³²	Good	Depression, QoL or functioning, Maternal or fetal, Harms	Perinatal	Any pharm	Jun-2020	164 (10 RCTs, 121 obs in analysis, remaining unadjusted)	NR	RCTs, Obsrv, CCTs
Vlenterie, 2021 ²⁵⁷	Fair	Maternal or fetal, Harms	Perinatal	AD	Jun-2016	27 databases	402,375	No restrictions
Wang, 2018 ²⁵⁴	Good	Harms	Older adults	AD	December- 2017	5 (all obs)	53,955	RCTs, Obsrv

Abbreviations: AD = antidepressant; CCTs = controlled clinical trials; ESRs = existing systematic reviews; IPD = individual participant data; N = number of participants; NR = not reported; Obsrv or obs = observation; pharm = pharmacotherapy; QoL = quality of life; QuasiRCT = quasi-randomized controlled trial; RCTs = randomized controlled trials; SNRIs = serotonin and norepinephrine reuptake inhibitors; SSRIs = selective serotonin reuptake inhibitors.

Table 21. Adverse Events Reported in ESRs of Psychological Treatment of Depression (KQ5)

Author, Year	Intervention	Outcome	Population	Control	Followup	k	N analyzed	Effect	ES (95% CI)	ام (%)	Narrative summary
Jonsson, 2016 ²³⁵	Psychological (any)	Any adverse events	Older adults	Any	NR	14	NR	NR	NR	NR	Safety data were not reported in any included trials
Cuijpers, 2018 ¹⁹⁷	Psychological (any)	Deterioration rates	All participants	Any	Post-tx	23	NR	RR	0.39 (0.27 to 0.57)	0	NR
Karyotaki, 2018 ²³⁶	Self-guided, iCBT	Deterioration rates	All participants	Any	6-16	13	3,795	OR	0.62 (0.46 to 0.83)	NR	NR
Ebert, 2016 ²³⁴	Guided, internet-based intv	Deterioration rates	All participants	Any	26+	4	NR	RR	1.17 (0.49 to 2.87)	0	NR
Ebert, 2016 ²³⁴	Guided, internet-based intv	Deterioration rates	All participants	Any	4-17	5	NR	RR	0.47 (0.20 to 1.42)	0	NR
Ebert, 2016 ²³⁴	Guided, internet-based intv	Deterioration rates	All participants	Any	Post-tx	21	NR	RR	0.47 (0.29 to 0.75)	0	NR

Abbreviations: CI = confidence interval; ES = evidence synthesis; ESRs = existing systematic reviews; iCBT = internet-based cognitive behavior therapy; intv = intervention; k = number of trials; N = number of participants; NR = not reported; OR = odds ratio; Post-tx = posttreatment; RR = relative risk.

Table 22. Results From Observational Studies of Suicide Attempt Risk With Pharmacologic Treatment for Depression Published After Included ESRs (KQ5)

Allthor	Study design (Quality)	Country	Study N	Population	Outcome definition	Comparison	Medication	HR (95% CI)*
,	Retro-	USA	358,351	General adults with	Suicide attempt leading	No AD	SSRI	0.85 (0.17 to 4.19)
2016 ²³⁷	spective				to medical encounter	dispensing	SNRI	0.65 (0.14 to 3.02)
	cohort			episode			TCA	0.48 (0.04 to 5.65)
	(Fair)						Multiple AD	2.24 (0.50 to 10.02)

^{*}Demographic covariates included gender; region (East, Midwest, South and West); Medicaid status at time of index depression diagnosis and age at index depression diagnosis; specific and total numbers of mental health comorbidities; specific chronic and acute non-mental health comorbidities; indices of chronic comorbidity including the Chronic Disease Indicator (CDI) score and the Charlson comorbidity score; prior medication use (drug-months of exposure to both psychotropic medications and all prescription medications); use of health services; history of suicide attempt; severity of the index depression diagnosis; physician-level covariates; and a market-level covariate reflecting rates of prescribing of each drug group by generalist vs. specialist prescribers during the month that antidepressant therapy was initiated.

Abbreviations: AD = antidepressant; CI = confidence interval; ESRs = existing systematic reviews; HR = hazard ratio; N = number of participants; SNRI = serotonin and norepinephrine reuptake inhibitor; SSRI = selective serotonin reuptake inhibitors; TCA = tricyclic antidepressants; USA = United States of America.

Table 23. Characteristics of Anxiety Screening Studies (KQ1)

Author, Year	Quality rating	Study design (Unscreened control?)	Study N	Country	Broad population	Specific population	FUP, wks	Screening approach	Screen pos, %	Condition criteria	Benefit (KQ1)	Harm (KQ3)
Kroenke, 2018 ¹⁶⁵	Good	RCT (No)	300	USA	General adults	Primary care patients age ≥18 years screening positive for sleep, pain, anxiety, depression, or fatigue symptoms.	13	Screening results	89	Scored ≥4 (out of 10) on anxiety, depression, sleep, fatigue, or pain sx (single item each)	X	
Mathias, 1994 ²⁵⁹	Fair	Cluster RCT (No)	618	USA	General adults	Primary care patients with elevated anxiety symptoms who were currently unrecognized and untreated.	13, 22	Screening results	7.7	Unrecognized and untreated elevated anxiety symptoms on the SCL-90-R	X	

Abbreviations: FUP = followup; KQ = key question; pos = positive; RCT = randomized controlled trial; SCL-90-R = Symptom Checklist-90-Revised; sx = symptoms; USA = United States of America.

Table 24. Participant Characteristics of Anxiety Screening Studies (KQ1)

Author, Year	Mean age (Range), years	% Women*	Education	Other SES	Race or Ethnicity	% Screen pos	BL MH status
Kroenke, 2018 ¹⁶⁵	49.4 (NR)	71.7	High school grad: NR College grad: 13.3	Employed: NR Single: NR Other SES: Edu high school or less: 53.3%	Black: 49.3 Hispanic/Latino: NR Asian/AA: NR Native Am/AN: NR White: 45.0	89	t-score ≥55 on PROMIS depression subscale: 59.3% t-score ≥55 on PROMIS anxiety subscale: 72.3%
Mathias, 1994 ²⁵⁹	42.6 (NR)	58.6	High school grad: NR College grad: 31.7	Employed: NR Single: 20.2 Other SES: Income: 49,000: 23.9%	Black: NR Hispanic/Latino: NR Asian/AA: NR Native Am/AN: NR White: 80.4	7.7	NR

^{*}Non-binary/gender non-conforming categories were not reported in any studies.

Abbreviations: Asian/AA = Asian/Asian American; BL MH = baseline mental health; edu = education; NR = not reported; Native Am/AN = Native American/Alaska Native; pos = positive; PROMIS = Patient-Reported Outcomes Measurement Information System; SES = socioeconomic status.

Table 25. Intervention Characteristics of Anxiety Screening Studies (KQ1)

Author, Year	Target pop	Tng in Screening	Tng in Diagnosis	Tng in treatment	Generic tx guide	Generic handout	Pt- specific tx rec	Referral support	Sx monitoring	Monitoring med use	Med use counseling	PCP Role
Kroenke, 2018 ¹⁶⁵	General adults											Deliver most/all of intervention
Mathias, 1994 ²⁵⁹	General adults		X					X				Deliver some of intervention

Abbreviations: Med = medication; NR = not reported; PCP = primary care provider; pop = population; Pt = patient; sx = symptoms; Tng = training; tx = treatment.

Table 26. Results of Anxiety Screening Studies (KQ1)

Author, Year (Pop)	Outcome	Measure	Scale range	Higher score is	Analyzed	IG	FUP, wks	IG n	CG n	IG BL Mean (SD)	CG BL Mean (SD)	IG Chg Mean (SD)	CG Chg Mean (SD)	Diff in Chg (CI)	p- value	Adj*
Kroenke, 2018 ¹⁶⁵ (G)	Depression symptoms	PROMIS- Depression	4-20	Worse	All	IG1	13	151	149	55.8 (10.4)	56 (9.1)	-3.1 (NR)	-1.6 (NR)	-1.5 (NR)	0.174	NR
Mathias, 1994 ²⁵⁹ (G)	Anxiety symptoms	GAS	40-81	Worse	All	IG1	22	357	216	60.1 (5.7)	60.8 (5.9)	-2.7 (6.4)	-3.1 (6.5)	0.3 (-1.3 to 2)	0.52	Yes
Kroenke, 2018 ¹⁶⁵ (G)	Anxiety symptoms	PROMIS- Anxiety	4-20	Worse	All	IG1	13	151	149	59 (10.1)	59.2 (8.7)	-3 (NR)	-2.1 (NR)	-0.8 (NR)	0.471	NR
Mathias, 1994 ²⁵⁹ (G)	Global mental health symptoms	GSI	40-81	Worse	All	IG1	22	357	216	63.8 (7.6)	64.6 (7.3)	-3.8 (8.5)	-3.7 (8.7)	-0.1 (-2.3 to 2.1)	0.74	Yes

^{*}Analysis adjusted for baseline values or covariates.

Abbreviations: Adj = adjusted; BL = baseline; Chg = change; CI = confidence interval; CG = control group; Diff = difference; G = general adults; FUP = followup; GAS = Geriatric Anxiety Scale; GSI = Global Severity Index; IG = intervention group; IG1 = intervention group 1; NR = not reported; Pop = population; PROMIS = Patient-Reported Outcomes Measurement Information System; SD = standard deviation; wks = weeks.

Table 27. Characteristics of Studies Examining the Test Accuracy of Instruments to Screen for Anxiety

Author, Year	Quality	Country	Brief population description	N analyzed	Diagnostic interview	Diagnostic criteria	Screening test	Condition
Ahn, 2019 ²⁶¹	Good	The Republic of Korea	≥19 years, community	1,157	MINI	DSM-IV	GAD-2	Anxiety disorder GAD
		Notea						Anxiety disorder GAD
Austin, 2021 ²⁶²	Fair	Australia	Women attending	954	SAGE-SR	DSM-5	GAD-2	Anxiety disorder
			their first prenatal				GAD-7	Anxiety disorder
			appointment				EPDS - Anxiety	Anxiety disorder
							Subscale	
Gould, 2014 ²⁶³	Fair	USA	≥65 years, community- dwelling	110	SCID	DSM-IV	GAS	Anxiety disorder
Kujanpaa,	Fair	Finland	≥18 years, high	150	MINI	DSM-IV	GAD-2	Anxiety disorder
2014 ²⁶⁴			utilizers of health					GAD
			care					PD
							GAD-7	Anxiety disorder
								GAD PD
Makulowich, 2018 ²⁶⁵	Fair	USA	≥18 years, receiving primary care in an integrated community care clinic	50	MINI	DSM-IV	GAD-7	Anxiety disorder
Matthey, 2013 ²⁶⁶	Fair	Australia	Women attending their first prenatal appointment	249	MINI	DSM-IV	EPDS - Anxiety Subscale	Anxiety disorder
Nath, 2018 ²⁶⁷	Fair	UK	Women using	528 (sample	SCID	DSM-IV	GAD-2	Anxiety disorder
			inner-city maternity services	without extrapolation)				GAD
Spitzer, 2006 ²⁷⁰	Good	USA	Primary care	965	SCID	DSM-IV	GAD-2	Anxiety disorder
			patients					GAD
								PD
							045.7	SAnD
							GAD-7	Anxiety disorder
								GAD PD
								SAnD
								SAND

Table 27. Characteristics of Studies Examining the Test Accuracy of Instruments to Screen for Anxiety

Author, Year	Quality	Country	Brief population description	N analyzed	Diagnostic interview	Diagnostic criteria	Screening test	Condition
Spitzer, 1999 ²⁶⁹	Fair	USA	Primary care patients	585	SCID	DSM-III-R	PHQ-PD	PD
Vasiliadis, 2015 ²⁷¹	Fair	Canada	≥65 years, community- dwelling, attending primary care	1,715	ESA diagnostic module	DSM-IV	GAD-7	Anxiety disorder

Abbreviations: DSM-III-R = Diagnostic and Statistical Manual of Mental Disorders, 3rd edition revised; DSM-IV = Diagnostic and Statistical Manual of Mental Disorders, 4th edition; EPDS = Edinburgh Postnatal Depression Scale; EPDS-Anxiety subscale = Edinburgh Postnatal Depression Scale - Anxiety subscale; ESA = Enquête sur la Santé des Aînés (Seniors' Health Survey); GAD = Generalized Anxiety Disorder; GAD-2 = generalized anxiety disorder 2-item scale; GAD-7 = generalized anxiety disorder 7-item scale; GAS = Geriatric Anxiety Scale; MINI = Mini International Neuropsychiatric Interview; N = number of participants; PD = panic disorder; PHQ-PD = Patient Health Questionnaire-Panic Disorder; SAGE-SR = Series of Assessments to Guide Evaluation-Self Report; SAnD = social anxiety disorder; SCID = Structured Clinical Interview for DSM Disorders; UK = United Kingdom; USA = United States of America.

Table 28. Participant Characteristics for Studies of Test Accuracy of Anxiety Screening Instrument (KQ2)

Author, Year	N analyzed	Anxiety disorder, n (%)	Mean age, years	Age range, years	% Women*	Race or ethnicity, %	SES
Ahn, 2019 ²⁶¹	1,157	Any: 218 (18.8) GAD: 90 (7.8)	37	19-85	67	Korean: 100	Mean education, years: 14.6
Austin, 2021 ²⁶²	954	Any: 30 (3.1)	34	20-50	100	NR	University education, %: 82
Gould, 2014 ²⁶³	110	Any: 10 (9.1) GAD: 2 (1.8)	75	65+	57	White: 90.9	Mean education, years: 17.3
Kujanpaa, 2014 ²⁶⁴	150	Any: 26 (17.3) GAD: 6 (4.0) PD: 10 (6.7)	63	18+	69	NR	Education, % Less than comprehensive school: 10.8 Comprehensive school: 38.5 Matriculation examination: 1.4 Vocational examination: 35.1 College: 13.5 Academic degree: 0.7
Makulowich, 2018 ²⁶⁵	50	Any: 16 (32) GAD: 8 (16)	50	18+	70	White: 26 Black: 8 Asian: 2 Hispanic: 76 Other: 53	NR
Matthey, 2013 ²⁶⁶	249	Any: 35 (14.0)	29	NR	100	NR	Education, % Completed HS: 65.2 Tertiary: 27.6 Recruited from a low-middle SES area of Sydney
Nath, 2018 ²⁶⁷	528 (unextrapolated sample)	Any: 90 (17, weighted) GAD: 79 (15, weighted)	32	14-52	100	White: 53 Black: 32 Asian: 4 Other: 7	Highest education level, % None/school qualifications: 12 College/diploma/higher /certificate/training: 36 Degree level/postgraduate: 52 Income in pounds, % <15,000: 18 15-30,999: 17 31-45,999: 15 46-60,999: 15 >61,000: 35

Table 28. Participant Characteristics for Studies of Test Accuracy of Anxiety Screening Instrument (KQ2)

Author, Year	N analyzed	Anxiety disorder, n (%)	Mean age, years	Age range, years	% Women*	Race or ethnicity, %	SES
Spitzer, 2006 ²⁷⁰	965	Any: 188 (19.5) GAD: 73 (7.6) PD: 66 (6.8) SAnD: 60 (6.2)	47	18-95	65	White: 80 Black: 8 Hispanic: 9	Education, % HS or equivalent: 31 Some college: 62
Spitzer, 1999 ²⁶⁹	585	NR	46 [†]	18-99 [†]	46 [†]	White: 79 Black: 13 Hispanic: 4	Education, % College graduate: 25
Vasiliadis, 2015 ²⁷¹	1,715	Any: 251 (15.1)	NR	65+	57	NR	NR

^{*}Non-binary/gender non-conforming categories were not reported in any studies.

Abbreviations: GAD = generalized anxiety disorder; HS = high school; N = number of participants; NR = not reported; PD = panic disorder; SAnD = social anxiety disorder; SES = socioeconomic status.

[†]These characteristics are from 3,000 patients screened using the full PHQ, not the 585 patients who received the reference standard and used to determine the test accuracy.

Table 29. Characteristics of Primary Research Studies of Psychological Treatment of Anxiety in Primary Care Patients (KQ4)

Author, Year	Quality rating	Study design	Study N	Country	Broad population	Specific population	Anxiety required	Disorders	Screen detected	FUP, wks	Intervention	Benefits (KQ4)	Harms (KQ5)
Burger, 2020 ²⁷⁴	Fair	RCT	282	NLD	Perinatal	Adult pregnant individuals with at least moderate anxiety or depression symptoms	No	Anxiety disorder: 30.1 GAD: 22.9 PD: 8.2 SAnD: NR Depressive disorder: 8.2	Yes	g24, g36, p06, p13, p26, p52, p78	IG1: 10-14 individual CBT sessions, delivered in person by licensed psychologists	X	
Clark, 2022 ³⁰⁵	Good	RCT	201	GBR	General adults	Adults, ages 18-65 years with SAnD	Yes	NR: NR GAD: 20 PD: 6 SAnD: 100 MDD: 30	Yes	13, 52	IG1: Up to 14 weekly, 90 min face-to-face therapy sessions plus 3 booster sessions IG2: Personalized internet cognitive therapy program delivered over 14 weeks	X	
Corpas, 2021 ²⁷⁵	Fair	RCT	105	ESP	General adults	Adult patients with mild/ moderate anxiety, depression, or somatoform symptoms meeting one of the following thresholds: GAD-7 ≥5;	No	Anxiety disorder: NR GAD: 63.8 PD: 63.8 SAnD: NR Depressive disorder: 81.9	Yes	8	IG1: 8 one- hour group sessions of transdiagnostic psychotherapy over 8 weeks with psychologist	X	

Table 29. Characteristics of Primary Research Studies of Psychological Treatment of Anxiety in Primary Care Patients (KQ4)

Author, Year	Quality rating	Study design	Study N	Country	Broad population	Specific population	Anxiety required	Disorders		FUP, wks	Intervention	Benefits (KQ4)	Harms (KQ5)
						PHQ-15 ≥5; PHQPD ≥8; PHQ-9 ≥10							
Fletcher, 2005 ²⁷⁷	Fair	RCT	30	GBR	General adults	Primary care patients age ≥16 years with mild to moderate anxiety and/or depression symptoms	No	GAD: NR PD: NR SAnD: NR MDD: NR	No	6, 12	IG1: CBT- oriented self- help manual	X	
Gensichen, 2019 ²⁷⁸	Fair	Cluster RCT	419	DEU	General adults	Adult primary care patients with PD, with or without agoraphobia	Yes	GAD: NR PD: 100 SAnD: MDD: NR	Yes	26, 52	IG1: 4 individual CBT sessions delivered in person, plus case management by general practitioners	X	
Graham, 2020 ²⁸⁰	Good	RCT	146	USA	General adults	Adult primary care patients with symptoms of anxiety or depression	No	Screen positive on GAD-7: 89.7 GAD: NR PD: NR SAnD: NR Screen positive on PHQ-9: 83.6	No	4, 8	IG1: 8-week app-based CBT intervention with one 30- to 45-min orientation phone call, optional 10- to 15-min call mid-treatment, and coaching support via brief text messaging	X	

Table 29. Characteristics of Primary Research Studies of Psychological Treatment of Anxiety in Primary Care Patients (KQ4)

Author, Year	Quality rating	Study design	Study N	Country	Broad population	Specific population	Anxiety required	Disorders	Screen detected	FUP, wks	Intervention	Benefits (KQ4)	Harms (KQ5)
Kendrick, 2005 ²⁸³	Fair	RCT	247	GBR	General adults	patients ages 18-65 years with anxiety or depression symptoms	No	Mixed anxiety disorder and depressive disorder, SAnD, PD, or Agoraphobia: 42.1 GAD: NR PD: 3.6 SAnD: 8.9 Depressive disorder: 33.2		8, 26	IG1: One 60-min introductory individual session and five 30- to 45-min individual problem-solving sessions, delivered in person by a community mental health nurse	X	
King, 2000 ²⁸⁴	Fair	RCT	197	GBR	General adults	Adult primary care patients with depression, with or without anxiety	No	Mixed depression and anxiety, PD, or SAnD: 34.7 GAD: NR PD: 3.9 SAnD: 4.8 Depressive disorder: 62.3	No	17, 52	IG1: Up to 12 50-min individual CBT sessions, delivered in person by counselors	X	
Lam, 2010 ²⁸⁵	Fair	RCT	299	HKG	Older adults	Primary care patients age ≥60 years with anxiety or depression symptoms	No	GAD: NR PD: NR SAnD: NR MDD: NR	Yes	6, 12, 26, 52	IG1: Three 20- to 45-min individual problem- solving sessions, delivered in person by a Family Medicine trainee	X	

Table 29. Characteristics of Primary Research Studies of Psychological Treatment of Anxiety in Primary Care Patients (KQ4)

Author, Year	Quality rating		Study N	Country	Broad population	Specific population	Anxiety required	Disorders	Screen detected	FUP, wks	Intervention	Benefits (KQ4)	Harms (KQ5)
Lang, 2006 ²⁸⁶	Fair	RCT	62	USA	General adults	Adult primary care patients with anxiety or depression symptoms	No	GAD: 32.2 PD: 6.5 SAnD: 14.5 MDD: 67.7	Partial (multiple recruit- ment streams)	0, 4, 17, 30	IG1: One 30- to 60-min individual problem- solving session, delivered in person by a therapist, followed by three 30-to 60- min telephone or in person sessions	X	
Linden, 2005 ²⁸⁹	Fair	RCT	72	DEU	General adults	Adult primary care patients with GAD	Yes	GAD: 100 PD: NR SAnD: NR MDD: NR	No	14.5	IG1: 25 50-min individual CBT sessions, delivered in person by therapists	X	
Nordgren, 2014 ²⁹⁰	Good	RCT	100	SWE	General adults	Adult primary care patients with any anxiety disorder, with or without comorbid depression	Yes	GAD: 21 PD: 32 SAnD: 45 MDD: NR	No	10	IG1: 7 to 10 modules consisting of text-based guided CBT with therapist support via the internet	X	
O'Mahen, 2022 ³⁰⁶	Fair	RCT	114	GBR	Perinatal	Pregnant individuals experiencing prenatal anxiety	Yes	GAD-7, 7+: 100 GAD: NR PD: NR SAnD: NR MDD: NR	Yes	10, 18, 34	IG1: Three 90- min group sessions over 10 weeks	X	

Table 29. Characteristics of Primary Research Studies of Psychological Treatment of Anxiety in Primary Care Patients (KQ4)

Author, Year	Quality rating	Study design	Study N	Country	Broad population	Specific population	Anxiety required	Disorders		FUP, wks	Intervention	Benefits (KQ4)	Harms (KQ5)
Proudfoot, 2004 ²⁹²	Fair	RCT	274	GBR	General adults	Adult primary care patients with any anxiety disorder, mixed anxiety or depression, or depression.	No	Diagnosis of any anxiety disorder: 66.1 GAD: NR PD: 5.1 SAnD: 4.0 Diagnosis of depression: 85.4	Partial (multiple recruit- ment streams)	8, 13, 21, 34	IG1: One 15- min introduction delivered in person, and 8 50-minute computer- based CBT sessions	X	
Rollman, 2018 ²⁹³	Good	RCT	704	USA	General adults	Adult primary care patients with at least moderate anxiety symptoms	Yes	GAD: 44.5 PD: 22.7 SAnD: NR MDD: 84.8	No	13, 26, 52	IG1: Internet support group, 8 50-min computerized CBT sessions, and up to 13 15- to 30-min telephone contacts with a care manager	X	
Roy-Byrne, 2010 ²⁹⁴	Good	RCT	1004	USA	General adults	Adult primary care patients with GAD, PD, PTSD, or social anxiety disorder	Yes	GAD: 75.3 PD: 47.3 SAnD: 40.3 MDD: 64.5	Partial (multiple recruit- ment streams)	26, 52, 78	IG1: 6 to 8 individual CBT sessions delivered in person, either alone or with medication by clinical specialist with experience working with anxiety disorders	X	

Table 29. Characteristics of Primary Research Studies of Psychological Treatment of Anxiety in Primary Care Patients (KQ4)

Author, Year	Quality rating	Study design	Study N	Country	Broad population	Specific population	Anxiety required	Disorders	Screen detected	FUP, wks	Intervention	Benefits (KQ4)	Harms (KQ5)
Schreuders, 2007 ²⁹⁵	Fair	RCT	175	NLD	General adults	Adult primary care patients with anxiety or depression symptoms	No	GAD: NR PD: NR SAnD: NR MDD: NR	Yes	13	IG1: 4 to 6 internet-based CBT sessions delivered by nurses	X	
Seekles, 2011 ²⁹⁶	Fair	RCT	120	NLD	General adults	Adult primary care patients with GAD, minor anxiety disorder, PD, social phobia, MDD or dysthymia	No	Any anxiety disorder: 92.6 GAD: NR PD: NR SAnD: NR Depressive disorder: 56.5	Yes	8	IG1: Stepped care program of watchful waiting for 4 weeks, one 30-min orientation session with a psychiatric nurse, 5-week guided self-help problem-solving therapy, and phobia-specific self-help intervention for those with phobias; optional phone or email		
Stanley, 2009 ²⁹⁸	Good	RCT	134	USA	Older adults	Patients age ≥60 years with GAD, with or without comorbid MDD, dysthymia or other anxiety disorder	Yes	GAD with or without comorbid depression or other anxiety disorder: 100 GAD: 100 PD: NR SAnD: NR Presence of coexistent	No	26, 39, 52, 65	IG1: Up to 10 individual sessions of CBT delivered in person by a therapist, followed by 4 brief telephone booster sessions	X	

Table 29. Characteristics of Primary Research Studies of Psychological Treatment of Anxiety in Primary Care Patients (KQ4)

Author, Year	Quality rating	Study design	Study N	Country	Broad population		Anxiety required	Disorders		FUP, wks	Intervention	Benefits (KQ4)	Harms (KQ5)
							_	diagnosis of any depression: 44.8					
Stanley, 2014 ²⁹⁷	Fair	RCT	223	USA	Older adults	Primary care patients age ≥60 years with GAD, without comorbid MDD, dysthymia or other anxiety disorder		GAD with or without comorbid depression or other anxiety disorder: 100 GAD: 100 PD: NR SAnD: NR Depressive disorder: 38.6		26	IG1: Up to 10 individual CBT sessions, delivered in person or by phone by PhD-level providers	Х	
Suchan, 2022 ³⁰⁷	Fair	RCT	63	CAN	Perinatal	Mothers age ≥18 years with postpartum depression or anxiety	No	GAD: NR PD: NR SAnD: NR MDD: NR	Partial (multiple recruit- ment streams)	8, 13	IG1: 8-wk web- based CBT lessons with weekly support from a therapist		Х
Sundquist, 2015 ²⁹⁹	Fair	RCT	215	SWE	General adults	Adult primary care patients with one or more anxiety disorders, depression, adjustment disorder, or severe stress reaction		GAD: NR PD: NR SAnD: NR MDD: NR	No	8	IG1: Eight 2-hr mindfulness- based group therapy sessions, delivered in person	X	
Torres-Platas, 2019 ³⁰²	Fair	RCT	61	CAN	Older adults	Patients age ≥60 years with at least moderate anxiety or	No	Anxiety disorder: 57.4 GAD: NR PD: NR	No	8	IG1: 8 2-hr mindfulness- based group sessions, delivered in	Х	

Table 29. Characteristics of Primary Research Studies of Psychological Treatment of Anxiety in Primary Care Patients (KQ4)

Author, Year	Quality rating	Study design	Study N	I C.OIINTRV	Broad population		Anxiety required	Disorders	Screen detected	FUP, wks	Intervention	Benefits (KQ4)	Harms (KQ5)
						depression symptoms		SAnD: NR MDD: 54.1			person by multi- disciplinary care team		
Vera, 2021 ³⁰⁴	Good	RCT	60	USA (PR)	General adults	Spanish- speaking, Hispanic/ Latino primary care patients with scores of at least 5.7 on the GAD-Q- IV and 56 on PSWQ.	Yes	Anxiety disorders: NR GAD: 100 PD: NR SAnD: NR MDD: NR	Yes	20, 28	IG1: Fifteen 1.5-hr individual CBT sessions with a licensed psychologist, delivered weekly for 16 weeks	X	

Abbreviations: CAN = Canada; CBT = cognitive behavioral therapy; DEU = Germany; FUP = followup; GAD = generalized anxiety disorder; GAD-7 = Generalized Anxiety Disorder 7-item scale; GBR = Great Britain; HKG = Hong Kong; IG1 = intervention group 1; KQ = key question; MDD = major depressive disorder; NLD = Netherlands; N = number of participants; NR = not reported; PD = panic disorder; PHQ = Patient Health Questionnaire; PR = Puerto Rico; PSWQ = Penn State Worry Questionnaire; PTSD = post-traumatic stress disorder; RCT = randomized controlled trial; SAnD = social anxiety disorder; SWE = Sweden; USA = United States of America.

Table 30. Characteristics of RCTs of Pharmacologic Treatment of Anxiety in Primary Care Patients (KQs 4, 5)

Author, Year	Quality rating	Study design	Study N	Country	Target pop		Anxiety required		Screen detected	Followup, wks	Intervention	Benefits	Harms
Lader, 1998 ³²⁴	Fair	RCT	246	GBR, FRA	General adults	Primary care patients with GAD and HAM-A score ≥20	Yes	GAD: 100 PD: NR SAnD: NR MDD: 0	NR	4	IG1: Fixed dose of buspirone, 20 mg/day over 4 weeks		X
Lenox-Smith, 2003 ²⁸⁷	Fair	RCT	244	GBR	General adults	Adult primary care patients with GAD	Yes	GAD: 100 PD: NR SAnD: NR MDD: NR	NR	8, 24	IG1: 75-150 mg daily venlafaxine XL for 24 weeks	Х	X
Lenze, 2009 ²⁸⁸	Good	RCT	179	USA	Older adults	Individuals age ≥60 years with GAD	Yes	GAD: 100 PD: NR SAnD: NR MDD: 24.9	Partial (multiple recruitment streams)	12	IG1: 12 weeks of 10 mg escitalopram; increased to 20 mg after 4 weeks if no response	X	X

Abbreviations: FRA = France; GAD = generalized anxiety disorder; GBR = Great Britain; HAM-A = Hamilton Rating Scale for Anxiety; IG1 = intervention group 1; MDD = major depressive disorder; N = number of participants; NR = not reported; PD = panic disorder; RCT = randomized controlled trial; SAnD = social anxiety disorder; USA = United States of America.

Table 31. Characteristics of ESRs of Psychological Treatment of Anxiety (KQ4)

Author, Year	Quality	Outcomes	Specific d/o	Population	Intervention	Last Search Date	Total # of Included Studies	Total N	Included Study Designs	Benefits (KQ4)	Harms (KQ5)
van Dis, 2020 ³²¹	Good	Anxiety	None	General population	CBT-specific	Jan- 2019	69 Total GAD: 14 PD: 13 SAnD: 7	4,118	RCTs	X	
Hofmann, 2014 ³¹⁷	Good	QoL or functioning	None	General population	CBT-specific	Feb- 2013	59 trials (published in 44 papers)	3,326	NR	X	
Gould, 2012 ³¹⁵	Good	Depression, Anxiety	None	Older adults	CBT-specific	Nov- 2010	12	NR	RCTs	X	
Li, 2022 ²²⁰	Good	Depression, Anxiety	None	Perinatal	CBT-specific	Apr- 2020	77 (68 in MA)	11,221	RCTs, QuasiRCT	X	
Ponting, 2020 ²¹¹	Good	Depression	None	Perinatal Black and Hispanic/Latino	Psychological	Sep- 2018	13 (10 RCTs)	1,971	RCTs, CCTs	X	
Weaver, 2017 ²¹⁵	Good	Depression, Anxiety	None	Rural settings	CBT-specific	Apr- 2015	16	1,193	No restrictions	Х	
Cuijpers, 2016 ³¹³	Good	Anxiety	GAD, SAnD, PD	General population	CBT-specific	Aug- 2015	144 Total (184 comparisons) GAD: 24 PD: 30 SAnD: 36 (Comparisons: 31 for GAD, 42 for PD, and 48 for SAnD)	11,030	RCTs	X	
Cuijpers, 2016 ³¹³	Good	Depression	GAD, SAnD, PD	General population	CBT-specific	Aug- 2015	81 total GAD: 16 SAnD: 13 PD: 18 MDD: 34	5,486	RCTs	X	

Abbreviations: CBT = cognitive behavioral therapy; CBT-specific = cognitive behavioral therapy-specific; CCTs = controlled clinical trials; ESRs = existing systematic reviews; GAD = generalized anxiety disorder; IPD = individual participant data; NR = not reported; MA = meta-analysis; PD = panic disorder; QoL = quality of life; QuasiRCT = quasi-randomized controlled trial; RCTs = randomized controlled trials; SAnD = social anxiety disorder.

Table 32. Characteristics of ESRs of Pharmacologic Treatment of Anxiety (KQs 4, 5)

Author, Year	Quality	Outcomes	Specific d/o	Population	Intervention	Last Search Date	Total # of Included Studies	Total N	Included Study Designs (Note if conducted IPD analysis)	Benefits (KQ4)	Harms (KQ5)
Balasubramaniam, 2019 ³⁰⁹	Good	Anxiety, Harms	None	Older adults	AD	Oct- 2018	12	NR	RCTs	X	X
Bighelli, 2018 ³¹⁰	Good	Anxiety, Harms	PD	General population	AD	May- 2017	47	9,377	RCTs	Х	Х
Breilmann, 2019 ³¹¹	Good	Anxiety, Harms	PD	General population	BZD	May- 2018	23	4,233	RCTs	Х	Х
Chen, 2019 ³¹²	Good	Anxiety	GAD	General population	Any pharm	Sep- 2017	91	15,596	RCTs	Х	
Gupta, 2020 ³¹⁶	Good	Anxiety, Harms	None	Older adults	BZD	Aug- 2018	5	553	RCTs	Х	Х
Imai, 2014 ³¹⁸	Good	Anxiety, Harms	PD	General population	Anxiolytics	Jan- 2014	3	170	RCTs, Randomized cross-over trials	Х	Х
Roest, 2015 ³¹⁹	Fair	Anxiety	None	General population	2nd-gen AD	Dec- 2012	57	NR	RCTs	Х	
Slee, 2019 ³²⁰	Good	Anxiety, Harms	GAD	General population	Any pharm	Aug- 2017	89	25,441	RCTs	Х	Х
Viswanathan, 2021 ²³²	Good	Depression, QoL or functioning, Maternal or fetal, Harms	None	Perinatal	Any pharm	Jun- 2020	164	NR	RCTs, Obsrv, CCTs	X	X
Williams, 2017 ³²²	Good	Depression, Anxiety, QoL or functioning, Harms	SAnD	General population	Any pharm	Aug- 2015	66	11,597	RCTs	Х	X

Abbreviations: AD = antidepressant; BZD = benzodiazepines; CCTs = controlled clinical trials; ESRs = existing systematic reviews; GAD = generalized anxiety disorder; IPD = individual participant data; NR = not reported; Obsrv = observation; PD = panic disorder; pharm = pharmacotherapy; QoL = quality of life; RCTs = randomized controlled trials; SAnD = social anxiety disorder.

Table 33. Summary of Meta-Analysis Results for Anxiety Outcomes in Primary Research Studies of Psychological Treatment of Anxiety in Primary Care Patients (KQ4)

Outcome	No. studies (n analyzed)	Type of effect	Pooled result (95% CI)*	<i>P</i> , %	Tau ²	Range of effects (in native units) [†]	Median (IQR) effects [†]
Anxiety symptom	severity						
All studies	22 (3,943)	SMD	-0.29 (-0.44 to -0.15)	70.6	0.06	-8.0 to 6.8	-1.8 (-2.8 to -0.5)
Anxiety required	10 (2,075)	SMD	-0.41 (-0.58 to -0.23)	40.2	0.02	-8.0 to 6.8	-2.3 (-3.0 to -1.4)
Anxiety or depression	12 (1,868)	SMD	-0.18 (-0.39 to 0.03)	66.7	0.06	-6.1 to 4.5	-0.7 (-2.4 to 0.4)
Depression symp	tom severity						
All studies	22 (3,970)	SMD	-0.32 (-0.46 to -0.19)	66.4	0.05	-9.0 to 6.3	-1.50 (-2.6 to 0.01)
Anxiety required	9 (1,990)	SMD	-0.49 (-0.74 to -0.25)	68.4	0.05	-9.0 to 6.3	-2.0 (-2.7 to -1.5)
Anxiety or depression	13 (1,980)	SMD	-0.20 (-0.34 to -0.06)	39.9	0.02	-6.5 to 4.4	-0.7 (-2.4 to 0.01)
Mental Components Score	7 (2,104)	SMD	0.17 (-0.03 to 0.36)	54.4	0.02	-5.4 to 9.8	0.4 (-1.3 to 3.5)
Physical Component Score	5 (1,656)	SMD	0.03 (-0.12 to 0.18)	13.0	0.0	-1.5 to 2.2	0.3 (-1.5 to 0.6)

^{*}Effect based on restricted maximum likelihood model with the Knapp-Hartung adjustment for small samples.

Abbreviations: CI = confidence interval; IQR = interquartile range; SMD = standardized mean difference.

[†]Range of effects for all study arms, subgroup analyses, and timepoints (i.e., not limited to records in the meta-analysis).

Table 34. Summary of Participant Demographic Characteristics in Primary Studies of Psychological Treatment of Anxiety in Primary Care Patients (KQ4); Weighted Mean (Number of Studies Reporting), Unless Otherwise Indicated

Population	No. of studies (No. US- based studies)	Total N	Mean age	% Women*	Race or ethnicity (US-based studies only), %	Race or ethnicity, range of % of participants among US-based studies
All	24 (7)	5,208	45.4 (24)	74.5 (24)	Black: 15.3 (6) Asian-Amer/PI: 1.50 (3) Native Amer/AN: 0.64 (2) Hispanic/Latino: 16.3 (5) White: 68.5 (6)	Black: 8 to 32 Asian-Amer/PI: 1 to 2.2 Native Amer/AN: 0.4 to 1 Hispanic/Latino: 7 to 24 White: 56.6 to 81.8
Older	4 (2)	717	69.1 (4)	61.9 (4)	Black: 18.2 (2) Asian-Amer/PI: 1.7 (2) Native Amer/AN: 0.4 (1) Hispanic/Latino: 9.82 (2) White: 75.6 (2)	Black: 17.9 to 18.7 Asian-Amer/PI: 1.4 to 2.2 Native Amer/AN: 0.4 to 0.4 Hispanic/Latino: 8.2 to 10.8 White: 70.2 to 78.9
Perinatal	3 (0)	459	32.2 (3)	100 (0)	NA	NA

^{*}Gender was not reported in studies of perinatal patients so participants are counted as women, recognizing that there may be some individuals who do not identify as women; non-binary/gender non-conforming categories were not reported in any studies.

Abbreviations: Asian-Amer/PI = Asian American/Pacific Islander; N = number of participants; Native Am/AN = Native American/Alaska Native; NR = not reported; US = United States.

Table 35. Summary of Intervention Components in Primary Research Studies of Psychological Treatment of Anxiety in Primary Care Patients (KQ4)

Anxiety required	Author, Year	IG	Duration, wks	Therapeutic approach	Est contact hrs	Delivery	PC Team role	Control
Yes	Clark, 2022 ³⁰⁵	IG1	14	CBT	25.5	In-person	None	Waitlist
Yes	Clark, 2022 ³⁰⁵	IG2	14	СВТ	NA	Phone, Web, Email or Text	None	Waitlist
Yes	Gensichen, 2019 ²⁷⁸	IG1	23	CBT	2	In-person, Print	Most/all	Usual care
Yes	Linden, 2005 ²⁸⁹	IG1	14	CBT	5.8	In-person	None	Waitlist
Yes	Nordgren, 2014 ²⁹⁰	IG1	10	CBT	NA	Web, Virtual	None	Attention Control
Yes	O'Mahen, 2022 ³⁰⁶	IG1	10	CBT	4.5	In-person	None	Usual specialty mental health care
Yes	Rollman, 2018 ²⁹³	IG1	26	СВТ	10.8	Phone, Web, Email or Text	None	Usual care
Yes	Rollman, 2018 ²⁹³	IG2	26	CBT, Support group	10.8	Phone, Web, Email or Text	None	Usual care
Yes	Roy-Byrne, 2010 ²⁹⁴	IG1	11	СВТ	NR	In-person	None	Usual care
Yes	Stanley, 2009 ²⁹⁸	IG1	12	СВТ	5.3	In-person, Phone	None	Minimal
Yes	Stanley, 2014 ²⁹⁷	IG1	26	CBT	5	In-person, Phone	None	Usual care
Yes	Vera, 2021 ³⁰⁴	IG1	16	CBT	22.5	In-person	None	Usual care
No	Burger, 2020 ²⁷⁴	IG1	33	CBT	NR	In-person	None	Usual care
No	Corpas, 2021 ²⁷⁵	IG1	8	CBT	8	In-person	None	Usual care
No	Fletcher, 2005 ²⁷⁷	IG1	12	CBT	NA	Print	None	Waitlist
No	Graham, 2020 ²⁸⁰	IG1	8	CBT	0.8	Phone, Web, Email or Text	None	Waitlist
No	Kendrick, 2005 ²⁸³	IG1	8	Problem-Solving Therapy	3.5	In-person	None	Usual care
No	Kendrick, 2005 ²⁸³	IG2	8	NR	3.5	In-person	None	Usual care
No	King, 2000 ²⁸⁴	IG1	NR	CBT	5	In-person	None	Usual care
No	King, 2000 ²⁸⁴	IG2	NR	Non-directive	5	In-person	Some	Usual care
No	Lam, 2010 ²⁸⁵	IG1	5	Problem-Solving Therapy	1.5	In-person	None	Minimal

Table 35. Summary of Intervention Components in Primary Research Studies of Psychological Treatment of Anxiety in Primary Care Patients (KQ4)

Anxiety required	Author, Year	IG	Duration, wks	Therapeutic approach	Est contact hrs	Delivery	PC Team role	Control
No	Lang, 2006 ²⁸⁶	IG1	NR	Problem-Solving Therapy	3	In-person, Phone	None	Usual care
No	Proudfoot, 2004 ²⁹²	IG1	9	СВТ	6.9	Web	None	Usual care
No	Schreuders, 2007 ²⁹⁵	IG1	NR	СВТ	3	Web	None	Usual care
No	Seekles, 2011 ²⁹⁶	IG1	8	Problem-Solving Therapy, Case Mgmt	NR	In-person, Web, Email or Text	None	Usual care
No	Suchan, 2022 ³⁰⁷	IG1	8	СВТ	NR	Phone, Web, Email or Text	None	Usual care
No	Sundquist, 2015 ²⁹⁹	IG1	8	Mindful	16	In-person	None	Usual care
No	Torres-Platas, 2019 ³⁰²	IG1	8	Mindful	16	In-person	None	Usual care

Abbreviations: CBT = cognitive behavioral therapy; Est = estimated; IG = intervention group; IG1 = intervention group 1; IG2 = intervention group 2; Mgmt = management; NA = not applicable; NR = not reported; PC = primary care.

Table 36. Participant Characteristics of Primary Research Studies of Pharmacologic Treatment of Anxiety in Primary Care Patients (KQ4)

Author, Year	Mean Age (Range), years	% Women*	Education	Other SES	Race or Ethnicity	BL MH status
Lenox-Smith, 2003 ²⁸⁷	47 (19-79)	59.0	High school grad: NR College grad: NR	Employed: NR Single: NR Other SES: NR	Black: NR Hispanic/Latino: NR Asian/AA: NR Native Am/AN: NR White: NR	NR
Lenze, 2009 ²⁸⁸	71.7 (60+)	61.3	High school grad: NR College grad: NR	Employed: NR Single: NR Other SES: Edu (yrs, mean): 13.9	Black: NR Hispanic/Latino: NR Asian/AA: NR Native Am/AN: NR White: 82.5	MDD: 24.9% GAD: 100% Exception: 14.7% Benzodiazepine: 0%

^{*}Gender was not reported in studies of perinatal patients so participants are counted as women, recognizing that there may be some individuals who do not identify as women; non-binary/gender non-conforming categories were not reported in any studies.

Abbreviations: Asian/AA = Asian/Asian American; BL MH = baseline mental health; Edu = education; GAD = generalized anxiety disorder; MDD = major depressive disorder; Native Am/AN = Native American/Alaska Native; NR = not reported; SES = socioeconomic status.

Table 37. Adverse Outcomes Reported in Primary Research Studies of Pharmacologic Treatment of Anxiety in Primary Care Patients (KQ5)

Author, Year	Medication	Serious Ad Events, N (Any Advers N (%)	se Events,	Dropout Due to Adverse Events, N (%)		Most Common Nonserious AEs
-	-	Medication	Placebo	Medication	Placebo	Medication	Placebo	•
Lenze, 2009 ²⁸⁸	Escitalopram	0	0	65 (76)	59 (64)	3 (4)	4 (4)	Fatigue or somnolence, sleep disturbance, urinary sx
Lenox-Smith, 2003 ²⁸⁷	Venlafaxine XL	4 (3.3)	5 (4.1)	112 (92)	110 (90)	NR	NR	NR
Lader, 1998 324	Buspirone	0	0	31 (38)	23 (28)	NR	NR	Headache, dizziness

Abbreviations: AEs = adverse events; N = number of participants; NR = not reported; sx = symptoms; XL = extended release.

Table 38. Characteristics of ESRs Addressing Harms of Pharmacologic Treatment of Anxiety (KQ5)

Author, Year	Quality	Outcomes	Population	Intervention	Last Search Date	Total # of Included Studies	Total N	Included Study Designs (Note if Conducted IPD Analysis)
Balasubramaniam, 2019 ³⁰⁹	Good	Anxiety, Harms	Older adults	AD	Oct-2018	12	NR	RCTs
Bighelli, 2018 ³¹⁰	Good	Anxiety, Harms	General population	AD	May-2017	47	9,377	RCTs
Breilmann, 2019 ³¹¹	Good	Anxiety, Harms	General population	BZD	May-2018	23	4,233	RCTs
Gupta, 2020 ³¹⁶	Good	Anxiety, Harms	Older adults	BZD	Aug-2018	5	553	RCTs
Imai, 2014 ³¹⁸	Good	Anxiety Harms	General population	Anxiolytics	Jan-2014	3	170	RCTs, Randomized cross-over trials
Jensen, 2019 ²⁴⁴	Good	Harms	General population	SSRIs	Dec-2017	30	>845,655	RCTs, Obsrv
Khanassov, 2018 ²⁴⁶	Good	Harms	General population	SSRIs and SNRIs	Nov-2016	33	NR	Obsrv
Kunutsor, 2018 ²⁴⁸	Good	Harms	General population	AD	Apr-2018	8	960,113 (9,027 VTEs)	Obsrv
Maslej, 2017 ²⁴⁹	Good	Harms	General population	AD	Jun-2014	16	378,400	RCTs, Obsrv
Na, 2018 ²⁵⁰	Good	Harms	General population	Bupropion, Mirtazapine	May-2017	7	NR	Obsrv
Slee, 2019 ³²⁰	Good	Anxiety, Harms	General population	Any pharm	Aug-2017	89	25,441	RCTs
Trajkova, 2019 ²⁵³	Good	Harms	General population	AD	Sep-2018	31	NR	Obsrv
Viswanathan, 2021 ²³²	Good	Depression, Anxiety, QoL or functioning, Maternal or fetal, Harms	Perinatal	Any pharm	Jun-2020	164	NR	RCTs, Obsrv, CCTs
Wang, 2018 ²⁵⁴	Good	Harms	Older adults	AD	December- 2017	5	53,955	RCTs, Obsrv

Table 38. Characteristics of ESRs Addressing Harms of Pharmacologic Treatment of Anxiety (KQ5)

Author, Year	Quality	Outcomes	Population	Intervention	Last Search Date	Total # of Included Studies	Total N	Included Study Designs (Note if Conducted IPD Analysis)
Williams, 2017 ³²²	Good	Depression, Anxiety, QoL or functioning, Harms	General population	Any pharm	Aug-2015	66	11,597	RCTs

Abbreviations: AD = antidepressant; BZD = benzodiazepines; CCTs = controlled clinical trials; ESRs = existing systematic reviews; IPD = individual participant data; N = number of participants; NR = not reported; Obsrv = observation; pharm = pharmacotherapy; QoL = quality of life; RCTs = randomized controlled trials; SNRIs = serotonin and norepinephrine reuptake inhibitor; SSRIs = selective serotonin reuptake inhibitors; VTE = venous thromboembolism.

Table 39. Observational Studies of Harms of Pharmacologic Treatment of Anxiety, Excluding Antidepressant Treatment (KQ5)

Author, Year	Study design (Quality)	Country	Study N	Population	Exposure	Outcome	Matching variables	OR (95% CI)
Cato, 2019 ³²⁵	Case- control (Fair)	SWE	308	General adults	Benzodiazepine (prescription)	Suicide death	Age, sex, psychiatric diagnosis, and mental health treatment in the same timeframe (1:1 matching)	1.83 (1.06 to 3.14)*
Sheehy, 2019 ³²⁶	Case- control (Good)	CAN	262,070	Pregnant	Benzodiazepine (dispensing)	Spontaneous abortion, gestational weeks 6-20	Gestational age and calendar year (1:5 matching)	1.85 (1.61 to 2.12)† Statistically significant effects for both long- and short- acting agents, and all specific agents. Dose-response effect was also identified.

^{*}Adjusted for prescription for antidepressant, anticonvulsant, lithium, psychostimulant, antipsychotics, sedatives; previous suicide attempt; previous inpatient psychiatric care; previous inpatient somatic care; age; sex; 9 mental health diagnosis categories (depressive, anxiety, aspergers/ADHD, etc.).

†Adjusted for antidepressant use, antipsychotic use, maternal age, welfare recipient, urban dweller, past 12 month healthcare utilization (inpatient, general practitioner, psychiatric, other specialty), past 12 month mental health diagnosis (mood and anxiety disorder, insomnia), folic acid exposure, medical comorbidities (hypertension, diabetes, asthma, thyroid disorders, tobacco, alcohol or other drug dependence), and other pregnancy in previous 12 months.

Abbreviations: CAN = Canada; CI = confidence interval; N = number of participants; OR = odds ratio; SWE = Sweden.

Table 40. Characteristics of Suicide Risk Screening Studies (KQ1)

Author, Year	Quality rating	Study Design (Unscreened Control?)	Study N	Country	Broad Population	Specific Population	FUP, wks	Screening Approach	Screen Pos, %	Condition Criteria	Benefit (KQ1)	Harm (KQ3)
Crawford, 2011 ³²⁷	Fair	RCT (Yes)	443	GBR	General adults	Adults answering "Yes" to either of two depression screening items	2	Screening	NR	"Yes" on either of two depression screening items	X	X

Abbreviations: FUP = followup; GBR = Great Britain; KQ = key question; N = number of participants; NR = not reported; Pos = positive; RCT = randomized controlled trial.

Table 41. Participant Characteristics of Suicide Risk Screening Studies (KQ1)

Author, Year	Mean Age (Range), years	% Women*	Education	Other SES	Race or Ethnicity	% Screen Pos	BL MH status
Crawford, 2011 ³²⁷	48.5 (16-92)	69.1	High school grad: NR College grad: Completed higher education, 33.0%	Employed: 47.7 Single: 56.9 Other SES: NR	Hispanic/Latino:	NR	"Yes" on either of 2- item screening questionnaire: 100%

^{*}Non-binary/gender non-conforming categories were not reported.

Abbreviations: Asian/AA = Asian/Asian American; BL MH = baseline mental health; Native Am/AN = Native American/Alaska Native; NR = not reported; Pos = positive; SES = socioeconomic status.

Table 42. Intervention Characteristics of Suicide Risk Screening Studies (KQ1)

Author, Year	J			Tng in Treatment	Generic tx Guide	Generic	Pt- Specific tx Rec		Sx Monitoring			PCP Role
Crawford,		NR	NR	NR	NR	NR	NR	NR	NR	NR		Not
2011 ³²⁷	adults	<u> </u>	<u> </u>	<u> </u>	<u> </u>	<u> </u>		<u> </u>	<u> </u>		<u> </u>	involved

Abbreviations: Med = medication; NR = not reported; PCP = primary care provider; Pop = population; Pt = patient; Rec = recommendation; sx = symptoms; Tng = training; tx = treatment.

Table 43. Results From Suicide Risk Screening Studies (KQ1)

Author, Year (Pop)	Outcome	Measure	IG	Analyzed	FUP, wks	OR (95% CI)	IG n/N (%)	CG n/N (%)	p- value	Adjusted
Crawford,	Suicide	Suicide	IG1	All	2	0.38 (0.02 to	0/164 (0.0)	1/187 (0.5)	NR	No
2011 ³²⁷ (G)	attempt	attempt				9.34)				
Crawford,	Suicidal	Felt life not	IG1	All	2	1.23 (0.76 to	46/164 (28.0)	45/187 (24.1)	NR	Yes
2011 ³²⁷ (G)	ideation	worth living				1.98)				
Crawford,	Suicidal	Thought of	IG1	All	2	1.36 (0.72 to	24/164 (14.7)	21/187 (11.3)	NR	Yes
2011 ³²⁷ (G)	ideation	taking own				2.54)				
		life								
Crawford,	Suicidal	Wished to be	IG1	All	2	1.01 (0.61 to	38/164 (23.2)	43/187 (22.9)	NR	Yes
2011 ³²⁷ (G)	ideation	dead				1.66)				

Abbreviations: CI = confidence interval; CG = control group; FUP = followup; G = general adults; IG = intervention group; IG1 = intervention group 1; NR = not reported; OR = odds ratio; Pop = population.

Table 44. Characteristics of Studies Examining Test Accuracy of Suicide Risk Screening Instruments to Identify People at Increased Risk of Suicide (KQ2)

Author, Year	Quality	Country	Brief population description	N analyzed	Diagnostic interview	Screening test
Desjardins, 2016 ³²⁸	Fair	USA	Age ≥18 years from the ED with any chief complaint	124	Unstructured interview from a psychiatrist	Suicide Risk Assessment Tool
Heisel, 2010 ³²⁹	Fair	USA	Age ≥65 years from primary care	626	SCID and Ham-D	GDS-15 GDS-SI
Olfson, 1996 ³³⁰	Fair	USA	Ages 18-70 years	1,001	SCID	SDDS-PC - Feeling suicidal SDDS-PC - Thoughts of death SDDS-PC - Wishing you were dead

Abbreviations: ED = emergency department; GDS = Geriatric Depression Scale; GDS-SI = Geriatric Depression Scale – Suicide Ideation; HAM-D = Hamilton Rating Scale for Depression; N = number of participants; SCID = Structured Clinical Interview for DSM Disorders; SDDS-PC = Symptom Driven Diagnostic System for Primary Care; USA = United States of America.

Table 45. Participant Characteristics for Studies of Test Accuracy of Suicide Risk Screening Instruments (KQ2)

Author, Year	N	Suicide Risk, n/n (%)	Mean Age	Age Range	% Women*	Race or Ethnicity, %	SES
Heisel, 2010 ³²⁹	626	69/626 (11)	75	65-95	62	White: 93 Black: 5 Other: 2	Mean years of education: 14 Employment Status, % Retired: 82 Unemployed/disability benefits: 2 Part/Full-time employment: 14 Part/Full-time student: <1
Olfson, 1996 ³³⁰	1,001	12/1,001 (1.2)	49	18-70	63	NR	NR
Desjardins, 2016 ³²⁸	124	3/124 (2.4)	47	≥18	50	NR	NR

^{*}Non-binary/gender non-conforming categories were not reported in any studies.

Abbreviations: N = number of participants; NR = not reported; SES = socioeconomic status.

Table 46. Characteristics of Suicide Prevention Studies (KQ4)

Author, Year	Quality rating	Study design	Study N	Country	Target pop	Population	Followup, wks	Intervention	Benefits	Harms
Borschmann, 2013 ³³⁶	Good	RCT	88	GBR	General adults	Adults with borderline personality disorder and self-harm in the past 12 months	26	IG1: One 60-min joint crisis plan meeting.	Х	Х
Bruce, 2004 ³³⁷	Fair	Cluster RCT	598	USA	Older adults	Adults age ≥60 years with MDD or minor depressive disorder	16, 35, 52	IG1: Individually tailored in-person or phone-based depression care management.	X	
Bush, 2017 ³³⁸	Good	RCT	118	USA	General adults	Veterans in mental health treatment expressing suicidal ideation	3, 6, 12	IG1: App-based CBT intervention.	X	
Carter, 2010 ³⁴⁰	Fair	RCT	76	AUS	General adults	Adult women, ages 18-65 years, with borderline personality disorder and a history of self- harm	13, 26	IG1: Individual (number NR) and 24 group DBT sessions, and phone calls (number NR) with individual therapist.	X	
Davidson, 2006 ³⁴²	Good	RCT	106	GBR	General adults	Patients with borderline personality disorder and self-harm in previous 12 months	52, 104	IG1: Up to 30 60-min CBT sessions	Х	
Franklin, 2016 ³⁴³	Fair	RCT	163	USA	General adults	Adults recruited from online mental health forums reporting at least one suicidal behavior within the past year	4	IG1: Mobile game- like app called Therapeutic Evaluative Conditioning (TEC), designed to increase aversion to self- injurious thoughts and behaviors and	X	

Table 46. Characteristics of Suicide Prevention Studies (KQ4)

Author, Year	Quality rating	Study design	Study N	Country	Target pop	Population	Followup, wks	Intervention	Benefits	Harms
								decrease aversion to the self.		
Goodman, 2016 ³⁴⁵	Fair	RCT	91	USA	General adults	Veterans ages 18- 55 years at high risk of suicide	12, 26, 52	IG1: 26 50- to 60- min individual and 26 90-min group DBT sessions.	X	
Jobes, 2017 ³⁴⁷	Fair	RCT	148	USA	General adults	Active-duty US Army soldiers, age ≥18 years with significant suicidal ideation (≥13 on SSI-C)	4, 13, 26, 52	IG1: ≥4 counseling sessions based on CAMS approach.	X	
Katz, 2022 ³⁶²	Fair	RCT	519	USA	General adults	Veterans with depression or bipolar disorder who had survived a recent suicidal event	8.5, 52	IG1: Lithium 600 mg/d for 1 year plus usual VA mental health care	X	X
Kovac, 2002 ³⁴⁸	Fair	RCT	121	USA	General adults	College students age ≥18 years who screened positive for increased risk of suicide	2, 6	IG1: Four 20-min writing sessions over 2 weeks about thoughts and feelings associated with the most difficult time(s) in their life.	X	
Linehan, 2006 ³⁴⁹	Fair	RCT	111	USA	General adults	Women ages 18- 45 years with borderline personality disorder and recent self-harm	52, 104	IG1: 52 1-hr individual and 52 2.5-hr group DBT sessions, plus telephone consultation as needed.	X	
McMain, 2017 ³⁵⁰	Fair	RCT	84	CAN	General adults	Adults ages 18-60 years with borderline personality disorder and recent history of	10, 20, 32	IG1: 20 2-hour DBT skills training group sessions.	X	

Table 46. Characteristics of Suicide Prevention Studies (KQ4)

Author, Year	Quality rating	Study design	Study N	Country	Target pop	Population	Followup, wks	Intervention	Benefits	Harms
						suicidal and/or NSSI episodes.				
Mühlmann, 2021 ³⁵¹	Fair	RCT	402	DNK	General adults	Adults age ≥18 years in Denmark with suicidal thoughts	6, 32	IG1: Six online self- help CBT modules, available over 6 weeks.	X	
Pigeon, 2019 ³⁵³	Good	RCT	54	USA	General adults	Veterans ages 18-70 years who screened positive for suicidal ideation, insomnia, and co-occurring PTSD and/or depression.	6	IG1: Four individual sessions of brief CBT for insomnia with a behavioral health provider.	X	
Pistorello, 2012 ³⁵⁴	Fair	RCT	63	USA	General adults	College students experiencing suicidal ideation with a history of self-harm and characteristics of borderline personality disorder	12, 26, 38, 52, 78	IG1: 52 50-min individual and 52 90-min DBT group sessions, additional coaching as needed.	X	
Pistorello, 2021 ³⁶³	Fair	RCT	62	USA	General adults	College students seeking services at a college counseling center and at risk for suicide	13	IG1: 4 to 8 weekly CAMS therapy sessions.	Х	
Priebe, 2012 ³⁵⁵	Fair	RCT	80	GBR	General adults	Patients with borderline personality disorder and recent self-harm	52	IG1: 52 1-hour individual and 52 2-hour DBT group sessions, telephone coaching as needed.	Х	

Table 46. Characteristics of Suicide Prevention Studies (KQ4)

Author, Year	Quality rating	Study design	Study N	Country	Target pop	Population	Followup, wks	Intervention	Benefits	Harms
Riblet, 2022 ³⁶⁴	Fair	RCT	20	USA	General adults	Primary care veteran patients at risk for suicide	4, 13	IG1: Educational materials, 1-hour phone or video educational session followed by 6 additional contacts over 3 months; focus on symptom monitoring, safety planning, treatment adherence.	X	
Simon, 2022 ³⁶⁵	Good	RCT	18882	USA	General adults	Adult outpatients who report recent frequent suicidal thoughts (PHQ-9 item 9=2-3)	78	IG1: Structured care management program, including a series of patient outreach contacts over 12 months. IG2: 4-session online skills training program supported by messages from skills coach to support program engagement, offered for up to 12 months.	X	
Torok, 2022 ³⁶⁶	Fair	RCT	455	AUS	General adults	Young adults (ages 18-25 years) at risk of suicide	6	IG1: LifeBuoy: a brief, self-guided DBT smartphone application with 7 modules delivered over 6 weeks.	X	
Van Orden, 2021 ³⁵⁹	Fair	RCT	62	USA	Older adults	Adults, age ≥60 years, reported subjective disconnection (feeling lonely	3, 6, 10	IG1: Up to 10 in- home individual social activation intervention sessions over	Х	

Table 46. Characteristics of Suicide Prevention Studies (KQ4)

Author, Year	Quality rating	Study design	Study N	Country	Target pop	Population	Followup, wks	Intervention	Benefits	Harms
						and/or like a burden)		approximately 10 weeks.		
van Spijker, 2014 ³⁵⁸	Good	RCT	236	NLD	General adults	Adults age ≥18 years scoring between 1 and 26 on Beck Scale for Suicide Ideation (BSS)	2, 4, 6	IG1: 6-week online CBT educational modules with automated email followup.	X	
Ward- Ciesielski, 2017 ³⁶¹	Fair	RCT	93	USA	General adults	Adults age ≥18 years with suicidal ideation in the past week and no mental health treatment in the past month	1, 4, 12	IG1: One 45- to 60- min DBT session.	X	

Abbreviations: AUS = Australia; CAMS = Collaborative Assessment and Management of Suicidality; CAN = Canada; CBT = cognitive behavioral therapy; DBT = dialectical behavior therapy; GBR = Great Britain; IG1 = intervention group 1; MDD = major depressive disorder; NLD = Netherlands; NR = not reported; NSSI = non-suicidal self-injury; pop = population; PHQ = Patient Health Questionnaire; PTSD = post-traumatic stress disorder; RCT = randomized controlled trial; SSI-C = Scale for Suicide Ideation--Current; USA = United States of America.

Table 47. Summary of Meta-Analysis Results for Suicide Prevention Studies (KQ4)

Outcome	No. studies (n analyzed)	Type of effect	Pooled result (95% CI)*	P, %	Tau ²	Range of effects [†]	Median (IQR) effects [†]
% With suicide attempt	12 (14,573)	OR	0.94 (0.73 to 1.22)	11.2	0.02	0.34 to 4.59 ARD: -23.6 to +8.3 percentage points	0.94 (0.61 to 1.05) ARD: 0.0 (-2.6 to +0.5) percentage points
Suicidal ideation (continuous measures)	12 (1,734)	SMD	-0.14 (-0.31 to 0.02)	54.8	0.04	Mean diff in change: -11.8 to +5.2	Mean diff in change: -0.7 (-2.5 to +0.2)
Depression symptoms severity	11 (2,177)	SMD	-0.22 (-0.33 to -0.10)	0	0	-12.8 to +2.5	-1.8 (-3.2 to -0.3)

^{*}Effect based on restricted maximum likelihood model with the Knapp-Hartung adjustment for small samples.

Abbreviations: ARD = absolute risk difference; CI = confidence interval; diff = difference; IQR = interquartile range; OR = odds ratio; SMD = standardized mean difference.

[†]Range of effects for all study arms, subgroup analyses, and timepoints (i.e., not limited to records in the meta-analysis).

Table 48. Summary of Participant Demographic Characteristics Among Studies of Suicide Prevention (KQ4); Weighted Mean (Number of Studies Reporting), Unless Otherwise Indicated

Condition	No. of studies (no. US- based studies)	Total N	Mean age	% Women*	Race or ethnicity (US- based studies only)	Race or ethnicity, range of % of participants among US-based studies
Suicide	23 (15)	22,632	33.8 (21)	66.3 (22)	Black: 4.7 (12) Asian-Amer/PI: 3.4 (9) Native Amer/AN: 0.8 (7) Hispanic/Latino: 8.7 (10) White: 74.3 (14)	Black: 1.8 to 31.9 Asian-Amer/PI: 1 to 16.1 Native Amer/AN: 0.7 to 4.8 Hispanic/Latino: 3.6 to 45.1 White: 14.3 to 92

^{*}Gender was not reported in studies of perinatal patients so participants are counted as women, recognizing that there may be some individuals who do not identify as women; non-binary/gender non-conforming categories were not reported in any studies.

Abbreviations: Asian-Amer/PI = Asian American/Pacific Islander; N = number of participants; Native Am/AN = Native American/Alaska Native; US = United States.

Table 49. Intervention Characteristics of Suicide Prevention Studies (KQ4)

Author, Year	IG	Duration, wks	Therapeutic Approach	Est Contact Hours	Delivery	PC Team Role	Control
Borschmann, 2013 ³³⁶	IG1	0.14	Other	1	In-person	None	Usual care
Bruce, 2004 ³³⁷	IG1	NR	Care management		In-person, Phone	Some	Usual care
Bush, 2017 ³³⁸	IG1	12	CBT	NR	Web	None	Enhanced usual care
Carter, 2010 ³⁴⁰	IG1	26	DBT	24	In-person, Phone	None	Usual care
Davidson, 2006 ³⁴²	IG1	52	CBT	3	In-person	None	Usual care
Franklin, 2016 ³⁴³	IG1	4	Other	NR	Virtual	None	Usual care
Goodman, 2016 ³⁴⁵	IG1	26	DBT	62.8	In-person, Phone	None	Usual care
Jobes, 2017 ³⁴⁷	IG1	4-52	Other	2.5	In-person	None	Enhanced usual specialty MH care
Katz, 2022 #41302	IG1	52	Lithium	NA	NA	Most/all	Placebo
Kovac, 2002 ³⁴⁸	IG1	2	Other	1.3	In-person	None	Minimal
Linehan, 2006 ³⁴⁹	IG1	52	DBT	182	In-person, Phone	None	Enhanced usual specialty MH care
McMain, 2017 ³⁵⁰	IG1	20	DBT	41.5	In-person	None	Waitlist
Mühlmann, 2021 ³⁵¹	IG1	6	CBT	NR	Web	None	Waitlist
Pigeon, 2019 ³⁵³	IG1	6	CBT	1	In-person	None	Usual care
Pistorello, 2012 ³⁵⁴	IG1	52	DBT	121.3	In-person, Phone	None	Enhanced usual specialty MH care
Pistorello, 2021 #42286	IG1	4-8	CAMS	8	In-person	None	Usual specialty MH care
Priebe, 2012 ³⁵⁵	IG1	52	DBT	156	In-person, Phone	None	Usual care
Riblet, 2022 ³⁶⁴	IG1	13	Other	2.5	Phone, Print, Video	None	Usual specialty MH care
Simon, 2022 ³⁶⁵	IG1	52	Case management	NR	Phone, Email or Text	None	Usual care
Simon, 2022 ³⁶⁵	IG2	52	DBT	NR	Phone, Web, Email or Text	None	Usual care
Torok, 2022 ³⁶⁶	IG1	6	DBT	0.6	Smartphone/App	None	Attention Control
Van Orden, 2021 ³⁵⁹	IG1	10	Social-behavioral activation	10	In-person	None	Usual care
van Spijker, 2014 ³⁵⁸	IG1	6	CBT	21	Web	None	Usual care

Table 49. Intervention Characteristics of Suicide Prevention Studies (KQ4)

Author, Year	IG	Duration, wks	Therapeutic Approach	Est Contact Hours	Delivery	PC Team Role	Control
Ward-Ciesielski, 2017 ³⁶¹	IG1	0.14	DBT	0.8	In-person	None	Minimal

Abbreviations: CAMS = collaborative assessment and management of suicidality; CBT = cognitive behavioral therapy; DBT = dialectical behavior therapy; Est = estimated; IG = intervention group; IG1 = intervention group 1; MH = mental health; NR = not reported; PC = primary care.

Table 50. Summary of Evidence

Key Question Condition	No. of studies (N randomized)	Summary of Findings	Consistency and Precision	Other Limitations	Strength of Evidence	Applicability
Depression KQ1 (screening benefits)	14 RCTs, 3 CCTs (n=18,437)	Evidence supported the benefits of screening for depression. For example, ORs (95% CI) at 6 months post-baseline or 6 months postpartum (or the closest followup timepoint to 6 months) include: • Prevalence of depression or clinically important symptomatology: 0.60 ([0.50 to 0.73]; 8 studies [n=10,244];	Reasonably consistent, reasonably precise	Few studies with unscreened control groups and limited capacity for conducting such studies, as screening for depression becomes the standard of care; heterogeneity in interventions and limited evidence on screening without further practice supports	Moderate for benefit	Most studies either conducted outside the US or, among US-based studies, published >15 years ago. Applicability to current US healthcare systems unclear.
Depression KQ2 (accuracy of screening tools)	10 ESRs (~196 studies, N~75,000), 14 test accuracy studies (N=8,819)	Adequate sensitivity and specificity for the PHQ-9 Linear, PHQ-8, PHQ-2, Whooley, CES-D, EPDS, and GDS.	Consistent, precise	Most of the ESRs were not restricted to primary care populations	High	Most of the studies were not conducted in the US.

Table 50. Summary of Evidence

Key Question Condition	No. of studies (N randomized)	Summary of Findings	Consistency and Precision	Other Limitations	Strength of Evidence	Applicability
Depression KQ3 (harms of screening)	Directly assessed harms: 1 (n=642) Indirectly used to infer harms: 14 RCTs, 3 CCTs (n=18,437)	One study reported no adverse events in either group. Studies included for KQ1 did not show a pattern of results indicating harmful impact.	Consistent, imprecise	Adverse events rarely directly assessed	Moderate for little to no harm	Most studies either conducted outside the US or, among US-based studies, published >15 years ago. Applicability to current US healthcare systems unclear.
Depression KQ4 (benefits of treatment)	30 ESRs of psychological treatment (≥346 RCTs, N~45,078) 10 ESRs of pharmacologic treatment (≥522 studies, N ≥116,477)	Psychological treatment improved depression and other health outcomes such as anxiety symptoms, hopelessness, quality of life, and functioning. The broadest analysis indicated a moderate to large effect on depression (SMD, -0.72 [95% CI, -0.78 to -0.67]; k=385, N not reported, but estimated at approximately 33,000). The effect was smaller when limited to studies in primary care patients, but clearly statistically significant (SMD, -0.42 [95% CI, -0.56 to -0.29]; k=59, N not reported). Antidepressant medications consistently demonstrated increased rates of remission and response to treatment, and small but statistically significant reductions in depressive symptom severity. For example, fluoxetine, which had the largest body of evidence with 117 studies, was associated with a small reduction in symptom severity (SMD, -0.23 [95% CI, -0.28 to -0.19]), a 46% increase in the odds of remission (OR, 1.46 [95% CI, 1.34 to 1.60]) and a 52%	Consistent, precise	Most ESRs examined post- treatment outcomes with little information on longer-term followup. There was evidence of publication/ reporting bias, however effects were still statistically significant after adjusting for these biases. Evidence for benefit in a priori populations of interest was very limited in	High for benefit	Studies recruited from a wide range of community, online, and clinic sources, wide range of countries, and effect sizes in subgroup analyses limited to primary care settings tended to be smaller than broad-based analyses.

Table 50. Summary of Evidence

Key Question Condition	No. of studies (N randomized)	Summary of Findings	Consistency and Precision	Other Limitations	Strength of Evidence	Applicability
		increase in the odds treatment response (OR, 1.52 [95% CI, 1.40 to 1.66], number of studies and individuals included in each specific analysis was not reported, nor were ℓ values)		the synthesized literature, particularly on the effect of antidepressant medications.		
Depression KQ5 (harms of treatment)	4 ESRs of psychological treatment (~63 RCTs, N~8,466) 22 ESRs of pharmacologic treatment k~697 studies, N >9 million 1 cohort study of pharmacologic (N=358,351)	In 3 ESRs, deterioration rates were either lower with psychological interventions or did not differ statistically from control groups. A separate review among older adults reported that none of the 14 included trials reported safety data. Pharmacologic treatment was associated with a higher risk of dropout due of adverse events with all agents examined and a higher risk of serious adverse events with SSRI use (OR, 1.39 [95% CI 1.12 to 1.72], 44 RCTs, N not reported,	Dropout due to adverse effects: Consistent, reasonably precise Suicide attempt: Consistent, Imprecise Other serious harms: Inconsistent, imprecise	Psychological: Harms not directly reported Pharmacologic: RCTs underpowered to identify rare serious outcomes, observational studies could not control for important confounders	Psychological: Low for little to no harm Pharmacologic: Moderate for increased risk of non- serious harms Low for increased risk of serious harm	Population and settings characteristics were not reported in the ESRs.

Table 50. Summary of Evidence

Key Question Condition	No. of studies (N randomized)	Summary of Findings	Consistency and Precision	Other Limitations	Strength of Evidence	Applicability
Anxiety KQ1 (screening benefits)	2 RCTs (n=918)	Both studies found no group differences in anxiety or general mental health symptom severity at 13 to 22 weeks of followup. Absolute differences in change ranged from -1.5 to 0.3 on 16- and 40-point scales.	Reasonably consistent, Imprecise	Limited number of studies	Insufficient	Both conducted in US primary care settings, one study published in 1994 so may not reflect current practice.
Anxiety KQ2 (accuracy of screening tools)	10 test accuracy studies (n=6,463)	Adequate sensitivity and specificity for the GAD-7 to detect GAD. More limited evidence for the GAD-2 to detect GAD. GAD-7 and GAD-2 were less accurate for identifying any anxiety disorder. Limited evidence for the GAD-7, GAD-2, and PHQ-PD to detect PD. Limited evidence for the GAD-7 and GAD-2 to detect SAnD.	Reasonably consistent, reasonably precise	Few studies, limited replication	Moderate for the GAD-2/7 to detect GAD Low for all other instruments and conditions	Many studies were conducted in the US, but those limited to older adults and pregnant women and the largest general adult study were conducted outside of the US.
Anxiety KQ3 (harms of screening)	Directly assessed harms: 0 Indirectly used to infer harms: 2 RCTs (n=918)	No studies reported on harms of screening for anxiety. Studies included for KQ1 did not show a pattern of results indicating harmful impact.	Consistent, imprecise	Minimal evidence	Insufficient	Both studies included for KQ1 outcomes conducted in US primary care settings, one study published in 1994 so may not reflect current practice.
Anxiety KQ4 (benefits of treatment)	Psychological: 24 RCTs (N=5,307), 8 ESRs (~144 RCTs, N~11,030)	Psychological interventions showed a relatively small but statistically significant reduction in anxiety symptom severity in primary care patients with anxiety (SMD, -0.41 [95% CI, -0.58 to -0.23]; 10 RCTs [n=2,075]; $P=40.2\%$), but not among mixed populations of people with anxiety or depression (SMD, -0.18 [95% CI, -0.39	Consistent, reasonably precise	Only 10 studies were among anxiety patients, others were in mixed populations with anxiety or depression;	High for benefit	24 studies in primary care populations, but only 7 conducted in the US; all studies reporting race or ethnicity included majority (57% to 82%) White participants.

Table 50. Summary of Evidence

Key Question Condition	No. of studies (N randomized)	Summary of Findings	Consistency and Precision	Other Limitations	Strength of Evidence	Applicability
	Pharmacolog ic: 2 RCTs (N=423), 10 ESRs (~227 RCTs, N~40,803)	to 0.03]; 12 RCTs [n=1,868]; \$\mathcal{P}\$=66.7%). In the ESRs (not limited to primary care patients), psychological treatment was associated with reduced anxiety symptoms; SMDs at post treatment among broad adult populations were -0.80 and larger and CBT was also associated with improved depression symptom severity and quality of life. More limited evidence suggested a benefit in older and perinatal patients as well. For pharmacologic treatment, 2 RCTs of venlafaxine and escitalopram in primary care patients both showed a benefit with antidepressant use. ESRs, not limited to primary care patients, reported improved anxiety and other outcomes for people taking antidepressants and benzodiazepines compared to placebo. For example, among patients with generalized anxiety disorder, the SMD for change in anxiety symptom severity with SSRIs was -0.66 (95% CI, -0.90 to -0.43, 31 studies, N and \$\mathcal{P}\$ not reported).		limited evidence in older adults, limited evidence in perinatal patients; little information on outcomes beyond 8-12 weeks. There was evidence of publication and reporting bias among pharmacother- apy trials, however statistical significance remained after adjustment.		
Anxiety KQ5 (harms of treatment)	Psychological: 0 directly reported Inferred from KQ4 studies Pharmacol- ogic: 3 RCTs (N=669), 8 ESRs (~112 RCTs,	None of the RCTs or ESRs of psychological treatment reported on adverse events, but there was no pattern of effects indicating an elevated risk of harm. For pharmacologic treatment, evidence indicated an increase in non-serious harms as measured by a higher percent of participants taking medication (vs. placebo) experiencing any adverse	Psychological: Consistent, imprecise Pharmacol- ogic, non- serious: Consistent, reasonably precise	Specific serious outcomes were rare and studies were underpowered to identify; little information on outcomes beyond 8-12 weeks. Case-	Low for psychological for little to no harm Moderate for non-serious harms of pharmacotherapy	Population and settings characteristics were not reported in the ESRs.

Table 50. Summary of Evidence

Key Question Condition	No. of studies (N randomized)	Summary of Findings	Consistency and Precision	Other Limitations	Strength of Evidence	Applicability
	N~29,674), 2 case-control (N=262,3780)	events and withdrawals due to adverse events. Serious adverse events were rare; case-control studies suggested a possible increased risk in suicide deaths and spontaneous abortion with benzodiazepine, but these data had important limitations.	Pharmacologic, serious: Consistent, imprecise	control studies could not fully control for important confounders and study on suicide used only prescription as an exposure (rather than dispensings)	Insufficient for serious harms of pharmaco- therapy	
Suicide risk KQ1 (screening benefits)	1 RCT (n=443)	Among primary care patients who screened positive for depression, there was 1 suicide attempt after 2 weeks; there were no group differences on any of 3 items measuring suicidal ideation.	Consistency NA, imprecise	Single study, very short-term followup, limited to people who screened positive for depression	Insufficient	Conducted in the UK and limited to people with symptoms of depression.
Suicide risk KQ2 (accuracy of screening tools)	3 test accuracy studies (n=1,751)	GDS-15, GDS-SI, and the SDDS-PC had adequate test accuracy to detect suicidal ideation.	Consistency NA, precision, NA	Not replicated in more than 1 study.	Insufficient	All studies took place in the US, 2 in primary care.
Suicide risk KQ3 (harms of screening)	1 RCT (n=443)	Two of three suicidal ideation items indicated a possible higher risk with screening; however, the findings were inconclusive due to the lack of statistical significance and very wide confidence intervals.	Consistency NA, imprecise	Single study, very short-term followup, limited to people who screened positive for depression	Insufficient	Conducted in the UK and limited to people with symptoms of depression.

Table 50. Summary of Evidence

Key Question Condition	No. of studies (N randomized)	Summary of Findings	Consistency and Precision	Other Limitations	Strength of Evidence	Applicability
Suicide risk KQ4 (benefits of treatment)	23 RCTs (n=22,632)	A very large (n=18,882) study conducted in 4 US healthcare systems found that two separate suicide prevention interventions were associated with either no impact on suicide attempts (HR, 1.07 [97.5% CI, 0.84 to 1.37] for a care management intervention) or an <i>increased</i> risk of suicide attempts (HR, 1.29 [97.5% CI, 1.02 to 1.64] for a low-intensity online intervention). Most other studies had very few participants with suicide attempts and the pooled effect was not statistically significant (OR, 0.94 [95% CI, 0.73 to 1.22]; 12 RCTs [n=14,573]; \(\beta=11.2\% \)). The impact of psychological interventions (e.g., dialectical and cognitive behavioral therapy) on suicide deaths could not be determined due to the small number of events. Although there was a small statistically significant benefit for depression symptom severity, there was no clear improvement over usual care for suicidal ideation, self-harm, other mental outcomes, or emergency or inpatient healthcare utilization. No studies tested a pharmacologic intervention compared with a placebo control.	Inconsistent, imprecise	Control groups were typically usual specialty mental health care (enhanced or optimized in some cases) so may be considered comparative effectiveness studies; some trials had primary aims of broad self-harm reduction (i.e., not focused on self-harm with suicidal intent)	Suicide death: Insufficient Suicide attempts: Moderate that some interventions are associated with no benefit or increased risk of harm compared with usual mental health care Suicide ideation, depression, other mental health: Low for small to no benefit compared with usual specialty mental health care	15 trials conducted in the US; primarily- White non-Hispanic participants; studies were required to have identified participants through outpatient or community settings, rather than through emergency or inpatient settings.

Table 50. Summary of Evidence

Key Question Condition	No. of studies (N randomized)	Summary of Findings	Consistency and Precision	Other Limitations	Strength of Evidence	Applicability
Suicide risk KQ5 (harms of treatment)	Directly assessed harms: 2 (n=607) Indirectly used to infer harms: 15 RCTs (n=1,994)	Two studies reported on harms. There were no differences between groups at followup on an instrument designed to assess the perceived level of coercion experienced by service users during hospital admission. The study of lithium found a higher rate of non-serious adverse events (75.7% with lithium, 69% with placebo, p-value not reported), a slightly higher rates of serious adverse events (38.8% with lithium, 34.1% with placebo, p-value not reported) but no difference in withdrawals due to adverse events (1.2% with lithium, 1.5% with placebo, p-value not reported). There was no pattern of effect in the studies included for KQ4 to indicate paradoxical harms of treatment.	Consistent, imprecise	Minimal evidence	Low	15 trials conducted in the US; primarily-White non-Hispanic participants; studies were required to have identified participants through outpatient or community settings, rather than through emergency or inpatient settings.

Abbreviations: CBT = cognitive behavioral therapy; CCTs = controlled clinical trials; CES-D = Center for Epidemiologic Studies Depression Scale; CI = confidence interval; EPDS = Edinburgh Postnatal Depression Scale; ESRs = existing systematic reviews; GAD = generalized anxiety disorder; GAD-2 = Generalized Anxiety Disorder 2-Item Scale; GAD-7 = Generalized Anxiety Disorder 7-Item Scale; GDS = Geriatric Depression Scale; HR = hazard ratio; k = number of trials; KQ = key question; MD = mean difference; N = number of participants; NA = not applicable; OR = odds ratio; PD = panic disorder; PHQ = Patient Health Questionnaire; PHQ-PD = Patient Health Questionnaire-Panic Disorder; RCTs = randomized controlled trials; SAnD = social anxiety disorder; SDDS-PC = Symptom Driven Diagnostic System for Primary Care; SMD = standardized mean difference; SSRIs = selective serotonin reuptake inhibitors; UK = United Kingdom; US = United States

Search Strategy

Original search - Date delivered: 6/12/20

Bridge 1 – Date delivered: 9/24/21 Bridge 2 – Date delivered: 9/7/22

Screening, psychotherapy, and pharmacotherapy trials

Sources Searched: database and platform					
MEDLINE via Ovid					
Cochrane Central Register of Controlled Clinical Trials					
via Wiley					
PsycInfo via Ovid					

Screening instruments

Sources Searched: database and platform						
MEDLINE via Ovid						
Cochrane Central Register of Controlled Clinical Trials						
via Wiley						
PsycInfo via Ovid						

Key:

/ = MeSH subject heading

\$ = truncation

ti = word in title

ab = word in abstract

pt = publication type

* = truncation

kw = keyword

adj = adjacent

md = methods

po = population

Medline

Medline Screening, psychotherapy and pharmacotherapy trials bridge search 2:

Ovid MEDLINE(R) ALL <1946 to September 06, 2022>

- 1 Depression/ 143555
- 2 Depressive Disorder/ 74755
- 3 Depressive Disorder, Major/ 36338
- 4 Dysthymic Disorder/ 1171
- 5 depressive disorder, treatment-resistant/ 1972
- 6 Depression, Postpartum/ 6992
- 7 (depress\$ or dysthym\$).ti. 173632
- 8 (depress\$ adj3 disorder\$).ti,ab. 65779
- 9 (depress\$ or dysthym\$).ti,ab. 529334
- 10 limit 9 to ("in data review" or in process or publisher or "pubmed not medline") 62055
- 11 or/1-8,10 345293
- 12 limit 11 to (english language and yr="2014 -Current") 148910
- 13 anxiety disorders/ 39511

- 14 panic disorder/ 7225
- 15 phobic disorders/ 11124
- 16 Phobia, Social/ 1103
- 17 (anxiet\$ or overanxious or anxious\$ or phobia\$ or phobic or panic).ti. 75260
- 18 ((anxiet\$ or overanxious or anxious\$ or phobia\$ or phobic or panic) adj3 disorder\$).ti,ab. 52620
- 19 or/13-18 120836
- 20 limit 19 to (english language and yr="1990 -Current") 99331
- 21 suicide/43725
- 22 suicidal ideation/ 11272
- 23 suicide, attempted/ 22198
- 24 Suicide, Completed/ 267
- 25 Self-Injurious Behavior/ 9385
- 26 (suicid\$ or parasuicid\$ or self harm\$ or Self Injur\$).ti. 55339
- 27 or/21-26 82736
- 28 limit 27 to (english language and yr="2012 -Current") 33920
- 29 12 or 20 or 28 251944
- 30 Mass screening/ 114430
- 31 (screen\$ or casefinding or case finding or "trained to identify" or "trained in identifying").ti,ab. or (diagnos\$ or detect\$ or identif\$).ti. 2196135
- 32 30 or 31 2221747
- 33 (clinical trial or adaptive clinical trial or clinical trial, phase iii or clinical trial, phase iv or controlled clinical trial or randomized controlled trial or equivalence trial or pragmatic clinical trial or Meta-Analysis).pt. 1091511
- clinical trials as topic/ or adaptive clinical trials as topic/ or clinical trials, phase iii as topic/ or clinical trials, phase iv as topic/ or controlled clinical trials as topic/ or non-randomized controlled trials as topic/ or equivalence trials as topic/ or intention to treat analysis/ or pragmatic clinical trials as topic/ or meta-analysis as topic/ 383613
- control groups/ or double-blind method/ or single-blind method/ or random allocation/ or placebos/ 323068
- 36 (randomized or randomised or placebo or randomly or phase iii or phase 3).ti,ab. 1162933
- 37 (RCT or sham or dummy or single blind\$ or double blind\$ or allocated or allocation or triple blind\$ or treble blind\$).ti,ab. 427756
- 38 ((control\$ or clinical) adj3 (study or studies or trial\$ or group\$)).ti,ab. 1769266
- 39 (Nonrandom\$ or non random\$ or non-random\$ or quasi-random\$ or quasirandom\$).ti,ab. 50919
- 40 ((open label or open-label) adj5 (study or studies or trial\$)).ti,ab. 42031
- 41 ((equivalence or superiority or non-inferiority or noninferiority) adj3 (study or studies or trial\$)).ti,ab. 10434
- 42 (pragmatic study or pragmatic studies).ti,ab. 533
- 43 ((pragmatic or practical) adj3 trial\$).ti,ab. 5285
- 44 ((quasiexperimental or quasi-experimental) adj3 (study or studies or trial\$ or design)).ti,ab. 15227
- 45 (metaanaly\$ or meta analy\$).ti,ab. 245180
- 46 or/33-45 3159250
- 47 29 and 32 and 46 5479
- 48 remove duplicates from 47 5446

```
49
        limit 19 to (english language and yr="2015 -Current")
                                                               48642
50
        limit 27 to (english language and yr="2012 -Current")
                                                               33920
51
       49 or 50
                       81404
52
       46 and 51
                       16250
53
        exp Psychotherapy/
                               213730
54
        Counseling/
                       38907
55
        Directive Counseling/
                               2429
        Problem Solving/
56
                               26484
57
        psychoanalysis/9853
58
        motivational interviewing/
                                       2437
59
        psychotherap$.ti,ab.
                               46623
60
        (psychological adj5 (therap$ or treatment$ or intervention$)).ti,ab.
                                                                               27190
        (psychosocial adj5 (therap$ or treatment$ or intervention$)).ti,ab.
61
                                                                               15790
        (behavi$ adj5 (therap$ or treatment$ or intervention$)).ti,ab.
62
63
        (cognitive adj5 (therap$ or treatment$ or intervention$)).ti,ab. 50022
64
        (psychodynamic adj5 (therap$ or treatment$ or intervention$)).ti,ab.
                                                                               1775
        (nondirective adj5 (therap$ or treatment$ or intervention$)).ti,ab.
65
                                                                               126
66
        (non directive adj5 (therap$ or treatment$ or intervention$)).ti,ab.
                                                                               100
67
        interpersonal therap$.ti,ab.
                                       421
68
        interpersonal psychotherap$.ti,ab.
                                               977
69
       interpersonal intervention$.ti,ab.
                                               51
70
       supportive therap$.ti,ab.
                                        5261
71
        group therap$.ti,ab.
                                5145
72
        counsel$.ti,ab. 126423
73
        psychoeducat$.ti,ab.
                               6423
74
        (problem solving treatment or problem solving therapy).ti,ab.
75
        motivational interview$.ti,ab.
                                       4975
76
       psychoanal$.ti,ab.
                               14387
77
       family therapy.ti,ab.
                               3413
78
        ((limit or limits or limiting or limited or restrict$ or barrier$) adj3 (access$ or mean$ or method
or methods or availab$ or suicid$)).ti,ab.
                                               102632
       ((limit or limits or limiting or limited or restrict$ or barrier$ or safety) and (prevent$ or jumping
or hanging or charcoal burning or poisoning or drowning or pesticide$ or firearm$ or gunshot or
overdose$)).ti,ab.
                       273376
80
       (Postcard or letter or telephone or writing or educational intervention or visited or home visit or
outreach program$).ti,ab.
                                238110
81
        27 and (78 or 79 or 80) 4218
82
        cbt.ti,ab.
                       13189
83
        limit 82 to ("in data review" or in process or publisher or "pubmed not medline")
                                                                                               2164
84
       or/53-77,81,83 511835
85
        52 and 84
                       5245
86
        remove duplicates from 85
                                       5221
87
       Antidepressive Agents/ or Antidepressive Agents, Second-Generation/ 54293
88
        (anti-depress$ or antidepress$ or pharmacotherap$).ti,ab.
                                                                       113418
89
       Serotonin Uptake Inhibitors/
                                       20763
90
        (serotonin reuptake or serotonin re-uptake or serotonin uptake or ssri$).ti,ab.
                                                                                       21258
91
        (serotonergic adj (drug$ or agent$ or medicat$)).ti,ab. 1294
92
        Citalopram/ or (citalopram or celexa or escitalopram or Lexapro).ti,ab. 8466
```

93 Fluoxetine/ or (fluoxetine or fluoxetin or Prozac).ti,ab. 15196 94 fluvoxamine/ or fluvoxamin\$.ti,ab. 95 Paroxetine/ or (paroxetine or paxil or seroxat).ti,ab. 6685 96 Sertraline/ or (sertraline or Zoloft).ti,ab. 5744 97 "Serotonin and Noradrenaline Reuptake Inhibitors"/ 481 98 (serotonin norepinephrine reuptake inhibitor\$ or "selective serotonin and noradrenaline reuptake inhibitor\$" or serotonin noradrenaline uptake inhibitor\$ or "selective serotonin and noradrenaline uptake inhibitor\$" or SNRI\$ or SSNRI\$).ti,ab. 2329 99 Duloxetine Hydrochloride/ or (duloxetine or Cymbalta).ti,ab. 3075 100 Desvenlafaxine Succinate/ or desvenlafaxine.ti,ab. 503 101 milnacipran/ or levomilnacipran/ or (milnacipran or levomilnacipran or Fetzima).ti,ab. 796 102 Venlafaxine Hydrochloride/ or (venlafaxine or Effexor).ti,ab. 103 (serotonin modulator or serotonin stimulator).ti,ab. 104 (Nefazodone or serzone or dutonin or nefadar or CYP3A4).ti,ab. 11247 2263 105 trazodone/ or (Trazodon\$ or desyrel).ti,ab. 106 vilazodone hydrochloride/ or Vilazodone.ti,ab. 243 107 vortioxetine/ or Vortioxetine.ti,ab. 577 108 Bupropion/ or (bupropion or Wellbutrin or amfebutamone or zyban).ti,ab. 5374 109 Mirtazapine/ or (mirtazapine or esmirtazapine or Remeron).ti,ab. 2611 110 Antidepressive Agents, Tricyclic/ 10520 111 Imipramine/ or (imipramine or Tofranil).ti,ab. 13440 112 amitriptyline/ or (amitriptyline or Elavil).ti,ab. 113 nortriptyline/ or (nortriptyline or Pamelor or Aventyl).ti,ab. 3217 114 protriptyline/ or (protriptyline or Vivactil).ti,ab. 416 115 clomipramine/ or (clomipramine or Anafranil).ti,ab. 4120 116 desipramine/ or (desipramine or Norpramin).ti,ab. 7934 117 trimipramine/ or (trimipramine or Surmontil).ti,ab. 550 118 Doxepin/ or (doxepin or Sinequan).ti,ab.1500 119 Amoxapine/ or amoxapine.ti,ab. 120 Maprotiline/ or (Maprotiline or Ludiomil).ti,ab. 1325 121 Buspirone/ or (buspirone or buspar).ti,ab. 3071 122 Pregnanolone/ or (brexanolone or Allopregnanolone or Zulresso).ti,ab. 2570 123 Lithium/ or exp Lithium Compounds/ or Lithium\$.ti,ab. 66681 124 Anti-anxiety agents/ 19342 125 (Anti-anxiet\$ or antianxiety\$ or anxiolytic or anti-panic or antipanic).ti,ab. 15790 126 benzodiazepines/ or benzodiazepinones/ or benzodiazepin\$.ti,ab. 50954 127 alprazolam/ or (Alprazolam or Xanax).ti,ab. 128 bromazepam/ or (bromazepam or lexotan or lexotanil).ti,ab. 617 129 chlordiazepoxide/ or (Chlordiazepoxide or Librium or Chlozepid or Elenium).ti,ab. 4839 130 clobazam/ or (Clobazam or Onfi or Frisium).ti,ab. 131 clonazepam/ or (Clonazepam or Antelepsin or Rivotril).ti,ab. 4823 132 clorazepate dipotassium/ or (Clorazepate or Chlorazepate or Tranxene or Tranxilium or Tranex or Belseren or 4306-CB or 4306CB).ti,ab. 551 diazepam/ or (Diazepam or Valium or Faustan or Seduxen or Sibazon or Stesolid or 133 Apaurin).ti,ab. 26433 134 estazolam/ or (Estazolam or Tasedan or D-40TA or D40TA).ti,ab. 286 135 flurazepam/ or (Flurazepam or Dalmane or Dalmadorm).ti,ab. 136 (Halazepam or paxipam or Alapryl or Pacinone).ti,ab.

137 lorazepam/ or (Lorazepam or Ativan or Sinestron or WY-4036 or WY4036).ti,ab. 5006 138 oxazepam/ or (Oxazepam or Serax or Tazepam or Adumbran).ti,ab. 2019 139 temazepam/ or (temazepam or Restoril or Norkotral).ti,ab. 140 or/87-139 338222 141 52 and 140 1897 142 remove duplicates from 141 1893 143 48 or 86 or 142 11486 143 not ((exp infant/ or child/ or adolescence/) not (exp adult/ or exp aged/ or middle aged/)) 144 10273 145 144 not (animals/ not humans/) 9992 146 (202109* or 202110* or 202111* or 202112* or 2022*).dt,da,ez. 2113883 147 145 and 146 2064

Screening instruments

Medline screening instruments bridge search 2:

Ovid MEDLINE(R) ALL <1946 to September 06, 2022>

- 1 Depression/ 143555
- 2 Depressive Disorder/ 74755
- 3 Depressive Disorder, Major/ 36338
- 4 Dysthymic Disorder/ 1171
- 5 depressive disorder, treatment-resistant/ 1972
- 6 Depression, Postpartum/ 6992
- 7 (depress\$ or dysthym\$).ti. 173632
- 8 (depress\$ adj3 disorder\$).ti,ab. 65779
- 9 (depress\$ or dysthym\$).ti,ab. 529334
- 10 limit 9 to ("in data review" or in process or publisher or "pubmed not medline") 62055
- 11 or/1-8,10 345293
- 12 limit 11 to (english language and yr="2014 -Current") 148910
- 13 anxiety disorders/ 39511
- 14 panic disorder/ 7225
- 15 phobic disorders/ 11124
- 16 Phobia, Social/ 1103
- 17 (anxiet\$ or overanxious or anxious\$ or phobia\$ or phobic or panic).ti. 75260
- 18 ((anxiet\$ or overanxious or anxious\$ or phobia\$ or phobic or panic) adj3 disorder\$).ti,ab. 52620
- 19 or/13-18 120836
- 20 limit 19 to (english language and yr="2014 -Current") 53086
- 21 suicide/43725
- 22 suicidal ideation/ 11272
- 23 suicide, attempted/ 22198
- 24 Suicide, Completed/ 267
- 25 Self-Injurious Behavior/ 9385
- 26 (suicid\$ or parasuicid\$ or self harm\$ or Self Injur\$).ti. 55339
- 27 or/21-26 82736
- 28 limit 27 to (english language and yr="2012 -Current") 33920
- 29 12 or 20 or 28 205922
- *Mass Screening/is, mt [Instrumentation, Methods] 20438

*"Surveys and Questionnaires"/49921 *Interview/ *Psychiatric Status Rating Scales/ *Self Report/ screen\$.ti. casefinding.ti,ab. case finding.ti,ab. self report\$.ti. 21338 (suicid\$ adj3 (scale\$ or inventor\$ or questionnaire\$ or survey\$ or index\$ or checklist\$ or interview\$ or screen\$ or self report)).ti,ab. ((depress\$ or anxiety) adj3 (scale\$ or inventor\$ or questionnaire\$ or survey\$ or index\$ or checklist\$ or interview\$ or screen\$ or self report)).ti. limit 40 to ("in data review" or in process or publisher or "pubmed not medline") Patient Health Questionnaire/ 865 Patient Health Questionnaire.ti,ab. (PHQ-2 or PHQ-9 or PHQ-ADS).ti,ab. Primary Care Evaluation of Mental Disorders.ti,ab. PRIME-MD.ti,ab. (Center and Epidemiologic and Depression and Scale).ti,ab. (CES-D or CESD\$).ti,ab. 5160 ("Edinburgh Postpartum Depression Scale").ti,ab. EPDS.ti,ab. (Geriatric Depression adj2 Scale\$).ti,ab. 4532 GDS-15.ti,ab. Generali?ed Anxiety Disorder Scale.ti,ab. (GAD-2 or GAD-7).ti,ab. 2630 Geriatric Anxiety Inventory.ti,ab. GAI-SF.ti,ab. Geriatric Anxiety Scale.ti,ab. (GAS-LTC or GAS-10).ti,ab. ((Harkavy\$ or Asnis\$) and suicid\$).ti,ab. 3 suicide probability.ti,ab.104 suicide status form.ti,ab. (paykel\$ and suicid\$).ti,ab. (self harm adj3 questionnaire\$).ti,ab. (self harm adj3 scale\$).ti,ab. (self harm adj3 survey\$).ti,ab. (self harm adj3 inventory).ti,ab. 116 (manchester and self harm).ti,ab. suicide assessment.ti,ab. (beck depression and suicid\$).ti,ab. (hamilton rating and suicid\$).ti,ab. (symptom driven diagnos\$ and suicid\$).ti,ab. or/30-39,41-71 324077 "Sensitivity and Specificity"/ "Predictive Value of Tests"/ ROC Curve/

76 Receiver operat\$.ti,ab. 114465 77 ROC curve\$.ti,ab. 48646 78 sensitivit\$.ti,ab.945331 79 specificit\$.ti,ab.555143 80 (predictive value or "can be detected").ti,ab. 142885 81 accuracy.ti,ab. 501574 82 False Negative Reactions/ 18295 83 28576 False Positive Reactions/ 84 Diagnostic Errors/ 39422 85 "Reproducibility of Results"/ 449213 86 Reference Values/ 163523 87 Reference Standards/ 45425 88 Observer Variation/ 44726 89 Psychometrics/ 85781 90 Psychometric\$.ti,ab. 56362 91 false positive\$.ti,ab. 65800 92 false negative\$.ti,ab. 37195 93 miss rate\$.ti,ab.623 94 error rate\$.ti,ab. 16961 95 or/73-94 2635868 96 29 and 72 and 95 4669 97 29 and 72 23139 98 limit 97 to (systematic reviews pre 2019 or systematic reviews) 680 99 96 or 98 5087 100 99 not ((exp infant/ or child/ or adolescence/) not (exp adult/ or exp aged/ or middle aged/)) 101 (202109* or 202110* or 202111* or 202112* or 2022*).dt,da,ez. 2113883 102 100 and 101 778

Cochrane Central Register of Controlled Clinical Trials (CENTRAL)

SADS screening and therapy

Cochrane screening and therapy bridge 2:

Date Run: 07/09/2022 21:03:46

ID Search Hits

#1 (depress* or dysthym*):ti or (depress* near/3 disorder*):ti,ab with Publication Year from 2014 to present, in Trials 17204

#2 (anxiet* or overanxious or anxious* or phobia* or phobic or panic):ti or ((anxiet* or overanxious or anxious* or phobia* or phobic or panic) near/3 (disorder*)):ti,ab with Publication Year from 1990 to present, in Trials 20865

#3 (suicid* or parasuicid* or self NEXT harm* or Self NEXT Injur*):ti,ab with Publication Year from 2012 to present, in Trials 5006

#4 #1 or #2 or #3 38134

#5 (screen* or casefinding or "case finding" or "trained to identify" or "trained in identifying"):ti,ab or (diagnos* or detect* or identif*):ti 111737

#6 #4 and #5 3775

```
#7
        (anxiet* or overanxious or anxious* or phobia* or phobic or panic):ti or ((anxiet* or overanxious
or anxious* or phobia* or phobic or panic) near/3 (disorder*)):ti,ab with Publication Year from 2015 to
present, in Trials
                       11103
#8
       (suicid* or parasuicid* or self NEXT harm* or Self NEXT Injur*):ti,ab with Publication Year from
2012 to present, in Trials
                                5006
#9
       #7 or #8
                       15744
#10
        psychotherap*:ti,ab
                               8591
#11
        ((psychological or psychosocial or behavi* or cognitive or psychodynamic or nondirective)
near/5 (therap* or treatment* or intervention*)):ti,ab 61677
       (non directive near/5 (therap* or treatment* or intervention*)):ti,ab
                                                                               85
#12
#13
       interpersonal NEXT therap*:ti,ab
                                               190
#14
       interpersonal NEXT psychotherap*:ti,ab 673
#15
       interpersonal NEXT intervention*:ti,ab 6
#16
       supportive NEXT therap*:ti,ab 1015
#17
       group NEXT therap*:ti,ab
                                       2530
#18
       counsel*:ti,ab 23574
#19
       psychoeducat*:ti,ab
                               5184
#20
       ("problem solving treatment" or "problem solving therapy"):ti,ab
                                                                               635
#21
       Motivational NEXT interview*:ti,ab
                                               4261
#22
        psychoanal*:ti,ab
                               234
#23
       family NEXT therapy:ti,ab
                                       559
#24
        ((limit or limits or limiting or limited or restrict* or barrier*) near/3 (access* or mean* or
method or methods or availab* or suicid*)):ti,ab
#25
       ((limit or limits or limiting or limited or restrict* or barrier* or safety) and (prevent* or jumping
or hanging or "charcoal burning" or poisoning or drowning or pesticide* or firearm* or gunshot or
overdose*)):ti,ab
        (Postcard or letter or telephone or writing or "educational intervention" or visited or "home
#26
visit" or outreach NEAR program*):ti,ab 40554
#27
       cbt:ti,ab
                       9693
       1-#27
#28
                165493
#29
       #9 and #28
                       6184
#30
       (anti-depress* or antidepress* or pharmacotherap*):ti,ab
                                                                       20614
       ("serotonin reuptake" or "serotonin re-uptake" or "serotonin uptake" or ssri*):ti,ab
#31
                                                                                               4722
#32
        (serotonergic near/1 (drug* or agent* or medicat*)):ti,ab
#33
        (citalopram or celexa or escitalopram or Lexapro or fluoxetine or fluoxetin or Prozac or
fluvoxamin* or paroxetine or paxil or seroxat or sertraline or Zoloft):ti,ab
        ("serotonin norepinephrine reuptake" or "selective serotonin and noradrenaline reuptake" or
"serotonin noradrenaline uptake" or "selective serotonin and noradrenaline uptake" or SNRI* or
               622
SSNRI*):ti,ab
        (duloxetine OR Cymbalta or desvenlafaxine or milnacipran OR levomilnacipran OR Fetzima or
#35
venlafaxine OR Effexor or "serotonin modulator" or "serotonin stimulator" or Nefazodone or serzone or
dutonin or nefadar or CYP3A4 or Trazodon* or desyrel or Vilazodone or Vortioxetine or bupropion OR
Wellbutrin OR amfebutamone OR zyban or mirtazapine OR esmirtazapine OR Remeron):ti,ab
        (imipramine or Tofranil or amitriptyline or Elavil or nortriptyline or Pamelor or Aventyl or
#36
protriptyline or Vivactil or clomipramine or Anafranil or desipramine or Norpramin or trimipramine or
Surmontil or doxepin or Sinequan or amoxapine or Maprotiline or Ludiomil or buspirone or buspar or
brexanolone or Allopregnanolone or Zulresso or Lithium*):ti,ab 9915
#37
        (Anti-anxiet* or antianxiety* or anxiolytic or anti-panic or antipanic):ti,ab
                                                                                       2796
```

#38 (benzodiazepin* or Alprazolam or Xanax or bromazepam or lexotan or lexotanil or Chlordiazepoxide or Librium or Chlozepid or Elenium or Clobazam or Onfi or Frisium or Clonazepam or Antelepsin or Rivotril or Clorazepate or Chlorazepate or Tranxene or Tranxilium or Tranex or Belseren or Diazepam or Valium or Faustan or Seduxen or Sibazon or Stesolid or Apaurin or Estazolam or Tasedan or D-40TA or D40TA or Flurazepam or Dalmane or Dalmadorm or Halazepam or paxipam or Alapryl or Pacinone or Lorazepam or Ativan or Sinestron or WY-4036 or WY4036 or Oxazepam or Serax or Tazepam or Adumbran or temazepam or Restoril or Norkotral):ti,ab 10961

#39 ^{2-#38} 50914 #40 #9 and #39 2114 #41 #6 or #29 or #40 10206

#42 #41 NOT (pubmed):an with Cochrane Library publication date from Sep 2021 to present 1257

SADS screening instruments

Cochrane screening instruments original bridge 2:

Date Run: 07/09/2022 21:11:26

ID Search Hits

#1 (depress* or dysthym*):ti or (depress* near/3 disorder*):ti,ab with Publication Year from 2014 to present, in Trials 17204

#2 (anxiet* or overanxious or anxious* or phobia* or phobic or panic):ti or ((anxiet* or overanxious or anxious* or phobia* or phobic or panic) near/3 (disorder*)):ti,ab with Publication Year from 2014 to present, in Trials 12039

#3 (suicid* or parasuicid* or self NEXT harm* or Self NEXT Injur*):ti,ab with Publication Year from 2012 to present, in Trials 5006

#4 #1 or #2 or #3 29347

#5 (screen* or self NEXT report*):ti13054

#6 (casefinding or case NEXT finding):ti,ab 407

#7 (suicid* near/3 (scale* or inventor* or questionnaire* or survey* or index* or checklist* or interview* or screen* or self report)):ti,ab 1595

#8 ((depress* or anxiety) near/3 (scale* or inventor* or questionnaire* or survey* or index* or checklist* or interview* or screen* or self report)):ti 986

#9 ("Patient Health Questionnaire" or PHQ-2 OR PHQ-9 or PHQ-ADS):ti,ab 3620

#10 ("Primary Care Evaluation of Mental Disorders" or PRIME-MD):ti,ab 57

#11 (Center and Epidemiologic and Depression and Scale):ti,ab 657

#12 (CES-D or CESD*):ti,ab 1180

#13 ("Edinburgh Postpartum Depression Scale" or "Edinburgh Postnatal Depression Scale" or EPDS):ti,ab 920

#14 (Geriatric Depression near/2 Scale*):ti,ab 1493

#15 GDS-15:ti,ab 186

#16 Generali?ed NEXT "Anxiety Disorder Scale":ti,ab 181

#17 (GAD-2 or GAD-7):ti,ab 1316

#18 "Geriatric Anxiety Inventory":ti,ab 62

#19 GAI-SF:ti,ab 3

#20 "Geriatric Anxiety Scale":ti,ab 16

#21 (GAS-LTC or GAS-10):ti,ab 8

#22 (Harkavy* or Asnis*):ti,ab 192

#23 "suicide probability":ti,ab 6

#24 "suicide status form":ti,ab 3

```
#25
        paykel*:ti,ab
                       247
#26
       ("self harm" near/3 questionnaire*):ti,ab
                                                       12
#27
       ("self harm" near/3 scale*):ti,ab16
#28
       ("self harm" near/3 survey*):ti,ab
                                               1
#29
       ("self harm" near/3 inventory):ti,ab
                                               35
#30
       (manchester and "self harm"):ti,ab
                                               12
#31
        "suicide assessment":ti,ab
        ("beck depression" and suicid*):ti,ab
#32
                                               273
#33
       ("hamilton rating" and suicid*):ti,ab
                                               142
#34
       (("symptom driven" NEXT diagnos*) and suicid*):ti,ab 0
#35
               23796
       #4 and #35
#36
                       5100
#37
       #36 NOT (pubmed):an with Cochrane Library publication date from Sep 2021 to present 687
```

PsycInfo

Screening, psychotherapy, and pharmacotherapy trials original search PsycInfo screening, psychotherapy, and pharmacotherapy trials bridge 2:

APA PsycInfo <1806 to August Week 5 2022>

- 1 exp major depression/ 150508
- 2 (depress\$ or dysthym\$).ti. or (depress\$ adj3 disorder\$).ti,ab. or dysthym\$.ti,ab. 155080
- 3 1 or 2 195745
- 4 limit 3 to (english language and yr="2014 -Current") 68470
- Anxiety Disorders/ or Generalized Anxiety Disorder/ or Panic Disorder/ or Social Anxiety/ 34650
- 6 (anxiet\$ or overanxious or anxious\$ or phobia\$ or phobic or panic).ti. 75038
- 7 ((anxiet\$ or overanxious or anxious\$ or phobia\$ or phobic or panic) adj3 disorder\$).ti,ab. 52653
- 8 or/5-7 105293
- 9 limit 8 to (english language and yr="1990 -Current") 81444
- Suicide/ or Attempted Suicide/ or Suicidality/ or Suicidal Ideation/ or exp Self-Injurious Behavior/ 49241
- 11 (suicid\$ or parasuicid\$ or self harm\$ or Self Injur\$).ti. 44620
- 12 10 or 11 54464
- limit 12 to (english language and yr="2012 -Current") 22539
- 14 4 or 9 or 13 156401
- 15 screening/ 10014
- 16 (screen\$ or casefinding or case finding or "trained to identify" or "trained in identifying").ti,ab. or (diagnos\$ or detect\$ or identif\$).ti. 208017
- 17 15 or 16 208754
- 18 exp clinical trials/ 13333
- 19 clinical trial.md. 34531
- 20 Experiment Controls/ or Random Sampling/ or Placebo/ 8113
- (randomized or randomised or placebo or randomly or phase iii or phase 3 or RCT or sham or dummy or single blind\$ or double blind\$ or allocated or allocation or triple blind\$ or treble blind\$ or Nonrandom\$ or non random\$ or non-random\$ or quasi-random\$ or quasirandom\$ or pragmatic study or pragmatic studies or metaanaly\$ or meta analy\$).ti,ab.
- 22 ((control\$ or clinical) adj3 (study or studies or trial\$ or group\$)).ti,ab. 245364

- 23 ((open label or open-label) adj5 (study or studies or trial\$)).ti,ab. 5015
- 24 ((equivalence or superiority or non-inferiority or noninferiority) adj3 (study or studies or trial\$)).ti,ab. 1111
- 25 ((pragmatic or practical) adj3 trial\$).ti,ab. 989
- 26 ((quasiexperimental or quasi-experimental) adj3 (study or studies or trial\$ or design)).ti,ab. 10966
- 27 or/18-26 435297
- 28 14 and 17 and 27 2575
- 29 limit 8 to (english language and yr="2015 -Current") 29679
- 30 limit 12 to (english language and yr="2012 -Current") 22539
- 31 29 or 30 51529
- 32 27 and 31 9317
- exp Psychotherapy/ or Counseling/ or Psychotherapeutic Counseling/ or Cognitive Therapy/ or Anxiety Management/ or Behavior Therapy/ 258989
- (psychotherap\$ or interpersonal therap\$ or interpersonal psychotherap\$ or interpersonal intervention\$ or supportive therap\$ or group therap\$ or counsel\$ or psychoeducat\$ or problem solving treatment or problem solving therapy or motivational interview\$ or psychoanal\$ or family therapy).ti,ab. 317821
- 35 ((psychological or psychosocial or behavi\$ or cognitive or psychodynamic or nondirective or non directive) adj5 (therap\$ or treatment\$ or intervention\$)).ti,ab. 158735
- 36 cbt.ti. 1841
- 37 ((limit or limits or limiting or limited or restrict\$ or barrier\$) adj3 (access\$ or mean\$ or method or methods or availab\$ or suicid\$)).ti,ab. 20075
- 38 ((limit or limits or limiting or limited or restrict\$ or barrier\$ or safety) and (prevent\$ or jumping or hanging or charcoal burning or poisoning or drowning or pesticide\$ or firearm\$ or gunshot or overdose\$)).ti,ab. 41207
- 39 (Postcard or letter or telephone or writing or educational intervention or visited or home visit or outreach program\$).ti,ab. 117163
- 40 12 and (37 or 38 or 39) 3509
- 41 or/33-36,40 520490
- 42 32 and 41 3178
- Antidepressant Drugs/ or Serotonin Reuptake Inhibitors/ or Citalopram/ or Fluoxetine/ or Fluoxamine/ or Paroxetine/ or Serotonin Norepinephrine Reuptake Inhibitors/ or Venlafaxine/ or Trazodone/ or Bupropion/ or Tricyclic Antidepressant Drugs/ or Imipramine/ or Amitriptyline/ or Nortriptyline/ or Chlorimipramine/ or Desipramine/ or Doxepin/ or Maprotiline/ or Buspirone/ or Lithium/ or Lithium Carbonate/ or Minor Tranquilizers/ or Alprazolam/ or Chlordiazepoxide/ or Clonazepam/ or Diazepam/ or Lorazepam/ or Oxazepam/ or Benzodiazepines/ or Flurazepam/ 52622
- (anti-depress\$ or antidepress\$ or pharmacotherap\$ or serotonin reuptake or serotonin reuptake or serotonin uptake or ssri\$ or citalopram or celexa or escitalopram or Lexapro or fluoxetine or fluoxetin or Prozac or fluoxamin\$ or paroxetine or paxil or seroxat or sertraline or Zoloft or serotonin norepinephrine reuptake inhibitor\$ or "selective serotonin and noradrenaline reuptake inhibitor\$" or serotonin noradrenaline uptake inhibitor\$ or "selective serotonin and noradrenaline uptake inhibitor\$" or SNRI\$ or SSNRI\$ or duloxetine or Cymbalta or desvenlafaxine or milnacipran or levomilnaipran or Fetzima or venlafaxine or Effexor or serotonin modulator or serotonin stimulator or Nefazodone or serzone or dutonin or nefadar or CYP3A4 or Trazodon\$ or desyrel or Vilazodone or Vortioxetine or bupropion or Wellbutrin or amfebutamone or zyban or mirtazapine or esmirtazapine or Remeron or imipramine or Tofranil or amitriptyline or Elavil or nortriptyline or Pamelor or Aventyl or protriptyline or Vivactil or clomipramine or Anafranil or desipramine or Norpramin or trimipramine or Surmontil or

doxepin or Sinequan or amoxapine or Maprotiline or Ludiomil or buspirone or buspar or brexanolone or Allopregnanolone or Zulresso or Lithium\$ or Anti-anxiet\$ or antianxiety\$ or anxiolytic or anti-panic or antipanic or benzodiazepin\$ or Alprazolam or Xanax or bromazepam or lexotan or lexotanil or Chlordiazepoxide or Librium or Chlozepid or Elenium or Clobazam or Onfi or Frisium or Clonazepam or Antelepsin or Rivotril or Clorazepate or Chlorazepate or Tranxene or Tranxilium or Tranex or Belseren or 4306-CB or 4306CB or Diazepam or Valium or Faustan or Seduxen or Sibazon or Stesolid or Apaurin or Estazolam or Tasedan or D-40TA or D40TA or Flurazepam or Dalmane or Dalmadorm or Halazepam or paxipam or Alapryl or Pacinone or Lorazepam or Ativan or Sinestron or WY-4036 or WY4036 or Oxazepam or Serax or Tazepam or Adumbran or temazepam or Restoril or Norkotral).ti,ab.

```
45
       (serotonergic adj (drug$ or agent$ or medicat$)).ti,ab. 686
46
       43 or 44 or 45 104848
47
       32 and 46
                       999
48
       28 or 42 or 47 6129
49
       48 not (Animal not Human).po. 6015
50
       limit 49 to (childhood <birth to 12 years> or adolescence <13 to 17 years>)
                                                                                    1215
51
       limit 49 to adulthood <18+ years>
                                              3762
52
       50 not 51
                       661
53
       49 not 52
                       5354
       (202109* or 202110* or 202111* or 202112* or 2022*).ch.
54
                                                                     155080
       (202109* or 202110* or 202111* or 202112* or 2022*).up.
55
                                                                     189520
56
       54 or 55
                       320754
```

Screening instruments:

53 and 56

PsycInfo screening instruments bridge search 2:

938

APA PsycInfo <1806 to August Week 5 2022>

- 1 exp major depression/ 150508
- 2 (depress\$ or dysthym\$).ti. or (depress\$ adj3 disorder\$).ti,ab. or dysthym\$.ti,ab. 155080
- 3 1 or 2 195745

57

- 4 limit 3 to (english language and yr="2014 -Current") 68470
- Anxiety Disorders/ or Generalized Anxiety Disorder/ or Panic Disorder/ or Social Anxiety/ 34650
- 6 (anxiet\$ or overanxious or anxious\$ or phobia\$ or phobic or panic).ti. 75038
- 7 ((anxiet\$ or overanxious or anxious\$ or phobia\$ or phobic or panic) adj3 disorder\$).ti,ab. 52653
- 8 or/5-7 105293
- 9 limit 8 to (english language and yr="2014 -Current") 33716
- Suicide/ or Attempted Suicide/ or Suicidality/ or Suicidal Ideation/ or exp Self-Injurious Behavior/ 49241
- 11 (suicid\$ or parasuicid\$ or self harm\$ or Self Injur\$).ti. 44620
- 12 10 or 11 54464
- limit 12 to (english language and yr="2012 -Current") 22539
- 14 4 or 9 or 13 108823
- Screening Tests/ or Psychological Screening Inventory/ or Questionnaires/ or Surveys/ or Self-Report/63478
- 16 (screen\$ or self report\$).ti. 36565
- 17 (casefinding or case finding).ti,ab. 755

- 18 (suicid\$ adj3 (scale\$ or inventor\$ or questionnaire\$ or survey\$ or index\$ or checklist\$ or interview\$ or screen\$ or self report)).ti,ab. 4523
- 19 ((depress\$ or anxiety) adj3 (scale\$ or inventor\$ or questionnaire\$ or survey\$ or index\$ or checklist\$ or interview\$ or screen\$ or self report)).ti. 6724
- 20 (Patient Health Questionnaire or PHQ-2 or PHQ-9 or PHQ-ADS).ti,ab. 5071
- 21 ("Primary Care Evaluation of Mental Disorders" or PRIME-MD).ti,ab. 300
- 22 ((Center and Epidemiologic and Depression and Scale) or CES-D or CESD\$).ti,ab. 5172
- 23 ("Edinburgh Postpartum Depression Scale" or "Edinburgh Postnatal Depression Scale" or EPDS).ti,ab. 2206
- 24 ((Geriatric Depression adj2 Scale\$) or GDS-15).ti,ab. 3050
- 25 (Generali?ed Anxiety Disorder Scale or GAD-2 or GAD-7).ti,ab. 1234
- 26 (Geriatric Anxiety Inventory or GAI-SF).ti,ab. 102
- 27 (Geriatric Anxiety Scale or GAS-LTC or GAS-10).ti,ab. 35
- 28 ((Harkavy\$ or Asnis\$) and suicid\$).ti,ab. 19
- 29 (suicide probability or suicide status form or suicide assessment).ti,ab. 603
- 30 (paykel\$ and suicid\$).ti,ab. 37
- 31 (self harm adj3 (questionnaire\$ or scale\$ or survey\$ or inventory or Manchester)).ti,ab. 257
- 32 (beck depression and suicid\$).ti,ab. 955
- 33 (hamilton rating and suicid\$).ti,ab. 244
- 34 (symptom driven diagnos\$ and suicid\$).ti,ab. 3
- 35 or/15-34 110547
- Test Sensitivity/ or Test Interpretation/ or Test Specificity/ or Predictive Validity/ or Interrater Reliability/ or Test Sensitivity/ or Test Reliability/ or Psychometrics/ or Error of Measurement/ or Measurement Invariance/ or Test Validity/ 135394
- 37 (Receiver operat\$ or ROC curve\$ or sensitivit\$ or specificit\$ or predictive value or "can be detected" or accuracy or Psychometric\$ or false positive\$ or false negative\$ or miss rate\$ or error rate\$).ti,ab. 282467
- 38 36 or 37 365478
- 39 14 and 35 and 38 3139
- 40 (((comprehensive* or integrative or systematic*) adj3 (bibliographic* or review* or literature)) or (meta-analy* or metaanaly* or "research synthesis" or ((information or data) adj3 synthesis) or (data adj2 extract*))).ti,ab. or ((review adj5 (rationale or evidence)).ti,ab. and "Literature Review".md.) or (cinahl or (cochrane adj3 trial*) or embase or medline or psyclit or pubmed or scopus or "sociological abstracts" or "web of science").ab. or ("systematic review" or "meta analysis").md. 115132
- 41 14 and 35 and 40 414
- 42 39 or 41 3391
- 43 42 not (Animal not Human).po. 3389
- 44 limit 43 to (childhood
birth to 12 years> or adolescence <13 to 17 years>) 757
- 45 limit 43 to adulthood <18+ years> 2603
- 46 44 not 45 315
- 47 43 not 46 3074
- 48 (202109* or 202110* or 202111* or 202112* or 2022*).ch,up. 320754
- 49 47 and 48 607

Disorder	KQ1/KQ3	KQ2	KQ4/5: Psychotherapy	KQ4/5: Pharmacotherapy
Depression	Primary studies	ESRs (PHQ, PRIME-MD,	ESRs:	ESRs:
	Search start date: January 2014 Rationale: Bridge from previous review ⁴	CESD, EPDS): Search start date: January 2015 Rationale: Abundant ESRs published in past 5 years, earlier systematic reviews likely superseded by more recent reviews Primary studies (GDS): Search start date: January 2014 Rationale: Bridge from Pocklighton 2016 ⁵ (searched thru Apr-2014)	Search start date: January 2015 Rationale: Abundant ESRs published in past 5 years, earlier systematic reviews likely superseded by more recent reviews	Search start date: January 2015 Rationale: Abundant ESRs published in past 5 years, earlier systematic reviews likely superseded by more recent reviews
Anxiety	Search start date: 1990 Rationale: First SSRI approved was fluoxetine in 1987, others in early 1990s. Assume no use for anxiety <1990. Very few trials of CBT prior to 1990. Anxiety Disorders Association of America founded in 1990 (believe this was first modern era anxiety-related advocacy group)	Primary studies (GAD-2/7, EPDS-Anx, GAD, GAI): Search start date: January 2014 Rationale: Bridging from other reviews GAD-7/2: Bridge from Plummer 2016 ⁶ (searched thru Mar-2014) EPDS-anxiety subscale: Bridge from Sinesi 2019 ⁷ (searched thru Feb-2017) GAS: Bridge from Balsamo 2018 ⁸ (search dates not provided, most recently published study 2015)	Primary studies: Search start date: January 2015 Rationale: Bridge from Cuijpers 2016 ⁹ (searched thru Aug-2015)	Primary studies: Search start date: January 2015 Rationale: Bridge from: • Slee 2019 ¹⁰ (searched thru Jul-2017) • Bighelli, 2018 ¹¹ (searched thru May-2018) • Imai 2014 ¹² (Searched thru Jan-2014) • Williams 2017 ¹³ (searched thru Aug-2017)

Appendix A Table 1. Search Start Dates, by Condition and Key Question

Disorder	KQ1/KQ3	KQ2	KQ4/5: Psychotherapy	KQ4/5: Pharmacotherapy
High suicide risk	Primary studies:	Primary studies:	Primary studies:	Primary studies:
	Search start	Search start date: January	Search start date: January	Search start date: January 2012
	date: January	2012	2012	Rationale: Bridge from previous
	2012	Rationale: Bridge from	Rationale: Bridge from	review ¹⁴ (searched thru July
	Rationale: Bridge	previous review ¹⁴ (searched	previous review ¹⁴ (searched	2012)
	from previous review ¹⁴	thru July 2012)	thru July 2012)	
	(searched thru July 2012)			
	July 2012)			

Abbreviations: CBT = cognitive behavioral therapy; CESD = Center for Epidemiologic Studies Depression Scale; EPDS = Edinburgh Postnatal Depression Scale; ESR = existing systematic review; GAD = General Anxiety Disorder Scale; GAI = Geriatric Anxiety Inventory; GAS = Geriatric Anxiety Scale; GDS = Geriatric Depression Scale; KQ = key question; PHQ = Patient Health Questionnaire; PRIME-MD = Primary Care Evaluation of Mental Disorders; SSRI = selective serotonin reuptake inhibitors.

	Include	Exclude
Condition definitions	 Major depressive disorder (including depression with peripartum onset or other specifiers). Anxiety disorders addressed in this review will include generalized anxiety disorder, social anxiety disorder, panic disorder, and anxiety not otherwise specified. Suicidal ideation includes suicidal thoughts or plan for suicide. Included studies may address these conditions individually or in combination. 	dysphoric disorder, substance/medication- induced depressive disorder, depressive disorder due to another medical condition], and other anxiety disorders [agoraphobia, specific phobias, separation anxiety disorder, selective mutism, substance/medication-induced anxiety disorder, anxiety disorder due to another
Population	 KQs 1–3: Adults (age ≥19 years), including pregnant and postpartum persons. Trials may include: Unselected primary care population. Primary care patients without known depression or anxiety disorders or high risk of suicide. Other comparable broad-based population recruited from a health care setting. KQs 4, 5: Adults (age ≥19 years), including pregnant and postpartum persons, with depressive disorders, anxiety disorders, or high risk of suicide, or with elevated symptoms of depression or anxiety. Sample must include an estimated 50% or more of participants with an included disorder but may also include some participants with related (e.g., other depressive or anxiety disorders) or subsyndromal conditions (e.g., elevated symptoms but not meeting full criteria). For anxiety and depression, evidence will be limited to studies that recruit primary care patients (or comparable broad-based health care recruitment), although treatment can take place in any outpatient setting, including primary care or specialty care (such as mental health). If evidence in primary care—recruited patients is limited for any condition-by-treatment approach combination, evidence will be extended to patients recruited from other settings. 	 Children and adolescents (age ≤18 years). Trials in which >50% of the population are age ≤18 years will be excluded. Studies limited to populations that are not broadly generalizable to primary care (e.g., persons with specific comorbid mental health conditions such as depression and substance use disorder); persons with other mood disorders (e.g., bipolar disorder, persistent depressive disorder/dysthymia); persons with concomitant medical conditions (e.g., cancer, traumatic brain injury, coronary artery disease, or post-cardiovascular disease event); persons with developmental disorders; persons with physical disabilities; persons in the midst of a suicidal crisis, identified through their presentation for health care services related to self-harm in acute-care settings (i.e., in the emergency department or inpatient setting); persons in residential, institutional, or inpatient settings. Studies of physician-assisted suicide in patients who are terminally ill.

	Include	Exclude
Interventions	All KQs: A priori subpopulations of interest include pregnant and postpartum persons, individuals identified through population-based screening in primary care or comparable community settings, and subgroups based on age, sex or gender, race or ethnicity, sexual orientation, and socioeconomic status. KQs 1, 3: Screening interventions with or without additional provider or patient-facing elements such as referral support, treatment guidelines, symptoms monitoring, and standardized treatment. Screening tools must be brief standardized instruments designed to identify persons with depression, anxiety, and/or high risk of suicide (i.e., recent or current suicidal ideation or behavior); self-report, clinician-administered, or electronically delivered (<5 minutes for clinician-administered instruments, <15 minutes for self-administered instruments). KQ 2: Limited to the most widely recommended or used screening tools: • For depression: Patient Health Questionnaire (PHQ), 2- and 9-item versions; Center for Epidemiologic Studies Depression Scale (CES-D); Edinburgh Postpartum Depression Scale (EPDS) for perinatal persons; Geriatric Depression Scale (GDS) for older adults. • For anxiety: Generalized Anxiety Disorder scale (GAD), in any form; PHQ Anxiety scale; EPDS-Anxiety subscale, for perinatal	 KQ 2: Other screening instruments. KQs 4, 5: Relapse prevention among persons with a history of mood disorders, other treatment modalities (e.g., exercise, light therapy, transcranial magnetic nerve stimulation, electroshock treatment, St. John's wort, social marketing, policy, system-level interventions, or adjunctive agents to enhance the effects of antidepressants) except as optional adjunctive components to first-line approaches. Intervention involving components that could not be replicated in most health care settings, including environmental components (media message, public signage) or that intervenes on groups in closed (pre-existing) social networks (e.g., in worksites, churches, clubs/teams), or involves potential notification or use of authority figures (e.g., military commanders, workplace supervisors).
	 For anxiety: Generalized Anxiety Disorder scale (GAD), in any form; PHQ Anxiety scale; EPDS-Anxiety subscale, for perinatal persons; Geriatric Anxiety Inventory (GAI) and Geriatric Anxiety Scale (GAS) for older adults. For anxiety and depression: PHQ-ADS (combines the PHQ and GAD). For suicide screening: Any brief tools. KQs 4, 5: Intervention to address depression, anxiety, and/or risk of suicide, including Counseling (e.g., psychotherapy, psychoeducation, means restriction) First-line pharmacotherapy agents (selective serotonin reuptake inhibitors [SSRIs], selective serotonin norepinephrine reuptake inhibitors [SNRIs], serotonin modulators (e.g., vortioxetine, vilazodone, nefazodone), atypical agents (e.g., bupropion, mirtazapine), tricyclic antidepressants, buspirone, brexanolone (for postpartum) 	commanders, workplace supervisors). • Pharmacotherapeutic agents that are not
	depression only), lithium (for suicide risk only), benzodiazepines (for anxiety only). Interventions must be conducted in primary care, referable from primary care, or feasible	

	Include	Exclude
Comparators	for implementation in a health care setting. KQs 1, 3 (Screening): Usual care/no screening. Screening with no feedback of results to providers.	Active intervention (i.e., comparative effectiveness).
	 KQ 2 (Diagnostic accuracy): Reference standard (structured or semistructured diagnostic interview or a nonbrief [>5 minutes] unstructured interview with mental health clinician) within 2 weeks of screening in populations that include a full spectrum of patient severity for the given setting (i.e., studies cannot limit the patient pool to only nondepressed and known/highly likely depressed patients). Reference conditions include major depressive disorder, generalized anxiety disorder, social anxiety disorder, suicidal ideation, or any combination of the above. 	
	 KQs 4, 5 (Counseling): Usual care/no intervention. Waitlist. Attention control. Minimal intervention (e.g., usual care limited to no more than 15 minutes of information). 	
Outcome	 KQs 4, 5 (Pharmacotherapy): Placebo (including placebo along with counseling, when compared with the active agent plus the same counseling intervention). All those listed under "Counseling" above. 	
Outcomes	 KQs 1, 4: Depression or anxiety symptoms, remission or diagnosis, or response. Suicide deaths, self-harm (i.e., suicide attempts), or suicidal ideation. All-cause mortality. Quality of life. Functioning (including vocational). Change in health status (e.g., improvement in comorbid conditions or reduction in physical complaints). Pregnancy outcomes (e.g., preterm birth) Child/infant outcomes (continuation of breastfeeding, achievement of recognized developmental milestones, reduced abuse or neglect). Emergency department visits or inpatient stays. Hopelessness. 	KQs 1, 4: Rate of identification of persons with depression, anxiety, or high risk of suicide (e.g., trials of clinician training to identify persons at high risk of suicide that report no patient outcomes).

	Include	Exclude
	KQ 2: Sensitivity, specificity, or data to calculate	
	one or both.	
	 KQs 3, 5: Treatment avoidance. Deterioration in patient-provider relationship. Labeling stigma, and negative consequences of false positive and false negative test results. Inappropriate or unnecessary treatment. Other harms reported by screening and treatment trials. Paradoxical worsening of mental health symptoms. 	
	 KQ 5 (Pharmacotherapy only): Serious adverse effects. Withdrawals due to adverse effects. Suicidality. Serotonin syndrome. Cardiac effects. Seizures (bupropion only). Dependence (benzodiazepines only). Thyroid or renal toxicity (lithium only). For pregnant persons only: fetal/infant harms (neonatal death, major malformations, small for gestational age/low birth weight, preeclampsia). 	
Outcome assessment timing	KQs 1, 3–5: ≥6 weeks after baseline, except for suicide death or self-harm (no minimum followup).	
	KQ 5 (Harms of pharmacotherapy): No minimum followup.	
	KQ 2: Maximum of 2 weeks between screening	
0	and reference standard.	1/0-1-0
Setting	 Frimary care settings (e.g., internal medicine, family medicine, obstetrics/gynecology, pediatrics [for postpartum screening], family planning, military health clinics, university-based health clinics) or comparable (e.g., identification through health plan administrative databases). ED setting, if screening is universal rather than targeted to persons presenting with mental health concerns 	 KQs 1–3: Community settings. Mental health clinics (unless recruitment is through primary care screening). Inpatient settings, residential care facilities, assisted living facilities, adult foster care, or intermediate care facilities (e.g., nursing homes, rehabilitation facilities, subacute care facilities). Correctional facilities. Schools (other than school-based health clinics).
	KQs 4, 5:Intervention may be implemented in	KQs 4, 5:Correctional facilities.

	Include	Exclude
	 outpatient health care (primary or specialty, including mental health). Participants must be recruited from a primary care or comparable broad health care setting. If evidence in these patients is limited, evidence in patients recruited from other low-acuity outpatient settings will be used (e.g., mental health, virtual, or community settings). 	 Schools (other than school-based health clinics). Worksites. Inpatient/residential facilities (unless identified through primary care-based screening for suicide). Emergency departments (unless identified through primary care-based screening for suicide).
Study design	KQs 1, 3: Randomized, controlled trials; controlled clinical trials KQ 2: Systematic reviews and studies of diagnostic accuracy reporting sensitivity and specificity (or comparable statistics) compared with an independently assessed gold standard (structured or semistructured diagnostic interview or a nonbrief [>5 minutes] unstructured interview with mental health clinician) within 2 weeks of screening in populations that include a full spectrum of patient severity for the given setting (i.e., studies cannot limit the patient pool to only nondepressed and known/highly likely depressed patients). KQ 4: Systematic reviews of controlled trials of interventions for depression, comparing active agents with control groups. Randomized, controlled trials of anxiety interventions in primary care populations. Systematic reviews of controlled trials of anxiety interventions, comparing active agents with control groups, if primary literature in primary care populations is insufficient. Randomized, controlled trials of suicide prevention interventions. KQ 5: Randomized, controlled trials of anxiety and suicide prevention interventions in primary care populations. Systematic reviews of controlled trials comparing active agents with control groups Systematic reviews of controlled trials comparing active agents with control groups Systematic reviews of comparative cohort and case-control observational studies (Harms of pharmacotherapy only): large comparative cohort and case-control observational studies published after identified systematic reviews that include observational studies.	KQ 2: If unable to limit to existing systematic reviews, case-control studies will be used (i.e., studies that limit the study sample to only participants with and without known mental health symptoms).

	Include	Exclude
Study	Reviews and primary studies that primarily take	Reviews in which >50% of included studies
geography	place in countries categorized as "Very High" on	take place in countries not categorized as
	the 2018 Human Development Index (as	"Very High" on the Human Development
	defined by the United Nations Development	Index.
	Programme) (published 2019).	
Publication	English	Any language other than English
language		
Publication	1980 or later	Prior to 1980
year		
Quality rating	Fair- or good-quality studies	Poor-quality studies

Abbreviations: ED = emergency department; KQ = key question.

Appendix A Table 3. Depression Screening Instruments: PHQ¹⁵

Prompt: Over the last 2 weeks, how often have you been bothered by any of the following?

Questi	Questions		PHQ-8	PHQ-4	PHQ-2
1.	Little interest or pleasure in doing things	Χ	Χ	Χ	Χ
2.	Feeling down, depressed, or hopeless	Χ	Χ	Χ	Χ
3.	Trouble falling or staying asleep, or sleeping too much	Х	Х		
4.	Feeling tired or having little energy	X	Χ		
5.	Poor appetite or overeating	Χ	Χ		
6.	Feeling bad about yourself – or that you are a failure or have let yourself or your family down	X	X	Х	
7.	Trouble concentrating on things, such as reading the newspaper or watching television	X	X		
8.	Moving or speaking so slowly that other people could have noticed? Or the opposite – being so fidgety or restless that you have been moving around a lot more than usual	X	Х	X	
9.	Thoughts that you would be better off dead or of hurting yourself in some way	Х			

Score for each question: 0 (not at all), 1 (several days, 2 (more than half the days), 3 (nearly every day)

Abbreviation: PHQ = Patient Health Questionnaire.

Appendix A Table 4. Depression and Suicide Risk Screening Instruments: GDS¹⁶

Prompt: Select the answer that describes for you felt over the past week.

Questions	GDS-	GDS-	GDS-	GDS-
	30	15	10	SI
Are you basically satisfied with life? (Reverse)	X	X	X	
2. Have you dropped many of your activities and interests?	X	X	X	
3. Do you feel that your life is empty?	X	X	X	X
4. Do you often get bored?	Χ	Χ		
5. Are you hopeful about the future? (Reverse)	Χ			
6. Are you bothered by thoughts you can't get out of your head?	X			
7. Are you in good spirits most of the time? (Reverse)	Х	Х		
8. Are you afraid that something bad is going to happen?	Х	Х	Х	
9. Do you feel happy most of the time? (Reverse)	Х	Х	Х	Х
10. Do you often feel helpless?	Х	Х	Х	
11. Do you often get restless and fidgety?	Х			
12. Do you prefer to stay at home rather than go out and do things?	Х	Х		
13. Do you frequently worry about the future?	Х			
14. Do you feel you have more problems with memory than most?	Х	Х	Х	
15. Do you think it is wonderful to be alive now? (Reverse)	Х	Х		Х
16. Do you feel downhearted and blue?	Х			
17. Do you feel pretty worthless the way you are now?	Х			Х
18. Do you worry a lot about the past?	Х	Х		
19. Do you find life very exciting? (Reverse)	Х			
20. Is it hard to get started on new projects?	Х			
21. Do you feel full of energy? (Reverse)	Х	Х	Х	
22. Do you feel that your situation is hopeless?	Х	Х	Х	Х
23. Do you think most people are better off than you are? (Reverse)	Х	Х	X	
24. Do you frequently get upset over little things? (Yes, 1)	Х			
25. Do you frequently feel like crying? (Yes, 1)	Х			
26. Do you have trouble concentrating? (Yes, 1)	Х			
27. Do you enjoy getting up in the mornings? (Reverse)	Х			
28. Do you prefer to avoid social gatherings? (Yes, 1)	Х			
29. Is it easy for you to make decisions? (Reverse)	Х			
30. Is your mind as clear as it used to be? (Reverse)	Х			1

Score for each question: 1 (Yes), 0 (No); unless reverse scoring is noted.

Abbreviations: GDS = Geriatric Depression Scale; GDS-SI = Geriatric Depression Scale – Suicide Ideation.

Appendix A Table 5. Depression Screening Instruments: CES-D¹⁷

Prompt: Tell me how often have felt this way during the past week.

Questi	ons
1.	I was bothered by things that usually don't bother me
2.	I did not feel like eating; my appetite was poor
3.	I felt that I could not shake off the blues even with help
	from my family or friends
4.	I felt I was just as good as other people
5.	I had trouble keeping my mind on what I was doing
6.	I felt depressed
7.	I felt that everything I did was an effort
8.	I felt hopeful about the future
9.	I thought my life had been a failure
10.	I felt fearful
11.	My sleep was restless
12.	I was happy
13.	I talked less than usual
14.	I felt lonely
15.	People were unfriendly
16.	I enjoyed life
17.	I had crying spells
18.	I felt sad
19.	I felt that people dislike me
20.	I could not get "going

Score for each question: 0 (rare or none of the time, <1 day), 1 (some or a little of the time, 1-2 days), 2 (occasionally or a moderate amount of time, 3-4 days), 3 (most or all of the time, 5-7 days)

Abbreviation: CES-D = Center for Epidemiologic Studies Depression Scale.

Appendix A Table 6. Depression Screening Instruments: Whooley¹⁸

Prompt: Over the past month:

Questions

- 1. Have you been bothered by feeling down, depressed, or hopeless?
- 2. Have you been bothered by having little interest or pleasure in doing things?

Scoring: Yes to one or both indicates a positive test

Appendix A Table 7. Depression Screening Instruments: EPDS¹⁹

Prompt: Please select the answer that comes closest to how you have felt in the past 7 days, not just how you feel today.

Questi	Questions		EPDS-	Scoring
			Anxiety	
1.	I have been able to	X		0 (As much as I always could)
	laugh and see the			1 (Not quite so much now)
	funny side of things			2 (Definitely not so much now)
				3 (Not at all)
2.	I have looked forward	Х		0 (As much as I ever did)
	with enjoyment to things			1 (Rather less than I used to)
	umgs			2 (Definitely less than I used to)
	1 h a a h la ma a d ma a a lf	V	V	3 (Hardly at all)
3.	I have blamed myself unnecessarily when	X	X	3 (Yes, most of the time)
	things went wrong			2 (Yes, some of the time)
	unings went wrong			1 (Not very often)
4	I have been anxious or	X	X	0 (No, never)
4.		^	^	0 (No, not at all)
	worried for no good reason			1 (Hardly ever) 2 (Yes, sometimes)
	TCUSOTT			· · · · · · · · · · · · · · · · · · ·
F	I have felt scared or	Х	Х	3 (Yes, very often)
5.	panicky for no very	^	^	3 (Yes, quite a lot)
	good reason			2 (Yes, sometimes) 1 (No, not much)
	90001000011			0 (No, not at all)
6.	Things have been	Х		3 (Yes, most of the time I haven't been able to cope
0.	getting on top of me	^		at all)
	gotting on top of mo			2 (Yes, sometimes I haven't been coping as well as
				usual)
				1 (No, most of the time I have coped quite well)
				0 (No, I have been coping as well as ever)
7.	I have been so	Х		3 (Yes, most of the time)
	unhappy that I have			2 (Yes, sometimes)
	had difficulty sleeping			1 (Not very often)
	, , ,			0 (No, not at all)
8.	I have felt sad or	Х		3 (Yes, most of the time)
	miserable			2 (Yes, quite often)
				1 (Not very often)
				0 (No, not at all)
9.	I have been so	Χ		3 (Yes, most of the time)
-	unhappy that I have			2 (Yes, quite often)
	been crying			1 (Only occasionally)
				0 (No, never)
10.	The thought of	Х		3 (Yes, quite often)
	harming myself has			2 (Sometimes)
	occurred to me			1 (Hardly ever)
				0 (Never)

Abbreviation: EPDS = Edinburgh Postnatal Depression Scale.

Appendix A Table 8. Depression Screening Instruments: GAD²⁰

Prompt: How often have you been bothered by the following over the past 2 weeks?

Questions	GAD-7	GAD-2
Feeling nervous, anxious, or on edge	Х	Х
Not being able to stop or control worrying	Х	Х
Worrying too much about different things	Х	
Trouble relaxing	Х	
Being so restless that it's hard to sit still	Х	
Becoming easily annoyed or irritable	Х	
7. Feeling afraid as if something awful might happen	Х	

Scoring: 3 (nearly every day), 2 (more than half the days), 1 (several days), 0 (not at all)

Abbreviation: GAD = Generalized Anxiety Disorder Scale.

Appendix A Table 9. Anxiety Screening Instruments: PHQ-Panic Disorder¹⁵

In the last 4 weeks, have you had an anxiety attack— suddenly feeling fear or panic? Has this ever happened before? Do some of these attacks come suddenly out of the

- 3. Do some of these attacks come suddenly out of the blue—that is, in situations where you don't expect to be nervous or uncomfortable?
- 4. Do these attacks bother you a lot or are you worried about having another attack?
- 5. During your last bad anxiety attack, did you have symptoms like shortness of breath, sweating, or your heart racing, pounding, or skipping?

Scoring: Yes (1 point) or No (0 points)

Questions

Abbreviation: PHQ = Patient Health Questionnaire.

Appendix A Table 10. Anxiety Screening Instruments: GAS²¹

Questions		
1.	My heart raced or beat strongly.	
2.	My breath was short.	
	I had an upset stomach.	
4.	I felt like things were not real or like I was outside of	
	myself.	
5.	I felt like I was losing control.	
6.	I was afraid of being judged by others.	
	I was afraid of being humiliated or embarrassed.	
	I had difficulty falling asleep.	
	I had difficulty staying asleep.	
	I was irritable.	
	I had outbursts of anger.	
	I had difficulty concentrating.	
	I was easily startled or upset.	
	I was less interested in doing something I typically enjoy.	
	I felt detached or isolated from others.	
	I felt like I was in a daze.	
	I had a hard time sitting still.	
	I worried too much.	
	I could not control my worry.	
	I felt restless, keyed up, or on edge.	
	I felt tired.	
	My muscles were tense.	
	I had back pain, neck pain, or muscle cramps.	
	I felt like I had no control over my life.	
25.	I felt like something terrible was going to happen to me.	

Scoring: From 0 (not at all) to 3 (all of the time)

NOTE: Development and initial validation of a self-report assessment tool for anxiety among older adults: The Geriatric Anxiety Scale. Daniel L. Segal, Andrea June, Matthew Payne, Frederick L. Coolidge and Brian Yochim. Journal of Anxiety Disorders, 2010-10-01, Volume 24, Issue 7, Pages 709-714.

Abbreviation: GAS = Geriatric Anxiety Scale.

Appendix A Table 11. Suicide Risk Screening Instruments: SDDS-PC²²

Questions		
1.	Thoughts of death	
2.	Wishing you were dead	
3.	Feeling suicidal	

Abbreviation: SDDS-PC = Symptom Driven Diagnostic System for Primary Care.

Appendix A Table 12. Suicide Risk Screening Instruments: Suicide Risk Assessment Tool²³

Questi	ons	Scoring
1.	How much pain are you in?	5-point scale: 1 (no pain)-5 (worst pain ever)
2.	How are you coping?	Not well/so, so/well
3.	How upset are you?	A lot/a little/Not at all
4.	How would you rate your wish to live?	None (0)/Weak (1)/Moderate to strong (2)
5.	How would you rate your wish to die?	None (0)/Weak (1)/Moderate to strong (2)
6.	Have you been considering suicide in the last month?	Yes/No
7.	Have you had a recent loss? (e.g., job loss/change, relationship change, divorce, change of custody of children, death of a loved one, death of a pet, loss of home, forced to move, bankrupty, dismissal from school, legal troubles, etc.)	Yes/No
8.	Have you recently abused substances? (e.g., alcohol, sedatives or tranquilizers, stimulants, pain killers, marijuana or hashish, cocaine, club drugs, hallucinogens, opioids, inhalants or solvents, other drugs, etc.)	Yes/No
9.	Have you ever attempted to commit suicide?	Yes/No
	Have you ever been diagnosed with depression or panic, anxiety, or bipolar disorders?	Yes/No
11.	Have you ever had a previous inpatient psychiatric hospitalization?	Yes/No

Appendix A Table 13. Study-Design Quality Rating Criteria

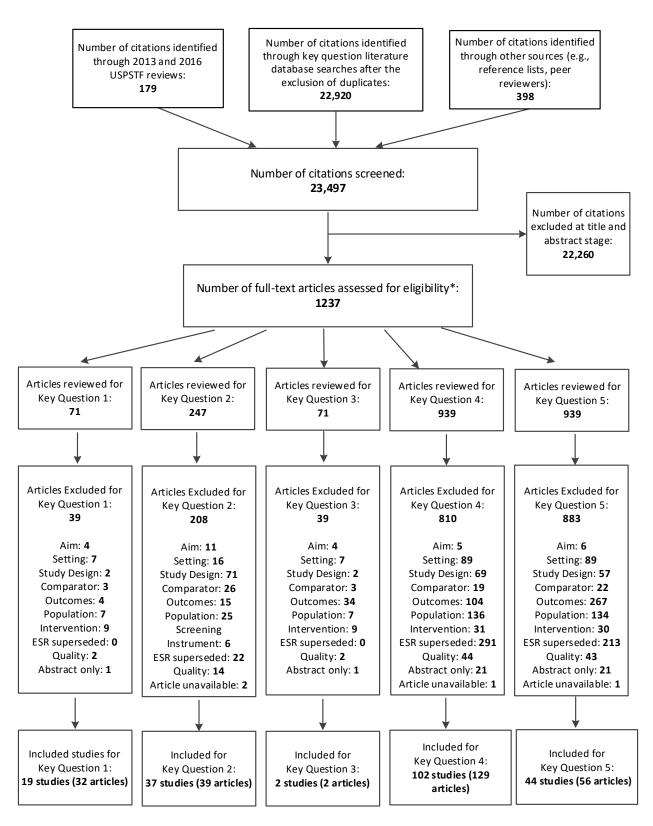
Study Design	Adapted Quality Criteria
Cohort studies,*	Bias arising in randomization process or due to confounding
adapted from	Balance in baseline characteristics
Newcastle-Ottawa	No baseline confounding
Scale ²⁴	No time-varying confounding
0.000	Bias in selecting participants into the study
	No evidence of biased selection of sample
	Start of followup and start of intervention coincide
	Bias due to departures form intended interventions
	 Participant intervention status is clearly and explicitly defined and measured Classification of intervention status is unaffected by knowledge of the outcome or risk of
	the outcome
	Bias in classifying interventions
	Fidelity to intervention protocol
	Participants were analyzed as originally allocated
	Bias from missing data
	Outcome data are reasonably complete and comparable between groups
	Confounding variables that are controlled for in analysis are reasonably complete
	Reasons for missing data are similar across groups
	Missing data are unlikely to bias results
	Bias in measurement of outcomes
	Blinding of outcome assessors
	Outcomes are measured using consistent and appropriate procedures and instruments
	across treatment groups
	No evidence of biased use of inferential statistics
	Bias in reporting results selectively
	No evidence that the measures, analyses, or subgroup analyses are selectively reported
Randomized clinical	Bias arising in the randomization process or due to confounding
trials,* adapted from	Valid random assignment/random sequence generation method used
U.S. Preventive	Allocation concealed
Services Task Force	Balance in baseline characteristics
Manual ²⁵	Bias in selecting participants into the study
	CCT only: No evidence of biased selection of sample Bias due to departures from intended interventions
	Fidelity to the intervention protocol
	Low risk of contamination between groups Participants were applying as originally allocated.
	Participants were analyzed as originally allocated Bias from missing data
	No, or minimal, post-randomization exclusions
	Outcome data are reasonably complete and comparable between groups
	Reasons for missing data are similar across groups
	Missing data are unlikely to bias results
	Bias in measurement of outcomes
	Blinding of outcome assessors
	Outcomes are measured using consistent and appropriate procedures and instruments
	across treatment groups
	No evidence of biased use of inferential statistics
	Bias in reporting results selectively
	No evidence that the measures, analyses, or subgroup analyses are selectively reported
Diagnostic accuracy,	Patient Selection
QUADAS-2 ²⁶	Was a consecutive or random sample of patients enrolled
	Did the study avoid inappropriate exclusions
	Risk of bias: could the selection of patients have introduced bias
	Index Test
	Were the index test results interpreted without knowledge of the reference standard
	results
	If a threshold was used, was it pre-specified or was a range of values presented
	Risk of bias: Could the conduct or interpretation of the index test have introduced bias
	Reference Standard

Appendix A Table 13. Study-Design Quality Rating Criteria

*Good-quality studies generally meet all quality criteria. Fair-quality studies do not meet all the criteria but do not have critical limitations that could invalidate study findings. Poor-quality studies have a single fatal flaw or multiple important limitations that could invalidate study findings. Critical appraisal of studies using a priori quality criteria are conducted independently by at least two reviewers. Disagreements in final quality assessment are resolved by consensus, and, if needed, consultation with a third independent reviewer.

†Overall confidence in the results of each review was rated according to published guidance: a rating of "high" reflects that the review had zero or one noncritical weakness; "moderate" indicates the review was judged to have more than one noncritical weakness; "low" means the review was judged to have one critical flaw with or without noncritical weaknesses or multiple noncritical weaknesses; and "critically low" signifies that more than one critical flaw was present.

Appendix B Figure 1. Literature Flow Diagram



^{*}Studies may appear in more than one Key Question *Studies may appear in more than one Key Question.

Appendix C List 1. Included evidence for Depression, by Key Question (KQ)

Ancillary publication(s) indented under primary article

KQs 1 and 3: Included studies for screening benefits and harms, by author

Bergus GR, Hartz AJ, Noyes R, Jr., et al. The limited effect of screening for depressive symptoms with the PHQ-9 in rural family practices. J Rural Health. 2005;21(4):303-9. PMID: 16294652. https://doi.org/10.1111/j.1748-0361.2005.tb00099.x

Bijl D, van Marwijk HWJ, Ader HJ, et al. A randomised controlled trial to improve the recognition, diagnosis and treatment of major depression in elderly people in general practice - primary and secondary outcomes of the West Friesland Study. Diemen: College Voor Zortgverskeringen; 2003.

Bosmans J, de Bruijne M, van Hout H, et al. Cost-effectiveness of a diseaes management program for major depression in elderly primary care patients. Journal of general internal medicine. 2006;21(10):1020-6. PMID: 16836625. https://doi.org/10.1111/j.1525-1497.2006.00555.x

Callahan CM, Hendrie HC, Dittus RS, et al. Improving treatment of late life depression in primary care: a randomized clinical trial. J Am Geriatr Soc. 1994;42(8):839-46. PMID: 8046193. https://doi.org/10.1111/j.1532-5415.1994.tb06555.x

Glavin K, Smith L, Sorum R, et al. Redesigned community postpartum care to prevent and treat postpartum depression in women--a one-year follow-up study. J Clin Nurs. 2010;19(21-22):3051-62. PMID: 20726926. https://doi.org/10.1111/j.1365-2702.2010.03332.x

Glavin K, Smith L, Sorum R, et al. Supportive counselling by public health nurses for women with postpartum depression. J Adv Nurs. 2010;66(6):1317-27. PMID: 20384641. https://doi/10.1111/j.1365-2648.2010.05263.x

Jarjoura D, Polen A, Baum E, et al. Effectiveness of screening and treatment for depression in ambulatory indigent patients. Journal of general internal medicine. 2004;19(1):78-84. PMID: 14748864. https://doi.org/10.1111/j.1525-1497.2004.21249.x

Kroenke K, Talib TL, Stump TE, et al. Incorporating PROMIS Symptom Measures into Primary Care Practice-a Randomized Clinical Trial. Journal of general internal medicine. 2018;33(8):1245-52. PMID: 29623512. https://dx.doi.org/10.1007/s11606-018-4391-0

Leung SS, Leung C, Lam TH, et al. Outcome of a postnatal depression screening programme using the Edinburgh Postnatal Depression Scale: a randomized controlled trial. J Public Health (Oxf). 2011;33(2):292-301. PMID: 20884642. https://doi.org/10.1093/pubmed/fdq075

MacArthur C, Winter HR, Bick DE, et al. Effects of redesigned community postnatal care on womens' health 4 months after birth: a cluster randomised controlled trial. Lancet (London, England). 2002;359(9304):378-85. PMID: 11844507. https://doi.org/10.1016/s0140-6736(02)07596-7

Morrell CJ, Slade P, Warner R, et al. Clinical effectiveness of health visitor training in psychologically informed approaches for depression in postnatal women: pragmatic cluster randomised trial in primary care. BMJ (Clinical research ed). 2009;338:a3045. PMID: 19147636. https://doi.org/10.1136/bmj.a3045

Morrell CJ, Warner R, Slade P, et al. Psychological interventions for postnatal depression: cluster randomised trial and economic evaluation. The PONDER trial. Health Technol Assess. 2009;13(30):1-176. PMID: 19555590. https://doi.org/10.3310/hta13300

Rost K, Nutting P, Smith J, et al. Improving depression outcomes in community primary care practice: a randomized trial of the quEST intervention. Quality Enhancement by Strategic Teaming. Journal of general internal medicine. 2001;16(3):143-9. PMID: 11318908. https://doi.org/10.1111/j.1525-1497.2001.00537.x

Rost K, Nutting P, Smith JL, et al. Managing depression as a chronic disease: a randomised trial of ongoing treatment in primary care. BMJ (Clinical research ed). 2002;325(7370):934. PMID: 12399343. https://doi.org/10.1136/bmj.325.7370.934

Rost K, Nutting PA, Smith J, et al. Designing and implementing a primary care intervention trial to improve the quality and outcome of care for major depression. General hospital psychiatry. 2000;22(2):66-77. PMID: 10822094. https://doi.org/10.1016/s0163-8343(00)00059-1

van der Weele GM, de Waal MW, van den Hout WB, et al. Effects of a stepped-care intervention programme among older subjects who screened positive for depressive symptoms in general practice: the PROMODE randomised controlled trial. Age Ageing. 2012;41(4):482-8. PMID: 22427507. https://doi.org/10.1093/ageing/afs027

van der Zee-van den Berg AI, Boere-Boonekamp MM, Groothuis-Oudshoorn CG, et al. Post-up study: Postpartum depression screening in well-child care and maternal outcomes. Pediatrics. 2017;140(4):1-8. PMID: 28882876. https://doi.org/10.1542/peds.2017-0110

van der Weele GM, de Waal MW, van den Hout WB, et al. Yield and costs of direct and stepped screening for depressive symptoms in subjects aged 75 years and over in general practice. Int J Geriatr Psychiatry. 2011;26(3):229-38. PMID: 20665554. https://doi.org/10.1002/gps.2518

Wells KB, Sherbourne C, Schoenbaum M, et al. Impact of disseminating quality improvement programs for depression in managed primary care: A randomized controlled trial. JAMA. 2000;283(2):212-20. PMID: 10634337. https://doi.org/10.1001/jama.283.2.212

Sherbourne CD, Wells KB, Duan N, et al. Long-term effectiveness of disseminating quality improvement for depression in primary care. Archives of general psychiatry. 2001;58(7):696-703. PMID: 11448378. https://doi.org/10.1001/archpsyc.58.7.696

Wells K, Sherbourne C, Schoenbaum M, et al. Five-year impact of quality improvement for depression: Results of a group-level randomized controlled trial. Archives of general psychiatry. 2004;61(4):378-86. PMID: 15066896. https://doi.org/10.1001/archpsyc.61.4.378

Whooley M, Stone B. Randomized trial of case-finding for depression in elderly primary care patients. Journal of general internal medicine. 2000;15(5):293-300. PMID: 10840264. https://doi.org/10.1046/j.1525-1497.2000.04319.x

Wickberg B, Tjus T, Hwang P. Using the EPDS in routine antenatal care in Sweden: a naturalistic study. J Reprod Infant Psychol. 2005;23(1):33-41. https://doi.org/10.1080/02646830512331330956

Williams J, CD M, Kroenke K. Case-finding for depression in primary care: A randomized trial. The American journal of medicine. 1999;106(1):36-43. PMID: 10320115. https://doi.org/10.1016/s0002-9343(98)00371-4

Yawn BP, Dietrich AJ, Wollan P, et al. TRIPPD: a practice-based network effectiveness study of postpartum depression screening and management. Annals of family medicine. 2012;10(4):320-9. PMID: 22778120. https://doi.org/10.1370/afm.1418

Yawn BP, Bertram S, Kurland M, et al. Repeated depression screening during the first postpartum year. Annals of family medicine. 2015;13(3):228-34. PMID: 25964400. https://dx.doi.org/10.1370/afm.1777

KQ 2: Included studies for test accuracy, by study design Primary research studies

Alves Apostolo JL, Bobrowicz-Campos EM, Carvalho dos Reis IA, et al. Exploring the screening capacity of the European Portuguese version of the 15-item Geriatric Depression Scale. Revista de Psicopatologia y Psicologia Clinica. 2018;23(2):99-107. http://dx.doi.org/10.5944/rppc.vol.23.num.2.2018.21050

Blank K, Gruman C, Robison JT. Case-finding for depression in elderly people: balancing ease of administration with validity in varied treatment settings. J Gerontol A Biol Sci Med Sci. 2004;59(4):378-84. PMID: 15071082. https://doi.org/10.1093/gerona/59.4.m378

Broekman BF, Niti M, Nyunt MS, et al. Validation of a brief seven-item response bias-free geriatric depression scale. Am J Geriatr Psychiatry. 2011;19(6):589-96. PMID: 21606902. https://doi.org/10.1097/JGP.0b013e3181f61ec9

Davison TE, McCabe MP, Mellor D. An examination of the "gold standard" diagnosis of major depression in aged-care settings. Am J Geriatr Psychiatry. 2009;17(5):359-67. PMID: 19390293. https://doi.org/10.1097/JGP.0b013e318190b901

Eriksen S, Bjorklof GH, Helvik AS, et al. The validity of the hospital anxiety and depression scale and the geriatric depression scale-5 in home-dwelling old adults in Norway. Journal of affective disorders. 2019;256:380-5. PMID: 31212233. https://dx.doi.org/10.1016/j.jad.2019.05.049

Izal M, Montorio I, Nuevo R, et al. Optimising the diagnostic performance of the Geriatric Depression Scale. Psychiatry Res. 2010;178(1):142-6. PMID: 20452060. https://doi.org/10.1016/j.psychres.2009.02.018

Jung YE, Kim MD, Bahk WM, et al. Validation of the Korean Version of the Depression in Old Age Scale and Comparison with Other Depression Screening Questionnaires Used in Elderly Patients in Medical Settings. Clin. 2019;17(3):369-76. PMID: 31352703. https://dx.doi.org/10.9758/cpn.2019.17.3.369

Licht-Strunk E, van der Kooij KG, van Schaik DJ, et al. Prevalence of depression in older patients consulting their general practitioner in The Netherlands. Int J Geriatr Psychiatry. 2005;20(11):1013-9. PMID: 16250082. https://doi.org/10.1002/gps.1391

Marc LG, Raue PJ, Bruce ML. Screening performance of the 15-item geriatric depression scale in a diverse elderly home care population. Am J Geriatr Psychiatry. 2008;16(11):914-21. PMID: 18978252. https://doi.org/10.1097/JGP.0b013e318186bd67

Pellas J, Damberg M. Accuracy in detecting major depressive episodes in older adults using the Swedish versions of the GDS-15 and PHQ-9. Ups J Med Sci. 2021;126. PMID: 34754407. https://dx.doi.org/10.48101/ujms.v126.7848

Rait G, Burns A, Baldwin R, et al. Screening for depression in African-Caribbean elders. Fam Pract. 1999;16(6):591-5. PMID: 10625132. https://doi.org/10.1093/fampra/16.6.591

Shin C, Park MH, Lee SH, et al. Usefulness of the 15-item geriatric depression scale (GDS-15) for classifying minor and major depressive disorders among community-dwelling elders. Journal of affective disorders. 2019;259:370-5. PMID: 31470180. https://dx.doi.org/10.1016/j.jad.2019.08.053

Stefan AM, Baban A. The Romanian version of the Geriatric Depression Scale: Reliability and validity. Cognition, Brain, Behavior: An Interdisciplinary Journal. 2017;21(3):175-87. http://dx.doi.org/10.24193/cbb.2017.21.10

van Marwijk HW, Wallace P, de Bock GH, et al. Evaluation of the feasibility, reliability and diagnostic value of shortened versions of the geriatric depression scale. The British journal of general practice: the journal of the Royal College of General Practitioners. 1995;45(393):195-9. PMID: 7612321.

ESRs

Bosanquet K, Bailey D, Gilbody S, et al. Diagnostic accuracy of the Whooley questions for the identification of depression: a diagnostic meta-analysis. BMJ Open. 2015;5(12):e008913. PMID: 26656018. https://dx.doi.org/10.1136/bmiopen-2015-008913

Harel D, Levis B, Sun Y, et al. External validation of a shortened screening tool using individual participant data meta-analysis: A case study of the Patient Health Questionnaire-Dep-4. Methods. 2022;204:300-11. PMID: 34780986. https://dx.doi.org/10.1016/j.ymeth.2021.11.005

He C, Levis B, Riehm KE, et al. The Accuracy of the Patient Health Questionnaire-9 Algorithm for Screening to Detect Major Depression: An Individual Participant Data Meta-Analysis. Psychother Psychosom. 2020;89(1):25-37. PMID: 31593971. https://dx.doi.org/10.1159/000502294

Levis B, Negeri Z, Sun Y, et al. Accuracy of the Edinburgh Postnatal Depression Sscale (EPDS) for Screening to Detect Major Depression among Pregnant and Postpartum Women: Systematic Review and Meta-analysis of Individual Participant Data. BMJ (Clinical research ed). 2020;371:m4022. PMID: 33177069. https://doi.org/10.1136/bmj.m4022

Levis B, Sun Y, He C, et al. Accuracy of the PHQ-2 Alone and in Combination With the PHQ-9 for Screening to Detect Major Depression: Systematic Review and Meta-analysis. JAMA. 2020;323(22):2290-300. PMID: 32515813. https://dx.doi.org/10.1001/jama.2020.6504

Negeri ZF, Levis B, Sun Y, et al. Accuracy of the Patient Health Questionnaire-9 for screening to detect major depression: updated systematic review and individual participant data meta-analysis. BMJ (Clinical research ed). 2021;375:n2183. PMID: 34610915. https://dx.doi.org/10.1136/bmj.n2183

Smith RD, Shing JSY, Lin J, et al. Meta-analysis of diagnostic properties of the Whooley questions to identify depression in perinatal women. Journal of affective disorders. 2022;315:148-55. PMID: 35931230. https://dx.doi.org/10.1016/j.jad.2022.07.026

Vilagut G, Forero CG, Barbaglia G, et al. Screening for Depression in the General Population with the Center for Epidemiologic Studies Depression (CES-D): A Systematic Review with Meta-Analysis. PLoS ONE [Electronic Resource]. 2016;11(5):e0155431. PMID: 27182821. https://dx.doi.org/10.1371/journal.pone.0155431

Wang, L., Kroenke, K., Stump, T. E., & Monahan, P. O. (2021). Screening for perinatal depression with the Patient Health Questionnaire depression scale (PHQ-9): A systematic review and meta-analysis. *Gen Hosp Psychiatry*, 68, 74-82. PMID: 33360526. https://dx.doi.org/10.1016/j.genhosppsych.2020.12.007.

Wu Y, Levis B, Riehm KE, et al. Equivalency of the diagnostic accuracy of the PHQ-8 and PHQ-9: a systematic review and individual participant data meta-analysis. Psychol Med. 2019:1-13. PMID: 31298180. https://dx.doi.org/10.1017/S0033291719001314

KQs 4-5: Included ESRs for treatment benefits and harms, by intervention type

Psychological interventions

Aherne D, Fitzgerald A, Aherne C, et al. Evidence for the treatment of moderate depression: a systematic review. Ir J Psychol Med. 2017;34(3):197-204. PMID: 30115148. https://dx.doi.org/10.1017/ipm.2017.10

Castro A, Gili M, Ricci-Cabello I, et al. Effectiveness and adherence of telephone-administered psychotherapy for depression: A systematic review and meta-analysis. Journal of affective disorders. 2020;260:514-26. PMID: 31539688. https://dx.doi.org/10.1016/j.jad.2019.09.023

Collado A, Lim AC, MacPherson L. A systematic review of depression psychotherapies among Latinos. Clin Psychol Rev. 2016;45:193-209. PMID: 27113679. https://dx.doi.org/10.1016/j.cpr.2016.04.001

Cuijpers P. Four decades of outcome research on psychotherapies for adult depression: An overview of a series of meta-analyses. Canadian Psychology/Psychologie canadienne. 2017;58(1):7-19. http://dx.doi.org/10.1037/cap0000096

Cuijpers P, Karyotaki E, de Wit L, et al. The effects of fifteen evidence-supported therapies for adult depression: A meta-analytic review. Psychother. 2020;30(3):279-93. PMID: 31394976. https://dx.doi.org/10.1080/10503307.2019.1649732

Cuijpers P, Karyotaki E, Reijnders M, et al. Was Eysenck right after all? A reassessment of the effects of psychotherapy for adult depression. Epidemiol Psychiatr Sci. 2019;28(1):21-30. PMID: 29486804. https://doi.org/10.1017/s2045796018000057

Cuijpers P, Karyotaki E, Reijnders M, et al. Who benefits from psychotherapies for adult depression? A meta-analytic update of the evidence. Cognitive Behav Ther. 2018;47(2):91-106. PMID: 29345530. https://dx.doi.org/10.1080/16506073.2017.1420098

Cuijpers P, Quero S, Papola D, et al. Care-as-usual control groups across different settings in randomized trials on psychotherapy for adult depression: a meta-analysis. Psychol Med. 2019:1-11. PMID: 31843031. https://dx.doi.org/10.1017/S0033291719003581

Cuijpers P, Reijnders M, Karyotaki E, et al. Negative effects of psychotherapies for adult depression: A meta-analysis of deterioration rates. Journal of affective disorders. 2018;239:138-45. PMID: 30005327. https://dx.doi.org/10.1016/j.jad.2018.05.050

Driessen E, Hollon SD, Bockting CL, et al. Does Publication Bias Inflate the Apparent Efficacy of Psychological Treatment for Major Depressive Disorder? A Systematic Review and Meta-Analysis of US National Institutes of Health-Funded Trials. PLoS ONE [Electronic Resource]. 2015;10(9):e0137864. PMID: 26422604. https://dx.doi.org/10.1371/journal.pone.0137864

Ebert DD, Donkin L, Andersson G, et al. Does Internet-based guided-self-help for depression cause harm? An individual participant data meta-analysis on deterioration rates and its moderators in randomized controlled trials. Psychol Med. 2016;46(13):2679-93. PMID: 27649340. https://dx.doi.org/10.1017/S0033291716001562

Harerimana B, Forchuk C, O'Regan T. The use of technology for mental healthcare delivery among older adults with depressive symptoms: A systematic literature review. Int J Ment Health Nurs. 2019;28(3):657-70. PMID: 30666762. https://dx.doi.org/10.1111/inm.12571

Harper Shehadeh M, Heim E, Chowdhary N, et al. Cultural Adaptation of Minimally Guided Interventions for Common Mental Disorders: A Systematic Review and Meta-Analysis. JMIR Ment Health. 2016;3(3):e44. PMID: 27670598. https://dx.doi.org/10.2196/mental.5776

Holvast F, Massoudi B, Oude Voshaar RC, et al. Non-pharmacological treatment for depressed older patients in primary care: A systematic review and meta-analysis. PLoS ONE [Electronic Resource]. 2017;12(9):e0184666. PMID: 28938015. https://dx.doi.org/10.1371/journal.pone.0184666

Huang L, Zhao Y, Qiang C, et al. Is cognitive behavioral therapy a better choice for women with postnatal depression? A systematic review and meta-analysis. PLoS ONE [Electronic Resource]. 2018;13(10):e0205243. PMID: 30321198. https://dx.doi.org/10.1371/journal.pone.0205243

Jonsson U, Bertilsson G, Allard P, et al. Psychological Treatment of Depression in People Aged 65 Years and Over: A Systematic Review of Efficacy, Safety, and Cost-Effectiveness. PLoS ONE [Electronic Resource]. 2016;11(8):e0160859. PMID: 27537217. https://dx.doi.org/10.1371/journal.pone.0160859

Karyotaki E, Kemmeren L, Riper H, et al. Is self-guided internet-based cognitive behavioural therapy (iCBT) harmful? An individual participant data meta-analysis. Psychol Med. 2018;48(15):2456-66. PMID: 29540243. https://doi.org/10.1017/s0033291718000648

Karyotaki E, Ebert DD, Donkin L, et al. Do guided internet-based interventions result in clinically relevant changes for patients with depression? An individual participant data meta-analysis. Clin Psychol Rev. 2018;63:80-92. PMID: 29940401. https://doi.org/10.1016/j.cpr.2018.06.007

Karyotaki E, Riper H, Twisk J, et al. Efficacy of Self-guided Internet-Based Cognitive Behavioral Therapy in the Treatment of Depressive Symptoms: A Meta-analysis of Individual Participant Data. JAMA Psychiatry. 2017;74(4):351-9. PMID: 28241179. https://doi.org/10.1001/jamapsychiatry.2017.0044

Letourneau NL, Dennis CL, Cosic N, et al. The effect of perinatal depression treatment for mothers on parenting and child development: A systematic review. Depress Anxiety. 2017;34(10):928-66. PMID: 28962068. https://dx.doi.org/10.1002/da.22687

Li X, Laplante DP, Paquin V, et al. Effectiveness of cognitive behavioral therapy for perinatal maternal depression, anxiety and stress: A systematic review and meta-analysis of randomized controlled trials. Clin Psychol Rev. 2022;92:102129. PMID: 35123346. https://dx.doi.org/10.1016/j.cpr.2022.102129

Massoudi B, Holvast F, Bockting CLH, et al. The effectiveness and cost-effectiveness of e-health interventions for depression and anxiety in primary care: A systematic review and meta-analysis. Journal of affective disorders. 2019;245:728-43. PMID: 30447572. https://dx.doi.org/10.1016/j.jad.2018.11.050

Nair U, Armfield NR, Chatfield MD, et al. The effectiveness of telemedicine interventions to address maternal depression: A systematic review and meta-analysis. Journal of Telemedicine & Telecare. 2018;24(10):639-50. PMID: 30343660. https://dx.doi.org/10.1177/1357633X18794332

Nieuwenhuijsen K, Verbeek JH, Neumeyer-Gromen A, et al. Interventions to improve return to work in depressed people. Cochrane Database Syst Rev. 2020;10:CD006237. PMID: 33052607. https://doi.org/10.1002/14651858.CD006237.pub4

Pineros-Leano M, Liechty JM, Piedra LM. Latino immigrants, depressive symptoms, and cognitive behavioral therapy: A systematic review. Journal of affective disorders. 2017;208:567-76. PMID: 27810273. https://dx.doi.org/10.1016/j.jad.2016.10.025

Ponting C, Mahrer NE, Zelcer H, et al. Psychological interventions for depression and anxiety in pregnant Latina and Black women in the United States: A systematic review. Clinical Psychology & Psychotherapy. 2020;27(2):249-65. PMID: 31960525. https://dx.doi.org/10.1002/cpp.2424

Rojas-Garcia A, Ruiz-Perez I, Rodriguez-Barranco M, et al. Healthcare interventions for depression in low socioeconomic status populations: A systematic review and meta-analysis. Clin Psychol Rev. 2015;38:65-78. PMID: 25797906. https://dx.doi.org/10.1016/j.cpr.2015.03.001
Also included under depression pharmacologic interventions

Roman M, Constantin T, Bostan CM. The efficiency of online cognitive-behavioral therapy for postpartum depressive symptomatology: a systematic review and meta-analysis. Women Health. 2020;60(1):99-112. PMID: 31057080. https://dx.doi.org/10.1080/03630242.2019.1610824

Thomas WJ, Hauson AO, Lambert JE, et al. A meta-analysis of the effectiveness of cognitive-behavioural therapies for late-life depression. Canadian Journal of Counselling and Psychotherapy. 2018;52(1):78-117.

Weaver A, Himle JA. Cognitive-behavioral therapy for depression and anxiety disorders in rural settings: A review of the literature. Journal of Rural Mental Health. 2017;41(3):189-221. http://dx.doi.org/10.1037/rmh0000075

Weitz E, Kleiboer A, van Straten A, et al. The effects of psychotherapy for depression on anxiety symptoms: a meta-analysis. Psychol Med. 2018;48(13):2140-52. PMID: 29361995. https://doi.org/10.1017/s0033291717003622

Xiang X, Wu S, Zuverink A, et al. Internet-delivered cognitive behavioral therapies for late-life depressive symptoms: a systematic review and meta-analysis. Aging Ment Health. 2019:1-11. PMID: 30913898. https://dx.doi.org/10.1080/13607863.2019.1590309

Zhang A, Borhneimer LA, Weaver A, et al. Cognitive behavioral therapy for primary care depression and anxiety: a secondary meta-analytic review using robust variance estimation in meta-regression. J Behav Med. 2019;42(6):1117-41. PMID: 31004323. https://dx.doi.org/10.1007/s10865-019-00046-z

Zhang A, Franklin C, Jing S, et al. The effectiveness of four empirically supported psychotherapies for primary care depression and anxiety: A systematic review and meta-analysis. Journal of affective disorders. 2019;245:1168-86. PMID: 30699860. https://dx.doi.org/10.1016/j.jad.2018.12.008

Pharmacologic interventions

Arroll B, Chin WY, Martis W, et al. Antidepressants for treatment of depression in primary care: a systematic review and meta-analysis. J Prim Health Care. 2016;8(4):325-34. PMID: 29530157. https://dx.doi.org/10.1071/HC16008

Baune BT, Brignone M, Larsen KG. A Network Meta-Analysis Comparing Effects of Various Antidepressant Classes on the Digit Symbol Substitution Test (DSST) as a Measure of Cognitive Dysfunction in Patients with Major Depressive Disorder. Int J Neuropsychopharmcol. 2018;21(2):97-107. PMID: 29053849. https://dx.doi.org/10.1093/ijnp/pyx070

Braun C, Bschor T, Franklin J, et al. Suicides and Suicide Attempts during Long-Term Treatment with Antidepressants: A Meta-Analysis of 29 Placebo-Controlled Studies Including 6,934 Patients with Major Depressive Disorder. Psychother Psychosom. 2016;85(3):171-9. PMID: 27043848. https://dx.doi.org/10.1159/000442293

Chan JYC, Yiu KKL, Kwok TCY, et al. Depression and Antidepressants as Potential Risk Factors in Dementia: A Systematic Review and Meta-analysis of 18 Longitudinal Studies. J Am Med Dir Assoc. 2019;20(3):279-86.e1. PMID: 30711460. https://dx.doi.org/10.1016/j.jamda.2018.12.004

Cipriani A, Furukawa TA, Salanti G, et al. Comparative efficacy and acceptability of 21 antidepressant drugs for the acute treatment of adults with major depressive disorder: a systematic review and network meta-analysis. Lancet (London, England). 2018;391(10128):1357-66. PMID: 29477251. https://dx.doi.org/10.1016/S0140-6736(17)32802-7

Boesen K, Paludan-Muller AS, Munkholm K. Network meta-analysis of antidepressants. The Lancet. 2018;392(10152):1011. http://dx.doi.org/10.1016/S0140-6736%2818%2931783-5

Cipriani A, Furukawa TA, Salanti G, et al. Comparative Efficacy and Acceptability of 21 Antidepressant Drugs for the Acute Treatment of Adults With Major Depressive Disorder: A Systematic Review and Network Meta-Analysis. Focus. 2018;16(4):420-9. PMID: 32021580. https://dx.doi.org/10.1176/appi.focus.16407

Munkholm K, Paludan-Muller AS, Boesen K. Considering the methodological limitations in the evidence base of antidepressants for depression: a reanalysis of a network meta-analysis. BMJ Open. 2019;9(6):e024886. PMID: 31248914. https://dx.doi.org/10.1136/bmjopen-2018-024886

Cuijpers P, de Wit L, Weitz E, et al. The combination of psychotherapy and pharmacotherapy in the treatment of adult depression: A comprehensive meta-analysis. Journal of Evidence-Based Psychotherapies. 2015;15(2):147-68.

Gibbons RD, Brown CH, Hur K, et al. Suicidal thoughts and behavior with antidepressant treatment: reanalysis of the randomized placebo-controlled studies of fluoxetine and venlafaxine. Archives of general psychiatry. 2012;69(6):580-7. PMID: 22309973. https://dx.doi.org/10.1001/archgenpsychiatry.2011.2048

Gibbons RD, Hur K, Brown CH, et al. Benefits From Antidepressants: Synthesis of 6-Week Patient-Level Outcomes From Double-blind Placebo-Controlled Randomized Trials of Fluoxetine and Venlafaxine. Archives of general psychiatry. 2012;69(6):572-9. https://doi.org/10.1001/archgenpsychiatry.2011.2044

Gumusoglu SB, Schickling BM, Vignato JA, et al. Selective serotonin reuptake inhibitors and preeclampsia: A quality assessment and meta-analysis. Pregnancy Hypertens. 2022;30:36-43. PMID: 35963154. https://dx.doi.org/10.1016/j.preghy.2022.08.001

Hengartner MP, Amendola S, Kaminski JA, et al. Suicide risk with selective serotonin reuptake inhibitors and other new-generation antidepressants in adults: a systematic review and meta-analysis of observational studies. J Epidemiol Community Health. 2021. PMID: 33685964. https://doi.org/10.1136/jech-2020-214611

Jacobsen PL. Antidepressant-associated sexual dysfunction in patients with depression: A meta-analysis of sexual functioning data collected via prospective questionnaires. Dissertation Abstracts International: Section B: The Sciences and Engineering. 2019;80(8-B(E)):No Pagination Specified.

Jakobsen JC, Katakam KK, Schou A, et al. Selective serotonin reuptake inhibitors versus placebo in patients with major depressive disorder. A systematic review with meta-analysis and Trial Sequential Analysis. BMC Psychiatry. 2017;17(1):58. PMID: 28178949. https://dx.doi.org/10.1186/s12888-016-1173-2

Katakam KK, Sethi NJ, Jakobsen JC, et al. Great boast, small roast on effects of selective serotonin reuptake inhibitors: response to a critique of our systematic review. Acta Neuropsychiatr. 2018;30(5):251-65. PMID: 29465026. https://dx.doi.org/10.1017/neu.2017.38

Jensen MP, Ziff OJ, Banerjee G, et al. The impact of selective serotonin reuptake inhibitors on the risk of intracranial haemorrhage: A systematic review and meta-analysis. European Stroke Journal. 2019;4(2):144-52. PMID: 31259262. https://dx.doi.org/10.1177/2396987319827211

Kaminski JA, Bschor T. Antidepressants and suicidality: A re-analysis of the re-analysis. Journal of affective disorders. 2020;266:95-9. PMID: 32056952. https://dx.doi.org/10.1016/j.jad.2020.01.107

Khan A, Fahl Mar K, Gokul S, et al. Decreased suicide rates in recent antidepressant clinical trials. Psychopharmacology (Berl). 2018;235(5):1455-62. PMID: 29480436. https://dx.doi.org/10.1007/s00213-018-4856-1

Hengartner MP, Ploderl M. Newer-Generation Antidepressants and Suicide Risk in Randomized Controlled Trials: A Re-Analysis of the FDA Database. Psychother Psychosom. 2019;88(4):247-8. PMID: 31234169. https://dx.doi.org/10.1159/000501215

Khanassov V, Hu J, Reeves D, et al. Selective serotonin reuptake inhibitor and selective serotonin and norepinephrine reuptake inhibitor use and risk of fractures in adults: A systematic review and meta-analysis. Int J Geriatr Psychiatry. 2018;33(12):1688-708. PMID: 30247774. https://dx.doi.org/10.1002/gps.4974

KoKoAung E, Cavenett S, McArthur A, et al. The association between suicidality and treatment with selective serotonin reuptake inhibitors in older people with major depression: a systematic review. JBI Database System Rev Implement Rep. 2015;13(3):174-205. PMID: 26447056. https://dx.doi.org/10.11124/jbisrir-2015-2272

Krause M, Gutsmiedl K, Bighelli I, et al. Efficacy and tolerability of pharmacological and non-pharmacological interventions in older patients with major depressive disorder: A systematic review, pairwise and network meta-analysis. Eur Neuropsychopharmacol. 2019;29(9):1003-22. PMID: 31327506. https://dx.doi.org/10.1016/j.euroneuro.2019.07.130

Kunutsor SK, Seidu S, Khunti K. Depression, antidepressant use, and risk of venous thromboembolism: systematic review and meta-analysis of published observational evidence. Ann Med. 2018;50(6):529-37. PMID: 30001640. https://dx.doi.org/10.1080/07853890.2018.1500703

Lee Y, Rosenblat JD, Lee J, et al. Efficacy of antidepressants on measures of workplace functioning in major depressive disorder: A systematic review. Journal of affective disorders. 2018;227:406-15. PMID: 29154157. https://dx.doi.org/10.1016/j.jad.2017.11.003

Lisinski A, Hieronymus F, Naslund J, et al. Item-based analysis of the effects of duloxetine in depression: A patient-level post hoc study. Neuropsychopharmacology. 2020;45(3):553-60. http://dx.doi.org/10.1038/s41386-019-0523-4

Maslej MM, Bolker BM, Russell MJ, et al. The Mortality and Myocardial Effects of Antidepressants Are Moderated by Preexisting Cardiovascular Disease: A Meta-Analysis. Psychother Psychosom. 2017;86(5):268-82. PMID: 28903117. https://dx.doi.org/10.1159/000477940

Na KS, Jung HY, Cho SJ, et al. Can we recommend mirtazapine and bupropion for patients at risk for bleeding?: A systematic review and meta-analysis. Journal of affective disorders. 2018;225:221-6. PMID: 28841484. https://dx.doi.org/10.1016/j.jad.2017.08.002

Naslund J, Hieronymus F, Lisinski A, et al. Effects of selective serotonin reuptake inhibitors on rating-scale-assessed suicidality in adults with depression. The British Journal of Psychiatry. 2018;212(3):148-54. http://dx.doi.org/10.1192/bjp.2017.24

Rabinowitz J, Werbeloff N, Mandel FS, et al. Initial depression severity and response to antidepressants v. placebo: patient-level data analysis from 34 randomised controlled trials. Br J Psychiatry. 2016;209(5):427-8. PMID: 27198482. https://doi.org/10.1192/bjp.bp.115.173906

Rojas-Garcia A, Ruiz-Perez I, Rodriguez-Barranco M, et al. Healthcare interventions for depression in low socioeconomic status populations: A systematic review and meta-analysis. Clin Psychol Rev. 2015;38:65-78. PMID: 25797906. https://dx.doi.org/10.1016/j.cpr.2015.03.001

Also included under depression psychological interventions

Sobieraj DM, Martinez BK, Hernandez AV, et al. Adverse Effects of Pharmacologic Treatments of Major Depression in Older Adults. J Am Geriatr Soc. 2019;67(8):1571-81. PMID: 31140587. https://dx.doi.org/10.1111/jgs.15966

Sobieraj DM, Baker WL, Martinez BK, et al. Adverse Effects of Pharmacologic Treatments of Major Depression in Older Adults. Agency for Healthcare Research and Quality (US). 2019:03. PMID: 30964616.

Trajkova S, d'Errico A, Soffietti R, et al. Use of Antidepressants and Risk of Incident Stroke: A Systematic Review and Meta-Analysis. Neuroepidemiology. 2019;53(3-4):142-51. PMID: 31216542. https://dx.doi.org/10.1159/000500686

Valuck RJ, Libby AM, Anderson HD, et al. Comparison of antidepressant classes and the risk and time course of suicide attempts in adults: propensity matched, retrospective cohort study. Br J Psychiatry. 2016;208(3):271-9. PMID: 26635328. https://dx.doi.org/10.1192/bjp.bp.114.150839
Cohort study

Vlenterie R, van Gelder M, Anderson HR, et al. Associations Between Maternal Depression, Antidepressant Use During Pregnancy, and Adverse Pregnancy Outcomes: An Individual Participant Data Meta-analysis. Obstetrics and gynecology. 2021;138(4):633-46. PMID: 34623076. https://dx.doi.org/10.1097/AOG.00000000000004538

Viswanathan M, Middleton JC, Stuebe AM, et al. Maternal, Fetal, and Child Outcomes of Mental Health Treatments in Women: A Meta-Analysis of Perinatal Pharmacotherapy. Psychiatric Research and Clinical Practice. 2021;3(3):123-40. https://doi.org/10.1176/appi.prcp.20210001

Wang YC, Tai PA, Poly TN, et al. Increased Risk of Dementia in Patients with Antidepressants: A Meta-Analysis of Observational Studies. Behav. 2018;2018:5315098. PMID: 30123386. https://dx.doi.org/10.1155/2018/5315098

Appendix C List 2. Included evidence for anxiety, by KQ

Ancillary publication(s) indented under primary article

KQs 1 and 3: Included studies for screening benefits and harms, by author

Mathias SD, Fifer SK, Mazonson PD, et al. Necessary but not sufficient: the effect of screening and feedback on outcomes of primary care patients with untreated anxiety. Journal of general internal medicine. 1994;9(11):606-15. PMID: 7853069. http://doi.org/10.1007/BF02600303

Fifer S, Mathias S, Patrick D, et al. Untreated anxiety among adult primary care patients in a Health Maintenance Organization. Archives of general psychiatry. 1994;51(9):740-50.

Yelin E, Mathias SD, Buesching DP, et al. The impact on unemployment of an intervention to increase recognition of previously untreated anxiety among primary care physicians. Soc Sci Med. 1996;42(7):1069-75. PMID: 8730912. https://doi.org/10.1016/0277-9536(95)00297-9

Kroenke K, Talib TL, Stump TE, et al. Incorporating PROMIS Symptom Measures into Primary Care Practice-a Randomized Clinical Trial. Journal of general internal medicine. 2018;33(8):1245-52. PMID: 29623512. https://dx.doi.org/10.1007/s11606-018-4391-0

KQ 2: Included studies for test accuracy, by author

Ahn JK, Kim Y, Choi KH. The Psychometric Properties and Clinical Utility of the Korean Version of GAD-7 and GAD-2. Front Psychiatr. 2019;10:127. PMID: 30936840. https://dx.doi.org/10.3389/fpsyt.2019.00127

Austin MV, Mule V, Hadzi-Pavlovic D, et al. Screening for anxiety disorders in third trimester pregnancy: a comparison of four brief measures. Arch Women Ment Health. 2021;05:05. PMID: 34350480. https://dx.doi.org/10.1007/s00737-021-01166-9

Gould CE, Segal DL, Yochim BP, et al. Measuring anxiety in late life: a psychometric examination of the geriatric anxiety inventory and geriatric anxiety scale. Journal of Anxiety Disorders. 2014;28(8):804-11. PMID: 25271176. https://dx.doi.org/10.1016/j.janxdis.2014.08.001

Kujanpaa T, Ylisaukko-Oja T, Jokelainen J, et al. Prevalence of anxiety disorders among Finnish primary care high utilizers and validation of Finnish translation of GAD-7 and GAD-2 screening tools. Scand J Prim Health Care. 2014;32(2):78-83. PMID: 24920316. https://dx.doi.org/10.3109/02813432.2014.920597

Makulowich AA. Identification of patients with anxiety symptoms in an integrated community care clinic among a predominantly Latino patient population. Dissertation Abstracts International: Section B: The Sciences and Engineering. 2019;80(1-B(E)):No Pagination Specified.

Matthey S, Valenti B, Souter K, et al. Comparison of four self-report measures and a generic mood question to screen for anxiety during pregnancy in English-speaking women. Journal of affective disorders. 2013;148(2-3):347-51. PMID: 23380518. https://doi.org/10.1016/j.jad.2012.12.022

Nath S, Ryan EG, Trevillion K, et al. Prevalence and identification of anxiety disorders in pregnancy: the diagnostic accuracy of the two-item Generalised Anxiety Disorder scale (GAD-2). BMJ Open. 2018;8(9):e023766. PMID: 30185582. https://dx.doi.org/10.1136/bmjopen-2018-023766

Spitzer RL, Kroenke K, Williams JB. Validation and utility of a self-report version of PRIME-MD: the PHQ primary care study. Primary Care Evaluation of Mental Disorders. Patient Health Questionnaire. Jama. 1999/11/24 ed1999. p. 1737-44. PMID: 10568646. https://doi.org/10.1001/jama.282.18.1737

Spitzer RL, Kroenke K, Williams JB, et al. A brief measure for assessing generalized anxiety disorder: the GAD-7. Arch Intern Med. 2006;166(10):1092-7. PMID: 16717171. https://doi.org/10.1001/archinte.166.10.1092

Kroenke K, Spitzer RL, Williams JB, et al. Anxiety disorders in primary care: prevalence, impairment, comorbidity, and detection. Ann Intern Med. 2007;146(5):317-25. PMID: 17339617. https://doi.org/https://doi.org/10.7326/0003-4819-146-5-200703060-00004

Vasiliadis HM, Chudzinski V, Gontijo-Guerra S, et al. Screening instruments for a population of older adults: The 10-item Kessler Psychological Distress Scale (K10) and the 7-item Generalized Anxiety Disorder Scale (GAD-7). Psychiatry Res. 2015;228(1):89-94. PMID: 25956759. https://dx.doi.org/10.1016/j.psychres.2015.04.019

Preville M, Boyer R, Grenier S, et al. The epidemiology of psychiatric disorders in Quebec's older adult population. Can J Psychiatry. 2008;53(12):822-32. PMID: 19087480. https://dx.doi.org/10.1177/070674370805301208

KQs 4-5: Included studies for treatment benefits and harms, by study design

Anxiety Primary studies

Psychological interventions

Burger H, Verbeek T, Aris-Meijer JL, et al. Effects of psychological treatment of mental health problems in pregnant women to protect their offspring: randomised controlled trial. Br J Psychiatry. 2020;216(4):182-8. PMID: 31806071. https://dx.doi.org/10.1192/bjp.2019.260

Clark DM, Wild J, Warnock-Parkes E, et al. More than doubling the clinical benefit of each hour of therapist time: a randomised controlled trial of internet cognitive therapy for social anxiety disorder. Psychol Med. 2022:1-11. PMID: 35835726. https://dx.doi.org/10.1017/S0033291722002008

Corpas J, Moriana JA, Vencesla JF, et al. Effectiveness of brief group transdiagnostic therapy for emotional disorders in primary care: A randomized controlled trial identifying predictors of outcome. Psychother. 2021:1-14. PMID: 34269640. https://dx.doi.org/10.1080/10503307.2021.1952331

Fletcher J, Lovell K, Bower P, et al. Process and Outcome of a Non-Guided Self-Help Manual for Anxiety and Depression in Primary Care: A Pilot Study. Behav. 2005;33(3):319-31. https://dx.doi.org/10.1017/S1352465805002079

Gensichen J, Hiller TS, Breitbart J, et al. Panic Disorder in Primary Care. Dtsch. 2019;116(10):159-66. PMID: 30995952. https://dx.doi.org/10.3238/arztebl.2019.0159

Brettschneider C, Gensichen J, Hiller TS, et al. Cost-effectiveness of Practice Team-Supported Exposure Training for Panic Disorder and Agoraphobia in Primary Care: a Cluster-Randomized Trial. Journal of general internal medicine. 2020;35(4):1120-6. PMID: 31965532. https://dx.doi.org/10.1007/s11606-020-05658-9

Graham AK, Greene CJ, Kwasny MJ, et al. Coached Mobile App Platform for the Treatment of Depression and Anxiety Among Primary Care Patients: A Randomized Clinical Trial. JAMA Psychiatry. 2020;20:20. PMID: 32432695. https://dx.doi.org/10.1001/jamapsychiatry.2020.1011

Kendrick T, Simons L, Mynors-Wallis L, et al. A trial of problem-solving by community mental health nurses for anxiety, depression and life difficulties among general practice patients. The CPN-GP study. Health Technol Assess. 2005;9(37):1-104, iii. PMID: 16153354. https://dx.doi.org/10.3310/hta9370

King M, Sibbald B, Ward E, et al. Randomised controlled trial of non-directive counselling, cognitive-behaviour therapy and usual general practitioner care in the management of depression as well as mixed anxiety and depression in primary care. Health Technol Assess. 2000;4(19):1-83. PMID: 11086269.

Lam CLK, Fong DYT, Chin WY, et al. Brief problem-solving treatment in primary care (PST-PC) was not more effective than placebo for elderly patients screened positive of psychological problems. Int J Geriatr Psychiatry. 2010;25(10):968. https://dx.doi.org/10.1002/gps.2435

Lang AJ, Norman GJ, Casmar PV. A randomized trial of a brief mental health intervention for primary care patients. J Consult Clin Psychol. 2006;74(6):1173-9. PMID: 17154746. https://dx.doi.org/10.1037/0022-006x.74.6.1173

Linden M, Zubraegel D, Baer T, et al. Efficacy of cognitive behaviour therapy in generalized anxiety disorders. Results of a controlled clinical trial (Berlin CBT-GAD Study). Psychother Psychosom. 2005;74(1):36-42. PMID: 15627855. https://dx.doi.org/10.1159/000082025

Nordgren LB, Hedman E, Etienne J, et al. Effectiveness and cost-effectiveness of individually tailored Internet-delivered cognitive behavior therapy for anxiety disorders in a primary care population: a randomized controlled trial. Behav Res Ther. 2014;59:1-11. PMID: 24933451. https://dx.doi.org/10.1016/j.brat.2014.05.007

O'Mahen HA, Ramchandani PG, King DX, et al. Adapting and testing a brief intervention to reduce maternal anxiety during pregnancy (ACORN): report of a feasibility randomized controlled trial. BMC Psychiatry. 2022;22(1):129. PMID: 35177019. https://dx.doi.org/10.1186/s12888-022-03737-1

Proudfoot J, Ryden C, Everitt B, et al. Clinical efficacy of computerised cognitive-behavioural therapy for anxiety and depression in primary care: randomised controlled trial. Br J Psychiatry. 2004;185:46-54. PMID: 15231555. https://dx.doi.org/10.1192/bjp.185.1.46

Proudfoot J, Goldberg D, Mann A, et al. Computerized, interactive, multimedia cognitive-behavioural program for anxiety and depression in general practice. Psychol Med. 2003;33(2):217-27. PMID: 12622301. https://dx.doi.org/10.1017/s0033291702007225

Rollman BL, Herbeck Belnap B, Abebe KZ, et al. Effectiveness of Online Collaborative Care for Treating Mood and Anxiety Disorders in Primary Care: A Randomized Clinical Trial. JAMA Psychiatry. 2018;75(1):56-64. PMID: 29117275. https://dx.doi.org/10.1001/jamapsychiatry.2017.3379

Geramita EM, Herbeck Belnap B, Abebe KZ, et al. The Association Between Increased Levels of Patient Engagement With an Internet Support Group and Improved Mental Health Outcomes at 6-

Month Follow-Up: Post-Hoc Analyses From a Randomized Controlled Trial. J Med Internet Res. 2018;20(7):e10402. PMID: 30021711. https://dx.doi.org/10.2196/10402

Jonassaint CR, Belnap BH, Huang Y, et al. Racial Differences in the Effectiveness of Internet-Delivered Mental Health Care. Journal of general internal medicine. 2020;35(2):490-7. PMID: 31745855. https://dx.doi.org/10.1007/s11606-019-05542-1

Jonassaint CR, Gibbs P, Belnap BH, et al. Engagement and outcomes for a computerised cognitive-behavioural therapy intervention for anxiety and depression in African Americans. BJPsych open. 2017;3(1):1-5. PMID: 28058109. https://dx.doi.org/10.1192/bjpo.bp.116.003657

Roy-Byrne P, Craske MG, Sullivan G, et al. Delivery of evidence-based treatment for multiple anxiety disorders in primary care: a randomized controlled trial. JAMA. 2010;303(19):1921-8. PMID: 20483968. https://doi.org/10.1001/jama.2010.608

Brown LA, Krull JL, Roy-Byrne P, et al. An examination of the bidirectional relationship between functioning and symptom levels in patients with anxiety disorders in the CALM study. Psychol Med. 2015;45(3):647-61. PMID: 25272965. https://dx.doi.org/10.1017/S0033291714002062

Craske MG, Stein MB, Sullivan G, et al. Disorder-specific impact of coordinated anxiety learning and management treatment for anxiety disorders in primary care. Archives of general psychiatry. 2011;68(4):378-88. PMID: 21464362. https://dx.doi.org/10.1001/archgenpsychiatry.2011.25

Wolitzky-Taylor K, Brown LA, Roy-Byrne P, et al. The impact of alcohol use severity on anxiety treatment outcomes in a large effectiveness trial in primary care. Journal of Anxiety Disorders. 2015;30:88-93. PMID: 25615523. https://dx.doi.org/10.1016/j.janxdis.2014.12.011

Schreuders B, van Marwijk H, Smit J, et al. Primary care patients with mental health problems: outcome of a randomised clinical trial. British Journal of General Practice. 2007;57(544):886-91. PMID: 17976289. http://doi.org/10.3399/096016407782317829

Seekles W, van Straten A, Beekman A, et al. Effectiveness of guided self-help for depression and anxiety disorders in primary care: a pragmatic randomized controlled trial. Psychiatry Res. 2011;187(1-2):113-20. PMID: 21145112. https://dx.doi.org/10.1016/j.psychres.2010.11.015

Stanley MA, Wilson NL, Amspoker AB, et al. Lay providers can deliver effective cognitive behavior therapy for older adults with generalized anxiety disorder: a randomized trial. Depress Anxiety. 2014;31(5):391-401. PMID: 24577847. http://doi.org/10.1002/da.22239

Stanley MA, Wilson NL, Novy DM, et al. Cognitive behavior therapy for generalized anxiety disorder among older adults in primary care: a randomized clinical trial. Jama. 2009;301(14):1460-7. PMID: 19351943. http://doi.org/10.1001/jama.2009.458

Suchan V, Peynenburg V, Thiessen D, et al. Transdiagnostic Internet-Delivered Cognitive Behavioral Therapy for Symptoms of Postpartum Anxiety and Depression: Feasibility Randomized Controlled Trial. JMIR Form Res. 2022;6(9):e37216. PMID: 36066958. https://dx.doi.org/10.2196/37216

Suchan VAM. Examining the acceptability and effectiveness of transdiagnostic, internet-delivered cognitive behaviour therapy for symptoms of postpartum anxiety and depression: A randomized controlled trial. Dissertation Abstracts International: Section B: The Sciences and Engineering. 2022;83(10-B):No Pagination Specified.

Sundquist J, Lilja Å, Palmér K, et al. Mindfulness group therapy in primary care patients with depression, anxiety and stress and adjustment disorders: randomised controlled trial. Br J Psychiatry. 2015;206(2):128-35. PMID: 25431430. http://doi.org/10.1192/bjp.bp.114.150243

Sundquist J, Palmer K, Johansson LM, et al. The effect of mindfulness group therapy on a broad range of psychiatric symptoms: A randomised controlled trial in primary health care. Eur Psychiatry. 2017;43:19-27. PMID: 28365464. http://doi.org/10.1016/j.eurpsy.2017.01.328

Sundquist J, Palmér K, Memon AA, et al. Long-term improvements after mindfulness-based group therapy of depression, anxiety and stress and adjustment disorders: a randomized controlled trial. Early intervention in psychiatry. 2018. http://doi.org/10.1111/eip.12715

Torres-Platas SG, Escobar S, Belliveau C, et al. Mindfulness-Based Cognitive Therapy Intervention for the Treatment of Late-Life Depression and Anxiety Symptoms in Primary Care: A Randomized Controlled Trial. Psychother Psychosom. 2019;88(4):254-6. PMID: 31288245. https://dx.doi.org/10.1159/000501214

Pharmacological interventions/exposure

Cato V, Hollandare F, Nordenskjold A, et al. Association between benzodiazepines and suicide risk: a matched case-control study. BMC Psychiatry. 2019;19(1):317. PMID: 31655565. https://dx.doi.org/10.1186/s12888-019-2312-3

Lader M, Scotto JC. A multicentre double-blind comparison of hydroxyzine, buspirone and placebo in patients with generalized anxiety disorder. Psychopharmacology (Berl). 1998;139(4):402-6. PMID: 9809861. http://doi.org/10.1007/s002130050731

Lenox-Smith AJ, Reynolds A. A double-blind, randomised, placebo controlled study of venlafaxine XL in patients with generalised anxiety disorder in primary care. Br J Gen Pract. 2003;53(495):772-7. PMID: 14601352.

Lenze EJ, Rollman BL, Shear MK, et al. Escitalopram for older adults with generalized anxiety disorder: a randomized controlled trial. Jama. 2009;301(3):295-303. PMID: 19155456. http://doi.org/10.1001/jama.2008.977

Sheehy O, Zhao JP, Berard A. Association Between Incident Exposure to Benzodiazepines in Early Pregnancy and Risk of Spontaneous Abortion. JAMA Psychiatry. 2019;15:15. PMID: 31090881. https://dx.doi.org/10.1001/jamapsychiatry.2019.0963

Vera M, Oben A, Juarbe D, et al. Randomized pilot trial of cognitive-behavioral therapy and acceptance-based behavioral therapy in the treatment of Spanish-speaking Latino primary care patients with generalized anxiety disorder. Journal of Behavioral and Cognitive Therapy. 2021;31(2):91-103. http://dx.doi.org/10.1016/j.jbct.2020.11.007

Anxiety ESRs

Psychological interventions

Cuijpers P, Cristea IA, Karyotaki E, et al. How effective are cognitive behavior therapies for major depression and anxiety disorders? A meta-analytic update of the evidence. World psychiatry: official journal of the World Psychiatric Association (WPA). 2016;15(3):245-58. PMID: 27717254. http://doi.org/10.1002/wps.20346

Cuijpers P, Cristea IA, Weitz E, et al. The effects of cognitive and behavioural therapies for anxiety disorders on depression: a meta-analysis. Psychol Med. 2016;46(16):3451-62. PMID: 27659840. http://doi.org/10.1017/S0033291716002348

Gould RL, Coulson MC, Howard RJ. Efficacy of cognitive behavioral therapy for anxiety disorders in older people: a meta-analysis and meta-regression of randomized controlled trials. J Am Geriatr Soc. 2012;60(2):218-29. PMID: 22283717. http://doi.org/10.1111/j.1532-5415.2011.03824.x

Hofmann SG, Wu JQ, Boettcher H. Effect of cognitive-behavioral therapy for anxiety disorders on quality of life: a meta-analysis. J Consult Clin Psychol. 2014;82(3):375-91. PMID: 24447006. http://doi.org/10.1037/a0035491

Li X, Laplante DP, Paquin V, et al. Effectiveness of cognitive behavioral therapy for perinatal maternal depression, anxiety and stress: A systematic review and meta-analysis of randomized controlled trials. Clin Psychol Rev. 2022;92:102129. PMID: 35123346. https://dx.doi.org/10.1016/j.cpr.2022.102129

van Dis EAM, van Veen SC, Hagenaars MA, et al. Long-term Outcomes of Cognitive Behavioral Therapy for Anxiety-Related Disorders: A Systematic Review and Meta-analysis. JAMA Psychiatry. 2020;77(3):265-73. PMID: 31758858. https://dx.doi.org/10.1001/jamapsychiatry.2019.3986

Ponting C, Mahrer NE, Zelcer H, et al. Psychological interventions for depression and anxiety in pregnant Latina and Black women in the United States: A systematic review. Clinical Psychology & Psychotherapy. 2020;27(2):249-65. PMID: 31960525. https://dx.doi.org/10.1002/cpp.2424

Weaver A, Himle JA. Cognitive-behavioral therapy for depression and anxiety disorders in rural settings: A review of the literature. Journal of Rural Mental Health. 2017;41(3):189-221. PMID: 31004323. http://dx.doi.org/10.1037/rmh0000075

Pharmacological interventions

Imai H, Tajika A, Chen P, et al. Azapirones versus placebo for panic disorder in adults. Cochrane Database Syst Rev. 2014(9). http://doi.org/10.1002/14651858.CD010828.pub2

Roest AM, de Jonge P, Williams CD, et al. Reporting Bias in Clinical Trials Investigating the Efficacy of Second-Generation Antidepressants in the Treatment of Anxiety Disorders: A Report of 2 Meta-analyses. JAMA Psychiatry. 2015;72(5):500-10. PMID: 25806940. https://dx.doi.org/10.1001/jamapsychiatry.2015.15

Slee A, Nazareth I, Bondaronek P, et al. Pharmacological treatments for generalised anxiety disorder: a systematic review and network meta-analysis. Lancet (London, England). 2019;393(10173):768-77. PMID: 30712879. https://doi.org/10.1016/S0140-6736(18)31793-8

Williams T, Hattingh CJ, Kariuki CM, et al. Pharmacotherapy for social anxiety disorder (SAnD). Cochrane Database Syst Rev. 2017;10:CD001206. PMID: 29048739. https://dx.doi.org/10.1002/14651858.CD001206.pub3

Viswanathan M. Maternal, Fetal, and Child Outcomes of Mental Health Treatments in Women: A Meta-Analysis of Perinatal Pharmacotherapy. 2021.			

Appendix C List 3. Included evidence for suicide risk, by KQ

Ancillary publication(s) indented under primary article

KQs 1 and 3: Included studies for screening benefits and harms

Crawford MJ, Thana L, Methuen C, et al. Impact of screening for risk of suicide: randomised controlled trial. Br J Psychiatry. 2011;198:379-84. PMID: 21525521. https://doi.org/10.1192/bjp.bp.110.083592

KQ 2: Included studies for test accuracy, by study design

Desjardins I, Cats-Baril W, Maruti S, et al. Suicide Risk Assessment in Hospitals: An Expert System-Based Triage Tool. Journal of Clinical Psychiatry. 2016;77(7):e874-82. PMID: 27314465. https://dx.doi.org/10.4088/JCP.15m09881

Heisel MJ, Duberstein PR, Lyness JM, et al. Screening for suicide ideation among older primary care patients. Journal of the American Board of Family Medicine: JABFM. 2010;23(2):260-9. PMID: 20207936. https://doi.org/10.3122/jabfm.2010.02.080163

Olfson M, Weissman MM, Leon AC, et al. Suicidal ideation in primary care. Journal of general internal medicine. 1996;11(8):447-53. PMID: 8872781. https://doi.org/10.1007/bf02599038

KQs 4-5: Included studies for treatment benefits and harms, by author

Borschmann R, Barrett B, Hellier JM, et al. Joint crisis plans for people with borderline personality disorder: feasibility and outcomes in a randomised controlled trial. Br J Psychiatry. 2013;202(5):357-64. PMID: 23637110. https://doi.org/10.1192/bjp.bp.112.117762

Bruce ML, Ten Have TR, Reynolds CF, III, et al. Reducing suicidal ideation and depressive symptoms in depressed older primary care patients: a randomized controlled trial. JAMA. 2004;291(9):1081-91. PMID: 14996777. https://doi.org/10.1001/jama.291.9.1081

Alexopoulos GS, Reynolds CF, III, Bruce ML, et al. Reducing suicidal ideation and depression in older primary care patients: 24-month outcomes of the PROSPECT study. Am J Psychiatry. 2009;166(8):882-90. PMID: 19528195. https://doi.org/10.1176/appi.ajp.2009.08121779

Bao Y, Alexopoulos GS, Casalino LP, et al. Collaborative depression care management and disparities in depression treatment and outcomes. Archives of General Psychiatry2011. p. 627-36. PMID: 21646579. https://doi.org/10.1001/archgenpsychiatry.2011.55

Bogner HR, Joo JH, Hwang S, et al. Does a Depression Management Program Decrease Mortality in Older Adults with Specific Medical Conditions in Primary Care? An Exploratory Analysis. J Am Geriatr Soc. 2016;64(1):126-31. PMID: 26782861. https://dx.doi.org/10.1111/jgs.13711

Bogner HR, Morales KH, Post EP, et al. Diabetes, depression, and death: a randomized controlled trial of a depression treatment program for older adults based in primary care (PROSPECT). Diabetes Care. 2007;30(12):3005-10. PMID: 17717284. https://doi.org/10.2337/dc07-0974

Byers AL, Bruce ML, Raue P. Suicidal ideation in non-depressed elderly primary care patients: The PROSPECT Study. Am J Geriatr Psychiatry. 2009;17:A86.

Coyne JC, Koppel J, Colenda CC, et al. Interventions for treatment of depression in primary care. JAMA. 2004;291(23):2814-6. PMID: 15199023. https://doi.org/10.1001/jama.291.23.2814-a

Gallo JJ, Bogner HR, Morales KH, et al. The effect of a primary care practice-based depression intervention on mortality in older adults: a randomized trial. Ann Intern Med. 2007;146(10):689-98. PMID: 17502629. https://doi.org/10.7326/0003-4819-146-10-200705150-00002

Thombs BD, Ziegelstein RC. Diabetes, depression, and death: a randomized controlled trial of a depression treatment program for older adults based in primary care (PROSPECT): response to Bogner et al. Diabetes Care. 2008;31(6):e54-e. PMID: 18509141. https://doi.org/10.2337/dc08-0446

Bush NE, Smolenski DJ, Denneson LM, et al. A Virtual Hope Box: Randomized Controlled Trial of a Smartphone App for Emotional Regulation and Coping With Distress. Psychiatr Serv. 2017;68(4):330-6. https://doi.org/10.1176/appi.ps.201600283

Carter GL, Willcox CH, Lewin TJ, et al. Hunter DBT project: randomized controlled trial of dialectical behaviour therapy in women with borderline personality disorder. Aust N Z J Psychiatry. 2010;44(2):162-73. PMID: 20113305. https://doi.org/10.3109/00048670903393621

Davidson K, Norrie J, Tyrer P, et al. The effectiveness of cognitive behavior therapy for borderline personality disorder: results from the borderline personality disorder study of cognitive therapy (BOSCOT) trial. J Pers Disord. 2006;20(5):450-65. PMID: 17032158. https://doi.org/10.1521/pedi.2006.20.5.450

Franklin JC, Fox KR, Franklin CR, et al. A brief mobile app reduces nonsuicidal and suicidal self-injury: Evidence from three randomized controlled trials. J Consult Clin Psychol. 2016;84(6):544-57. https://doi.org/10.1037/ccp0000093

Goodman M, Banthin D, Blair NJ, et al. A Randomized Trial of Dialectical Behavior Therapy in High-Risk Suicidal Veterans. Journal of Clinical Psychiatry. 2016;77(12):e1591-e600. PMID: 27780335. https://dx.doi.org/10.4088/JCP.15m10235

Jobes D, Comtois K, Gutierrez P, et al. A Randomized Controlled Trial of the Collaborative Assessment and Management of Suicidality versus Enhanced Care as Usual With Suicidal Soldiers. Psychiatry (new york). 2017;80(4):339-56. https://doi.org/10.1080/00332747.2017.1354607

Katz IR, Rogers MP, Lew R, et al. Lithium Treatment in the Prevention of Repeat Suicide-Related Outcomes in Veterans With Major Depression or Bipolar Disorder: A Randomized Clinical Trial. JAMA Psychiatry. 2022;79(1):24-32. PMID: 34787653. https://dx.doi.org/10.1001/jamapsychiatry.2021.3170

Kovac SH, Range LM. Does writing about suicidal thoughts and feelings reduce them? Suicide & life-threatening behavior. 2002;32(4):428-40. PMID: 12501967. https://doi.org/10.1521/suli.32.4.428.22335

Linehan MM, Comtois KA, Murray AM, et al. Two-year randomized controlled trial and follow-up of dialectical behavior therapy vs therapy by experts for suicidal behaviors and borderline personality disorder. Archives of general psychiatry. 2006;63(7):757-66. PMID: 16818865. https://doi.org/10.1001/archpsyc.63.7.757

Harned MS, Jackson SC, Comtois KA, et al. Dialectical behavior therapy as a precursor to PTSD treatment for suicidal and/or self-injuring women with borderline personality disorder. Journal of Traumatic Stress2010. p. 421-9. PMID: 20648564. https://doi.org/10.1002/jts.20553

Reynolds SK, Lindenboim N, Comtois KA, et al. Risky assessments: participant suicidality and distress associated with research assessments in a treatment study of suicidal behavior. Suicide Life Threat Behav. 2006;36(1):19-34. PMID: 16676622. https://doi.org/10.1521/suli.2006.36.1.19

McMain SF, Guimond T, Barnhart R, et al. A randomized trial of brief dialectical behaviour therapy skills training in suicidal patients suffering from borderline disorder. Acta Psychiatr Scand. 2017;135(2):138-48. PMID: 27858962. https://dx.doi.org/10.1111/acps.12664

Muhlmann C, Madsen T, Hjorthoj C, et al. Effectiveness of an Internet-Based Self-help Therapy Program for Suicidal Ideation With Follow-up at 6 Months: Results of a Randomized Controlled Trial. Journal of Clinical Psychiatry. 2021;82(5):31. PMID: 34464522. https://dx.doi.org/10.4088/JCP.20m13803

Pigeon WR, Funderburk JS, Cross W, et al. Brief CBT for insomnia delivered in primary care to patients endorsing suicidal ideation: a proof-of-concept randomized clinical trial. Transl Behav Med. 2019;9(6):1169-77. PMID: 31271210. https://dx.doi.org/10.1093/tbm/ibz108

Pistorello J, Fruzzetti AE, Maclane C, et al. Dialectical behavior therapy (DBT) applied to college students: a randomized clinical trial. J Consult Clin Psychol. 2012;80(6):982-94. PMID: 22730955. https://dx.doi.org/10.1037/a0029096

Pistorello J, Jobes DA, Gallop R, et al. A Randomized Controlled Trial of the Collaborative Assessment and Management of Suicidality (CAMS) Versus Treatment as Usual (TAU) for Suicidal College Students. Arch. 2021;25(4):765-89. PMID: 32275480. https://dx.doi.org/10.1080/13811118.2020.1749742

Priebe S, Bhatti N, Barnicot K, et al. Effectiveness and cost-effectiveness of dialectical behaviour therapy for self-harming patients with personality disorder: a pragmatic randomised controlled trial. Psychother Psychosom. 2012;81(6):356-65. PMID: 22964561. https://dx.doi.org/10.1159/000338897

Barnicot K, Savill M, Bhatti N, et al. A pragmatic randomised controlled trial of dialectical behaviour therapy: effects on hospitalisation and post-treatment follow-up. Psychother Psychosom. 2014;83(3):192-3. PMID: 24752222. https://dx.doi.org/10.1159/000357365

Riblet NB, Kenneally L, Stevens S, et al. A virtual, pilot randomized trial of a brief intervention to prevent suicide in an integrated healthcare setting. General hospital psychiatry. 2022;75:68-74. PMID: 35202942. https://dx.doi.org/10.1016/j.genhosppsych.2022.02.002

Simon GE, Shortreed SM, Rossom RC, et al. Effect of Offering Care Management or Online Dialectical Behavior Therapy Skills Training vs Usual Care on Self-harm Among Adult Outpatients With Suicidal Ideation: A Randomized Clinical Trial. JAMA. 2022;327(7):630-8. PMID: 35166800. https://dx.doi.org/10.1001/jama.2022.0423

Torok M, Han J, McGillivray L, et al. The effect of a therapeutic smartphone application on suicidal ideation in young adults: Findings from a randomized controlled trial in Australia. PLoS Med. 2022;19(5):e1003978. PMID: 35639672. https://dx.doi.org/10.1371/journal.pmed.1003978

Van Orden KA, Arean PA, Conwell Y. A Pilot Randomized Trial of Engage Psychotherapy to Increase Social Connection and Reduce Suicide Risk in Later Life. Am J Geriatr Psychiatry. 2021;29(8):789-800. PMID: 33952416. https://dx.doi.org/10.1016/j.jagp.2021.03.009

van Spijker B, van Straten A, Kerkhof A. Effectiveness of online self-help for suicidal thoughts: results of a randomised controlled trial. PloS one. 2014;9(2):e90118. PMID: 24587233. https://dx.doi.org/10.1371/journal.pone.0090118

Ward-Ciesielski EF, Tidik JA, Edwards AJ, et al. Comparing brief interventions for suicidal individuals not engaged in treatment: A randomized clinical trial. Journal of affective disorders. 2017;222:153-61. PMID: 28709022. https://dx.doi.org/10.1016/j.jad.2017.07.011

Ward-Ciesielski EF. An open pilot feasibility study of a brief dialectical behavior therapy skills-based intervention for suicidal individuals. Suicide & life-threatening behavior. 2013;43(3):324-35. PMID: 23409778. https://doi.org/10.1111/sltb.12019

Appendix D. Excluded Studies List

Reason for Exclusion*

E1. Aim

E1a. Not an included condition

E2. Setting

E2a. Not conducted in very high HDI country

E3. Study design

E3a. Original research covered by an ESR

E3b. Development sample only (KQ2)

E4. Comparator

E5. Outcomes (no relevant outcomes)

E6. Outcome assessment timing

E7. Population

E7a. Primarily limited to an excluded population

E7b. Not limited to a primary care population but otherwise meets inclusion criteria

E8. Intervention

E9a. Not an included screening instrument (but addressed a target condition)

E9b. Not a relevant screening instrument (addressed an excluded condition)

E10a. ESR superseded by another ESR

E11. Poor quality

E12. Non-English

E13. Unable to locate article

E14. Abstract only or study ongoing, no outcomes published

E15. Interval between screener and ref std > 2 weeks

Abbreviations: E = exclude

KQs 1 and 3 Excluded Studies

- 1. Ahmad, F, Lou, W, et al. Preconsult interactive computer-assisted client assessment survey for common mental disorders in a community health centre: a randomized controlled trial. CMAJ open. 5(1): E190-E197. 2017. PMID: 28401134.
 - dx.doi.org/10.9778/cmajo.20160118

KO1E5, KO3E5

- 2. Almeida, OP, Pirkis, J, et al. A randomized trial to reduce the prevalence of depression and self-harm behavior in older primary care patients. Ann Fam Med. 10(4): 347-356. 2012. PMID: 22778123. **KQ1E1, KQ3E1**
- 3. Anding, J, Rohrle, B, et al. Early Detection of Postpartum Depressive Symptoms in Mothers and Fathers and Its Relation to Midwives' Evaluation and Service Provision: A Community-

Based Study. Frontiers in Pediatrics. 3: 62. 2015. PMID: 26217649. dx.doi.org/10.3389/fped.2015.00062

KQ1E1, KQ3E1

- Bender, TheodoreW, Fitzpatrick, Skye, 4. et al. Does it hurt to ask? An analysis of iatrogenic risk during suicide risk assessment. Neurol Psychol Brain Res. 33: 73-81. 2019. **KO1E2, KO3E2**
- 5. Bender, TW. Screening for Suicide in an Adult Population: An Analysis of Iatrogenic Risk. Psychology. Doctor of Philosophy. 2012. KQ1E2, KQ3E2
- Boudreaux, ED, Camargo, CA, et al. 6. Improving Suicide Risk Screening and Detection in the Emergency Department. Am J Prev Med. 50(4): 445-453. 2016. PMID: 26654691. dx.doi.org/10.1016/j.amepre.2015.09.02 9 KQ1E5, KQ3E5

^{*}Assigned at full-text phase

Appendix D. Excluded Studies List

- 7. Byatt, N, Brenckle, L, et al. Improving perinatal depression care in obstetric settings: pRogram in Support of Moms (PRISM). Arch Womens Ment Health. 22(5): 702. 2019. **KQ1E14, KQ3E14**
- 8. de Beurs, DP, Ghoncheh, R, et al. Psychological Distress Because of Asking about Suicidal Thoughts: A Randomized Controlled Trial among Students. Archives of Suicide Research. 20(2): 153-9. 2016. PMID: 25751130. dx.doi.org/10.1080/13811118.2015.100 4475 KQ1E2, KQ3E2
- 9. Edward, KL, Giandinoto, JA, et al. Self-screening using the Edinburgh post natal depression scale for mothers and fathers to initiate early help seeking behaviours. Arch Psychiatr Nurs. 33(4): 421-427. 2019. PMID: 31280789. dx.doi.org/10.1016/j.apnu.2019.05.007 KQ1E11, KQ3E11
- 10. Fletcher, S, Spittal, MJ, et al. Clinical efficacy of a Decision Support Tool (Link-me) to guide intensity of mental health care in primary practice: a pragmatic stratified randomised controlled trial. The Lancet. Psychiatry. 8(3): 202-214. 2021. dx.doi.org/10.1016/S2215-0366(20)30517-4 KQ1E4, KQ3E4
- 11. Gidding, LG, Spigt, M, et al. PsyScan etool to support diagnosis and management of psychological problems in general practice: a randomised controlled trial. Br J Gen Pract. 68(666): e18-e27. 2018. PMID: 29255109. dx.doi.org/10.3399/bjgp17X694109 KQ1E7, KQ3E7
- 12. Gould, MS, Marrocco, FA, et al. Evaluating iatrogenic risk of youth suicide screening programs: a randomized controlled trial. JAMA. 293(13): 1635-1643. 2005. PMID: 15811983. **KQ1E7a, KQ3E7a**
- 13. Gould, MS, Marrocco, FA, et al. Service use by at-risk youths after school-based suicide screening. J Am Acad Child

- Adolesc Psychiatry. 48(12): 1193-1201. 2009. PMID: 19858758. **KQ1E7a**, **KO3E7a**
- 14. Harris, KM, Goh, MT. Is suicide assessment harmful to participants? Findings from a randomized controlled trial. Int J Ment Health Nurs. 26(2): 181-190. 2017. https://dx.doi.org/10.1111/inm.12223 KQ1E2, KQ3E2
- 15. Kigozi, J, Jowett, S, et al. Cost-Utility
 Analysis of Routine Anxiety and
 Depression Screening in Patients
 Consulting for Osteoarthritis: Results
 From a Clinical, Randomized Controlled
 Trial. Arthritis Care Res (Hoboken).
 70(12): 1787-1794. 2018. PMID:
 29609205.
 dx.doi.org/10.1002/acr.23568 KQ1E7a,
 KQ3E7a
- 16. King, CA, Eisenberg, D, et al. Online suicide risk screening and intervention with college students: a pilot randomized controlled trial. J Consult Clin Psychol. 83(3): 630-6. 2015. **KQ1E2, KQ3E2**
- 17. Kleinveld, JH, Timmermans, DR, et al. Does prenatal screening influence anxiety levels of pregnant women? A longitudinal randomised controlled trial. Prenat Diagn. 26(4): 354-61. 2006. PMID: 16511902. **KO1E1. KO3E1**
- 18. Law, Mary Kate, Furr, Michael R, et al. Does assessing suicidality frequently and repeatedly cause harm? A randomized control study. Psychol Assess. 27(4): 1171-1181. 2015. https://dx.doi.org/10.1037/pas0000118 KQ1E8, KQ3E8
- Mathias, CW, Michael Furr, R, et al. What's the harm in asking about suicidal ideation?. Suicide Life Threat Behav. 42(3): 341-51. 2012. https://dx.doi.org/10.1111/j.1943-278X.2012.0095.x KQ1E7a, KQ3E7a
- 20. Meyers, MA, Groh, CJ, et al. Depression screening and treatment in

- uninsured urban patients. Journal of the American Board of Family Medicine: JABFM. 27(4): 520-9. 2014. PMID: 25002006. dx.doi.org/10.3122/jabfm.2014.04.1302 54 **KQ1E4, KQ3E4**
- 21. Ono, Y, Sakai, A, et al. Effectiveness of a multimodal community intervention program to prevent suicide and suicide attempts: a quasi-experimental study. PLoS ONE [Electronic Resource]. 8(10): e74902. 2013. PMID: 24130673. dx.doi.org/10.1371/journal.pone.007490 2 KQ1E8, KQ3E8
- 22. Oyama, H, Sakashita, T. Community-based screening intervention for depression affects suicide rates among middle-aged Japanese adults. Psychol Med. 47(8): 1500-1509. 2017. **KQ1E8**, **KO3E8**
- 23. Oyama, H, Sakashita, T. Differences in specific depressive symptoms among community-dwelling middle-aged Japanese adults before and after a universal screening intervention. Soc Psychiatry Psychiatr Epidemiol. 49(2): 251-8. 2014. **KQ1E8, KQ3E8**
- 24. Oyama, H, Sakashita, T. Effects of universal screening for depression among middle-aged adults in a community with a high suicide rate. J Nerv Ment Dis. 202(4): 280-6. 2014. **KO1E8, KO3E8**
- 25. Oyama, H, Sakashita, T, et al. A community-based survey and screening for depression in the elderly: the short-term effect on suicide risk in Japan. Crisis. 31(2): 100-8. 2010. PMID: 20418216. doi.org/10.1027/0227-5910/a000007 KQ1E8, KQ3E8
- Oyama, H, Sakashita, T. Long-Term Effects of a Screening Intervention for Depression on Suicide Rates among Japanese Community-Dwelling Older Adults. American Journal of Geriatric Psychiatry. 24(4): 287-96. 2016. PMID: 26796924.

- dx.doi.org/10.1016/j.jagp.2015.10.008 **KQ1E8, KQ3E8**
- 27. Picardi, A, Lega, I, et al. A randomised controlled trial of the effectiveness of a program for early detection and treatment of depression in primary care. J Affect Disord. 198: 96-101. 2016. **KQ1E1, KQ3E1**
- 28. Robinson, J, Pan, YuenH, et al. Does screening high school students for psychological distress, deliberate self-harm, or suicidal ideation cause distress-and is it acceptable? An Australian-based study. Crisis. 32: 254-263. 2011. **KQ1E7a, KQ3E7a**
- 29. Rona, Rj, Burdett, H, et al. Post-deployment screening for mental disorders and tailored advice about help-seeking in the UK military: a cluster randomised controlled trial. Lancet. (no pagination). 2017. **KQ1E7**, **KQ3E7**
- 30. Silverstone, PH, Rittenbach, K, et al. Depression Outcomes in Adults Attending Family Practice Were Not Improved by Screening, Stepped-Care, or Online CBT during a 12-Week Study when Compared to Controls in a Randomized Trial. Frontiers in psychiatry Frontiers Research Foundation. 8: 32. 2017. PMID: 28373846.

dx.doi.org/10.3389/fpsyt.2017.00032 **KQ1E11, KQ3E11**

- 31. Smith, Phillip, Poindexter, Erin, et al. The Effect of Participating in Suicide Research: Does Participating in a Research Protocol on Suicide and Psychiatric Symptoms Increase Suicide Ideation and Attempts?. Suicide Life Threat Behav. 40(6): 535-543. 2010. doi.org/10.1521/suli.2010.40.6.535

 KQ1E8, KQ3E8
- 32. Staeheli, M, Aseltine, RH, et al. Using mHealth technologies to improve the identification of behavioral health problems in urban primary care settings. SAGE Open Medicine. 5:

Appendix D. Excluded Studies List

- 2050312117712656. 2017. PMID: 28634539. dx.doi.org/10.1177/2050312117712656 **KQ1E5, KQ3E5**
- 33. Swavely, D, O'Gurek, DT, et al. Primary Care Practice Redesign: Challenges in Improving Behavioral Health Care for a Vulnerable Patient Population. American Journal of Medical Quality. 35(2): 101-109. 2020. PMID: 31226884. dx.doi.org/10.1177/1062860619855136 KQ1E3, KQ3E3
- 34. Thomas, HV, Lewis, G, et al.
 Computerised patient-specific
 guidelines for management of common
 mental disorders in primary care: a
 randomised controlled trial. Br J Gen
 Pract. 54(508): 832-7. 2004. PMID:
 15527609. KQ1E8, KQ3E8
- 35. Thombs, BD, Markham, S, et al. Does depression screening in primary care improve mental health outcomes?. BMJ. 374: n1661. 2021. dx.doi.org/10.1136/bmj.n1661 KQ1E3, KQ3E3
- 36. van Dijk, DJ, Crone M R, van Empelen, et al. Favourable outcomes of a preventive screening and counselling programme for older people in

- underprivileged areas in the Netherlands: The PRIMUS project. Preventive Medicine Reports. 6: 258-264. 2017. PMID: 28409087. dx.doi.org/10.1016/j.pmedr.2017.03.013 **KQ1E5, KQ3E5**
- 37. Yelin, Edward, Mathias, SusanD, et al. The impact on employment of an intervention to increase recognition of previously untreated anxiety among primary care physicians. Soc Sci Med. 42(7): 1069-1075. 1996. **KQ1E4**, **KQ3E4**
- 38. Zhao, Y, Munro-Kramer, ML, et al. Effects of antenatal depression screening and intervention among Chinese high-risk pregnant women with medically defined complications: a randomized controlled trial. Early Interv Psychiatry. 13(5): 1090-1098. 2018. KQ1E2a, KQ3E2a
- 39. Zhao, Y, Munro-Kramer, ML, et al. Effects of antenatal depression screening and intervention among Chinese high-risk pregnant women with medically defined complications: A randomized controlled trial. Early Interv Psychiatry. 13(5): 1090-1098. 2019. **KQ1E2a, KQ3E2a**

KQ 2 Excluded Studies

- 1. Abas, MA, Phillips, C, et al. Culturally sensitive validation of screening questionnaires for depression in older African-Caribbean people living in south London. Br J Psychiatry. 173: 249-54. 1998. **KQ2E11**
- 2. Adouard, F, Glangeaud-Freudenthal, NM, et al. Validation of the Edinburgh postnatal depression scale (EPDS) in a sample of women with high-risk pregnancies in France. Arch Womens Ment Health. 8(2): 89-95. 2005. **KQ2E3**
- 3. Alghadir, A, Manzar, MD, et al.
 Psychometric Properties of the
 Generalized Anxiety Disorder Scale
 Among Saudi University Male Students.
 Neuropsychiatr Dis Treat. 16: 14271432. 2020.
 dx.doi.org/10.2147/NDT.S246526
 KO2E3
- 4. Allen, AmandaN, Kilgus, StephenP, et al. Surveillance of internalizing behaviors: A reliability and validity generalization study of universal screening evidence. School Mental Health: A Multidisciplinary Research and Practice Journal. 11(2): 194-209. 2019. **KQ2E7**
- 5. Allen, MH, Abar, BW, et al. Screening for suicidal ideation and attempts among emergency department medical patients: instrument and results from the Psychiatric Emergency Research Collaboration. Suicide Life Threat Behav. 43(3): 313-23. 2013. **KQ2E5**
- 6. Alvarado, R, Jadresic, E, et al. First validation of a Spanish-translated version of the Edinburgh postnatal depression scale (EPDS) for use in pregnant women. A Chilean study. Arch Womens Ment Health. 18(4): 607-612. 2015. **KQ2E3**
- 7. Arthur, A, Jagger, C, et al. Using an annual over-75 health check to screen

- for depression: validation of the short Geriatric Depression Scale (GDS15) within general practice. Int J Geriatr Psychiatry. 14(6): 431-9. 1999. **KQ2E15**
- 8. Bae, JN, Cho, MJ. Development of the Korean version of the Geriatric Depression Scale and its short form among elderly psychiatric patients. J Psychosom Res. 57(3): 297-305. 2004. **KO2E7**
- 9. Ballester, L, Alayo, I, et al. Accuracy of online survey assessment of mental disorders and suicidal thoughts and behaviors in Spanish university students. Results of the WHO World Mental Health- International College Student initiative. PLoS ONE [Electronic Resource]. 14(9): e0221529. 2019. KO2E15
- 10. Balsamo, M, Cataldi, F, et al.
 Assessment of late-life depression via self-report measures: a review. Clin Interv Aging. 13: 2021-2044. 2018.

 KQ2E10a
- 11. Bantjes, J, Kagee, A, et al. The Utility of the Hopkins Symptom Checklist as a Trans-Diagnostic Screening Instrument for Common Mental Disorders Among Persons Seeking HIV Testing. AIDS Behav. 24(2): 629-636. 2020. **KQ2E2a**
- 12. Barzilay, S, Yaseen, ZS, et al.
 Determinants and Predictive Value of
 Clinician Assessment of Short-Term
 Suicide Risk. Suicide Life Threat
 Behav. 49(2): 614-626. 2019. **KQ2E2**
- 13. Batterham, PJ, Sunderland, M, et al. Psychometric Properties of 7- and 30-Day Versions of the PROMIS Emotional Distress Item Banks in an Australian Adult Sample. Assessment. 26(2): 249-259. 2019. **KQ2E11**
- 14. Beck, CT, Gable, RK. Comparative analysis of the performance of the

- Postpartum Depression Screening Scale with two other depression instruments. Nurs Res. 50(4): 242-250. 2001. **KO2E3**
- Beck, CT, Gable, RK. Further validation of the Postpartum Depression Screening Scale. Nurs Res. 50(3): 155-164. 2001.
 KQ2E3
- Belk, RA, Pilling, M, et al. The theoretical and practical determination of clinical cut-offs for the British Sign Language versions of PHQ-9 and GAD-7. BMC Psychiatry. 16(1): 372. 2016.
 KQ2E4
- 17. Benvenuti, P, Ferrara, M, et al. The Edinburgh Postnatal Depression Scale: validation for an Italian sample. J Affect Disord. 53(2): 137-141. 1999. **KQ2E2a**
- 18. Bertens, AS, Moonen, JE, et al. Validity of the three apathy items of the Geriatric Depression Scale (GDS-3A) in measuring apathy in older persons. Int J Geriatr Psychiatry. 32(4): 421-428. 2017. **KO2E1**
- Bijl, Dick, van Marwijk, HarmWJ, et al. Test-Characteristics of the GDS-15 in Screening for Major Depression in Elderly Patients in General Practice. Clin Gerontol. 29(1): 1-9. 2006.
 KO2E11
- 20. Blackwell, TerryL, McDermott, AmberN. Review of Patient health questionnaire-9 (PHQ-9). Rehabil Couns Bull. 57(4): 246-248. 2014. KQ2E3
- Brouwers, EP, van Baar, AL, et al. Does the Edinburgh Postnatal Depression Scale measure anxiety? J Psychosom Res. 51(5): 659-63. 2001. KQ2E5
- 22. Brucker, K, Duggan, C, et al. Assessing Risk of Future Suicidality in Emergency Department Patients. Acad Emerg Med. 26(4): 376-383. 2019. **KQ2E1**
- 23. Bryan, CJ, Allen, MH, et al. Improving Suicide Risk Screening to Identify the Highest Risk Patients: Results From the PRImary Care Screening Methods

- (PRISM) Study. Ann Fam Med. 19(6): 492-498. 2021. PMID: 34750123. dx.doi.org/10.1370/afm.2729 **KQ2E6**
- 24. Bryan, CraigJ, May, AlexisM, et al. Psychometric evaluation of the Suicide Cognitions Scale-Revised (SCS-R). Military Psychology. 34(3): 269-279. 2022. dx.doi.org/10.1080/08995605.2021.189 7498 KO2E7
- 25. Bryan, CraigJ. A preliminary validation study of two ultra-brief measures of suicide risk: The Suicide and Perceived Burdensomeness Visual Analog Scales. Suicide Life Threat Behav. 49(2): 343-352. 2019. https://dx.doi.org/http://dx.doi.org/10.11 11/sltb.12447 KQ2E7
- Bunevicius, A, Kusminskas, L, et al. Screening for antenatal depression with the Edinburgh Depression Scale. J Psychosom Obstet Gynaecol. 30(4): 238-243. 2009. KQ2E3
- 27. Bunevicius, A, Kusminskas, L, et al. Validation of the Lithuanian version of the Edinburgh Postnatal Depression Scale. Medicina (Kaunas). 45(7): 544-548. 2009. **KQ2E3**
- 28. Butnoriene, J, Steibliene, V, et al. Does presence of metabolic syndrome impact anxiety and depressive disorder screening results in middle aged and elderly individuals? A population based study. BMC Psychiatry. 18(1): 5. 2018. **KQ2E9a**
- 29. Byrd-Bredbenner, C, Eck, K, et al.
 Psychometric Properties of the
 Generalized Anxiety Disorder-7 and
 Generalized Anxiety Disorder-Mini in
 United States University Students. Front
 Psychol. 11: 550533. 2020.
 dx.doi.org/10.3389/fpsyg.2020.550533
 KQ2E4
- Byrne, GJ, Pachana, NA, et al.
 Psychometric properties and health correlates of the Geriatric Anxiety Inventory in Australian community-

Appendix D. Excluded Studies List

- residing older women. Aging Ment Health. 14(3): 247-54. 2010. **KQ2E5**
- 31. Calear, AL, Batterham, PJ, et al.
 Development and Validation of Static
 and Adaptive Screeners to Assess
 Suicidal Thoughts and Behavior.
 Suicide Life Threat Behav. 50(1): 189200. 2020. KQ2E5
- 32. Campos, RuiC, Holden, RonaldR.
 Portuguese version of the Suicidal
 Behaviors Questionnaire-Revised:
 Validation data and the establishment of
 a cut-score for screening purposes.
 European Journal of Psychological
 Assessment. 35(2): 190-195. 2019.
 KQ2E4
- 33. Cano-Vindel, A, Munoz-Navarro, R, et al. A computerized version of the Patient Health Questionnaire-4 as an ultra-brief screening tool to detect emotional disorders in primary care. J Affect Disord. 234: 247-255. 2018. **KO2E7**
- 34. Carlucci, L, Balestrieri, M, et al. Psychometric properties and diagnostic accuracy of the short form of the geriatric anxiety scale (GAS-10). BMC Geriatr. 21(1): 401. 2021. dx.doi.org/10.1186/s12877-021-02350-3 KQ2E4
- 35. Carpiniello, B, Pariante, CM, et al. Validation of the Edinburgh Postnatal Depression Scale in Italy. J Psychosom Obstet Gynaecol. 18(4): 280-285. 1997. **KQ2E3**
- 36. Chan, EC, Wallace, K, et al. Internal consistency and concurrent validity of self-report components of a new instrument for the assessment of suicidality, the Suicide Ideation and Behavior Assessment Tool (SIBAT). Psychiatry Res. 304: 114128. 2021. PMID: 34343876. dx.doi.org/10.1016/j.psychres.2021.114 128 KQ2E5
- 37. Chen, H, Bautista, D, et al. Screening for postnatal depression in Chinese-

- speaking women using the Hong Kong translated version of the Edinburgh Postnatal Depression Scale. Asia Pac Psychiatry. 5(2): E64-E72. 2013. **KO2E3**
- 38. Chorwe-Sungani, G, Chipps, J. A systematic review of screening instruments for depression for use in antenatal services in low resource settings. BMC Psychiatry. 17(1): 112. 2017. **KQ2E2a**
- 39. Christensen, H, Batterham, PJ, et al. A population study comparing screening performance of prototypes for depression and anxiety with standard scales. BMC Med Res Methodol. 11: 154. 2011. **KQ2E11**
- 40. Chu, J, Hoeflein, B, et al. A Shortened Screener Version of the Cultural Assessment of Risk for Suicide. Archives of Suicide Research. 22(4): 679-687. 2017. **KQ2E4**
- 41. Chung, Yeunjoo, Jeglic, ElizabethL.

 Detecting suicide risk among college students: A test of the predictive validity of the modified emotional Stroop task.

 Suicide Life Threat Behav. 47(4): 398-409, 2017. KQ2E9b
- 42. Chung, Yeunjoo. Use of the modified emotional stroop task to detect suicide risk in college students. Dissertation Abstracts International: Section B: The Sciences and Engineering. 76: No Pagination Specified. 2016. KQ2E9b
- 43. Clarke, PJ. Validation of two postpartum depression screening scales with a sample of First Nations and Metis women. Can J Nurs Res. 40: 113-125. 2008. **KO2E3**
- 44. Cosco, TD, Lachance, CC, et al. Latent structure of the Centre for Epidemiologic Studies Depression Scale (CES-D) in older adult populations: a systematic review. Aging Ment Health. 24(5): 700-704. 2020. **KQ2E5**
- 45. Costa, MV, Diniz, MF, et al. Accuracy of three depression screening scales to

- diagnose major depressive episodes in older adults without neurocognitive disorders. Revista Brasileira de Psiquiatria. 38(2): 154-6. 2016. **KQ2E3**
- Cox, JL, Chapman, G, et al. Validation of the Edinburgh Postnatal Depression Scale (EPDS) in non-postnatal women. J Affect Disord. 39(3): 185-189. 1996.
 KQ2E3
- 47. Cox, JL, Murray, D, et al. A controlled study of the onset, duration and prevalence of postnatal depression. Br J Psychiatry. 163: 27-31. 1993. **KQ2E3**
- 48. Daly-Cano, Meada. Refining the edinburgh postpartum depression screening: Is there a distinct role for anxiety? Dissertation Abstracts International: Section B: The Sciences and Engineering. 80(8-B(E)): No Pagination Specified. 2019. **KO2E13**
- 49. D'Ath, Penny, Katona, Philippa, et al. Screening, Detection and Management of Depression in Elderly Primary Care Attenders. I: The Acceptability and Performance of the 15 Item Geriatric Depression Scale (GDS15) and the Development of Short Versions. Fam Pract. 11: 260-6. 1994. **KQ2E11**
- 50. de Craen, AJ, Heeren, TJ, et al.
 Accuracy of the 15-item geriatric
 depression scale (GDS-15) in a
 community sample of the oldest old. Int
 J Geriatr Psychiatry. 18(1): 63-6. 2003.
 KQ2E7a
- 51. de Graaff, AM, Cuijpers, P, et al. A systematic review and meta-analysis of diagnostic test accuracy studies of self-report screening instruments for common mental disorders in Arabic-speaking adults. Global Mental Health. 8: e43. 2021. PMID: 34966543. dx.doi.org/10.1017/gmh.2021.39

 KQ2E2a
- 52. Delgado-Gomez, D, Baca-Garcia, E, et al. Computerized Adaptive Test vs. decision trees: Development of a support decision system to identify

- suicidal behavior. J Affect Disord. 206: 204-209. 2016. **KQ2E3**
- 53. Dias, Fldc, Teixeira, AL, et al. Accuracy of the 15-item Geriatric Depression Scale (GDS-15) in a community-dwelling oldest-old sample: the Pieta Study. Trends in Psychiatry & Psychotherapy. 39(4): 276-279. 2017. **KO2E2a**
- 54. Dokuzlar, O, Soysal, P, et al. The evaluation and design of a short depression screening tool in Turkish older adults. Int Psychogeriatr. 30(10): 1541-1548. 2018. **KQ2E11**
- 55. Donker, T, van Straten, A, et al. Quick and easy self-rating of Generalized Anxiety Disorder: validity of the Dutch web-based GAD-7, GAD-2 and GAD-SI. Psychiatry Res. 188(1): 58-64. 2011. KQ2E7
- 56. Durmaz, B, Soysal, P, et al. Validity and reliability of geriatric depression scale-15 (short form) in Turkish older adults. Northern Clinics of Istanbul. 5(3): 216-220. 2018. **KQ2E11**
- 57. Eberhard-Gran, M, Slinning, K, et al. Screening for postnatal depression--a summary of current knowledge. Tidsskr Nor Laegeforen. 134(3): 297-301. 2014. **KQ2E3**
- 58. El-Den, S, Chen, TF, et al. The psychometric properties of depression screening tools in primary healthcare settings: A systematic review. J Affect Disord. 225: 503-522. 2018. **KQ2E10a**
- 59. Elliott, SA, Leverton, TJ, et al.
 Promoting mental health after
 childbirth: a controlled trial of primary
 prevention of postnatal depression. Br J
 Clin Psychol. 39 (Pt 3): 223-241. 2000.
 KQ2E3
- 60. Fairbrother, N, Corbyn, B, et al. Screening for perinatal anxiety disorders: Room to grow. J Affect Disord. 250: 363-370. 2019. **KQ2E15**
- 61. Farabaugh, Amy, Nyer, Maren, et al. Screening for suicide risk in the college

- population. Journal of Rational-Emotive & Cognitive-Behavior Therapy. 33(1): 78-94. 2015. **KQ2E4**
- 62. Felice, E, Saliba, J, et al. Validation of the Maltese version of the Edinburgh Postnatal Depression Scale. Arch Womens Ment Health. 9: 75-80. 2006. **KQ2E3**
- 63. Ferrari, S, Signorelli, MS, et al. Never too late to be anxious: validation of the Geriatric Anxiety Inventory, Italian version. Clin Ter. 168(2): e120-e127. 2017. **KQ2E2**
- 64. García-Campayo, J, Zamorano, E, et al. Cultural adaptation into Spanish of the generalized anxiety disorder-7 (GAD-7) scale as a screening tool. Health Qual Life Outcomes. 8: 8. 2010. **KQ2E3**
- 65. García-Campayo, J, Zamorano, E, et al. The assessment of generalized anxiety disorder: psychometric validation of the Spanish version of the self-administered GAD-2 scale in daily medical practice. Health Qual Life Outcomes. 10: 114. 2012. **KQ2E3**
- 66. Garcia-Esteve, L, Ascaso, C, et al. Validation of the Edinburgh Postnatal Depression Scale (EPDS) in Spanish mothers. J Affect Disord. 75(1): 71-76. 2003. **KQ2E3**
- 67. Gatti, A, Gottschling, J, et al. An investigation of the psychometric properties of the Geriatric Anxiety Scale (GAS) in an Italian sample of community-dwelling older adults. Aging Ment Health. 22(9): 1170-1178. 2018. KQ2E4
- 68. Gauvin, G, Bardon, C, et al.
 Psychometric validation of the French version of the Suicidal Ideation
 Attributes Scale (SIDAS-FR). Death Stud. 46(10): 2404-2412. 2022. dx.doi.org/10.1080/07481187.2021.195
 1395 KQ2E4
- 69. Gjerdingen, D, Crow, S, et al.
 Postpartum depression screening at
 well-child visits: validity of a 2-question

- screen and the PHQ-9. Ann Fam Med. 7: 63-70. 2009. **KQ2E3**
- Gjerdingen, D, McGovern, P, et al. Problems with a diagnostic depression interview in a postpartum depression trial. J Am Board Fam Med. 24: 187-193. 2011. KQ2E3
- 71. Gokcekuyu, BM, Akin, S, et al.
 Validation of the five-item version of
 the Geriatric Depression Scale (GDS-5)
 in a Turkish elderly population.
 Psychogeriatrics: The Official Journal of
 the Japanese Psychogeriatric Society.
 22(3): 382-390. 2022. PMID: 35332628.
 dx.doi.org/10.1111/psyg.12827 KQ2E4
- 72. Gottfried, E, Bodell, L, et al. The clinical utility of the MMPI-2-RF Suicidal/Death Ideation Scale. Psychol Assess. 26(4): 1205-11. 2014. **KQ2E7**
- 73. Graham, AK, Minc, A, et al. Validation of the Computerized Adaptive Test for Mental Health in Primary Care. Ann Fam Med. 17(1): 23-30. 2019. **KQ2E5**
- 74. Grossberg, GT, Beck, D, et al. Rapid Depression Assessment in Geriatric Patients. Clin Geriatr Med. 33(3): 383-391. 2017. **KQ2E3**
- 75. Guedeney, N, Fermanian, J. Validation study of the French version of the Edinburgh Postnatal Depression Scale (EPDS): new results about use and psychometric properties. Eur Psychiatry. 13(2): 83-89. 1998. **KQ2E3**
- 76. Guerin, JM, Copersino, ML, et al. Clinical utility of the 15-item geriatric depression scale (GDS-15) for use with young and middle-aged adults. J Affect Disord. 241: 59-62. 2018. **KQ2E7**
- 77. Harris, B, Huckle, P, et al. The use of rating scales to identify post-natal depression. Br J Psychiatry. 154: 813-817. 1989. **KQ2E3**
- 78. Heck, JL. Screening for Postpartum Depression in American Indian/Alaska Native Women: A Comparison of Two Instruments. Am Indian Alsk Native

- Ment Health Res. 25(2): 74-102. 2018. **KQ2E2a**
- 79. Heisel, MJ, Flett, GL. Screening for suicide risk among older adults: assessing preliminary psychometric properties of the Brief Geriatric Suicide Ideation Scale (BGSIS) and the GSIS-Screen. Aging Ment Health. 26(2): 392-406. 2022. dx.doi.org/10.1080/13607863.2020.185 7690 KQ2E4
- 80. Henderson, LeighC, Antony, MartinM, et al. Psychometric properties of the Generalized Anxiety Disorder Inventory in a Canadian sample. J Psychopharmacol. 28(5): 440-448. 2014. **KQ2E1**
- 81. Herizchi, S, Barzegar, H, et al.
 Reliability and validity of Azeri Turkish version of geriatric depression scale.
 Health Promotion Perspectives. 10(1): 74-79. 2020. **KQ2E2a**
- 82. Herr, NR, Williams, JW, et al. Does this patient have generalized anxiety or panic disorder? The Rational Clinical Examination systematic review. JAMA. 312(1): 78-84. 2014. **KQ2E3**
- 83. Hirschtritt, ME, Kroenke, K. Screening for Depression. JAMA. 318(8): 745-746. 2017. **KQ2E3**
- 84. Holi, MM, Pelkonen, M, et al. Detecting suicidality among adolescent outpatients: evaluation of trained clinicians' suicidality assessment against a structured diagnostic assessment made by trained raters. BMC Psychiatry. 8: 97. 2008. **KO2E7**
- 85. Howard, LM, Ryan, EG, et al. Accuracy of the Whooley questions and the Edinburgh Postnatal Depression Scale in identifying depression and other mental disorders in early pregnancy. Br J Psychiatry. 212(1): 50-56. 2018. **KO2E3**
- 86. Hoyt, T, Repke, D, et al. Development of a Leader Tool for Assessing and Mitigating Suicide Risk Factors. Mil

- Med. 185(Suppl 1): 334-341. 2020. **KQ2E7a**
- 87. Ibrahim, N, Che Din, N, et al.
 Psychometric Properties and the Cut-Off
 Point of the English Version of the Yatt
 Suicide Attitude Scale. Inquiry. 59:
 469580221096276. 2022. PMID:
 35485917.
 dx.doi.org/10.1177/0046958022109627
 6 KQ2E4
- 88. Jin, H, Wu, S. Text Messaging as a Screening Tool for Depression and Related Conditions in Underserved, Predominantly Minority Safety Net Primary Care Patients: Validity Study. J Med Internet Res. 22(3): e17282. 2020. KQ2E7
- 89. Johansson, S, Lovheim, H, et al. A clinically feasible short version of the 15-item geriatric depression scale extracted using item response theory in a sample of adults aged 85 years and older. Aging Ment Health. 26(2): 431-437. 2022. dx.doi.org/10.1080/13607863.2021.188 1759 KQ2E3b
- 90. Karam, GE, Khandakji, MN, et al. Validation of geriatric depression and anxiety rating scales into Arabic. Alzheimer's & Dementia: Diagnosis, Assessment & Disease Monitoring. 10: 791-795, 2018. **KO2E2a**
- 91. Khoury, R, Chakkamparambil, B, et al. Diagnostic Accuracy of the SLU AMSAD Scale for Depression in Older Adults Without Dementia. J Am Med Dir Assoc. 21(5): 665-668. 2020. **KQ2E2**
- 92. Kiely, KM, Butterworth, P. Validation of four measures of mental health against depression and generalized anxiety in a community based sample. Psychiatry Res. 225(3): 291-8. 2015. **KO2E11**
- 93. Kim, S, Lee, HK, et al. Assessment of suicidal risk using Minnesota multiphasic personality inventory-2

- restructured form. BMC Psychiatry. 20(1): 81. 2020. PMID: 32102658. dx.doi.org/10.1186/s12888-020-02495-2 **KO2E3**
- 94. Kim, S, Lee, HK, et al. Which PHQ-9
 Items Can Effectively Screen for
 Suicide? Machine Learning Approaches.
 International Journal of Environmental
 Research & Public Health [Electronic
 Resource]. 18(7): 24. 2021.
 dx.doi.org/10.3390/ijerph18073339
 KQ2E11
- 95. Kim, S, Lee, K. Screening for Depression in Mobile Devices Using Patient Health Questionnaire-9 (PHQ-9) Data: A Diagnostic Meta-Analysis via Machine Learning Methods.

 Neuropsychiatr Dis Treat. 17: 3415-3430. 2021. PMID: 34848962.
 dx.doi.org/10.2147/NDT.S339412

 KQ2E4
- 96. Kotz, J, Marriott, R, et al. The EPDS and Australian Indigenous women: A systematic review of the literature. Women & Birth: Journal of the Australian College of Midwives. 03: 03. 2020. **KQ2E10a**
- 97. Kozinszky, Z, Dudas, RB. Validation studies of the Edinburgh Postnatal Depression Scale for the antenatal period. J Affect Disord. 176: 95-105. 2015. **KO2E10a**
- 98. Kroenke, K, Wu, J, et al. Patient Health Questionnaire Anxiety and Depression Scale: Initial Validation in Three Clinical Trials. Psychosom Med. 78(6): 716-27. 2016. **KQ2E7**
- Lee, DT, Yip, AS, et al. Screening for postnatal depression: are specific instruments mandatory? J Affect Disord. 63(1-3): 233-238. 2001. KQ2E3
- 100. Lee, HJ, Lee, DH, et al. Development and Validation of the Self-Rating Suicide Risk Screening Questionnaire.
 Omega Journal of Death & Dying.
 302228221119029. 2022. PMID: 35968773.

- dx.doi.org/10.1177/0030222822111902 9 **KQ2E3**
- 101. Lee, Seong Chan, Kim, Won Hyung, et al. The Use of the Korean Version of Short Form Geriatric Depression Scale (SGDS-K) in the Community Dwelling Elderly in Korea. Journal of Korean Geriatric Psychiatry. 17(1): 37-43. 2013. KO2E13
- 102. Lee, SH, Tsai, YF, et al. Development and psychometric testing of the triggers of Suicidal Ideation Inventory for assessing older outpatients in primary care settings. Int J Geriatr Psychiatry. 32(10): 1114-1121. 2017. **KQ2E3b**
- 103. Leverton, TJ, Elliott, SA. Is the EPDS a magic wand? 1. A comparison of the Edinburgh Postnatal Depression Scale and health visitor report as predictors of diagnosis on the Present State Examination. J Reprod Infant Psychol. 18(4): 279-296. 2000. KQ2E3
- 104. Levis, B, Benedetti, A, et al. Accuracy of Patient Health Questionnaire-9 (PHQ-9) for screening to detect major depression: individual participant data meta-analysis. BMJ. 365: 11476. 2019. **KQ2E10a**
- 105. Levis, B, Benedetti, A, et al. Patient Health Questionnaire-9 scores do not accurately estimate depression prevalence: individual participant data meta-analysis. J Clin Epidemiol. 122: 115-128.e1. 2020. **KO2E5**
- 106. Levis, B, Benedetti, A, et al. Selective
 Cutoff Reporting in Studies of
 Diagnostic Test Accuracy: A
 Comparison of Conventional and
 Individual-Patient-Data Meta-Analyses
 of the Patient Health Questionnaire-9
 Depression Screening Tool. Am J
 Epidemiol. 185(10): 954-964. 2017.
 KQ2E10a
- 107. Levis, B, McMillan, D, et al. Comparison of major depression diagnostic classification probability using the SCID, CIDI, and MINI

- diagnostic interviews among women in pregnancy or postpartum: An individual participant data meta-analysis. Int J Methods Psychiatr Res. 28(4): e1803. 2019. **KO2E1**
- 108. Limon, FJ, Lamson, AL, et al. Screening for Depression in Latino Immigrants: A Systematic Review of Depression Screening Instruments Translated into Spanish. Journal of Immigrant & Minority Health. 18(4): 787-798. 2016. KQ2E2a
- 109. Limon, FranciscoJ. Screening Latino farmworkers for depression in primary care. Dissertation Abstracts International: Section B: The Sciences and Engineering. 78(2-B(E)): No Pagination Specified. 2017. KQ2E3
- 110. Loyal, D, Sutter, AL, et al. Screening Beyond Postpartum Depression: Occluded Anxiety Component in the EPDS (EPDS-3A) in French Mothers. Matern Child Health J. 24(3): 369-377. 2020. dx.doi.org/10.1007/s10995-020-02885-8 KQ2E4
- 111. Lozupone, M, D'Urso, F, et al. The diagnostic accuracy of late-life depression is influenced by subjective memory complaints and educational level in an older population in Southern Italy. Psychiatry Res. 308: 114346. 2022. PMID: 34953202. dx.doi.org/10.1016/j.psychres.2021.114 346 KQ2E11
- 112. Ludman, EJ, Simon, GE, et al. Reevaluating Sensitivity of Self-Reported Suicidal Ideation. J Clin Psychiatry. 79(3). 2018. KQ2E1
- 113. Lyness, JM, Noel, TK, et al. Screening for depression in elderly primary care patients. A comparison of the Center for Epidemiologic Studies-Depression Scale and the Geriatric Depression Scale. Arch Intern Med. 157(4): 449-54. 1997. KQ2E15
- 114. Lyoo, YC, Ju, S, et al. The patient health questionnaire-15 and its abbreviated

- version as screening tools for depression in Korean college and graduate students. Compr Psychiatry. 55(3): 743-8. 2014. **KQ2E3**
- 115. Manea, L, Gilbody, S, et al. A diagnostic meta-analysis of the Patient Health Questionnaire-9 (PHQ-9) algorithm scoring method as a screen for depression. Gen Hosp Psychiatry. 37(1): 67-75. 2015. **KQ2E10a**
- 116. Manea, L, Gilbody, S, et al. Identifying depression with the PHQ-2: A diagnostic meta-analysis. J Affect Disord. 203: 382-395. 2016. KQ2E10a
- 117. Mann, R, Adamson, J, et al. Diagnostic accuracy of case-finding questions to identify perinatal depression. CMAJ. 184: E424-E430. 2012. KQ2E9a
- 118. Martinez-Borba, V, Suso-Ribera, C, et al. The Use of Information and Communication Technologies in Perinatal Depression Screening: A Systematic Review. Cyberpsychol Behav Soc Netw. 30: 30. 2018. KQ2E1
- 119. McBride, HillaryL, Wiens, RachelM, et al. The Edinburgh Postnatal Depression Scale (EPDS): A review of the reported validity evidence. Validity and validation in social, behavioral, and health sciences. 157-174. 2014. **KO2E3**
- 120. McCusker, PJ. The Clinical Utility of PHQ-9 Item 9 for Suicide Prediction. Psychiatr Serv. 67(9): 1042. 2016.KO2E3
- 121. Meuldijk, D, Giltay, EJ, et al. A
 Validation Study of the Web Screening
 Questionnaire (WSQ) Compared With
 the Mini-International Neuropsychiatric
 Interview-Plus (MINI-Plus). JMIR
 Mental Health. 4(3): e35. 2017.
 KO2E9a
- 122. Miller, Peter, Newby, David, et al. The performance and accuracy of depression screening tools capable of self-administration in primary care: A systematic review and meta-analysis. The European Journal of Psychiatry.

- 35(1): 1-18. 2021. dx.doi.org/10.1016/j.ejpsy.2020.10.002 **KO2E10a**
- 123. Mitchell, AJ, Yadegarfar, M, et al. Case finding and screening clinical utility of the Patient Health Questionnaire (PHQ9 and PHQ-2) for depression in primary care: a diagnostic meta-analysis of 40 studies. B J Psych Open. 2(2): 127-138. 2016. **KO2E10a**
- 124. Moore, MT, Anderson, NL, et al. Using the GAD-Q-IV to identify generalized anxiety disorder in psychiatric treatment seeking and primary care medical samples. J Anxiety Disord. 28(1): 25-30. 2014. **KQ2E15**
- 125. Moriarty, AS, Gilbody, S, et al. Screening and case finding for major depressive disorder using the Patient Health Questionnaire (PHQ-9): a meta-analysis. Gen Hosp Psychiatry. 37(6): 567-76. 2015. **KQ2E10a**
- 126. Morrell CJ, Slade P, Warner R, Paley G, et al. Clinical effectiveness of health visitor training in psychologically informed approaches for depression in postnatal women: pragmatic cluster randomised trial in primary care. BMJ. 338: a3045. 2009. **KQ2E3**
- 127. Morrell, CJ, Warner, R, et al. Psychological interventions for postnatal depression: cluster randomised trial and economic evaluation. The PONDER trial. Health Technol Assess. 13(30): 1-176. 2009. **KQ2E3**
- 128. Mullinax, S, Chalmers, CE, et al. Suicide screening scales may not adequately predict disposition of suicidal patients from the emergency department. Am J Emerg Med. 36(10): 1779-1783. 2018. **KQ2E7**
- 129. Mulvaney-Day, N, Marshall, T, et al. Screening for Behavioral Health Conditions in Primary Care Settings: A Systematic Review of the Literature. J Gen Intern Med. 33(3): 335-346. 2018. **KQ2E10a**

- 130. Munoz-Navarro, R, Cano-Vindel, A, et al. Screening for generalized anxiety disorder in Spanish primary care centers with the GAD-7. Psychiatry Res. 256: 312-317. 2017. **KO2E7**
- 131. Munoz-Navarro, R, Cano-Vindel, A, et al. The PHQ-PD as a Screening Tool for Panic Disorder in the Primary Care Setting in Spain. PLoS ONE [Electronic Resource]. 11(8): e0161145. 2016. KQ2E7
- 132. Murray, D, Cox, JL. Screening for depression during pregnancy with the Edinburgh Depression Scale (EPDS). J Reprod Infant Psychol. 8: 99-107. 1990. KQ2E3
- 133. Na, PJ, Yaramala, SR, et al. The PHQ-9 Item 9 based screening for suicide risk: a validation study of the Patient Health Questionnaire (PHQ)-9 Item 9 with the Columbia Suicide Severity Rating Scale (C-SSRS). J Affect Disord. 232: 34-40. 2018. **KQ2E4**
- 134. Nabbe, P, Le Reste, JY, et al. Which DSM validated tools for diagnosing depression are usable in primary care research? A systematic literature review. European Psychiatry: the Journal of the Association of European Psychiatrists. 39: 99-105. 2017. **KO2E10a**
- 135. Neal, RM, Baldwin, RC. Screening for anxiety and depression in elderly medical outpatients. Age Ageing. 23(6): 461-4. 1994. **KO2E11**
- 136. Nelson, HD, Cantor, A, et al. Screening for Anxiety in Adolescent and Adult Women: A Systematic Review for the Women's Preventive Services Initiative. Ann Intern Med. 09: 09. 2020. KQ2E3
- 137. O'Connor, E, Gaynes, BN, et al.
 Screening for and treatment of suicide risk relevant to primary care: a systematic review for the U.S.
 Preventive Services Task Force. Ann Intern Med. 158(10): 741-54. 2013.

 KQ2E3

- 138. O'Connor, E, Rossom, RC, et al.
 Screening for Depression in Adults: An Updated Systematic Evidence Review for the U.S. Preventive Services Task Force. Agency for Healthcare Research and Quality (US). 2016. **KQ2E10a**
- 139. O'Connor, L, Larkin, C, et al.

 Development and pilot study of simple suicide risk rulers for use in the emergency department. Gen Hosp Psychiatry. 63: 97-102. 2020. **KQ2E4**
- 140. Owora, AH, Carabin, H, et al. Diagnostic performance of major depression disorder case-finding instruments used among mothers of young children in the United States: A systematic review. J Affect Disord. 201: 185-93. 2016. KQ2E10a
- 141. Owora, AH, Carabin, H, et al. Summary diagnostic validity of commonly used maternal major depression disorder case finding instruments in the United States: A meta-analysis. J Affect Disord. 205: 335-343. 2016. KQ2E10a
- 142. Pachana, NA, Byrne, GJ, et al.
 Development and validation of the
 Geriatric Anxiety Inventory. Int
 Psychogeriatr. 19(1): 103-14. 2007.
 KO2E7
- 143. Pal, Sutanaya, Oswal, RajatM, et al. Recognition of major depressive disorder and its correlates among adult male patients in primary care. Archives of Psychiatry and Psychotherapy. 20(3): 55-62. 2018. **KQ2E2a**
- 144. Park, SH, Kim, JI. Predictive validity of the Edinburgh postnatal depression scale and other tools for screening depression in pregnant and postpartum women: a systematic review and meta-analysis. Arch Gynecol Obstet. 13: 13. 2022. PMID: 35416478. dx.doi.org/10.1007/s00404-022-06525-0 KQ2E10a
- 145. Pettersson, A, Bostrom, KB, et al. Which instruments to support diagnosis of depression have sufficient accuracy?

- A systematic review. Nord J Psychiatry. 69(7): 497-508. 2015. **KQ2E10a**
- 146. Pierson, ME, Prenoveau, JM, et al. Psychometric properties of the Generalized Anxiety Disorder Questionnaire IV (GAD-Q-IV) in postpartum mothers. Psychol Assess. 29(11): 1391-1399, 2017. **KQ2E11**
- 147. Podlogar, MC, Gutierrez, PM, et al.
 Optimizing the Beck Scale for Suicide
 Ideation: An Item Response Theory
 Approach Among U.S. Military
 Personnel. Assessment.
 10731911221092420. 2022. PMID:
 35575070.
 dx.doi.org/10.1177/1073191122109242
 0 KQ2E7
- 148. Pranckeviciene, A, Saudargiene, A, et al. Validation of the patient health questionnaire-9 and the generalized anxiety disorder-7 in Lithuanian student sample. PLoS ONE [Electronic Resource]. 17(1): e0263027. 2022. PMID: 35085349. dx.doi.org/10.1371/journal.pone.026302 7 KQ2E6
- 149. Ribeiro, O, Paul, C, et al. Portuguese version of the Geriatric Anxiety Inventory: transcultural adaptation and psychometric validation. Aging Ment Health. 15(6): 742-8. 2011. **KQ2E3**
- 150. Rice, DB, Kloda, LA, et al. Are MEDLINE searches sufficient for systematic reviews and meta-analyses of the diagnostic accuracy of depression screening tools? A review of meta-analyses. J Psychosom Res. 87: 7-13. 2016. **KQ2E5**
- 151. Rice, DB, Shrier, I, et al.

 Methodological quality of meta-analyses of the diagnostic accuracy of depression screening tools. J Psychosom Res. 84: 84-92. 2016. **KQ2E3**
- 152. Rice, SM, Ogrodniczuk, JS, et al. Validity of the Male Depression Risk Scale in a representative Canadian sample: sensitivity and specificity in

- identifying men with recent suicide attempt. J Ment Health. 28(2): 132-140. 2019. **KO2E4**
- 153. Rogers, R, Hartigan, SE, et al. Identifying Mental Disorders in Primary Care: Diagnostic Accuracy of the Connected Mind Fast Check (CMFC) Electronic Screen. J Clin Psychol Med Settings. 28(4): 882-896. 2021. PMID: 34609692. dx.doi.org/10.1007/s10880-021-09820-1 KQ2E11
- 154. Rost K, Nutting P, Smith J, Werner J, et al. Improving depression outcomes in community primary care practice: a randomized trial of the quEST intervention. Quality Enhancement by Strategic Teaming. J Gen Intern Med. 16(3): 143-149. 2001. **KQ2E3**
- 155. Rost K, Nutting P, Smith JL, Elliott CE, et al. Managing depression as a chronic disease: a randomised trial of ongoing treatment in primary care. BMJ. 325(7370): 934. 2002. KQ2E3
- 156. Rost K, Nutting PA, Smith J, Werner JJ. Designing and implementing a primary care intervention trial to improve the quality and outcome of care for major depression. Gen Hosp Psychiatry. 22(2): 66-77. 2000. **KQ2E3**
- 157. Rucker, G, Steinhauser, S, et al. RE:
 "Selective Cutoff Reporting in Studies
 of Diagnostic Test Accuracy: A
 Comparison of Conventional and
 Individual-Patient-Data Meta-Analyses
 of the Patient Health Questionnaire 9
 Depression Screening Tool". Am J
 Epidemiol. 186(7): 894. 2017. KQ2E3
- 158. Rudd, MD, Bryan, CJ. The Brief Suicide Cognitions Scale: Development and Clinical Application. Frontiers in psychiatry Frontiers Research Foundation. 12: 737393. 2021. PMID: 34594254. dx.doi.org/10.3389/fpsyt.2021.737393 KQ2E4
- 159. Rutter, LA, Brown, TA. Psychometric Properties of the Generalized Anxiety

- Disorder Scale-7 (GAD-7) in Outpatients with Anxiety and Mood Disorders. J Psychopathol Behav Assess. 39(1): 140-146. 2017. **KQ2E2**
- 160. Sahni, A, Agius, M. The Use of the PHQ9 self-rating scale to assess depression within Primary Care. Psychiatr Danub. 29(Suppl 3): 615-618. 2017. **KQ2E3**
- 161. Sambrook Smith, M, Cairns, L, et al. Validated tools to identify common mental disorders in the perinatal period: A systematic review of systematic reviews. J Affect Disord. 298(Part A): 634-643. 2022. dx.doi.org/10.1016/j.jad.2021.11.011 KQ2E3
- 162. Sedgwick, P, Joekes, K. Evaluating the performance of a screening test for depression in primary care. BMJ. 350: h1801. 2015. KQ2E3
- 163. Segal, DL, June, A, et al. Development and initial validation of a self-report assessment tool for anxiety among older adults: the Geriatric Anxiety Scale. J Anxiety Disord. 24(7): 709-14. 2010. KQ2E4
- 164. Seo, JW, Kwon, SM. Preliminary Validation of a Korean Version of the Acquired Capability for Suicide Scale-Fearlessness About Death. Suicide Life Threat Behav. 48(3): 305-314. 2018. KQ2E4
- 165. Serrani Azcurra, D. Psychometric validation of the Columbia-Suicide Severity rating scale in Spanish-speaking adolescents. Colomb Med. 48(4): 174-182. 2017. **KQ2E4**
- 166. Shrestha, S, Ramos, K, et al. Psychometric properties of worry and anxiety measures in a sample of african american and caucasian older adults. Aging Ment Health. 24(2): 315-321. 2020. KQ2E7
- 167. Siau, CS, Wee, LH, et al. Cross-Cultural Adaptation and Validation of the Attitudes Toward Suicide Questionnaire

- Among Healthcare personnel in Malaysia. Inquiry. 54: 46958017707295. 2017. **KQ2E1**
- 168. Sidik, Sherina Mohd, Arroll, Bruce, et al. Validation of the GAD-7 (Malay version) among women attending a primary care clinic in Malaysia. J Prim Health Care. 4(1): 5-11, A1. 2012.
 KO2E11
- 169. Simon, GE, Rutter, CM, et al. Does response on the PHQ-9 Depression Questionnaire predict subsequent suicide attempt or suicide death? Psychiatr Serv. 64(12): 1195-202. 2013. KQ2E1
- 170. Simpson, W, Glazer, M, et al.
 Comparative efficacy of the generalized anxiety disorder 7-item scale and the Edinburgh Postnatal Depression Scale as screening tools for generalized anxiety disorder in pregnancy and the postpartum period. Canadian Journal of Psychiatry Revue Canadienne de Psychiatrie. 59(8): 434-40. 2014.

 KQ2E7
- 171. Smith, EK, Gopalan, P, et al.
 Postpartum Depression Screening: A
 Review for Psychiatrists. Harv Rev
 Psychiatry. 24(3): 173-87. 2016.
 KO2E10a
- 172. Smith, MV, Gotman, N, et al. Do the PHQ-8 and the PHQ-2 accurately screen for depressive disorders in a sample of pregnant women? Gen Hosp.
 Psychiatry. 32: 544-548. 2010. **KQ2E3**
- 173. Sousa, TV, Viveiros, V, et al. Reliability and validity of the Portuguese version of the Generalized Anxiety Disorder (GAD-7) scale. Health Qual Life Outcomes. 13: 50. 2015. **KQ2E5**
- 174. Spangenberg, L, Glaesmer, H, et al. Psychometric properties of the German version of the suicide cognitions scale in two clinical samples. Psychiatry Res. 274: 254-262. 2019. **KQ2E7**
- 175. Staples, LG, Dear, BF, et al.
 Psychometric properties and clinical

- utility of brief measures of depression, anxiety, and general distress: The PHQ-2, GAD-2, and K-6. Gen Hosp Psychiatry. 56: 13-18. 2019. **KQ2E7**
- 176. Sugishita, K, Sugishita, M, et al. A
 Validity and Reliability Study of the
 Japanese Version of the Geriatric
 Depression Scale 15 (GDS-15-J). Clin
 Gerontol. 40(4): 233-240. 2017. **KO2E2**
- 177. Swalm, D, Brooks, J, et al. Using the Edinburgh postnatal depression scale to screen for perinatal anxiety. Arch Womens Ment Health. 13(6): 515-22. 2010. **KQ2E4**
- 178. Tandon, SD, Cluxton-Keller, F, et al. A comparison of three screening tools to identify perinatal depression among low-income African American women. J Affect Disord. 136(1-2): 155-162. 2012. **KQ2E3**
- 179. Teng, HW, Hsu, CS, et al. Screening postpartum depression with the Taiwanese version of the Edinburgh Postnatal Depression scale. Compr Psychiatry. 46(4): 261-265. 2005. **KO2E3**
- 180. Thombs, BD, Rice, DB. Sample sizes and precision of estimates of sensitivity and specificity from primary studies on the diagnostic accuracy of depression screening tools: a survey of recently published studies. Int J Methods Psychiatr Res. 25(2): 145-52. 2016. **KO2E1**
- 181. Thompson, EA, Eggert, LL. Using the suicide risk screen to identify suicidal adolescents among potential high school dropouts. J Am Acad Child Adolesc Psychiatry. 38: 1506-1514. 1999.
 KQ2E7
- 182. Tomasula, Jessica, L. Identifying the missing piece of suicide prevention: Formative risk assessment. Dissertation Abstracts International: Section B: The Sciences and Engineering. 76(2-B(E)): No Pagination Specified. 2015. KQ2E4

- 183. Toreki, A, Ando, B, et al. The Edinburgh Postnatal Depression Scale: translation and antepartum validation for a Hungarian sample. Midwifery. 29(4): 308-315. 2013. **KO2E3**
- 184. Toreki, A, Ando, B, et al. Validation of the Edinburgh Postnatal Depression Scale as a screening tool for postpartum depression in a clinical sample in Hungary. Midwifery. 30(8): 911-918. 2014. KQ2E3
- 185. Trent, LindsayR. Diagnostic accuracy of self-report instruments in a non-clinical sample: A Receiver and Operating Characteristics (roc) analysis.

 Dissertation Abstracts International: Section B: The Sciences and Engineering. 76(2-B(E)): No Pagination Specified. 2015. **KQ2E9a**
- 186. Ukatu, N, Clare, CA, et al. Postpartum Depression Screening Tools: A Review. Psychosomatics. 59(3): 211-219. 2018. **KQ2E10a**
- 187. van Ballegooijen, W, Riper, H, et al. Validation of online psychometric instruments for common mental health disorders: a systematic review. BMC Psychiatry. 16: 45. 2016. **KQ2E5**
- 188. van der Weele GM, de Waal MW, van den Hout WB, de Craen AJ, et al.

 Effects of a stepped-care intervention programme among older subjects who screened positive for depressive symptoms in general practice: the PROMODE randomised controlled trial.

 Age Ageing. 41(4): 482-488. 2012.

 KQ2E3
- 189. van der Weele GM, de Waal MW, van den Hout WB, van der Mast RC, et al. Yield and costs of direct and stepped screening for depressive symptoms in subjects aged 75 years and over in general practice. Int J Geriatr Psychiatry. 26: 229-238. 2011. **KQ2E3**
- 190. van der Zee-van den Berg, AI, Boere-Boonekamp, MM, et al. The Edinburgh Postpartum Depression Scale: Stable

- structure but subscale of limited value to detect anxiety. PLoS ONE [Electronic Resource]. 14(9): e0221894. 2019. **KO2E5**
- 191. van Spijker, BA, Batterham, PJ, et al. The suicidal ideation attributes scale (SIDAS): Community-based validation study of a new scale for the measurement of suicidal ideation. Suicide Life Threat Behav. 44(4): 408-19. 2014. **KQ2E4**
- 192. von Glischinski, M, Teismann, T, et al. Depressive Symptom Inventory Suicidality Subscale: Optimal Cut Points for Clinical and Non-Clinical Samples. Clin Psychol Psychother. 23(6): 543-549. 2016. **KQ2E4**
- 193. Vuorilehto, M, Valtonen, HM, et al. Method of assessment determines prevalence of suicidal ideation among patients with depression. European Psychiatry: the Journal of the Association of European Psychiatrists. 29(6): 338-44. 2014. **KO2E1**
- 194. Walker, LO, Gao, J, et al. Postpartum Psychosocial and Behavioral Health: A Systematic Review of Self-Administered Scales Validated for Postpartum Women in the United States. Womens Health Issues. 25(5): 586-600. 2015. **KQ2E10a**
- 195. Watson, LC, Pignone, MP. Screening accuracy for late-life depression in primary care: a systematic review. J Fam Pract. 52(12): 956-64. 2003. **KQ2E10a**
- 196. Whooley, MA. Screening for Depression--A Tale of Two Questions.JAMA Intern Med. 176(4): 436-8. 2016.KQ2E3
- 197. Wild, B, Eckl, A, et al. Assessing generalized anxiety disorder in elderly people using the GAD-7 and GAD-2 scales: results of a validation study. American Journal of Geriatric Psychiatry. 22(10): 1029-38. 2014. **KQ2E15**

- 198. Willi, J, Ehlert, U. Assessment of perimenopausal depression: A review. J Affect Disord. 249: 216-222. 2019. KO2E5
- 199. Williams, Nerys. Questionnaire review: PHQ-9. Occup Med (Chic Ill). 64(2): 139-140. 2014. **KQ2E3**
- 200. Williams, Nerys. The GAD-7 Questionnaire. Occup Med (Chic III). 64(3): 224. 2014. **KQ2E3**
- 201. Willis, BH, Hyde, CJ. What is the test's accuracy in my practice population?
 Tailored meta-analysis provides a plausible estimate. J Clin Epidemiol.
 68(8): 847-54. 2015. KQ2E1
- 202. Wilson, R, Agius, M. Is there good evidence that the two Questions in PHQ-2 are useful questions to use in order to screen for depression? Psychiatr Danub. 29(Suppl 3): 232-235. 2017. KQ2E3
- 203. Wongpakaran, N, Wongpakaran, T, et al. Core Symptom Index (CSI): testing for bifactor model and differential item functioning. Int Psychogeriatr. 31(12): 1769-1779. 2019. KQ2E2a
- 204. Wu, CY, Lee, JI, et al. Predictive validity of a five-item symptom checklist to screen psychiatric morbidity and suicide ideation in general

- population and psychiatric settings. Journal of the Formosan Medical Association. 115(6): 395-403. 2016. **KO2E4**
- 205. Wunner, C, Stemmler, M, et al.
 Screening for depression in old age: A
 comparison of the geriatric depression
 scale and the depression in old age
 scale. Z Gerontol Geriatr. 05: 05. 2021.
 dx.doi.org/10.1007/s00391-021-01949w KO2E7a
- 206. Yamashita, H, Yoshida, K, et al. Postnatal depression in Japanese women. Detecting the early onset of postnatal depression by closely monitoring the postpartum mood. J Affect Disord. 58(2): 145-154. 2000. KO2E3
- 207. Yochim, BP, Mueller, AE, et al. Psychometric Properties of the Geriatric Anxiety Scale: Comparison to the Beck Anxiety Inventory and Geriatric Anxiety Inventory. Clin Gerontol. 34(21-33). 2011. KO2E4
- 208. Yoon, S, Park, K, et al. The ultra brief checklist for suicidality. J Affect Disord. 276(): 279-286. 2020. dx.doi.org/10.1016/j.jad.2020.07.037 KQ2E7a

KQs 4-5 Excluded Studies

- 1. Ahern, E, Kinsella, S, et al. Clinical efficacy and economic evaluation of online cognitive behavioral therapy for major depressive disorder: a systematic review and meta-analysis. Expert Rev Pharmacoecon Outcomes Res. 18(1): 25-41. 2018. **KQ4E10a**, **KQ5E10a**
- 2. Ahmadi, R, Ahmadizadeh, R, et al. Transdiagnostic versus construct-specific cognitive behavioural therapy for emotional disorders in patients with high anxiety sensitivity: a double-blind randomised clinical trial. Behaviour change. 2021. https://dx.doi.org/10.1017/bec.2021.6

mups://dx.doi.org/10.101//bec.20

KQ4E2a, KQ5E2a

- 3. Akarsu, NE, Prince, MJ, et al.
 Depression in carers of people with
 dementia from a minority ethnic
 background: Systematic review and
 meta-analysis of randomised controlled
 trials of psychosocial interventions. Int J
 Geriatr Psychiatry. 34(6): 790-806.
 2019. **KQ4E7, KQ5E7**
- 5. Allain, N, Leven, C, et al. Manic switches induced by antidepressants: an umbrella review comparing randomized controlled trials and observational studies. Acta Psychiatr Scand. 135(2): 106-116. 2017. PMID: 27878807. dx.doi.org/10.1111/acps.12672 KQ4E7, KQ5E7
- 6. Allard, R, Marshall, M, et al. Intensive follow-up does not decrease the risk of repeat suicide attempts. Suicide Life

- Threat Behav. 22(3): 303-314. 1992. PMID: 1440744. **KQ4E2b, KQ5E2b**
- 7. Allen, AR, Newby, JM, et al. Internet cognitive-behavioural treatment for panic disorder: randomised controlled trial and evidence of effectiveness in primary care. B J Psych Open. 2(2): 154-162. 2016. PMID: 27703768.

KQ4E11, KQ5E11

- 8. Allgulander, C, Mangano, R, et al. Efficacy of Venlafaxine ER in patients with social anxiety disorder: a double-blind, placebo-controlled, parallel-group comparison with paroxetine. Hum Psychopharmacol. 19(6): 387-96. 2004. **KO4E7b, KO5E7b**
- Allgulander, C, Dahl, AA, et al.
 Efficacy of sertraline in a 12-week trial
 for generalized anxiety disorder. Am J
 Psychiatry. 161(9): 1642-9. 2004.
 PMID: 15337655.
 https://dx.doi.org/10.1176/appi.ajp.161.
 9.1642 KQ4E7b, KQ5E7b
- Allgulander, C, Hackett, D, et al. Venlafaxine extended release (ER) in the treatment of generalised anxiety disorder: twenty-four-week placebocontrolled dose-ranging study. Br J Psychiatry. 179: 15-22. 2001. PMID: 11435263. https://dx.doi.org/10.1192/bjp.179.1.15

KO4E7b, KO5E7b

- Almeida, OP, Pirkis, J, et al. A randomized trial to reduce the prevalence of depression and self-harm behavior in older primary care patients.
 Ann Fam Med. 10(4): 347-356. 2012.

 PMID: 22778123. KQ4E8, KQ5E8
- 12. Alves, Stephanie, Martins, Alexandra, et al. Preventing and treating women's postpartum depression: A qualitative systematic review on partner-inclusive

- interventions. J Child Fam Stud. 27(1): 1-25. 2018. **KQ4E10a, KQ5E5**
- Amiri, NP, Ahmadi, A, et al. The Effect of Dialectic Behavioral Counseling on Depression, Anxiety, and Postpartum Hematocrit Level. Revista Brasileira de Ginecologia e Obstetricia. 43(4): 275-282. 2021. dx.doi.org/10.1055/s-0041-1728780 KQ4E2a, KQ5E2a
- 14. Ammerman, RT, Altaye, M, et al. Depression improvement and parenting in low-income mothers in home visiting. Arch Womens Ment Health. 18(3): 555-63. 2015. PMID: 25369906. **KQ4E3a**, KO5E3a
- Ammerman, RT, Peugh, JL, et al. Child 15. maltreatment history and response to CBT treatment in depressed mothers participating in home visiting. J Interpers Violence. 31(5): 774-91. 2016. PMID: 25395221. KQ4E3a, KQ5E3a
- Ammerman, RT, Putnam, FW, et al. A 16. clinical trial of in-home CBT for depressed mothers in home visitation. Behav Ther. 44(3): 359-372. 2013. PMID: 23768664. KQ4E3a, KQ5E3a
- 17. Ammerman, RT, Putnam, FW, et al. Treatment of depressed mothers in home visiting: impact on psychological distress and social functioning. Child Abuse Negl. 37(8): 544-554. 2013. PMID: 23623623. KO4E3a, KO5E3a
- Andersch, S, Rosenberg, NK, et al. Efficacy and safety of alprazolam, imipramine and placebo in treating panic disorder. A Scandinavian multicenter study. Acta Psychiatr Scand Suppl. 365: 18-27. 1991. KQ4E7b, KO5E7b
- 19. Andersen, JT, Andersen, NL, et al. Exposure to selective serotonin reuptake inhibitors in early pregnancy and the risk of miscarriage. Obstet Gynecol. 124(4): 655-661. 2014. PMID: 25198261. **KQ4E3, KQ5E3a**
- 20. Andersen, P, Toner, P, et al. Effectiveness of Transdiagnostic

- Cognitive Behaviour Therapy for Anxiety and Depression in Adults: A Systematic Review and Meta-analysis. Behav Cogn Psychother. 44(6): 673-690, 2016. KQ4E10a, KQ5E10a
- 21. Anderson, KN, Lind, JN, et al. Maternal Use of Specific Antidepressant Medications During Early Pregnancy and the Risk of Selected Birth Defects. JAMA Psychiatry. 77(12): 1246-1255. 2020. PMID: 32777011. https://dx.doi.org/10.1001/jamapsychiatr y.2020.2453 **KQ4E3, KQ5E3a**
- 22. Andersson, G, Rozental, A, et al. Longterm effects of internet-supported cognitive behaviour therapy. Expert Rev Neurother. 18(1): 21-28. 2018. **KQ4E10a, KQ5E5**
- Andersson, G, Carlbring, P, et al. 23. Internet Interventions for Adults with Anxiety and Mood Disorders: A Narrative Umbrella Review of Recent Meta-Analyses. Canadian Journal of Psychiatry - Revue Canadienne de Psychiatrie. 64(7): 465-470. 2019. PMID: 31096757. dx.doi.org/10.1177/0706743719839381

KQ4E10a, KQ5E5

24. Andersson, G, Carlbring, P, et al. Response and Remission Rates in Internet-Based Cognitive Behavior Therapy: An Individual Patient Data Meta-Analysis. Frontiers in psychiatry Frontiers Research Foundation. 10: 749. 2019. PMID: 31708813. dx.doi.org/10.3389/fpsyt.2019.00749 KQ4E10a, KQ5E10a

Anding, J, Rohrle, B, et al. Early 25. Detection of Postpartum Depressive Symptoms in Mothers and Fathers and Its Relation to Midwives' Evaluation and Service Provision: A Community-Based Study. Frontiers in Pediatrics. 3:

> 62. 2015. PMID: 26217649. dx.doi.org/10.3389/fped.2015.00062

KQ4E8, KQ5E8

- 26. Andrade, C. Antidepressant Exposure During Pregnancy and Risk of Autism in the Offspring, 1: Meta-Review of Meta-Analyses. J Clin Psychiatry. 78(8): e1047-e1051. 2017. PMID: 28994903. dx.doi.org/10.4088/JCP.17f11903

 KQ4E5, KQ5E10a
- 27. Andreasson, K, Krogh, J, et al.
 Effectiveness of Dialectical Behavior
 Therapy Versus Collaborative
 Assessment and Management of
 Suicidality Treatment for Reduction of
 Self-Harm in Adults with Borderline
 Personality Traits and Disorder-a
 Randomized Observer-Blinded Clinical
 Trial. Depress Anxiety. 33(6): 520-30.
 2016. KQ4E4a, KQ5E4a
- 28. Andreoli, A, Burnand, Y, et al.
 Disappointed Love and Suicide: A
 Randomized Controlled Trial of
 "Abandonment Psychotherapy" Among
 Borderline Patients. J Pers Disord.
 30(2): 271-87. 2016. **KQ4E2b**, **KO5E2b**
- 29. Andrews, G, Basu, A, et al. Computer therapy for the anxiety and depression disorders is effective, acceptable and practical health care: An updated meta-analysis. J Anxiety Disord. 55: 70-78. 2018. PMID: 29422409. https://dx.doi.org/10.1016/j.janxdis.2018.01.001 KQ4E8, KQ5E8
- 30. Andrisano, C, Chiesa, A, et al. Newer antidepressants and panic disorder: a meta-analysis. Int Clin Psychopharmacol. 28(1): 33-45. 2013. PMID: 23111544. https://dx.doi.org/10.1097/YIC.0b013e3 2835a5d2e KQ4E10a, KQ5E10a
- 31. Apolinario-Hagen, J. Internet-Delivered Psychological Treatment Options for Panic Disorder: A Review on Their Efficacy and Acceptability. Psychiatry Investig. 16(1): 37-49. 2019. PMID: 30122031. dx.doi.org/10.30773/pi.2018.06.26 KQ4E10a, KQ5E5

- 32. Apostolo, J, Queiros, P, et al. The effectiveness of nonpharmacological interventions in older adults with depressive disorders: a systematic review. JBI Database of Systematic Reviews and Implementation Reports. 13(6): 220-78. 2015. **KQ4E10a**, **KQ5E10a**
- 33. Apostolo, J, Bobrowicz-Campos, E, et al. The effectiveness of non-pharmacological interventions in older adults with depressive disorders: A systematic review. Int J Nurs Stud. 58: 59-70. 2016. PMID: 27087298. dx.doi.org/10.1016/j.ijnurstu.2016.02.00 6 KQ4E10a, KQ5E10a
- 34. Appleby, L, Warner, R, et al. A controlled study of fluoxetine and cognitive-behavioural counselling in the treatment of postnatal depression. BMJ. 314(7085): 932-936. 1997. PMID: 9099116. **KQ4E3a, KQ5E3a**
- 35. Araujo, JSA, Delgado, IF, et al.
 Antenatal exposure to antidepressant drugs and the risk of neurodevelopmental and psychiatric disorders: a systematic review. Cad Saude Publica. 36(2): e00026619. 2020. PMID: 32022173. dx.doi.org/10.1590/0102-311X00026619 KQ4E5, KQ5E10a
- Arensman, E, McAuliffe, C, et al. Findings of the POPMACT study. Psychol Med. 34(6): 1143-1144. 2004. PMID: 15554583. KQ4E2b, KQ5E2b
- 37. Asnis, GM, Hameedi, FA, et al. Fluvoxamine in the treatment of panic disorder: a multi-center, double-blind, placebo-controlled study in outpatients. Psychiatry Res. 103(1): 1-14. 2001. **KQ4E7b, KQ5E7b**
- 38. Asnis, GregoryM, Henderson,
 MargaretA. Levomilnacipran for the
 treatment of major depressive disorder:
 A review. Neuropsychiatric Disease and
 Treatment 11. 2015. **KQ4E10a**, **KQ5E10a**

- 39. Bai, Z, Luo, S, et al. Acceptance and Commitment Therapy (ACT) to reduce depression: A systematic review and meta-analysis. J Affect Disord. 260: 728-737. 2020. **KQ4E10a, KQ5E5**
- 40. Bala, A, Nguyen, HMT, et al. Post-SSRI Sexual Dysfunction: A Literature Review. Sexual Medicine Reviews. 6(1): 29-34. 2018. **KQ4E1, KQ5E10a**
- 42. Baldwin, D, Woods, R, et al. Efficacy of drug treatments for generalised anxiety disorder: systematic review and meta-analysis. BMJ. 342: d1199. 2011. PMID: 21398351. dx.doi.org/10.1136/bmj.d1199 KO4E10a, KO5E10a
- 43. Baldwin, DS, Asakura, S, et al. Efficacy of escitalopram in the treatment of social anxiety disorder: A meta-analysis versus placebo. Eur Neuropsychopharmacol. 26(6): 1062-9. 2016. PMID: 26971233. dx.doi.org/10.1016/j.euroneuro.2016.02. 013 **KQ4E10a, KQ5E5**
- 44. Baldwin, DS, Florea, I, et al. A metaanalysis of the efficacy of vortioxetine in patients with major depressive disorder (MDD) and high levels of anxiety symptoms. J Affect Disord. 206: 140-150. 2016. PMID: 27474960. dx.doi.org/10.1016/j.jad.2016.07.015 KQ4E10a, KQ5E10a
- 45. Ban, L, Gibson, J, et al. Maternal depression, antidepressant prescriptions, and congenital anomaly risk in offspring: a population-based cohort study. BJOG. 121(12): 1471-1481. 2014. PMID: 24612301. **KQ4E3**, **KQ5E3a**

- 46. Bandelow, B, Reitt, M, et al. Efficacy of treatments for anxiety disorders: a meta-analysis. Int Clin Psychopharmacol. 30(4): 183-92. 2015. **KQ4E10a**, **KO5E5**
- 47. Bandelow, B, Sagebiel, A, et al.
 Enduring effects of psychological
 treatments for anxiety disorders: metaanalysis of follow-up studies. Br J
 Psychiatry. 212(6): 333-338. 2018.
 PMID: 29706139.
 dx.doi.org/10.1192/bjp.2018.49
 KQ4E5, KQ5E5
- 48. Bannan, Noreen. Group-based problemsolving therapy in self-poisoning females: A pilot study. Couns Psychother Res. 10(3): 201-213. 2010. PMID: None. **KQ4E2b, KQ5E2b**
- 49. Barbato, A, D'Avanzo, B, et al. Couple therapy for depression. Cochrane Database of Systematic Reviews. 6(): CD004188. 2018. PMID: 29882960. dx.doi.org/10.1002/14651858.CD00418 8.pub3 KQ4E10a, KQ5E10a
- 50. Barkowski, S, Schwartze, D, et al. Efficacy of group psychotherapy for anxiety disorders: A systematic review and meta-analysis. Psychotherapy Research. 1-18. 2020. **KQ4E10a**, **KO5E5**
- 51. Barkowski, S, Schwartze, D, et al. Efficacy of group psychotherapy for social anxiety disorder: A meta-analysis of randomized-controlled trials. J Anxiety Disord. 39: 44-64. 2016. PMID: 26953823. https://dx.doi.org/10.1016/j.janxdis.2016.02.005 KQ4E10a, KQ5E10a
- 52. Barlow, DH, Farchione, TJ, et al. The Unified Protocol for Transdiagnostic Treatment of Emotional Disorders Compared With Diagnosis-Specific Protocols for Anxiety Disorders: A Randomized Clinical Trial. JAMA Psychiatry. 74(9): 875-884. 2017. PMID: 28768327.

- doi.org/10.1001/jamapsychiatry.2017.21 64 **KQ4E7b, KQ5E7b**
- 53. Barnes, AJ. Attachment-based family therapy reduces suicidal ideation in adolescents. Evid Based Ment Health. 14(1): 8-8. 2011. **KQ4E7a**, **KQ5E7a**
- 54. Barth, J, Munder, T, et al. Comparative Efficacy of Seven Psychotherapeutic Interventions for Patients with Depression: A Network Meta-Analysis. Focus (Madison). 14(2): 229-243. 2016. **KQ4E10a, KQ5E5**
- 55. Barth, M, Kriston, L, et al. Efficacy of selective serotonin reuptake inhibitors and adverse events: meta-regression and mediation analysis of placebo-controlled trials. Br J Psychiatry. 208(2): 114-9. 2016. PMID: 26834168. dx.doi.org/10.1192/bjp.bp.114.150136 KO4E10a, KO5E10a
- 56. Basu, A, Andrews, G, et al. Computer therapy for the anxiety and depression disorders is effective, acceptable and practical healthcare: an updated meta-analysis. Aust N Z J Psychiatry. 51(1): 117. 2017. https://dx.doi.org/10.1177/00048674177 02054 KQ4E14, KQ5E14
- Bateman, A, Fonagy, P. Effectiveness of partial hospitalization in the treatment of borderline personality disorder: a randomized controlled trial. Am J Psychiatry. 156(10): 1563-1569. 1999.
 PMID: 10518167. KQ4E11, KQ5E11
- 58. Bateman, A, Fonagy, P. Treatment of borderline personality disorder with psychoanalytically oriented partial hospitalization: an 18-month follow-up. Am J Psychiatry. 158(1): 36-42. 2001. PMID: 11136631. KQ4E11, KQ5E11
- 59. Batterham, PJ, van Spijker, BAJ, et al. Consistency of trajectories of suicidal ideation and depression symptoms: Evidence from a randomized controlled trial. Depress Anxiety. 36(4): 321-329. 2019. **KQ4E11, KQ5E11**

- 60. Batterham, PJ, Calear, AL, et al. A Brief Intervention to Increase Uptake and Adherence of an Internet-Based Program for Depression and Anxiety (Enhancing Engagement With Psychosocial Interventions):
 Randomized Controlled Trial. J Med Internet Res. 23(7): e23029. 2021. dx.doi.org/10.2196/23029 KQ4E8, KO5E8
- 61. Batterham, PJ, Calear, AL, et al. FitMindKit: Randomised controlled trial of an automatically tailored online program for mood, anxiety, substance use and suicidality. Internet Interv. 12: 91-99. 2018. https://dx.doi.org/10.1016/j.invent.2017. 08.002 KQ4E11, KQ5E11
- 62. Baumgartner, K, Doering, M, et al. Vilazodone poisoning: a systematic review. Clinical Toxicology: The Official Journal of the American Academy of Clinical Toxicology & European Association of Poisons Centres & Clinical Toxicologists. 58(5): 360-367. 2020. **KQ4E5, KQ5E10a**
- 63. Bautista, ChandraL, Ralston, AlluraL, et al. Peer coach support in internet-based cognitive behavioral therapy for college students with social anxiety disorder: Efficacy and acceptability. Cogent Psychology. 9(1). 2022. dx.doi.org/10.1080/23311908.2022.204 0160 KQ4E7b, KQ5E7b
- 64. Beautrais, AL, Gibb, SJ, et al. Postcard intervention for repeat self-harm: randomised controlled trial. Br J Psychiatry. 197(1): 55-60. 2010. PMID: 20592434. **KQ4E2b, KQ5E2b**
- 65. Behenck, ADS, Wesner, AC, et al. Anxiety Sensitivity and Panic Disorder: Evaluation of the Impact of Cognitive-Behavioral Group Therapy. Issues Ment Health Nurs. 42(2): 112-118. 2021. dx.doi.org/10.1080/01612840.2020.178 0527 KQ4E2a, KQ5E2a

- 66. Beijers, C, Verbeek, T, et al. Cognitive behavioral therapy for treatment of antenatal anxiety and depressive symptoms: a randomized controlled trial. Arch Womens Ment Health. 18(2): 373. 2015. https://dx.doi.org/10.1007/s00737-014-0488-6 KQ4E14, KQ5E14
- 67. Bellantuono, Cesario, Vargas, Marianna, et al. The safety of serotonin-noradrenaline reuptake inhibitors (SNRIs) in pregnancy and breastfeeding: A comprehensive review. Human Psychopharmacology: Clinical and Experimental. 30(3): 143-151. 2015. **KQ4E5, KQ5E10a**
- 68. Belliveau, C, Nagy, C, et al. Effects of Mindfulness-Based Cognitive Therapy on Peripheral Markers of Stress and Inflammation in Older-Adults With Depression and Anxiety: A Parallel Analysis of a Randomized Controlled Trial. Frontiers in psychiatry Frontiers Research Foundation. 12: 804269. 2021. PMID: 35002817. dx.doi.org/10.3389/fpsyt.2021.804269 KQ4E5, KQ5E5
- 69. Bennett, CharlesB, Ruggero, CamiloJ, et al. eHealth to redress psychotherapy access barriers both new and old: A review of reviews and meta-analyses. J Psychother Integr. 30(2): 188-207. 2020. **KQ4E11, KQ5E11**
- Bennewith, O, Stocks, N, et al. General practice based intervention to prevent repeat episodes of deliberate self harm: cluster randomised controlled trial.
 BMJ. 324(7348): 1254-1257. 2002.
 PMID: 12028981. KQ4E8, KQ5E8
- 71. Benraad, CE, Kamerman-Celie, F, et al. Geriatric characteristics in randomised controlled trials on antidepressant drugs for older adults: a systematic review. Int J Geriatr Psychiatry. 31(9): 990-1003. 2016. **KQ4E10a**, **KQ5E10a**
- 72. Bereza, BG, Machado, M, et al. Evidence-based review of clinical

- outcomes of guideline-recommended pharmacotherapies for generalized anxiety disorder. Can J Psychiatry. 57(8): 470-8. 2012. PMID: 22854029. https://dx.doi.org/10.1177/07067437120 5700805 **KQ4E10a**, **KQ5E10a**
- 73. Berger, T, Urech, A, et al. Effects of a transdiagnostic unguided Internet intervention ('velibra') for anxiety disorders in primary care: results of a randomized controlled trial. Psychol Med. 47(1): 67-80. 2017. **KQ4E7b**, **KQ5E7b**
- 74. Bergstrom, Jan. Internet-based treatment for depression and panic disorder: From development to deployment.

 Dissertation Abstracts International: Section B: The Sciences and Engineering. 83(2-B): No Pagination Specified. 2022. **KQ4E7b**, **KQ5E7b**
- 75. Berryhill, MB, Halli-Tierney, A, et al. Videoconferencing psychological therapy and anxiety: a systematic review. Fam Pract. 36(1): 53-63. 2019. PMID: 30188992. dx.doi.org/10.1093/fampra/cmy072 KO4E8, KO5E8
- 76. Betz, ME, Knoepke, CE, et al. An Interactive Web-Based Lethal Means Safety Decision Aid for Suicidal Adults (Lock to Live): Pilot Randomized Controlled Trial. J Med Internet Res. 22(1): e16253. 2020. **KQ4E2b**, **KO5E2b**
- 77. Beyazyüz, M, Albayrak, Y, et al. Relationship between SSRIs and Metabolic Syndrome Abnormalities in Patients with Generalized Anxiety Disorder: A Prospective Study. Psychiatry Investig. 10(2): 148-54. 2013. PMID: 23798963. https://dx.doi.org/10.4306/pi.2013.10.2. 148 KQ4E3, KQ5E5
- 78. Beyer, C, Cappetta, K, et al. Metaanalysis: Risk of hyperhidrosis with second-generation antidepressants.

- Depress Anxiety. 34(12): 1134-1146. 2017. **KQ4E5, KQ5E10a**
- 79. Biffi, A, Cantarutti, A, et al. Use of antidepressants during pregnancy and neonatal outcomes: An umbrella review of meta-analyses of observational studies. J Psychiatr Res. 124: 99-108. 2020. **KQ4E5, KQ5E10a**
- 80. Bighelli, I, Borghesani, A, et al. Is the efficacy of antidepressants in panic disorder mediated by adverse events? A mediational analysis. PLoS ONE [Electronic Resource]. 12(6): e0178617. 2017. PMID: 28575031. dx.doi.org/10.1371/journal.pone.017861 7 KQ4E10a, KQ5E5
- 81. Blanck, P, Perleth, S, et al. Effects of mindfulness exercises as stand-alone intervention on symptoms of anxiety and depression: Systematic review and meta-analysis. Behav Res Ther. 102: 25-35. 2018. **KQ4E10a**, **KQ5E10a**
- 82. Blomhoff, S, Haug, TT, et al. Randomised controlled general practice trial of sertraline, exposure therapy and combined treatment in generalised social phobia. Br J Psychiatry. 179: 23-30. 2001.

https://dx.doi.org/10.1192/bjp.179.1.23 **KO4E11, KO5E11**

- 83. Boettcher, Johanna, Magnusson, Kristoffer, et al. Adding a smartphone app to internet-based self-help for social anxiety: A randomized controlled trial. Comput Human Behav. 87: 98-108. 2018. **KQ4E2, KQ5E2**
- 84. Boffa, JosephW, III. Development of a novel intervention for intrusive suicidal thoughts informed by cognitive behavioral models of anxiety.

 Dissertation Abstracts International: Section B: The Sciences and Engineering. 82(4-B): No Pagination Specified. 2021. **KQ4E7b**, **KQ5E7b**
- 85. Bose, A, Korotzer, A, et al. Randomized placebo-controlled trial of escitalopram and venlafaxine XR in the treatment of

- generalized anxiety disorder. Depress Anxiety. 25(10): 854-61. 2008. **KQ4E7b, KQ5E7b**
- 86. Boumparis, N, Karyotaki, E, et al. The effect of psychotherapeutic interventions on positive and negative affect in depression: A systematic review and meta-analysis. J Affect Disord. 202: 153-62. 2016. **KO4E10a, KO5E5**
- 87. Bradwejn, J, Ahokas, A, et al.
 Venlafaxine extended-release capsules
 in panic disorder: flexible-dose, doubleblind, placebo-controlled study. Br J
 Psychiatry. 187: 352-9. 2005. PMID:
 16199795.
 https://dx.doi.org/10.1192/bjp.187.4.352
 KQ4E7b, KQ5E7b
- 88. Brenes, GA, Danhauer, SC, et al.
 Telephone-Delivered Cognitive
 Behavioral Therapy and TelephoneDelivered Nondirective Supportive
 Therapy for Rural Older Adults With
 Generalized Anxiety Disorder: A
 Randomized Clinical Trial. JAMA
 Psychiatry. 72(10): 1012-20. 2015.
 PMID: 26244854.
 dx.doi.org/10.1001/jamapsychiatry.2015
 .1154 KQ4E7b, KQ5E7b
- 89. Broglia, E, Millings, A, et al.
 Counseling With Guided Use of a
 Mobile Well-Being App for Students
 Experiencing Anxiety or Depression:
 Clinical Outcomes of a Feasibility Trial
 Embedded in a Student Counseling
 Service. JMIR MHealth and UHealth.
 7(8): e14318. 2019. KQ4E4a, KQ5E4a
- 90. Broocks, A, Bandelow, B, et al. Comparison of aerobic exercise, clomipramine, and placebo in the treatment of panic disorder. Am J Psychiatry. 155(5): 603-9. 1998. PMID: 9585709. https://dx.doi.org/10.1176/ajp.155.5.603 KQ4E7b, KQ5E7b
- 91. Brown, GK, Ten, HaveT, et al. Cognitive therapy for the prevention of suicide attempts: a randomized

- controlled trial. JAMA. 294(5): 563-570. 2005. PMID: 16077050. **KQ4E2b**, **KO5E2b**
- 92. Brown, L, Ospina, JP, et al. The Effects of Positive Psychological Interventions on Medical Patients' Anxiety: A Meta-analysis. Psychosom Med. 81(7): 595-602. 2019. **KQ4E10a, KQ5E5**
- 93. Brunnauer, Alexander, Laux, Cerd. Driving under the influence of antidepressants: A systematic review and update of the evidence of experimental and controlled clinical studies. Pharmacopsychiatry. 50(5): 173-181. 2017. **KQ4E5, KQ5E5**
- 94. Bruno, Antonio, Morabito, Paolo, et al. The role of levomilnacipran in the management of major depressive disorder: A comprehensive review. Curr Neuropharmacol. 14(2): 191-199. 2016. https://dx.doi.org/http://dx.doi.org/10.2174/1570159X14666151117122458
- 95. Bryan, CJ, Mintz, J, et al. Effect of crisis response planning vs. contracts for safety on suicide risk in U.S. Army Soldiers: A randomized clinical trial. J Affect Disord. 212: 64-72. 2017. **KQ4E2b, KQ5E2b**

KQ4E10a, KQ5E10a

- 96. Bryan, CJ, Peterson, AL, et al.
 Differential Effects of Brief CBT Versus
 Treatment as Usual on Posttreatment
 Suicide Attempts Among Groups of
 Suicidal Patients. Psychiatr Serv. 69(6):
 703-709. 2018. **KQ4E2b, KQ5E2b**
- 97. Bryan, CJ, Wood, DS, et al.
 Mechanisms of Action Contributing to
 Reductions in Suicide Attempts
 Following Brief Cognitive Behavioral
 Therapy for Military Personnel: A Test
 of the Interpersonal-Psychological
 Theory of Suicide. Archives of Suicide
 Research. 22(2): 241-253. 2018.
 KQ4E2b, KQ5E2b
- 98. Burnand, Yvonne, Andreoli, Antonio, et al. "Abandonment psychotherapy" for suicidal patients with borderline

- personality disorder: Long-term outcome. Psychother Psychosom. 86(5): 311-313. 2017. **KQ4E2b, KQ5E2b**
- Cameron, DH, Rapoport, MJ.
 Antidepressants and Driving in Older
 Adults: A Systematic Review. Canadian
 Journal on Aging. 35(Suppl 1): 7-14.
 2016. PMID: 27091414.
 dx.doi.org/10.1017/S071498081600006
 4 KQ4E11, KQ5E11
- 100. Canfield, ShannonM. Improving perinatal mental health: A pilot study of the online mothers and babies course with couples. Dissertation Abstracts International: Section B: The Sciences and Engineering. 83(8-B): No Pagination Specified. 2022. **KQ4E7b**, **KQ5E7b**
- 101. Canuso, C, Singh, J, et al. Persevere: a study of esketamine for the reduction of the symptoms of major depressive disorder, including suicidal ideation, in subjects assessed to be at imminent risk for suicide. Biol Psychiatry. 81(10): S31. 2017. **KQ4E14, KQ5E14**
- 102. Canuso, C, Fu, Dj, et al. Esketamine nasal spray for rapid reduction of depressive symptoms in adult patients with major depressive disorder at imminent risk for suicide: results from the phase 3 program.

 Neuropsychopharmacology. 44: 454-455. 2019.

 https://dx.doi.org/10.1038/s41386-019-0547-9 KQ4E14, KQ5E14
- 103. Canuso, C, Singh, Jb, et al. Efficacy and safety of intranasal esketamine for the rapid reduction of symptoms of major depressive disorder, including suicidal ideation, in patients assessed to be at imminent risk for suicide: a proof-ofconcept study.

 Neuropsychopharmacology. 41: S370-s371. 2016.

 https://dx.doi.org/10.1038/npp.2016.241

 KQ4E14, KQ5E14

- 104. Canuso, CM, Singh, JB, et al. Efficacy and Safety of Intranasal Esketamine for the Rapid Reduction of Symptoms of Depression and Suicidality in Patients at Imminent Risk for Suicide: Results of a Double-Blind, Randomized, Placebo-Controlled Study. Am J Psychiatry. 175(7): 620-630. 2018. PMID: 29656663. dx.doi.org/10.1176/appi.ajp.2018.17060 720 KQ4E2b, KQ5E2b
- 105. Cao, B, Zhu, J, et al. Pharmacological interventions targeting anhedonia in patients with major depressive disorder: A systematic review. Prog Neuropsychopharmacol Biol Psychiatry. 92: 109-117. 2019. KQ4E10a, KQ5E10a
- 106. Cappetta, K, Beyer, C, et al. Metaanalysis: Risk of dry mouth with second generation antidepressants. Prog Neuropsychopharmacol Biol Psychiatry. 84(Pt A): 282-293. 2018. KQ4E10a, KO5E10a
- 107. Carbone, GA, Zarfati, A, et al. Online psychological counselling during lockdown reduces anxiety symptoms and negative affect: Insights from Italian framework. Clin Psychol Psychother. 05: 05. 2021. dx.doi.org/10.1002/cpp.2608 KQ4E7b, KQ5E7b
- 108. Carl, E, Stein, AT, et al. Virtual reality exposure therapy for anxiety and related disorders: A meta-analysis of randomized controlled trials. J Anxiety Disord. 61: 27-36. 2019. **KQ4E10a**, **KQ5E10a**
- 109. Carl, E, Witcraft, SM, et al.
 Psychological and pharmacological treatments for generalized anxiety disorder (GAD): a meta-analysis of randomized controlled trials. Cogn Behav Ther. 49(1): 1-21. 2020.

 KQ4E10a, KQ5E5
- 110. Carl, JR, Miller, CB, et al. Efficacy of digital cognitive behavioral therapy for

- moderate-to-severe symptoms of generalized anxiety disorder: A randomized controlled trial. Depress Anxiety. 37(12): 1168-1178. 2020. dx.doi.org/10.1002/da.23079 **KQ4E7b**, **KQ5E7b**
- 111. Carli, Vladimir. Preventing suicidality through online tools: The SUPREME Project. Understanding suicide: From diagnosis to personalized treatment. 281-289. 2016. **KQ4E7a**, **KQ5E7a**
- 112. Carlyle, D, Green, R, et al. A
 Randomized-Controlled Trial of
 Mentalization-Based Treatment
 Compared With Structured Case
 Management for Borderline Personality
 Disorder in a Mainstream Public Health
 Service. Front Psychiatry. 11: 2020.
 https://dx.doi.org/10.3389/fpsyt.2020.56
 1916 KQ4E4, KQ5E5
- 113. Carpenter, JK, Andrews, LA, et al.
 Cognitive behavioral therapy for anxiety
 and related disorders: A meta-analysis
 of randomized placebo-controlled trials.
 Depress Anxiety. 35(6): 502-514. 2018.
 PMID: 29451967.
 https://dx.doi.org/10.1002/da.22728
 KQ4E4, KQ5E4
- 114. Carrasco, JL, Kornstein, SG, et al. An integrated analysis of the efficacy and safety of desvenlafaxine in the treatment of major depressive disorder. Int Clin Psychopharmacol. 31(3): 134-46. 2016. **KO4E10a, KO5E10a**
- 115. Carter, GL, Clover, K, et al. Postcards from the EDge project: randomised controlled trial of an intervention using postcards to reduce repetition of hospital treated deliberate self poisoning. BMJ. 331(7520): 805. 2005. PMID: 16183654. **KQ4E2b, KQ5E2b**
- 116. Carter, GL, Clover, K, et al. Postcards from the EDge: 24-month outcomes of a randomised controlled trial for hospitaltreated self-poisoning. Br J Psychiatry. 191: 548-553. 2007. PMID: 18055960. KQ4E2b, KQ5E2b

- 117. Carter, GL, Clover, K, et al. Postcards from the EDge: 5-year outcomes of a randomised controlled trial for hospital-treated self-poisoning. Br J Psychiatry. 202(5): 372-80. 2013. PMID: 23520223. dx.doi.org/10.1192/bjp.bp.112.112664 KQ4E2b, KQ5E2b
- 118. Carvalho, AF, Sharma, MS, et al. The Safety, Tolerability and Risks Associated with the Use of Newer Generation Antidepressant Drugs: A Critical Review of the Literature. Psychother Psychosom. 85(5): 270-88. 2016. PMID: 27508501. dx.doi.org/10.1159/000447034 KQ4E5, KQ5E10a
- 119. Castelpietra, G, Bortolussi, L, et al. Discontinuation of antidepressants in suicides findings from the Friuli Venezia Giulia Region, Italy, 2005-2014. Basic Clin Pharmacol Toxicol. 124(3): 312-320. 2019. PMID: 30281896. dx.doi.org/10.1111/bcpt.13140 KQ4E3, KQ5E1
- 120. Castelpietra, G, Gobbato, M, et al.
 Antidepressant use in suicides: a casecontrol study from the Friuli Venezia
 Giulia Region, Italy, 2005-2014. Eur J
 Clin Pharmacol. 73(7): 883-890. 2017.
 PMID: 28342066.
 dx.doi.org/10.1007/s00228-017-2236-0
 KQ4E3, KQ5E3a
- 121. Caye, A, Pilz, LK, et al. The impact of selective serotonin reuptake inhibitors on the thyroid function among patients with major depressive disorder: A systematic review and meta-analysis. Eur Neuropsychopharmacol. 33: 139-145. 2020. PMID: 32046933. dx.doi.org/10.1016/j.euroneuro.2020.01. 011 KQ4E5, KQ5E5
- 122. Cebria, AI, Parra, I, et al. Effectiveness of a telephone management programme for patients discharged from an emergency department after a suicide attempt: controlled study in a Spanish

- population. J Affect Disord. 147(1-3): 269-76. 2013. **KQ4E2b, KQ5E2b**
- 123. Cebria, AI, Perez-Bonaventura, I, et al. Telephone Management Program for Patients Discharged From an Emergency Department After a Suicide Attempt: A 5-Year Follow-Up Study in a Spanish Population. Crisis: Journal of Crisis Intervention & Suicide. 36(5): 345-52. 2015. **KQ4E2b, KQ5E2b**
- 124. Cedereke, M, Monti, K, et al. Telephone contact with patients in the year after a suicide attempt: does it affect treatment attendance and outcome? A randomised controlled study. Eur Psychiatry. 17(2): 82-91. 2002. PMID: 11973116. **KQ4E8**, **KQ5E8**
- 125. Chady, I, Wadih, N, et al. Non-Antidepressant Pharmacologic Long-Term Treatment of Panic Disorder. Curr Clin Pharmacol. 10(2): 112-115. 2015. **KQ4E10a, KQ5E5**
- 126. Chai, Y, Luo, H, et al. Antidepressant use and risk of self-harm among people aged 40 years or older: A population-based cohort and self-controlled case series study. The Lancet Regional Health. Western Pacific. 27: 100557. 2022. PMID: 35971451. dx.doi.org/10.1016/j.lanwpc.2022.10055 7 KQ4E3, KQ5E4
- 127. Chan, ATY, Sun, GYY, et al. The effectiveness of group-based behavioral activation in the treatment of depression: An updated meta-analysis of randomized controlled trial. J Affect Disord. 208: 345-354. 2017. PMID: 27810717. dx.doi.org/10.1016/j.jad.2016.08.026 KQ4E10a, KQ5E10a
- 128. Chanen, AM, Jackson, HJ, et al. Early intervention for adolescents with borderline personality disorder using cognitive analytic therapy: randomised controlled trial.[Erratum appears in Br J Psychiatry. 2009 Feb;194(2):191]. Br J

- Psychiatry. 193(6): 477-484. 2008. PMID: 19043151. **KQ4E7a**, **KQ5E7a**
- 129. Chang, Q, Ma, XY, et al. Antidepressant Use in Depressed Women During Pregnancy and the Risk of Preterm Birth: A Systematic Review and Meta-Analysis of 23 Cohort Studies. Front Pharmacol. 11: 659. 2020. PMID: 32508635.
 - dx.doi.org/10.3389/fphar.2020.00659 **KQ4E5, KQ5E10a**
- 130. Chau, SW, Tse, CY, et al. Attentional Bias Modification Training for Patients with Generalised Anxiety Disorder: a Randomised Controlled Study. East Asian Archives of Psychiatry. 29(1): 3-9. 2019. PMID: 31237250. **KQ4E7b**, **KQ5E7b**
- 131. Chen, C, Shan, W. Pharmacological and non-pharmacological treatments for major depressive disorder in adults: A systematic review and network meta-analysis. Psychiatry Res. 281: 112595. 2019. PMID: 31627074. dx.doi.org/10.1016/j.psychres.2019.112 595 KQ4E10a, KQ5E10a
- 132. Chen, KW, Berger, CC, et al. Meditative therapies for reducing anxiety: a systematic review and meta-analysis of randomized controlled trials. Depress Anxiety. 29(7): 545-62. 2012. **KQ4E5**, **KQ5E10**a
- 133. Chen, LW, Chen, MY, et al.
 Amitriptyline and Sexual Function: A
 Systematic Review Updated for Sexual
 Health Practice. American Journal of
 Mens Health. 12(2): 370-379. 2018.
 PMID: 29019272.
 dx.doi.org/10.1177/1557988317734519
 KQ4E5, KQ5E10a
- 134. Chen, WJ, Ho, CK, et al. Employing crisis postcards with case management in Kaohsiung, Taiwan: 6-month outcomes of a randomised controlled trial for suicide attempters. BMC Psychiatry. 13: 191. 2013. PMID:

- 23865947. dx.doi.org/10.1186/1471-244X-13-191 **KQ4E4, KQ5E4**
- 135. Chen, YJ, Li, XX, et al. Non-pharmacological interventions for older adults with depressive symptoms: a network meta-analysis of 35 randomized controlled trials. Aging Ment Health. 25(5): 773-786. 2021. **KQ4E10a**, **KO5E10a**
- 136. Christensen, MC, Florea, I, et al.
 Efficacy of vortioxetine on the physical symptoms of major depressive disorder.
 J Psychopharmacol. 32(10): 1086-1097.
 2018. PMID: 30047820.
 dx.doi.org/10.1177/0269881118788826
 KQ4E10a, KQ5E10a
- 137. Christensen, MC, Schmidt, S, et al. Effectiveness of vortioxetine in patients with major depressive disorder comorbid with generalized anxiety disorder: Results of the RECONNECT study. J Psychopharmacol. 36(5): 566-577. 2022. PMID: 35499104. dx.doi.org/10.1177/0269881122109062 7 KQ4E7b, KQ5E7b
- 138. Citrome, L. Vortioxetine for major depressive disorder: a systematic review of the efficacy and safety profile for this newly approved antidepressant what is the number needed to treat, number needed to harm and likelihood to be helped or harmed?. Int J Clin Pract. 68(1): 60-82. 2014. PMID: 24165478. dx.doi.org/10.1111/ijcp.12350 KQ4E10a, KQ5E10a
- 139. Clarke, Tom, Baker, Paul, et al. Selfharm in adults: A randomised controlled trial of nurse-led case management versus routine care only. J Ment Health. 11(2): 167-176. 2002. PMID: None. **KQ4E2b, KQ5E2b**
- 140. Clayton, AH, Hwang, E, et al. Effects of 50 and 100 mg desvenlafaxine versus placebo on sexual function in patients with major depressive disorder: a meta-analysis. Int Clin Psychopharmacol. 30(6): 307-15. 2015. **KQ4E5**, **KQ5E5**

- 141. Clond, M. Emotional Freedom Techniques for Anxiety: A Systematic Review With Meta-analysis. J Nerv Ment Dis. 204(5): 388-95. 2016. **KQ4E10a, KQ5E5**
- 142. Cluxton-Keller, F, Bruce, ML. Clinical effectiveness of family therapeutic interventions in the prevention and treatment of perinatal depression: A systematic review and meta-analysis. PLoS ONE [Electronic Resource]. 13(6): e0198730. 2018. PMID: 29902211. dx.doi.org/10.1371/journal.pone.019873 0 KQ4E10a, KQ5E10a
- 143. Collado-Navarro, C, Navarro-Gil, M, et al. Effectiveness of mindfulness-based stress reduction and attachment-based compassion therapy for the treatment of depressive, anxious, and adjustment disorders in mental health settings: A randomized controlled trial. Depress Anxiety. 38(11): 1138-1151. 2021. PMID: 34288280. dx.doi.org/10.1002/da.23198 KQ4E7b, KQ5E7b
- 144. Collings, S, Jenkin, G, et al. Preventing suicidal behaviours with a multilevel intervention: a cluster randomised controlled trial. BMC Public Health. 18(1): 140. 2018. PMID: 29338723. dx.doi.org/10.1186/s12889-018-5032-6 KQ4E8, KQ5E8
- 145. Collins, RN, Kishita, N. The Effectiveness of Mindfulness- and Acceptance-Based Interventions for Informal Caregivers of People With Dementia: A Meta-Analysis. Gerontologist. 59(4): e363-e379. 2019. PMID: 29635303. dx.doi.org/10.1093/geront/gny024 KQ4E7, KQ5E7
- 146. Collins, S, Byrne, M, et al. Evaluation of a computerized cognitive behavioural therapy programme, MindWise (2.0), for adults with mild-to-moderate depression and anxiety. Br J Clin

- Psychol. 57(2): 255-269. 2018. PMID: 29197102. dx.doi.org/10.1111/bjc.12165 **KQ4E3**, **KO5E3**
- 147. Comtois, KA, Jobes, DA, et al.
 Collaborative assessment and
 management of suicidality (CAMS):
 feasibility trial for next-day appointment
 services. Depress Anxiety. 28(11): 963972. 2011. PMID: 21948348. **KQ4E2b**, **KQ5E2b**
- 148. Connolly, KR, Thase, ME. Vortioxetine: a New Treatment for Major Depressive Disorder. Expert Opin Pharmacother. 17(3): 421-31. 2016. **KQ4E10a**, **KQ5E10a**
- 149. Cools, O, Hebbrecht, K, et al. Pharmacotherapy and nutritional supplements for seasonal affective disorders: a systematic review. Expert Opin Pharmacother. 19(11): 1221-1233. 2018. **KQ4E10a**, **KQ5E10a**
- 150. Cooper, PJ, Murray, L, et al. Controlled trial of the short- and long-term effect of psychological treatment of post-partum depression. I. Impact on maternal mood. Br J Psychiatry. 182: 412-419. 2003. PMID: 12724244. **KQ4E3a, KQ5E3a**
- 151. Coto-Lesmes, R, Fernandez-Rodriguez, C, et al. Acceptance and Commitment Therapy in group format for anxiety and depression. A systematic review. J Affect Disord. 263: 107-120. 2020. KO4E10a, KO5E5
- 152. Coughtrey, AE, Pistrang, N. The effectiveness of telephone-delivered psychological therapies for depression and anxiety: A systematic review. J Telemed Telecare. 24(2): 65-74. 2018. PMID: 28038505.

dx.doi.org/10.1177/1357633X16686547 **KQ4E10a, KQ5E5**

153. Craske, MG, Rose, RD, et al. Computer-assisted delivery of cognitive behavioral therapy for anxiety disorders in primary-care settings. Depress Anxiety. 26(3): 235-42, 2009, PMID: 19212970.

- https://dx.doi.org/10.1002/da.20542 **KQ4E5, KQ5E5**
- 154. Crawford, MJ, Csipke, E, et al. The effect of referral for brief intervention for alcohol misuse on repetition of deliberate self-harm: an exploratory randomized controlled trial. Psychol Med. 40(11): 1821-1828. 2010. PMID: 20047702. **KO4E2b, KO5E2b**
- 155. Cremers, G, Taylor, E, et al. Effectiveness and Acceptability of Lowintensity Psychological Interventions on the Well-being of Older Adults: A Systematic Review. Clin Gerontol. 45(2): 214-234. 2022. KQ4E5, KQ5E10a
- 156. Cristancho, P, O'Connor, B, et al. Treatment Emergent Suicidal Ideation in depressed older adults. Int J Geriatr Psychiatry. 32(6): 596-604. 2017. PMID: 27162147. dx.doi.org/10.1002/gps.4498 KQ4E3, KO5E3
- 157. Cristea, IA, Huibers, MJ, et al. The effects of cognitive behavior therapy for adult depression on dysfunctional thinking: A meta-analysis. Clin Psychol Rev. 42: 62-71. 2015. **KQ4E10a**, **KQ5E10a**
- 158. Cristea, IA, Stefan, S, et al. The effects of cognitive behavioral therapy are not systematically falling: A revision of Johnsen and Friborg (2015). Psychol Bull. 143(3): 326-340. 2017. **KQ4E10a**, **KQ5E10a**
- 159. Cristea, IA, Kok, RN, et al. Efficacy of cognitive bias modification interventions in anxiety and depression: meta-analysis. Br J Psychiatry. 206(1): 7-16. 2015. PMID: 25561486. dx.doi.org/10.1192/bjp.bp.114.146761 KQ4E10a, KQ5E5
- 160. Crowe, SimonF, Stranks, ElizabethK. The residual medium and long-term cognitive effects of benzodiazepine use: An updated meta-analysis. Archives of Clinical Neuropsychology. 33(7): 901-

- 911. 2018. https://dx.doi.org/http://dx.doi.org/10.10 93/arclin/acx120 **KQ4E5, KQ5E5**
- 161. Cuijpers, P, Gentili, C, et al. Relative effects of cognitive and behavioral therapies on generalized anxiety disorder, social anxiety disorder and panic disorder: A meta-analysis. J Anxiety Disord. 43: 79-89. 2016. **KO4E5, KO5E5**
- 162. Cuijpers, P, Turner, EH, et al. Comparison of psychotherapies for adult depression to pill placebo control groups: a meta-analysis. Psychol Med. 44(4): 685-95. 2014. KQ4E10a, KQ5E10a
- 163. Cuijpers, P, van Straten, A, et al. Is psychotherapy for depression equally effective in younger and older adults? A meta-regression analysis. Int Psychogeriatr. 21(1): 16-24. 2009. **KQ4E10a, KQ5E10a**
- 164. Cuijpers, P, van Straten, A, et al. The effects of psychotherapy for adult depression are overestimated: a meta-analysis of study quality and effect size. Psychol Med. 40(2): 211-23. 2010. **KQ4E10a, KQ5E10a**
- 165. Cuijpers, P, Weitz, E, et al. Gender as predictor and moderator of outcome in cognitive behavior therapy and pharmacotherapy for adult depression: an "individual patient data" meta-analysis. Depress Anxiety. 31(11): 941-51. 2014. **KQ4E4, KQ5E4**
- 166. Cuijpers, P, Weitz, E, et al. The effects of psychological treatment of maternal depression on children and parental functioning: a meta-analysis. Eur Child Adolesc Psychiatry. 24(2): 237-45. 2015. **KQ4E10a**, **KQ5E10a**
- 167. Cuijpers, P, Berking, M, et al. A metaanalysis of cognitive-behavioural therapy for adult depression, alone and in comparison with other treatments. Can J Psychiatry. 58(7): 376-85. 2013. PMID: 23870719.

- https://dx.doi.org/10.1177/07067437130 5800702 **KQ4E10a, KQ5E10a**
- 168. Cuijpers, P, Cristea, IA, et al.
 Component studies of psychological treatments of adult depression: A systematic review and meta-analysis.
 Psychother Res. 29(1): 15-29. 2019.
 PMID: 29115185.
 https://dx.doi.org/10.1080/10503307.20
 17.1395922 KQ4E4, KQ5E4
- 169. Cuijpers, P, Cristea, IA, et al. Psychological Treatment of Depression in College Students: A Meta-Analysis. Depress Anxiety. 33(5): 400-14. 2016. PMID: 26682536. https://dx.doi.org/10.1002/da.22461 KQ4E10a, KQ5E10a
- 170. Cuijpers, P, de Beurs, DP, et al. The effects of psychotherapy for adult depression on suicidality and hopelessness: a systematic review and meta-analysis. J Affect Disord. 144(3): 183-90. 2013. PMID: 22832172. https://dx.doi.org/10.1016/j.jad.2012.06. 025 KQ4E10a, KQ5E10a
- 171. Cuijpers, P, de Wit, L, et al. Problemsolving therapy for adult depression: An updated meta-analysis. European Psychiatry: the Journal of the Association of European Psychiatrists. 48: 27-37. 2018. PMID: 29331596. dx.doi.org/10.1016/j.eurpsy.2017.11.006 KQ4E10a, KQ5E5
- 172. Cuijpers, P, Donker, T, et al.
 Interpersonal Psychotherapy for Mental
 Health Problems: A Comprehensive
 Meta-Analysis. Am J Psychiatry.
 173(7): 680-7. 2016. PMID: 27032627.
 https://dx.doi.org/10.1176/appi.ajp.2015
 .15091141 KQ4E10a, KQ5E10a
- 173. Cuijpers, P, Driessen, E, et al. The efficacy of non-directive supportive therapy for adult depression: a meta-analysis. Clin Psychol Rev. 32(4): 280-91. 2012. PMID: 22466509. https://dx.doi.org/10.1016/j.cpr.2012.01. 003 KQ4E10a, KQ5E10a

- 174. Cuijpers, P, Geraedts, AS, et al.
 Interpersonal psychotherapy for
 depression: a meta-analysis. Am J
 Psychiatry. 168(6): 581-92. 2011.
 PMID: 21362740.
 https://dx.doi.org/10.1176/appi.ajp.2010
 .10101411 KQ4E10a, KQ5E10a
- 175. Cuijpers, P, Huibers, M, et al. How much psychotherapy is needed to treat depression? A metaregression analysis. J Affect Disord. 149(1-3): 1-13. 2013. PMID: 23528438. https://dx.doi.org/10.1016/j.jad.2013.02. 030 KQ4E10a, KQ5E10a
- 176. Cuijpers, P, Karyotaki, E, et al.
 Managing depression in older age:
 psychological interventions. Maturitas.
 79(2): 160-9. 2014. PMID: 24973043.
 https://dx.doi.org/10.1016/j.maturitas.20
 14.05.027 KQ4E10a, KQ5E10a
- 177. Cuijpers, P, Karyotaki, E, et al.
 Psychotherapy for Depression Across
 Different Age Groups: A Systematic
 Review and Meta-analysis. JAMA
 Psychiatry. 77(7): 694-702. 2020.
 PMID: 32186668.
 dx.doi.org/10.1001/jamapsychiatry.2020.0164 KQ4E10a, KQ5E5
- 178. Cuijpers, P, Karyotaki, E, et al. The effects of psychotherapies for major depression in adults on remission, recovery and improvement: a meta-analysis. J Affect Disord. 159: 118-26. 2014. PMID: 24679399. https://dx.doi.org/10.1016/j.jad.2014.02. 026 KQ4E5, KQ5E5
- 179. Cuijpers, P, Noma, H, et al.
 Effectiveness and Acceptability of
 Cognitive Behavior Therapy Delivery
 Formats in Adults With Depression: A
 Network Meta-analysis. JAMA
 Psychiatry. 76(7): 700-707. 2019.
 PMID: 30994877.
 https://dx.doi.org/10.1001/jamapsychiatr
 y.2019.0268 KQ4E10a, KQ5E10a
- 180. Cuijpers, P, Quero, S, et al.
 Psychological Treatment of Depression

- in Primary Care: Recent Developments. Curr Psychiatry Rep. 21(12): 129. 2019. PMID: 31760505. https://dx.doi.org/10.1007/s11920-019-1117-x **KO4E10a, KO5E5**
- 181. Cuijpers, P, Sijbrandij, M, et al. Psychological treatment of generalized anxiety disorder: a meta-analysis. Clin Psychol Rev. 34(2): 130-40. 2014. PMID: 24487344. https://dx.doi.org/10.1016/j.cpr.2014.01. 002 KQ4E10a, KQ5E10a
- 182. Cunningham, JEA, Shapiro, CM. Cognitive Behavioural Therapy for Insomnia (CBT-I) to treat depression: A systematic review. J Psychosom Res. 106: 1-12. 2018. **KQ4E10a, KQ5E10a**
- 183. Curley, LJM, Duffy, FF, et al. Suicide Behavior Results From the U.S. Army's Suicide Prevention Leadership Tool Study: The Behavioral Health Readiness and Suicide Risk Reduction Review (R4). Mil Med. 21: 21. 2022. PMID: 35726499. dx.doi.org/10.1093/milmed/usac169
 - **KO4E7b**, **KO5E7b**
- 184. Currier, GW, Fisher, SG, et al. Mobile crisis team intervention to enhance linkage of discharged suicidal emergency department patients to outpatient psychiatric services: a randomized controlled trial. Acad Emerg Med. 17(1): 36-43. 2010. PMID: 20015106. KQ4E2b, KQ5E2b
- 185. Curth, NK, Brinck-Claussen, UO, et al. Collaborative care for depression and anxiety disorders: results and lessons learned from the Danish clusterrandomized Collabri trials. BMC Fam Pract. 21(1): 234. 2020. dx.doi.org/10.1186/s12875-020-01299-3 **KQ4E8, KQ5E8**
- 186. Curtiss, J. Andrews, L, et al. A metaanalysis of pharmacotherapy for social anxiety disorder: an examination of efficacy, moderators, and mediators.

- Expert Opin Pharmacother. 18(3): 243-251. 2017. KQ4E10a, KQ5E5
- 187. Cutler, NR, Sramek, JJ, et al. A doubleblind, placebo-controlled study comparing the efficacy and safety of ipsapirone versus lorazepam in patients with generalized anxiety disorder: a prospective multicenter trial. J Clin Psychopharmacol. 13(6): 429-37. 1993. KO4E7b, KO5E7b
- 188. Dafei, M, Mojahed, S, et al. The effect of cognitive-behavioral counseling of pregnant women with the presence of a spouse on stress, anxiety, and postpartum depression. J Educ Health Promot. 10: 131. 2021. dx.doi.org/10.4103/jehp.jehp_926_20 KQ4E2a, KQ5E2a
- 189. Danborg, PB, Valdersdorf, M, et al. Long-term harms from previous use of selective serotonin reuptake inhibitors: A systematic review. International Journal of Risk & Safety in Medicine. 30(2): 59-71. 2019. PMID: 30714974. dx.doi.org/10.3233/JRS-180046 **KQ4E5, KQ5E10a**
- 190. Davidson, JR, DuPont, RL, et al. Efficacy, safety, and tolerability of venlafaxine extended release and buspirone in outpatients with generalized anxiety disorder. J Clin Psychiatry. 60(8): 528-35. 1999. PMID: 10485635. https://dx.doi.org/10.4088/jcp.v60n0805 KQ4E7b, KQ5E7b
- 191. Davidson, K, Scott, J, et al. Therapist competence and clinical outcome in the Prevention of Parasuicide by Manual Assisted Cognitive Behaviour Therapy trial: the POPMACT study. Psychol Med. 34(5): 855-863. 2004. PMID: 15500306. KQ4E2b, KQ5E2b
- 192. De Jaegere, E, van Landschoot, R, et al. The online treatment of suicidal ideation: A randomised controlled trial of an unguided web-based intervention.

- Behav Res Ther. 119: 103406. 2019. **KQ4E11, KQ5E11**
- 193. de Vries, YA, de Jonge, P, et al.
 Influence of baseline severity on
 antidepressant efficacy for anxiety
 disorders: meta-analysis and metaregression. Br J Psychiatry. 208(6): 51521. 2016. PMID: 26989093.
 dx.doi.org/10.1192/bjp.bp.115.173450
 KQ4E11, KQ5E11
- 194. de Vries, YA, Roest, AM, et al. Bias in the reporting of harms in clinical trials of second-generation antidepressants for depression and anxiety: A metaanalysis. Eur Neuropsychopharmacol. 26(11): 1752-1759. 2016. PMID: 27659240. dx.doi.org/10.1016/j.euroneuro.2016.09. 370 KQ4E5, KQ5E1
- 195. Delgadillo, J, McMillan, D, et al. Costeffectiveness of feedback-informed psychological treatment: Evidence from the IAPT-FIT trial. Behav Res Ther. 142(): 103873. 2021. PMID: 33945983. dx.doi.org/10.1016/j.brat.2021.103873 KO4E4a, KO5E4a
- 196. Di Simplicio, M, Appiah-Kusi, E, et al. Imaginator: A Proof-of-Concept Feasibility Trial of a Brief Imagery-Based Psychological Intervention for Young People Who Self-Harm. Suicide Life Threat Behav. e12620. 2020. PMID: 32057131. dx.doi.org/10.1111/sltb.12620 KQ4E11, KQ5E11
- 197. Diamond, GS, Wintersteen, MB, et al. Attachment-based family therapy for adolescents with suicidal ideation: a randomized controlled trial. J Am Acad Child Adolesc Psychiatry. 49: 122-131. 2010. **KQ4E7a**, **KQ5E7a**
- 198. Dindo, L, Fiedorowicz, JG, et al. A randomized controlled trial for symptoms of anxiety and depression: Effects of a 1-day acceptance and commitment training workshop. Annals of Clinical Psychiatry. 33(4): 258-269.

- 2021. PMID: 34672928. dx.doi.org/10.12788/acp.0046 **KQ4E7b, KO5E7b**
- 199. Dodds, TJ. Prescribed Benzodiazepines and Suicide Risk: A Review of the Literature. Prim Care Companion CNS Disord. 19(2): 02. 2017. PMID: 28257172. dx.doi.org/10.4088/PCC.16r02037 KQ4E11, KQ5E11
- 200. Dol, J, Richardson, B, et al. Impact of mobile health interventions during the perinatal period on maternal psychosocial outcomes: a systematic review. JBI Database Of Systematic Reviews And Implementation Reports. 18(1): 30-55. 2020. KQ4E10a, KQ5E10a
- 201. Domany, Y, Shelton, RC, et al. Ketamine for acute suicidal ideation. An emergency department intervention: A randomized, double-blind, placebocontrolled, proof-of-concept trial. Depress Anxiety. 37(3): 224-233. 2020. KO4E2b, KO5E2b
- 202. Domhardt, M, Geslein, H, et al. Internetand mobile-based interventions for anxiety disorders: A meta-analytic review of intervention components.

 Depress Anxiety. 36(3): 213-224. 2019.

 KQ4E8, KQ5E8
- 203. Donaldson, D, Spirito, A, et al.
 Treatment for adolescents following a suicide attempt: results of a pilot trial. J Am Acad Child Adolesc Psychiatry.
 44(2): 113-120. 2005. PMID: 15689724.
 KQ4E7a, KQ5E7a
- 204. Dong, C, Tang, W, et al. Psychological nursing intervention combined with family care for elderly patients with generalized anxiety disorder. Acta medica mediterranea. 37(4): 2145-2149. 2021. https://dx.doi.org/10.19193/0393-6384_2021_4_335 KQ4E2a, KQ5E2a
- 205. Dong, L, Xu, L, et al. Model-based comparing efficacy of fluoxetine between elderly and non-elderly

- participants with major depressive disorder. J Affect Disord. 229: 224-230. 2018. PMID: 29324370. dx.doi.org/10.1016/j.jad.2017.12.103 **KO4E10a, KO5E5**
- 206. Driessen, E, Hegelmaier, LM, et al. The efficacy of short-term psychodynamic psychotherapy for depression: A meta-analysis update. Clin Psychol Rev. 42: 1-15. 2015. **KQ4E10a**, **KQ5E10a**
- 207. Duan-Porter, W, Goldstein, K, et al. Mapping the Evidence: Sex Effects in High-Impact Conditions for Women Veterans – Depression, Diabetes, and Chronic Pain. Department of Veterans Affairs. 09: 09. 2015. KQ4E10a, KQ5E5
- 208. Duan-Porter, W, Goldstein, KM, et al.
 Reporting of Sex Effects by Systematic
 Reviews on Interventions for
 Depression, Diabetes, and Chronic Pain.
 Ann Intern Med. 165(3): 184-93. 2016.
 PMID: 27111355.
 dx.doi.org/10.7326/M15-2877
 KQ4E10a, KQ5E5
- 209. Ducasse, D, Jaussent, I, et al. Acceptance and Commitment Therapy for the Management of Suicidal Patients: A Randomized Controlled Trial. Psychother Psychosom. 87(4): 211-222. 2018. KQ4E2b, KQ5E2b
- 210. Ducasse, D, Rene, E, et al. Acceptance and commitment therapy for management of suicidal patients: a pilot study. Psychother Psychosom. 83(6): 374-6. 2014. **KQ4E3, KQ5E3**
- 211. Dugas, Mj, Sexton, Ka, et al. Behavioral Experiments for Intolerance of Uncertainty: a Randomized Clinical Trial for Adults With Generalized Anxiety Disorder. Behav Ther. 53(6): 1147-1160. 2022. https://dx.doi.org/10.1016/j.beth.2022.0 5.003 KQ4E7b, KQ5E7a
- 212. Durgam, S, Ruth, A, et al. Post hoc analyses of anxiety measures in adult patients with generalized anxiety

- disorder treated with vilazodone. J Pharm Pract. 28(3): 326. 2015. https://dx.doi.org/10.1177/08971900155 82204 **KQ4E10a, KQ5E10a**
- 213. Ebenfeld, L, Lehr, D, et al. Evaluating a Hybrid Web-Based Training Program for Panic Disorder and Agoraphobia: Randomized Controlled Trial. J Med Internet Res. 23(3): e20829. 2021. dx.doi.org/10.2196/20829 KQ4E7b, KQ5E7b
- 214. Ebert, DavidD, Van Daele, Tom, et al. Internet- and mobile-based psychological interventions: Applications, efficacy, and potential for improving mental health: A report of the EFPA E-Health Taskforce. Eur Psychol. 23(2): 167-187. 2018. KQ4E10a, KO5E5
- 215. Eckersley, MJ, Sepehripour, AH, et al. Do selective serotonin reuptake inhibitors increase the risk of bleeding or mortality following coronary artery bypass graft surgery? A meta-analysis of observational studies. Perfusion. 33(6): 415-422. 2018. PMID: 29569518. dx.doi.org/10.1177/0267659118765933 KO4E7, KO5E7
- 216. Edwards, Anna Rosenberg.
 Psychotherapy and pharmacotherapy for social anxiety disorder: A comprehensive meta-analysis.
 Dissertation Abstracts International: Section B: The Sciences and Engineering. 72(4-B): 2433. 2011.
 KQ4E10a, KQ5E5
- 217. Egan, SJ, McEvoy, P, et al. Unguided low intensity cognitive behaviour therapy for anxiety and depression during the COVID-19 pandemic: A randomised trial. Behav Res Ther. 144: 103902. 2021. dx.doi.org/10.1016/j.brat.2021.103902 **KQ4E6, KQ5E5**
- 218. Eggert, LL, Thompson, EA, et al.
 Preliminary effects of brief school-based prevention approaches for reducing

- youth suicide--risk behaviors, depression, and drug involvement. J Child Adolesc Psychiatr Nurs. 15: 48-64. 2002. **KQ4E7a**, **KQ5E7a**
- 219. Eke, AC, Saccone, G, et al. Selective serotonin reuptake inhibitor (SSRI) use during pregnancy and risk of preterm birth: a systematic review and meta-analysis. BJOG: An International Journal of Obstetrics & Gynaecology. 123(12): 1900-1907. 2016. PMID: 27239775. dx.doi.org/10.1111/1471-0528.14144 KQ4E5, KQ5E10a
- 220. Erickson, DH, Janeck, AS, et al. A cognitive-behavioral group for patients with various anxiety disorders. Psychiatr Serv. 58(9): 1205-11. 2007. KQ4E7b, KQ5E7b
- 221. Escobar, KerenM, Gorey, KevinM. Cognitive behavioral interventions for depression among Hispanic people: Promising meta-analytic evidence for deep cultural adaptations. Soc Work Ment Health. 16(6): 746-758. 2018. KQ4E10a, KQ5E5
- 222. escobar, S. Group Mindfulness
 Meditation Based Cognitive Therapy
 Intervention for the Treatment of LateLife Depression and Anxiety
 Symptoms: A Randomized Controlled
 Trial. American journal of geriatric
 psychiatry. 27(3): S168. 2019.
 https://dx.doi.org/10.1016/j.jagp.2019.0
 1.121 KO4E14, KO5E14
- 223. Esposito-Smythers, C, Walsh, B, et al. Working with the suicidal client who also abuses substances. Cognit Behavir Pract. 19: 245-255. 2012. **KQ4E7a**, **KO5E7a**
- 224. Esposito-Smythers, C, Spirito, A, et al. Treatment of co-occurring substance abuse and suicidality among adolescents: a randomized trial. J Consult Clin Psychol. 79(6): 728-739. 2011. PMID: 22004303. **KQ4E7a**, **KQ5E7a**

- 225. Evans, K, Morrell, CJ, et al. Systematic review and meta-analysis of non-pharmacological interventions to reduce the symptoms of mild to moderate anxiety in pregnant women. J Adv Nurs. 74(2): 289-309. 2018. PMID: 28921612. dx.doi.org/10.1111/jan.13456

 KQ4E10a, KQ5E5
- 226. Evans, K, Tyrer, P, et al. Manual-assisted cognitive-behaviour therapy (MACT): a randomized controlled trial of a brief intervention with bibliotherapy in the treatment of recurrent deliberate self-harm. Psychol Med. 29(1): 19-25. 1999. PMID: 10077290. **KQ4E2b**, **KQ5E2b**
- 227. Evans, VC, Alamian, G, et al. The Effects of Newer Antidepressants on Occupational Impairment in Major Depressive Disorder: A Systematic Review and Meta-Analysis of Randomized Controlled Trials. CNS Drugs. 30(5): 405-17. 2016. PMID: 27113464. dx.doi.org/10.1007/s40263-016-0334-7 KQ4E11, KQ5E11
- 228. Ezenwaji, CO, Aloh, HE, et al.
 Managing social anxiety among
 undergraduate adult education and
 extra-mural studies students: An
 intervention study. Medicine
 (Baltimore). 100(42): e27596. 2021.
 PMID: 34678909.
 dx.doi.org/10.1097/MD.0000000000027
 596 KQ4E2a, KQ5E2a
- 229. Farah, WH, Alsawas, M, et al. Non-pharmacological treatment of depression: a systematic review and evidence map. Evidence Based Medicine. 21(6): 214-221. 2016.

KQ4E10a, KQ5E10a

- 230. Farrer, L, Gulliver, A, et al. Technology-based interventions for mental health in tertiary students: systematic review. J Med Internet Res. 15(5): e101. 2013. KQ4E10a, KQ5E5
- 231. Fava, GA, Benasi, G, et al. Withdrawal Symptoms after Serotonin-

- Noradrenaline Reuptake Inhibitor Discontinuation: Systematic Review. Psychother Psychosom. 87(4): 195-203. 2018. PMID: 30016772. dx.doi.org/10.1159/000491524 **KQ4E11, KQ5E11**
- 232. Feigenbaum, JD, Fonagy, P, et al. A real-world study of the effectiveness of DBT in the UK National Health Service. Br J Clin Psychol. 51(2): 121-41. 2012. https://dx.doi.org/10.1111/j.2044-8260.2011.02017.x KQ4E7a, KQ5E7a
- 233. Feijo, De Mello M. Effectiveness of alprazolam in the treatment of panic disorder: a systematic review. Rev Bras Med. 63(11): 606-610. 2006. **KQ4E10a**, **KQ5E10a**
- 234. Fenger, M, Lindschou, J, et al. Internet-based therapy with FearFighter for anxiety disorders: a randomised clinical trial. Nord J Psychiatry. 74(7): 518-524. 2020. **KQ4E7b, KQ5E7b**
- 235. Fereidouni, Zhila, Behnammoghadam, Mohammad, et al. The Effect of Eye Movement Desensitization and Reprocessing (EMDR) on the severity of suicidal thoughts in patients with major depressive disorder: A randomized controlled trial. Neuropsychiatric Disease and Treatment 15: 2459-2466. 2019. https://dx.doi.org/http://dx.doi.org/10.21 47/NDT.S210757 KQ4E2a, KQ5E2a
- 236. Fiedorowicz, JG, Dindo, L, et al. One-day acceptance and commitment therapy (ACT) workshop improves anxiety but not vascular function or inflammation in adults with moderate to high anxiety levels in a randomized controlled trial. Gen Hosp Psychiatry. 73: 64-70. 2021. PMID: 34619441. dx.doi.org/10.1016/j.genhosppsych.2021.09.009 KO4E7b, KO5E7b
- 237. Field, T. Prenatal Depression Risk Factors, Developmental Effects and Interventions: A Review. Journal Of

- Pregnancy And Child Health. 4(1). 2017. **KQ4E10a, KQ5E5**
- 238. Firth, J, Torous, J, et al. Can smartphone mental health interventions reduce symptoms of anxiety? A meta-analysis of randomized controlled trials. J Affect Disord. 218: 15-22. 2017. PMID: 28456072. https://dx.doi.org/10.1016/j.jad.2017.04. 046 **KQ4E10a**, **KQ5E10a**
- 239. Firth, J, Torous, J, et al. The efficacy of smartphone-based mental health interventions for depressive symptoms: a meta-analysis of randomized controlled trials. World Psychiatry. 16(3): 287-298. 2017. PMID: 28941113. dx.doi.org/10.1002/wps.20472 KQ4E10a, KQ5E5
- 240. Fish, J, Brimson, J, et al. Mindfulness Interventions Delivered by Technology Without Facilitator Involvement: What Research Exists and What Are the Clinical Outcomes?. Mindfulness (N Y). 7(5): 1011-1023. 2016. PMID: 27642370. **KQ4E10a, KQ5E5**
- 241. Fisher, J, Tran, T, et al. Gender-informed psycho-educational programme to promote respectful relationships and reduce postpartum common mental disorders among primiparous women: long-term follow-up of participants in a community-based cluster randomised controlled trial. Global Mental Health. 5: e30. 2018. PMID: 30455965. dx.doi.org/10.1017/gmh.2018.20 KQ4E8, KQ5E8
- 242. Fitton, CA, Steiner, MFC, et al. In utero exposure to antidepressant medication and neonatal and child outcomes: a systematic review. Acta Psychiatr Scand. 141(1): 21-33. 2020. **KQ4E5**, **KO5E10a**
- 243. Fitzpatrick, Kathleen Kara, Witte, TracyK, et al. Randomized controlled trial of a brief problem-orientation intervention for suicidal ideation..

- Behav Ther. 36(4): 323-333. 2005. PMID: None. **KQ4E2**, **KQ5E2**
- 244. Fletcher, S, Spittal, MJ, et al. Clinical efficacy of a Decision Support Tool (Link-me) to guide intensity of mental health care in primary practice: a pragmatic stratified randomised controlled trial. The Lancet. Psychiatry. 8(3): 202-214. 2021. dx.doi.org/10.1016/S2215-0366(20)30517-4 KQ4E8, KQ5E8
- 245. Flint, J, Cuijpers, P, et al. Is there an excess of significant findings in published studies of psychotherapy for depression?. Psychol Med. 45(2): 439-46. 2015. PMID: 25062429. dx.doi.org/10.1017/S003329171400142 1 KQ4E10a, KQ5E5
- 246. Florea, I, Loft, H, et al. The effect of vortioxetine on overall patient functioning in patients with major depressive disorder. Brain Behav. 7(3): e00622. 2017. PMID: 28293465. dx.doi.org/10.1002/brb3.622 KQ4E10a, KQ5E10a
- 247. Fodor, LA, Georgescu, R, et al. Efficacy of cognitive bias modification interventions in anxiety and depressive disorders: a systematic review and network meta-analysis. The Lancet. Psychiatry. 7(6): 506-514. 2020. **KQ4E10a, KQ5E5**
- 248. Fodor, LA, Cotet, CD, et al. The effectiveness of virtual reality based interventions for symptoms of anxiety and depression: A meta-analysis. Sci Rep. 8(1): 10323. 2018. PMID: 29985400. dx.doi.org/10.1038/s41598-018-28113-6 KQ4E10a, KQ5E10a
- 249. Fonagy, P. The effectiveness of psychodynamic psychotherapies: An update. World Psychiatry. 14(2): 137-50. 2015. PMID: 26043322. dx.doi.org/10.1002/wps.20235 **KQ4E10a, KQ5E5**
- 250. Forkmann, T, Brakemeier, EL, et al. The Effects of Mindfulness-Based Cognitive

- Therapy and Cognitive Behavioral Analysis System of Psychotherapy added to Treatment as Usual on suicidal ideation in chronic depression: Results of a randomized-clinical trial. J Affect Disord. 200: 51-7. 2016. **KQ4E3a**, **KQ5E3a**
- 251. Forkmann, T, Wichers, M, et al. Effects of mindfulness-based cognitive therapy on self-reported suicidal ideation: results from a randomised controlled trial in patients with residual depressive symptoms. Compr Psychiatry. 55(8): 1883-90. 2014. PMID: 25218397. dx.doi.org/10.1016/j.comppsych.2014.0 8.043 KQ4E3a, KQ5E3a
- 252. Forneris, CA, Nussbaumer-Streit, B, et al. Psychological therapies for preventing seasonal affective disorder. Cochrane Database of Systematic Reviews. 5: CD011270. 2019. PMID: 31124141. dx.doi.org/10.1002/14651858.CD01127 0.pub3 KQ4E7, KQ5E7
- 253. Francis, SEB, Shawyer, F, et al. Group Mindfulness-Integrated Cognitive Behavior Therapy (MiCBT) Reduces Depression and Anxiety and Improves Flourishing in a Transdiagnostic Primary Care Sample Compared to Treatment-as-Usual: A Randomized Controlled Trial. Frontiers in psychiatry Frontiers Research Foundation. 13: 815170. 2022. PMID: 35711582. dx.doi.org/10.3389/fpsyt.2022.815170 KQ4E7, KQ5E7
- 254. Freeman, MP, Szpunar, MJ, et al.
 Pregnancy outcomes after first-trimester
 exposure to buspirone: prospective
 longitudinal outcomes from the MGH
 National Pregnancy Registry for
 Psychiatric Medications. Arch Womens
 Ment Health. 25(5): 923-928. 2022.
 PMID: 35840767.
 dx.doi.org/10.1007/s00737-022-01250-8
 KQ4E3, KQ5E4

- 255. Fu, DJ, Ionescu, DF, et al. Esketamine Nasal Spray for Rapid Reduction of Major Depressive Disorder Symptoms in Patients Who Have Active Suicidal Ideation With Intent: Double-Blind, Randomized Study (ASPIRE I). J Clin Psychiatry. 81(3): 12. 2020. KQ4E2b, KQ5E2b
- 256. Fu, Dj, Canuso, Cm, et al. P.323
 Esketamine nasal spray for rapid reduction of major depressive disorder symptoms in patients at imminent risk for suicide: aspire-1 study. Eur Neuropsychopharmacol. 29: S231-s232. 2019.
 https://dx.doi.org/10.1016/j.euroneuro.2 019.09.343 KQ4E14, KQ5E14
- 257. Fu, J, Chen, Y. The efficacy and safety of 5 mg/d Vortioxetine compared to placebo for major depressive disorder: A meta-analysis. Psychopharmacology (Berl). 232(1): 7-16. 2015. **KQ4E10a**, **KQ5E10a**
- 258. Fu, J, Peng, L, et al. The efficacy and safety of multiple doses of vortioxetine for generalized anxiety disorder: a meta-analysis. Neuropsychiatr Dis Treat. 12: 951-9. 2016. PMID: 27143896. https://dx.doi.org/10.2147/NDT.S10405 0 KO4E10a, KO5E10a
- 259. Furukawa, TA, Maruo, K, et al. Initial severity of major depression and efficacy of new generation antidepressants: individual participant data meta-analysis. Acta Psychiatr Scand. 137(6): 450-458. 2018. **KQ4E10a, KQ5E10a**
- 260. Furukawa, TA, Salanti, G, et al. No benefit from flexible titration above minimum licensed dose in prescribing antidepressants for major depression: systematic review. Acta Psychiatr Scand. 141(5): 401-409. 2020. KQ4E10a, KQ5E10a
- 261. Furukawa, TA, Salanti, G, et al. No benefit from flexible titration above minimum licensed dose in prescribing

- antidepressants for major depression: systematic review. Acta Psychiatr Scand. 141(5): 401-409. 2020.
- KQ4E10a, KQ5E10a

 262. Furukawa, TA, Weitz, ES, et al. Initial severity of depression and efficacy of cognitive-behavioural therapy: individual-participant data meta-analysis of pill-placebo-controlled trials. Br J Psychiatry. 210(3): 190-196. 2017. PMID: 28104735. dx.doi.org/10.1192/bjp.bp.116.187773

 KQ4E10a, KQ5E5
- 263. Gabilondo, A, Aristegi, E, et al.
 Prevention of Suicidal Behavior with
 Telemedicine in Patients with a Recent
 Suicide Attempt: Is a 6-month
 Intervention Long Enough?. Suicide
 Life Threat Behav. 50(1): 211-219.
 2020. PMID: 31343761.
 dx.doi.org/10.1111/sltb.12576
 KQ4E2b, KQ5E2b
- 264. Gartlehner, G, Wagner, G, et al. Pharmacological and non-pharmacological treatments for major depressive disorder: review of systematic reviews. BMJ Open. 7(6): e014912. 2017. PMID: 28615268. dx.doi.org/10.1136/bmjopen-2016-014912 KQ4E10a, KQ5E5
- 265. Gautam, M, Kaur, M, et al.
 Levomilnacipran: More of the Same?.
 Prim Care Companion CNS Disord.
 21(5): 05. 2019. KQ4E10a, KQ5E10a
- 266. Gebara, MA, Lipsey, KL, et al. Cause or Effect? Selective Serotonin Reuptake Inhibitors and Falls in Older Adults: A Systematic Review. American Journal of Geriatric Psychiatry. 23(10): 1016-28. 2015. PMID: 25586602. dx.doi.org/10.1016/j.jagp.2014.11.004 KQ4E5, KQ5E10a
- 267. Gebhardt, S, Heinzel-Gutenbrunner, M, et al. Pain Relief in Depressive Disorders: A Meta-Analysis of the Effects of Antidepressants. J Clin Psychopharmacol. 36(6): 658-668.

- 2016. PMID: 27753729. **KQ4E5**, **KQ5E5**
- 268. Gelenberg, AJ, Lydiard, RB, et al.
 Efficacy of venlafaxine extended-release capsules in nondepressed outpatients with generalized anxiety disorder: A 6-month randomized controlled trial.
 Jama. 283(23): 3082-8. 2000. PMID: 10865302.
 https://dx.doi.org/10.1001/jama.283.23. 3082 KQ4E7b, KQ5E7b
- 269. Gentile, S, Fusco, ML. Placental and fetal effects of antenatal exposure to antidepressants or untreated maternal depression. Journal of Maternal-Fetal & Neonatal Medicine. 30(10): 1189-1199. 2017. **KQ4E10a**, **KQ5E10a**
- 270. Gentile, S. Early pregnancy exposure to selective serotonin reuptake inhibitors, risks of major structural malformations, and hypothesized teratogenic mechanisms. Expert Opin Drug Metab Toxicol. 11(10): 1585-97. 2015.

KO4E5, KO5E10a

- 271. Ghahramanlou-Holloway, M, Bhar, SS, et al. Changes in problem-solving appraisal after cognitive therapy for the prevention of suicide. Psychol Med. 42: 1185-1193. 2012. PMID: 22008384. **KO4E2b, KO5E2b**
- 272. Gidding, LG, Spigt, M, et al. PsyScan etool to support diagnosis and management of psychological problems in general practice: a randomised controlled trial. Br J Gen Pract. 68(666): e18-e27. 2018. PMID: 29255109. dx.doi.org/10.3399/bjgp17X694109 KQ4E8, KQ5E8
- 273. Gjerdingen, D, Crow, S, et al. Stepped care treatment of postpartum depression: impact on treatment, health, and work outcomes. J Am Board Fam Med. 22(5): 473-482. 2009. PMID: 19734392. **KQ4E3a, KQ5E3a**
- 274. Goldberg, SB, Tucker, RP, et al. Mindfulness-based cognitive therapy for the treatment of current depressive

- symptoms: a meta-analysis. Cogn Behav Ther. 48(6): 445-462. 2019. PMID: 30732534. dx.doi.org/10.1080/16506073.2018.155 6330 **KQ4E10a, KQ5E10a**
- 275. Goldney, RD. Immediate post intervention effects of two brief youth suicide prevention interventions. Suicide Life Threat Behav. 32(4): 454-456.
 2002. PMID: 12501969. KQ4E7a, KQ5E7a
- 276. Gomez, AF, Barthel, AL, et al.
 Comparing the efficacy of
 benzodiazepines and serotonergic antidepressants for adults with generalized
 anxiety disorder: a meta-analytic review.
 Expert Opin Pharmacother. 19(8): 883894. 2018. PMID: 29806492.
 dx.doi.org/10.1080/14656566.2018.147
 2767 KQ4E10a, KQ5E5
- 277. Goncalves, DC, Byrne, GJ.
 Interventions for generalized anxiety
 disorder in older adults: systematic
 review and meta-analysis. J Anxiety
 Disord. 26(1): 1-11. 2012. PMID:
 21907538.
 https://dx.doi.org/10.1016/j.janxdis.2011
 .08.010 KQ4E10a, KQ5E10a
- 278. Goodman, JH, Prager, J, et al. Perinatal Dyadic Psychotherapy for postpartum depression: a randomized controlled pilot trial. Arch Womens Ment Health. 18(3): 493-506. 2014. PMID: 25522664. **KO4E3a, KO5E3a**
- 279. Gotink, RA, Chu, P, et al. Standardised mindfulness-based interventions in healthcare: an overview of systematic reviews and meta-analyses of RCTs.
 PLoS ONE [Electronic Resource].
 10(4): e0124344. 2015. PMID:
 25881019.
 dx.doi.org/10.1371/journal.pone.012434
 4 KQ4E10a, KQ5E5
- 280. Gould, Ce, Kok, Bc, et al. Video-Delivered Relaxation Intervention Reduces Late-Life Anxiety: a Pilot Randomized Controlled Trial. American

- journal of geriatric psychiatry. 27(5): 514-525. 2019. https://dx.doi.org/10.1016/j.jagp.2018.1 2.018 **KQ4E7b, KQ5E7b**
- 281. Gould, CE, Kok, BC, et al. Video-Delivered Relaxation Intervention Reduces Late-Life Anxiety: A Pilot Randomized Controlled Trial. American Journal of Geriatric Psychiatry. 27(5): 514-525. 2019. dx.doi.org/10.1016/j.jagp.2018.12.018 KQ4E7b, KQ5E7b
- 282. Gramaglia, C, Gambaro, E, et al. Increased Risk of Metabolic Syndrome in Antidepressants Users: A Mini Review. Frontiers in psychiatry Frontiers Research Foundation. 9: 621. 2018. PMID: 30546325. dx.doi.org/10.3389/fpsyt.2018.00621 KO4E5, KO5E5
- 283. Gratz, KL, Tull, MT, et al. Randomized controlled trial and uncontrolled 9-month follow-up of an adjunctive emotion regulation group therapy for deliberate self-harm among women with borderline personality disorder. Psychol Med. 44(10): 2099-112. 2014. **KQ4E1a**, **KQ5E1a**
- 284. Green, JM, Wood, AJ, et al. Group therapy for adolescents with repeated self harm: randomised controlled trial with economic evaluation. BMJ. 342: d682. 2011. PMID: 21459975. **KO4E7a, KO5E7a**
- 285. Green, SM, Donegan, E, et al. Cognitive Behavior Therapy for Women With Generalized Anxiety Disorder in the Perinatal Period: Impact on Problematic Behaviors. Behav Ther. 52(4): 907-916. 2021. dx.doi.org/10.1016/j.beth.2020.11.004 KQ4E7b, KQ5E7b
- 286. Green, SM, Donegan, E, et al. Cognitive behavioral therapy for perinatal anxiety: A randomized controlled trial. Aust N Z J Psychiatry. 54(4): 423-432. 2020. PMID: 31957479.

- dx.doi.org/10.1177/0004867419898528 **KQ4E7b, KQ5E7b**
- 287. Greenfield, B, Larson, C, et al. A rapidresponse outpatient model for reducing hospitalization rates among suicidal adolescents. Psychiatr Serv. 53: 1574-1579. 2002. **KQ4E7a**, **KQ5E7a**
- 288. Gregory, Virgil Lee, Jr. Cognitivebehavioral therapy for anxious symptoms in persons of African descent: A meta-analysis. J Soc Serv Res. 45(1): 87-101. 2019. **KQ4E7, KQ5E5**
- 289. Gregory, VirgilL, Jr. Cognitivebehavioral therapy for depressive symptoms in persons of African descent: A meta-analysis. J Soc Serv Res. 42(1): 113-129. 2016. **KQ4E7**, **KQ5E7**
- 290. Grigoriadis, S, Graves, L, et al.
 Benzodiazepine Use During Pregnancy
 Alone or in Combination With an
 Antidepressant and Congenital
 Malformations: Systematic Review and
 Meta-Analysis. J Clin Psychiatry. 80(4):
 09. 2019. KO4E5, KO5E10a
- 291. Grimholt, TineK, Jacobsen, Dag, et al. Effect of Systematic Follow-Up by General Practitioners after Deliberate Self-Poisoning: A Randomised Controlled Trial. PLoS One. 10(12): e0143934. 2015. https://dx.doi.org/10.1371/journal.pone. 0143934 KQ4E2b, KQ5E2b
- 292. Guan, HB, Wei, Y, et al. Prenatal Selective Serotonin Reuptake Inhibitor Use and Associated Risk for Gestational Hypertension and Preeclampsia: A Meta-Analysis of Cohort Studies. Journal of Women's Health. 27(6): 791-800. 2018. PMID: 29489446. dx.doi.org/10.1089/jwh.2017.6642 KQ4E5, KQ5E10a
- 293. Guthrie, E, Kapur, N, et al. Predictors of outcome following brief psychodynamic-interpersonal therapy for deliberate self-poisoning. Aust N Z J Psychiatry. 37(5): 532-536. 2003. PMID: 14511080. **KQ4E2b, KQ5E2b**

- 294. Guthrie, E, Kapur, N, et al. Randomised controlled trial of brief psychological intervention after deliberate self poisoning. BMJ. 323(7305): 135-138. 2001. PMID: 11463679. **KQ4E2b**, **KQ5E2b**
- 295. Gutierrez, PM, Johnson, L, et al. Pilot study of the Collaborative Assessment and Management of Suicidality-Group. Suicide Life Threat Behav. 52(2): 244-255. 2022. PMID: 34780099. dx.doi.org/10.1111/sltb.12817 **KQ4E11**, **KQ5E11**
- 296. Gysin-Maillart, A, Schwab, S, et al. A
 Novel Brief Therapy for Patients Who
 Attempt Suicide: A 24-months FollowUp Randomized Controlled Study of the
 Attempted Suicide Short Intervention
 Program (ASSIP). PLoS Medicine /
 Public Library of Science. 13(3):
 e1001968. 2016. PMID: 26930055.
 dx.doi.org/10.1371/journal.pmed.10019
 68 KQ4E2b, KQ5E2b
- 297. Gysin-Maillart, A, Soravia, L, et al. Attempted suicide short intervention program influences coping among patients with a history of attempted suicide. J Affect Disord. 264: 393-399. 2020. dx.doi.org/10.1016/j.jad.2019.11.059 KQ4E2b, KQ5E2b
- 298. Hacker, T, Stone, P, et al. Acceptance and commitment therapy Do we know enough? Cumulative and sequential meta-analyses of randomized controlled trials. J Affect Disord. 190: 551-565. 2016. **KQ4E10a, KQ5E5**
- 299. Hackett, D, Haudiquet, V, et al. A method for controlling for a high placebo response rate in a comparison of venlafaxine XR and diazepam in the short-term treatment of patients with generalised anxiety disorder. Eur Psychiatry. 18(4): 182-7. 2003. **KQ4E7b, KQ5E7b**
- 300. Hadjistavropoulos, HD, Peynenburg, V, et al. A randomized factorial trial of

- internet-delivered cognitive behavioural therapy: An 8-week program with or without extended support and booster lesson. Internet Interventions. 27: 100499. 2022. PMID: 35198410. dx.doi.org/10.1016/j.invent.2022.10049 9 KQ4E4, KQ5E4
- 301. Hall, J, Kellett, S, et al. Efficacy of Cognitive Behavioral Therapy for Generalized Anxiety Disorder in Older Adults: Systematic Review, Meta-Analysis, and Meta-Regression.

 American Journal of Geriatric Psychiatry. 24(11): 1063-1073. 2016. PMID: 27687212. dx.doi.org/10.1016/j.jagp.2016.06.006 KQ4E10a, KQ5E10a
- 302. Hamilton, J, Saxon, D, et al. A randomized, controlled pilot study of cognitive analytic therapy for stressed pregnant women with underlying anxiety and depression in a routine health service setting. Clin Psychol Psychother. 28(2): 394-408. 2021. dx.doi.org/10.1002/cpp.2520 KQ4E11, KQ5E11
- 304. Harada, Eiji, Schacht, Alexander, et al. Efficacy comparison of duloxetine and SSRIs at doses approved in Japan. Neuropsychiatric Disease and Treatment 11: 115-23. 2015. **KQ4E10a, KQ5E5**
- 305. Harnod, T, Wang, YC, et al. Association between use of short-acting benzodiazepines and migraine occurrence: a nationwide population-based case-control study. Curr Med Res Opin. 33(3): 511-517. 2017. **KQ4E3**, **KQ5E7**

- 306. Hassanian, MoghaddamH, Sarjami, S, et al. Postcards in Persia: randomised controlled trial to reduce suicidal behaviours 12 months after hospital-treated self-poisoning. Br J Psychiatry. 198: 309-316. 2011. PMID: 21343332. KQ4E2a, KQ5E2a
- 307. Hatcher, S, Sharon, C, et al. Problemsolving therapy for people who present to hospital with self-harm: Zelen randomised controlled trial. Br J Psychiatry. 199: 310-316. 2011. PMID: 21816868. **KQ4E2b, KQ5E2b**
- 308. Hatcher, S, Sharon, C, et al. The ACCESS study: Zelen randomised controlled trial of a package of care for people presenting to hospital after self-harm. Br J Psychiatry. 206(3): 229-36. 2015. PMID: 25614531. dx.doi.org/10.1192/bjp.bp.113.135780 KQ4E2b, KQ5E2b
- 309. Hawton, K, McKeown, S, et al. Evaluation of out-patient counselling compared with general practitioner care following overdoses. Psychol Med. 17(3): 751-761. 1987. PMID: 2819914. **KQ4E2b, KQ5E2b**
- 310. Hayes, RM, Wu, P, et al. Maternal antidepressant use and adverse outcomes: a cohort study of 228,876 pregnancies. [Erratum appears in Am J Obstet Gynecol. 2013 Apr;208(4):326]. Am J Obstet Gynecol. 207(1): 49-49. 2012. PMID: 22727349. KQ4E3, KQ5E3a
- 311. Hazell, PL, Martin, G, et al. Group therapy for repeated deliberate self-harm in adolescents: failure of replication of a randomized trial. J Am Acad Child Adolesc Psychiatry. 48: 662-670. 2009. **KQ4E7a, KQ5E7a**
- 312. He, H, Xiang, Y, et al. Comparative efficacy and acceptability of first-line drugs for the acute treatment of generalized anxiety disorder in adults: A network meta-analysis. J Psychiatr Res. 118: 21-30. 2019. **KQ4E10a, KQ5E10a**

- 313. He, H, Wang, W, et al. Efficacy and tolerability of different doses of three new antidepressants for treating major depressive disorder: A PRISMA-compliant meta-analysis. J Psychiatr Res. 96: 247-259. 2018. PMID: 29127931. dx.doi.org/10.1016/j.jpsychires.2017.10. 018 **KQ4E10a**, **KQ5E10a**
- 314. Health Quality, Ontario. Internet-Delivered Cognitive Behavioural Therapy for Major Depression and Anxiety Disorders: A Health Technology Assessment. Ont Health Technol Assess Ser. 19(6): 1-199. 2019. KQ4E10a, KQ5E10a
- 315. Health Quality, Ontario. Psychotherapy for Major Depressive Disorder and Generalized Anxiety Disorder: A Health Technology Assessment. Ont Health Technol Assess Ser. 17(15): 1-167. 2017. **KQ4E10a, KQ5E5**
- 316. Healy, D, Le Noury, J, et al. Links between serotonin reuptake inhibition during pregnancy and neurodevelopmental delay/spectrum disorders: A systematic review of epidemiological and physiological evidence. International Journal of Risk & Safety in Medicine. 28(3): 125-41. 2016. PMID: 27662278. dx.doi.org/10.3233/JRS-160726 KQ4E5, KQ5E10a
- 317. Heeren, A, Mogoase, C, et al. Attention bias modification for social anxiety: A systematic review and meta-analysis. Clin Psychol Rev. 40: 76-90. 2015. **KQ4E10a, KQ5E5**
- 318. Heh, SS, Fu, YY. Effectiveness of informational support in reducing the severity of postnatal depression in Taiwan. J Adv Nurs. 42(1): 30-36. 2003. PMID: 12641809. **KQ4E3a**, **KQ5E3a**
- 319. Heinz, MV, Price, GD, et al.Association of Selective SerotoninReuptake Inhibitor Use With AbnormalPhysical Movement Patterns as Detected

- Using a Piezoelectric Accelerometer and Deep Learning in a Nationally Representative Sample of Noninstitutionalized Persons in the US. JAMA Network Open. 5(4): e225403. 2022. PMID: 35389502. dx.doi.org/10.1001/jamanetworkopen.20 22.5403 **KQ4E5, KQ5E5**
- 320. Heller, HM, Hoogendoorn, AW, et al. The Effectiveness of a Guided Internet-Based Tool for the Treatment of Depression and Anxiety in Pregnancy (MamaKits Online): Randomized Controlled Trial. J Med Internet Res. 22(3): e15172. 2020. **KQ4E7b**, **KQ5E7b**
- 321. Heller, Hm, Hoogendoorn, Aw, et al. The effectiveness of a guided Internet-based tool for the treatment of depression and anxiety in pregnancy (Mamakits online): randomized controlled trial. J Med Internet Res. 22(3). 2020. https://dx.doi.org/10.2196/15172 KQ4E7b, KQ5E7b
- 322. Heller, HM, Ravelli, ACJ, et al. Increased postpartum haemorrhage, the possible relation with serotonergic and other psychopharmacological drugs: a matched cohort study. BMC Pregnancy Childbirth. 17(1): 166. 2017. PMID: 28577352. dx.doi.org/10.1186/s12884-017-1334-4 KQ4E3, KQ5E3a
- 323. Hellerstein, DJ, Flaxer, J. Vilazodone for the treatment of major depressive disorder: an evidence-based review of its place in therapy. Core Evid. 10: 49-62. 2015. PMID: 25945081. dx.doi.org/10.2147/CE.S54075

KQ4E10a, KQ5E10a

324. Hengartner, MP, Jakobsen, JC, et al. Efficacy of new-generation antidepressants assessed with the Montgomery-Asberg Depression Rating Scale, the gold standard clinician rating scale: A meta-analysis of randomised placebo-controlled trials. PLoS ONE

- [Electronic Resource]. 15(2): e0229381. 2020. PMID: 32101579. dx.doi.org/10.1371/journal.pone.022938 1 **KQ4E10a, KQ5E5**
- 325. Henssler, J, Kurschus, M, et al. Long-Term Acute-Phase Treatment With Antidepressants, 8 Weeks and Beyond: A Systematic Review and Meta-Analysis of Randomized, Placebo-Controlled Trials. J Clin Psychiatry. 79(1). 2018. PMID: 28068463. dx.doi.org/10.4088/JCP.15r10545 KQ4E10a, KQ5E10a
- 326. Hieronymus, F, Lisinski, A, et al. Multiple possible inaccuracies cast doubt on a recent report suggesting selective serotonin reuptake inhibitors to be toxic and ineffective. Acta Neuropsychiatr. 30(5): 244-250. 2018. PMID: 28718394. dx.doi.org/10.1017/neu.2017.23 KQ4E5, KQ5E10a
- 327. Hill, LL, Lauzon, VL, et al. Depression, antidepressants and driving safety. Injury Epidemiology. 4(1): 10. 2017. PMID: 28367591. dx.doi.org/10.1186/s40621-017-0107-x KQ4E11, KQ5E11
- 328. Hirsch, CR, Krahe, C, et al. Internet-delivered interpretation training reduces worry and anxiety in individuals with generalized anxiety disorder: A randomized controlled experiment. J Consult Clin Psychol. 89(7): 575-589. 2021. PMID: 34383532. dx.doi.org/10.1037/ccp0000660 KQ4E7b, KQ5E7b
- 329. Hoermann, S, McCabe, KL, et al.
 Application of Synchronous Text-Based
 Dialogue Systems in Mental Health
 Interventions: Systematic Review. J
 Med Internet Res. 19(8): e267. 2017.
 PMID: 28784594.
 dx.doi.org/10.2196/jmir.7023

KQ4E10a, KQ5E5

330. Hofmann, SG, Curtiss, J, et al. Effect of treatments for depression on quality of

- life: a meta-analysis. Cogn Behav Ther. 46(4): 265-286. 2017. PMID: 28440699. dx.doi.org/10.1080/16506073.2017.130 4445 **KQ4E10a, KQ5E5**
- 331. Hofmann, SG, Wu, JQ, et al. Effect of pharmacotherapy for anxiety disorders on quality of life: a meta-analysis. Qual Life Res. 23(4): 1141-53. 2014. PMID: 24241771. https://dx.doi.org/10.1007/s11136-013-0573-8 KQ4E10a, KQ5E10a
- 332. Hogberg, GN, Bremberg, SG.
 Antidepressant medication might
 increase the risk of self-harm injuries:
 findings in 17 OECD countries. Eur J
 Public Health. 29(2): 365-367. 2019.
 KQ4E3, KQ5E5
- 333. Holden, JM, Sagovsky, R, et al.
 Counselling in a general practice setting:
 controlled study of health visitor
 intervention in treatment of postnatal
 depression. BMJ. 298(6668): 223-226.
 1989. PMID: 2493868. **KQ4E3a**, **KQ5E3a**
- 334. Holdsworth, Nicholas, Paxton, Roger, et al. Parallel evaluations of new guidance materials for anxiety and depression in primary care. J Ment Health. 5(2): 195-208. 1996. PMID: 9606206380. https://dx.doi.org/10.1080/09638239650037081 KQ4E4, KQ5E5
- 335. Honey, KL, Bennett, P, et al. A brief psycho-educational group intervention for postnatal depression. Br J Clin Psychol. 41(Pt 4): 405-409. 2002. PMID: 12437794. **KQ4E3a, KQ5E3a**
- 336. Hooley, JillM, Fox, KathrynR, et al. Novel online daily diary interventions for non-suicidal self-injury: A randomized controlled trial. Communicating with, about, and through self-harm: Scarred discourse. (): 37-56. 2021. **KQ4E1, KQ5E1**
- 337. Hooven, C, Walsh, E, et al. Promoting CARE: Including parents in youth suicide prevention. Fam Community

- Health. 35(3): 225-235. 2012. PMID: 22617413. **KQ4E7a, KQ5E7a**
- 338. Hopkinson, MD, Reavell, J, et al.
 Cognitive Behavioral Therapy for
 Depression, Anxiety, and Stress in
 Caregivers of Dementia Patients: A
 Systematic Review and Meta-Analysis.
 Gerontologist. 59(4): e343-e362. 2019.
 PMID: 29529290.
 dx.doi.org/10.1093/geront/gnx217
 KQ4E7, KQ5E7
- 339. Horowitz, JA, Bell, M, et al. Promoting responsiveness between mothers with depressive symptoms and their infants. J Nurs Scholarsh. 33(4): 323-329. 2001. PMID: 11775301. **KQ4E3a, KQ5E3a**
- 340. Huang, AX, Delucchi, K, et al. A systematic review and meta-analysis of psychotherapy for late-life depression. American Journal of Geriatric Psychiatry. 23(3): 261-73. 2015. PMID: 24856580. dx.doi.org/10.1016/j.jagp.2014.04.003 KO4E10a, KO5E5
- 341. Huang, J, Nigatu, YT, et al.
 Interventions for common mental health problems among university and college students: A systematic review and meta-analysis of randomized controlled trials. J Psychiatr Res. 107: 1-10. 2018.

 KQ4E10a, KQ5E10a
- 342. Huang, Qunlian, Zhong, Xiaoyan, et al. Efficacy and safety of multiple doses of levomilnacipran extended-release for the treatment of major depressive disorder. Neuropsychiatric Disease and Treatment 12: 2707-2714. 2016. **KQ4E10a**, **KQ5E10a**
- 343. Huang, R, Yang, D, et al. The short- and long-term effectiveness of mother-infant psychotherapy on postpartum depression: A systematic review and meta-analysis. J Affect Disord. 260: 670-679. 2020. **KQ4E10a, KQ5E5**
- 344. Huguet, A, Miller, A, et al. A systematic review and meta-analysis on the efficacy of Internet-delivered behavioral

- activation. J Affect Disord. 235: 27-38. 2018. **KQ4E10a, KQ5E10a**
- 345. Huguet, A, Rao, S, et al. A Systematic Review of Cognitive Behavioral Therapy and Behavioral Activation Apps for Depression. PLoS ONE [Electronic Resource]. 11(5): e0154248. 2016. PMID: 27135410. dx.doi.org/10.1371/journal.pone.015424 8 KQ4E10a, KQ5E5
- 346. Huybrechts, KF, Palmsten, K, et al. Antidepressant use in pregnancy and the risk of cardiac defects. N Engl J Med. 370(25): 2397-2407. 2014. PMID: 24941178. **KQ4E3, KQ5E3a**
- 347. Ilgen, Ma, Price, Am, et al. Encouraging the use of the Veterans Crisis Line among high-risk Veterans: a randomized trial of a Crisis Line Facilitation intervention. J Psychiatr Res. 154: 159-166. 2022. https://dx.doi.org/10.1016/j.jpsychires.2 022.07.047 KQ4E2b, KQ5E2b
- 348. Ionescu, Df, Canuso, Cm, et al. P.607
 Esketamine nasal spray for rapid
 reduction of major depressive disorder
 symptoms in patients at imminent risk
 for suicide: ASPIRE-2 study. Eur
 Neuropsychopharmacol. 29: S414-s415.
 2019.
 https://dx.doi.org/10.1016/j.euroneuro.2
 019.09.591 KQ4E14, KQ5E14
- 349. Ionescu, DF, Fu, DJ, et al. Esketamine Nasal Spray for Rapid Reduction of Depressive Symptoms in Patients With Major Depressive Disorder Who Have Active Suicide Ideation With Intent: Results of a Phase 3, Double-Blind, Randomized Study (ASPIRE II). International Journal of Neuropsychopharmacology. 24(1): 22-31. 2021. dx.doi.org/10.1093/ijnp/pyaa068 KQ4E2b, KQ5E2b
- 350. Jacobsen, PL, Mahableshwarkar, AR, et al. Treatment-emergent sexual dysfunction in randomized trials of

- vortioxetine for major depressive disorder or generalized anxiety disorder: a pooled analysis. CNS Spectr. 21(5): 367-378. 2016. PMID: 26575433. **KO4E5, KO5E10a**
- 351. Jakobsen, JC, Gluud, C, et al. Should antidepressants be used for major depressive disorder?. BMJ Evidence based Medicine. 25(4): 130. 2019. PMID: 31554608. dx.doi.org/10.1136/bmjebm-2019-111238 KQ4E11, KQ5E11
- 352. Jakubovski, E, Johnson, JA, et al. Systematic review and meta-analysis: Dose-response curve of SSRIs and SNRIs in anxiety disorders. Depress Anxiety. 36(3): 198-212. 2019. **KQ4E11, KQ5E11**
- 353. Jakubovski, E, Varigonda, AL, et al. Systematic Review and Meta-Analysis: Dose-Response Relationship of Selective Serotonin Reuptake Inhibitors in Major Depressive Disorder. Am J Psychiatry. 173(2): 174-83. 2016. PMID: 26552940. dx.doi.org/10.1176/appi.ajp.2015.15030 331 KQ4E11, KQ5E11
- 354. Jarde, A, Morais, M, et al. Does non-pharmacological therapy for antenatal depression reduce risks for the infant?. Arch Womens Ment Health. 19(3): 549-552. 2016. **KQ4E4**, **KQ5E4**
- 355. Jayasekara, R, Procter, N, et al.
 Cognitive behavioural therapy for older adults with depression: a review. J Ment Health. 24(3): 168-71. 2015. **KQ4E10a**, **KQ5E5**
- 356. Jayasinghe, N, Finkelstein-Fox, L, et al. Systematic Review of the Clinical Application of Exposure Techniques to Community-Dwelling Older Adults with Anxiety. Clin Gerontol. 40(3): 141-158. 2017. PMID: 28452667. dx.doi.org/10.1080/07317115.2017.129 1546 KQ4E10a, KQ5E5
- 357. Jensen, HM, Gron, R, et al. The effects of maternal depression and use of

- antidepressants during pregnancy on risk of a child small for gestational age. Psychopharmacology (Berl). 228(2): 199-205. 2013. PMID: 23455598. **KQ4E3, KQ5E3a**
- 358. Ji, JL, Baee, S, et al. Multi-session online interpretation bias training for anxiety in a community sample. Behav Res Ther. 142: 103864. 2021. PMID: 33966880. dx.doi.org/10.1016/j.brat.2021.103864 KQ4E7b, KQ5E7b
- 359. Jia, Y, Wang, X, et al. Relaxation Therapy for Depression: An Updated Meta-analysis. J Nerv Ment Dis. 208(4): 319-328. 2020. **KQ4E10a, KQ5E5**
- 360. Jia, Y, Li, M, et al. Morita therapy for depression in adults: A systematic review and meta-analysis. Psychiatry Res. 269: 763-771. 2018. PMID: 30380592. dx.doi.org/10.1016/j.psychres.2018.08.1 08 KQ4E10a, KQ5E10a
- 361. Johnsen, TJ, Friborg, O. The effects of cognitive behavioral therapy as an anti-depressive treatment is falling: A meta-analysis. Psychol Bull. 141(4): 747-68. 2015. **KQ4E10a**, **KQ5E10a**
- 362. Johnsen, TomJ, Thimm, JensC. A metaanalysis of group cognitive—behavioral therapy as an antidepressive treatment: Are we getting better?. Canadian Psychology/Psychologie canadienne. 59(1): 15-30. 2018. **KQ4E10a**, **KQ5E10a**
- 363. Johnson, LL, O'Connor, SS, et al.
 Evaluation of Structured Assessment
 and Mediating Factors of SuicideFocused Group Therapy for Veterans
 Recently Discharged from Inpatient
 Psychiatry. Archives of Suicide
 Research. 23(1): 15-33. 2019. KQ4E2b,
 KQ5E2b
- 364. Jones, Shannon Leigh. An efficacy trial of therapist-assisted internet-delivered cognitive-behaviour therapy for older adults with generalized anxiety.

- Dissertation Abstracts International: Section B: The Sciences and Engineering. 82(7-B): No Pagination Specified. 2021. **KQ4E7b**, **KQ5E7b**
- 365. Joseph, KS, Sheehy, O, et al. Can drug effects explain the recent temporal increase in atonic postpartum haemorrhage? Paediatr Perinat Epidemiol. 29(3): 220-31. 2015. PMID: 25847112. dx.doi.org/10.1111/ppe.12190 KQ4E3, KQ5E3a
- 366. Josephine, K, Josefine, L, et al. Internetand mobile-based depression interventions for people with diagnosed depression: A systematic review and meta-analysis. J Affect Disord. 223: 28-40. 2017. **KQ4E10a, KQ5E5**
- 367. Jou, Joan. Personality traits as predictors of treatment response in a randomized controlled trial of cognitive behavioral therapy for social anxiety disorder.

 Dissertation Abstracts International:
 Section B: The Sciences and
 Engineering. 79(1-B(E)): No Pagination Specified. 2018. **KQ4E1**, **KQ5E1**
- 368. Kamenov, K, Twomey, C, et al. The efficacy of psychotherapy, pharmacotherapy and their combination on functioning and quality of life in depression: a meta-analysis. Psychol Med. 47(3): 414-425. 2017. PMID: 27780478. dx.doi.org/10.1017/S003329171600277 4 KQ4E10a, KQ5E10a
- 369. Kampmann, IL, Emmelkamp, PM, et al. Meta-analysis of technology-assisted interventions for social anxiety disorder. J Anxiety Disord. 42: 71-84. 2016. PMID: 27376634. https://dx.doi.org/10.1016/j.janxdis.2016.06.007 KQ4E10a, KQ5E10a
- 370. Kapur, N, Gunnell, D, et al. Messages from Manchester: pilot randomised controlled trial following self-harm. Br J Psychiatry. 203(1): 73-4. 2013. PMID: 23818535.

- dx.doi.org/10.1192/bjp.bp.113.126425 **KQ4E2b, KQ5E2b**
- 371. Karyotaki, E, Smit, Y, et al. The Long-Term Efficacy of Acute-Phase Psychotherapy for Depression: A Meta-Analysis of Randomized Trials. Depress Anxiety. 33(5): 370-83. 2016. KQ4E10a, KQ5E5
- 372. Kasper, S, Herman, B, et al. Efficacy of pregabalin and venlafaxine-XR in generalized anxiety disorder: results of a double-blind, placebo-controlled 8-week trial. Int Clin Psychopharmacol. 24(2): 87-96. 2009. **KQ4E7b, KQ5E7b**
- 373. Kayrouz, R, Dear, BF, et al. Metaanalysis of the efficacy and acceptability of cognitive-behavioural therapy for Arab adult populations experiencing anxiety, depression or post-traumatic stress disorder. Cogn Behav Ther. 47(5): 412-430. 2018. **KQ4E10a**, **KQ5E10a**
- 374. Kelson, J, Rollin, A, et al. Internet-Delivered Acceptance and Commitment Therapy for Anxiety Treatment: Systematic Review. J Med Internet Res. 21(1): e12530. 2019. **KQ4E10a**, **KQ5E10a**
- 375. Kemp, JoshuaJ. Examining dropout rates during cognitive and exposure-based treatments for anxiety: A meta-analytic approach. Dissertation Abstracts International: Section B: The Sciences and Engineering. 78(3-B(E)): No Pagination Specified. 2017. **KQ4E5**, **KQ5E10a**
- 376. Kessler, RC, Chalker, SA, et al. A
 Preliminary Precision Treatment Rule
 for Remission of Suicide Ideation.
 Suicide Life Threat Behav. 50(2): 558572. 2020.
 dx.doi.org/10.1111/sltb.12609 KQ4E5,
 KQ5E5
- 377. Khoo, AL, Zhou, HJ, et al. Network Meta-Analysis and Cost-Effectiveness Analysis of New Generation Antidepressants. CNS Drugs. 29(8): 695-712, 2015, PMID: 26293743.

- dx.doi.org/10.1007/s40263-015-0267-6 **KQ4E10a, KQ5E10a**
- 378. Kilbourne, AM, Li, D, et al. Pilot randomized trial of a cross-diagnosis collaborative care program for patients with mood disorders. Depress Anxiety. 30(2): 116-22. 2013. **KQ4E3a**, **KQ5E3a**
- 379. Kim, HS, Kim, EJ. Effects of Relaxation Therapy on Anxiety Disorders: A Systematic Review and Meta-analysis. Arch Psychiatr Nurs. 32(2): 278-284. 2018. PMID: 29579524. dx.doi.org/10.1016/j.apnu.2017.11.015 KQ4E10a, KQ5E10a
- 380. King, CA, Klaus, N, et al. The Youth-Nominated Support Team-Version II for suicidal adolescents: A randomized controlled intervention trial. J Consult Clin Psychol. 77(5): 880-893. 2009. PMID: 19803568. **KQ4E7a**, **KQ5E7a**
- 381. Kirkham, JG, Choi, N, et al. Metaanalysis of problem solving therapy for the treatment of major depressive disorder in older adults. Int J Geriatr Psychiatry. 31(5): 526-35. 2016. **KQ4E10a, KQ5E5**
- 382. Kishi, T, Sakuma, K, et al. Vortioxetine vs placebo in major depressive disorder: A systematic review and meta-analysis of double-blind, randomized, placebocontrolled, phase 3 trials in Japan. Psychiatry Clin Neurosci. 74(5): 330-332. 2020. **KQ4E10a, KQ5E5**
- 383. Kishita, N, Hammond, L, et al. Which interventions work for dementia family carers? An updated systematic review of randomized controlled trials of carer interventions. Int Psychogeriatr. 30(11): 1679-1696. 2018. **KQ4E7**, **KQ5E7**
- 384. Kishita, N, Laidlaw, K. Cognitive behaviour therapy for generalized anxiety disorder: Is CBT equally efficacious in adults of working age and older adults?. Clin Psychol Rev. 52: 124-136. 2017. **KQ4E10a, KQ5E5**

- 385. Kishita, N, Takei, Y, et al. A metaanalysis of third wave mindfulnessbased cognitive behavioral therapies for older people. Int J Geriatr Psychiatry. 32(12): 1352-1361. 2017. **KQ4E10a**, **KQ5E5**
- 386. Kjaersgaard, MI, Parner, ET, et al. Prenatal antidepressant exposure and risk of spontaneous abortion a population-based study. PLoS One. 8(8): e72095. 2013. PMID: 24015208. **KQ4E3, KQ5E3a**
- 387. Kladnitski, N, Smith, J, et al.
 Transdiagnostic internet-delivered CBT and mindfulness-based treatment for depression and anxiety: A randomised controlled trial. Internet Interventions. 20: 100310. 2020.
 dx.doi.org/10.1016/j.invent.2020.10031
 0 KQ4E7b, KQ5E7b
- 388. Klainin-Yobas, P, Oo, WN, et al. Effects of relaxation interventions on depression and anxiety among older adults: a systematic review. Aging Ment Health. 19(12): 1043-55. 2015. **KQ4E10a**, **KQ5E5**
- 389. Kleiboer, Annet, Donker, Tara, et al. A randomized controlled trial on the role of support in internet-based problem solving therapy for depression and anxiety. Behav Res Ther. 72: 63-71. 2015. **KQ4E7b, KQ5E7b**
- 390. Koesters, M, Ostuzzi, G, et al.
 Vortioxetine for depression in adults.
 Cochrane Database of Systematic
 Reviews. 7: CD011520. 2017. PMID:
 28677828.
 dx.doi.org/10.1002/14651858.CD01152
 0.pub2 KQ4E10a, KQ5E10a
- 391. Kolovos, S, Kleiboer, A, et al. Effect of psychotherapy for depression on quality of life: meta-analysis. Br J Psychiatry. 209(6): 460-468. 2016. PMID: 27539296. https://dx.doi.org/10.1192/bjp.bp.115.17 5059 KQ4E10a, KQ5E10a

- 392. Koponen, H, Allgulander, C, et al. Efficacy of duloxetine for the treatment of generalized anxiety disorder: implications for primary care physicians. Prim Care Companion J Clin Psychiatry. 9(2): 100-7. 2007. PMID: 17607331. https://dx.doi.org/10.4088/pcc.v09n0203 KQ4E7b, KQ5E7b
- 393. Koszycki, D, Guérin, E, et al.
 Randomized trial of cognitive behaviour group therapy and a mindfulness-based intervention for social anxiety disorder: preliminary findings. Clin Psychol Psychother. 28(1): 200-218. 2021. https://dx.doi.org/10.1002/cpp.2502
 KQ4E4, KQ5E4
- 394. Kozinszky, Z, Dudas, RB, et al. Can a brief antepartum preventive group intervention help reduce postpartum depressive symptomatology?.

 Psychother Psychosom. 81(2): 98-107. 2012. PMID: 22261988. **KQ4E3a**, **KO5E3a**
- 395. Kronstein, PD, Ishida, E, et al. Summary of findings from the FDA regulatory science forum on measuring sexual dysfunction in depression trials. J Clin Psychiatry. 76(8): 1050-9. 2015. PMID: 26335083. dx.doi.org/10.4088/JCP.14r09699 KO4E10a, KO5E10a
- 396. Kumar, V, Sattar, Y, et al. The Effectiveness of Internet-Based Cognitive Behavioral Therapy in Treatment of Psychiatric Disorders. Cureus. 9(8): e1626. 2017. PMID: 29098136. dx.doi.org/10.7759/cureus.1626

KQ4E10a, KQ5E5

397. Kuo, JR, Zeifman, RJ, et al. The moderating effects of anger suppression and anger expression on cognitive behavioral group therapy and mindfulness-based stress reduction among individuals with social anxiety disorder. J Affect Disord. 285: 127-135.

- 2021. dx.doi.org/10.1016/j.jad.2021.02.022 **KQ4E7b, KQ5E7b**
- 398. Lahoz, T, Hvid, M, et al. Preventing repetition of attempted suicide-III. The Amager Project, 5-year follow-up of a randomized controlled trial. Nord J Psychiatry. 70(7): 547-53. 2016. **KO4E2b, KO5E2b**
- 399. Lamb, T, Pachana, NA, et al. Update of Recent Literature on Remotely Delivered Psychotherapy Interventions for Anxiety and Depression.
 Telemedicine Journal & E-Health.
 25(8): 671-677. 2019. PMID: 30300082. dx.doi.org/10.1089/tmj.2018.0079
 KQ4E10a, KQ5E5
- 400. Lang, ArielJ. Brief intervention for cooccurring anxiety and depression in primary care: A pilot study. Int J Psychiatry Med. 33(2): 141-154. 2003. https://dx.doi.org/10.2190/4FM9-T915-L7E3-EFMX **KQ4E6**, **KQ5E5**
- 401. Laoutidis, ZG, Kioulos, KT.
 Desvenlafaxine for the acute treatment of depression: a systematic review and meta-analysis. Pharmacopsychiatry.
 48(6): 187-99. 2015. PMID: 26205685. dx.doi.org/10.1055/s-0035-1555879
 KO4E10a, KO5E10a
- 402. Lassen, D, Ennis, ZN, et al. First-Trimester Pregnancy Exposure to Venlafaxine or Duloxetine and Risk of Major Congenital Malformations: A Systematic Review. Basic Clin Pharmacol Toxicol. 118(1): 32-6. 2016. PMID: 26435496. dx.doi.org/10.1111/bcpt.12497 KQ4E5, KO5E10a
- 403. Lattie, EG, Adkins, EC, et al. Digital Mental Health Interventions for Depression, Anxiety, and Enhancement of Psychological Well-Being Among College Students: Systematic Review. J Med Internet Res. 21(7): e12869. 2019. KQ4E10a, KQ5E10a

- 404. Lau, Y, Htun, TP, et al. Therapist-Supported Internet-Based Cognitive Behavior Therapy for Stress, Anxiety, and Depressive Symptoms Among Postpartum Women: A Systematic Review and Meta-Analysis. J Med Internet Res. 19(4): e138. 2017. **KQ4E10a, KQ5E5**
- 405. Laurenzi, CA, Gordon, S, et al.
 Psychosocial interventions targeting
 mental health in pregnant adolescents
 and adolescent parents: a systematic
 review. Reprod Health. 17(1): 65. 2020.
 PMID: 32410710.
 dx.doi.org/10.1186/s12978-020-00913-y
 KQ4E7, KQ5E7
- 406. Lauterbach, E, Felber, W, et al. Adjunctive lithium treatment in the prevention of suicidal behaviour in depressive disorders: a randomised, placebo-controlled, 1-year trial. Acta Psychiatr Scand. 118(6): 469-479. 2008. PMID: 18808400. **KQ4E2b, KQ5E2b**
- 407. Lee, EW, Denison, FC, et al. Web-based interventions for prevention and treatment of perinatal mood disorders: a systematic review. BMC Pregnancy Childbirth. 16: 38. 2016. PMID: 26928898. dx.doi.org/10.1186/s12884-016-0831-1 KO4E10a, KO5E10a
- 408. Lee, M, Ryoo, JH, et al. Effective interventions for depressive symptoms among caregivers of people with dementia: A systematic review and meta-analysis. Dementia. 19(7): 2368-2398. 2020. PMID: 30638044. dx.doi.org/10.1177/1471301218822640 KQ4E10a, KQ5E5
- 409. Leger, J, Letourneau, N. New mothers and postpartum depression: a narrative review of peer support intervention studies. Health Soc Care Community. 23(4): 337-48. 2015. PMID: 25346377. dx.doi.org/10.1111/hsc.12125

 KQ4E10a, KQ5E5
- 410. Lenz, A, Hall, Joseph, et al. Metaanalysis of group mindfulness-based

- cognitive therapy for decreasing symptoms of acute depression. Journal for Specialists in Group Work. 41(1): 44-70. 2016. **KQ4E10a, KQ5E5**
- 411. Lepola, U, Bergtholdt, B, et al. Controlled-release paroxetine in the treatment of patients with social anxiety disorder. J Clin Psychiatry. 65(2): 222-9. 2004. **KQ4E7b, KQ5E7b**
- 412. Lepola, UM, Wade, AG, et al. A controlled, prospective, 1-year trial of citalopram in the treatment of panic disorder. J Clin Psychiatry. 59(10): 528-34. 1998. KQ4E7b, KQ5E7b
- 413. Lever Taylor, B, Cavanagh, K, et al.
 The Effectiveness of Mindfulness-Based
 Interventions in the Perinatal Period: A
 Systematic Review and Meta-Analysis.
 PLoS ONE [Electronic Resource].
 11(5): e0155720. 2016. PMID:
 27182732.
 dx.doi.org/10.1371/journal.pone.015572
 0 KQ4E10a, KQ5E5
- 414. Li, G, Wang, X, et al. The efficacy and safety of 10 mg vortioxetine in the treatment of major depressive disorder: a meta-analysis of randomized controlled trials. Neuropsychiatr Dis Treat. 12: 523-31. 2016. PMID: 27013879. dx.doi.org/10.2147/NDT.S103173 KO4E5, KO5E10a
- 415. Li, SYH, Bressington, D. The effects of mindfulness-based stress reduction on depression, anxiety, and stress in older adults: A systematic review and metaanalysis. Int J Ment Health Nurs. 28(3): 635-656. 2019. KQ4E10a, KQ5E10a
- 416. Li, W, Li, W, et al. Appraisal of the methodological quality and summary of the findings of systematic reviews on the relationship between SSRIs and suicidality. Shanghai Jingshen Yixue. 26(5): 248-58. 2014. PMID: 25477718. dx.doi.org/10.11919/j.issn.1002-0829.214080 **KQ4E5**, **KQ5E10a**

- 417. Li, X, Hou, Y, et al. Efficacy and tolerability of paroxetine in adults with social anxiety disorder: A meta-analysis of randomized controlled trials.

 Medicine (Baltimore). 99(14): e19573.
 2020. PMID: 32243377.
 dx.doi.org/10.1097/MD.0000000000019
 573 KQ4E10a, KQ5E10a
- 418. Li, X, Zhu, L, et al. Efficacy and tolerability of short-term duloxetine treatment in adults with generalized anxiety disorder: A meta-analysis. PLoS ONE [Electronic Resource]. 13(3): e0194501. 2018. PMID: 29558528. dx.doi.org/10.1371/journal.pone.019450 1 KQ4E10a, KQ5E10a
- 419. Li, X, Zhu, L, et al. Short-term efficacy and tolerability of venlafaxine extended release in adults with generalized anxiety disorder without depression: A meta-analysis. PLoS ONE [Electronic Resource]. 12(10): e0185865. 2017. PMID: 28982121. dx.doi.org/10.1371/journal.pone.018586 5 KQ4E10a, KQ5E10a
- 420. Liebowitz, MR, Asnis, G, et al. A double-blind, placebo-controlled, parallel-group, flexible-dose study of venlafaxine extended release capsules in adult outpatients with panic disorder. J Clin Psychiatry. 70(4): 550-61. 2009. **KQ4E7b, KQ5E7b**
- 421. Liebowitz, MR, Careri, J, et al.
 Vortioxetine versus placebo in major
 depressive disorder comorbid with
 social anxiety disorder. Depress
 Anxiety. 34(12): 1164-1172. 2017.
 KQ4E7b, KQ5E7b
- 422. Liebowitz, MR, Mangano, RM, et al. A randomized controlled trial of venlafaxine extended release in generalized social anxiety disorder. J Clin Psychiatry. 66(2): 238-47. 2005. **KQ4E7b, KQ5E7b**
- 423. Liebowitz, MR, Gelenberg, AJ, et al. Venlafaxine extended release vs placebo and paroxetine in social anxiety

- disorder. Arch Gen Psychiatry. 62(2): 190-8. 2005. PMID: 15699296. https://dx.doi.org/10.1001/archpsyc.62.2 .190 KQ4E7b, KQ5E7b
- 424. Lin, PZ, Xue, JM, et al. Effectiveness of self-help psychological interventions for treating and preventing postpartum depression: a meta-analysis. Arch Womens Ment Health. 21(5): 491-503. 2018. **KQ4E10a**, **KQ5E10a**
- 425. Lin, YC, Liu, SI, et al. Brief Cognitive-based Psychosocial Intervention and Case Management for Suicide Attempters Discharged from the Emergency Department in Taipei, Taiwan: A Randomized Controlled Study. Suicide & Life Threatening Behavior. 50(3): 688-705. 2020. PMID: 32067261. dx.doi.org/10.1111/sltb.12626

KQ4E2b, KQ5E2b

- 426. Linardon, J, Cuijpers, P, et al. The efficacy of app-supported smartphone interventions for mental health problems: a meta-analysis of randomized controlled trials. World Psychiatry. 18(3): 325-336. 2019. PMID: 31496095. dx.doi.org/10.1002/wps.20673 KQ4E7, KQ5E7
- 427. Linde, K, Kriston, L, et al. Efficacy and acceptability of pharmacological treatments for depressive disorders in primary care: systematic review and network meta-analysis. Ann Fam Med. 13(1): 69-79. 2015. PMID: 25583895. dx.doi.org/10.1370/afm.1687 KQ4E10a, KQ5E10a
- 428. Linde, K, Rucker, G, et al. Comparative effectiveness of psychological treatments for depressive disorders in primary care: network meta-analysis. BMC Fam Pract. 16: 103. 2015. PMID: 26286590. dx.doi.org/10.1186/s12875-015-0314-x KQ4E10a, KQ5E10a
- 429. Linde, K, Sigterman, K, et al. Effectiveness of psychological

- treatments for depressive disorders in primary care: systematic review and meta-analysis. Ann Fam Med. 13(1): 56-68. 2015. PMID: 25583894. dx.doi.org/10.1370/afm.1719 **KQ4E10a, KQ5E5**
- 430. Lindegaard, T, Seaton, F, et al. Internet-based cognitive behavioural therapy for depression and anxiety among Arabic-speaking individuals in Sweden: a pilot randomized controlled trial. Cogn Behav Ther. 50(1): 47-66. 2021. dx.doi.org/10.1080/16506073.2020.177 1414 **KQ4E7b, KQ5E7b**
- 431. Linehan, MM, Armstrong, HE, et al. Cognitive-behavioral treatment of chronically parasuicidal borderline patients. Mindfulness: Clinical applications of mindfulness and acceptance: Specific interventions for psychiatric, behavioural, and physical health conditions. III (pp. 90-102). xii, 648. 2017. **KQ4E14**, **KQ5E14**
- 432. Linehan, MM, Armstrong, HE, et al. Cognitive-behavioral treatment of chronically parasuicidal borderline patients. Arch Gen Psychiatry. 48(12): 1060-1064. 1991. PMID: 1845222. KQ4E11, KQ5E11
- 433. Linetzky, M, Pergamin-Hight, L, et al. Quantitative evaluation of the clinical efficacy of attention bias modification treatment for anxiety disorders. Depress Anxiety. 32(6): 383-91. 2015. KQ4E10a, KQ5E5
- 434. Liu, Haining, Li, Xianwen, et al. Effects of cognitive bias modification on social anxiety: A meta-analysis. PLoS ONE 12(4). 2017. **KQ4E10a, KQ5E5**
- 435. Liu, X, Li, X, et al. Efficacy and tolerability of fluvoxamine in adults with social anxiety disorder: A meta-analysis. Medicine (Baltimore). 97(28): e11547. 2018. PMID: 29995828. dx.doi.org/10.1097/MD.0000000000011 547 KQ4E10a, KQ5E10a

- 436. Lo, HermanH, Ng, Siu Man, et al. Evaluating compassion-mindfulness therapy for recurrent anxiety and depression: A randomized control trial. Res Soc Work Pract. 25(6): 715-725. 2015. **KQ4E7, KQ5E7**
- 437. Locher, C, Kossowsky, J, et al.
 Moderation of antidepressant and
 placebo outcomes by baseline severity
 in late-life depression: A systematic
 review and meta-analysis. J Affect
 Disord. 181: 50-60. 2015. PMID:
 25917293.
 dx.doi.org/10.1016/j.jad.2015.03.062
 KQ4E10a, KQ5E10a
- 438. Londborg, PD, Wolkow, R, et al. Sertraline in the treatment of panic disorder. A multi-site, double-blind, placebo-controlled, fixed-dose investigation. Br J Psychiatry. 173: 54-60. 1998. **KQ4E7b**, **KQ5E7b**
- 439. Loo Gee, B, Griffiths, KM, et al. Effectiveness of mobile technologies delivering Ecological Momentary Interventions for stress and anxiety: a systematic review. Journal of the American Medical Informatics Association. 23(1): 221-9. 2016. PMID: 25997643. dx.doi.org/10.1093/jamia/ocv043 KQ4E10a, KQ5E5
- 440. Lopez-Lopez, JA, Davies, SR, et al. The process and delivery of CBT for depression in adults: a systematic review and network meta-analysis. Psychol Med. 49(12): 1937-1947. 2019. PMID: 31179960. dx.doi.org/10.1017/S003329171900120 X KQ4E10a, KQ5E5
- 441. Loughnan, S. Regaining MUMentum: findings from two randomized controlled trials evaluating brief internet cognitive behavioral therapy for perinatal distress, anxiety, and depression. Arch Womens Ment Health. 22(5): 682. 2019. **KQ4E7b, KQ5E7b**

- 442. Loughnan, SA, Butler, C, et al. A randomised controlled trial of 'MUMentum postnatal': Internet-delivered cognitive behavioural therapy for anxiety and depression in postpartum women. Behav Res Ther. 116: 94-103. 2019. **KQ4E14, KQ5E14**
- 443. Loughnan, SA, Joubert, AE, et al. Internet-delivered psychological interventions for clinical anxiety and depression in perinatal women: a systematic review and meta-analysis. Arch Womens Ment Health. 22(6): 737-750. 2019. **KQ4E10a**, **KQ5E10a**
- 444. Loughnan, SA, Sie, A, et al. A randomized controlled trial of 'MUMentum Pregnancy': Internet-delivered cognitive behavioral therapy program for antenatal anxiety and depression. J Affect Disord. 243: 381-390. 2019. **KQ4E7b**, **KQ5E7b**
- 445. Loughnan, SA, Wallace, M, et al. A systematic review of psychological treatments for clinical anxiety during the perinatal period. Arch Womens Ment Health. 21(5): 481-490. 2018. **KQ4E10a, KQ5E10a**
- 446. Louik, C, Kerr, S, et al. First-trimester exposure to bupropion and risk of cardiac malformations.
 Pharmacoepidemiol Drug Saf. 23(10): 1066-1075. 2014. PMID: 24920293.
 KQ4E3, KQ5E3a
- 447. Lowndes, TA, Egan, SJ, et al. Efficacy of brief guided self-help cognitive behavioral treatment for perfectionism in reducing perinatal depression and anxiety: a randomized controlled trial. Cogn Behav Ther. 48(2): 106-120. 2019. **KQ4E7b, KQ5E7b**
- 448. Lucock, M, Kirby, R, et al. A pragmatic randomized controlled trial of a guided self-help intervention versus a waiting list control in a routine primary care mental health service. Br J Clin Psychol. 50(3): 298-309. 2011. **KQ4E11**, **KQ5E11**

KQ4E10a, KQ5E10a

- 449. Luo, Y, Chaimani, A, et al. Visualizing the evolution of evidence: Cumulative network meta-analyses of new generation antidepressants in the last 40 years. Res Synth Methods. 12(1): 74-85. 2021. PMID: 32352639. dx.doi.org/10.1002/jrsm.1413
- 450. Lupattelli, Angela, Spigset, Olav, et al. Risk of vaginal bleeding and postpartum hemorrhage after use of antidepressants in pregnancy: A study from the Norwegian Mother and Child Cohort Study.. J Clin Psychopharmacol. 34(1): 143-148. 2014. PMID: 24135843.

KQ4E3, KQ5E3a

- 451. Maguire, PN, Clark, GI, et al. The efficacy of cognitive behavior therapy for the treatment of perinatal anxiety symptoms: A preliminary meta-analysis. J Anxiety Disord. 60: 26-34. 2018. **KQ4E10a, KQ5E5**
- 452. Mahableshwarkar, A, Jacobsen, P, et al. The Safety and tolerability profile of vortioxetine in the treatment of patients with major depressive disorder aged 65 years and older. American journal of geriatric psychiatry.. 22(3 suppl. 1): S143-s144. 2014. **KQ4E14**, **KQ5E14**
- 453. Mahableshwarkar, AR, Affinito, J, et al. Suicidal ideation and behavior in adults with major depressive disorder treated with vortioxetine: post hoc pooled analyses of randomized, placebocontrolled, short-term and open-label, long-term extension trials. CNS Spectr. 25(3): 352-362. 2020. PMID: 31199210. dx.doi.org/10.1017/S109285291900097 X KQ4E5, KQ5E10a
- 454. Mahmoodi, M, Bakhtiyari, M, et al. The comparison between CBT focused on perfectionism and CBT focused on emotion regulation for individuals with depression and anxiety disorders and dysfunctional perfectionism: a randomized controlled trial. Behav Cogn Psychother. 1-18. 2020.

- dx.doi.org/10.1017/S135246582000090 9 **KQ4E2a, KQ5E2a**
- 455. Maksimowski, Michael, Qayyum, Zheala. Initial severity and antidepressant benefits: A meta-analysis of data submitted to the food and drug administration. 50 studies every psychiatrist should know. 167-172. 2018. **KO4E10a, KO5E5**
- 456. Mallery, L, MacLeod, T, et al.
 Systematic review and meta-analysis of second-generation antidepressants for the treatment of older adults with depression: questionable benefit and considerations for frailty. BMC Geriatr. 19(1): 306. 2019. PMID: 31718566. dx.doi.org/10.1186/s12877-019-1327-4
 KQ4E10a, KQ5E10a
- 457. Maples-Keller, JL, Bunnell, BE, et al. The Use of Virtual Reality Technology in the Treatment of Anxiety and Other Psychiatric Disorders. Harv Rev Psychiatry. 25(3): 103-113. 2017. PMID: 28475502. dx.doi.org/10.1097/HRP.0000000000000000000138 KQ4E10a, KQ5E5
- 458. Marasinghe, RB, Edirippulige, S, et al. Effect of mobile phone-based psychotherapy in suicide prevention: a randomized controlled trial in Sri Lanka. J Telemed Telecare. 18(3): 151-5. 2012. PMID: 22362830. **KQ4E2b, KQ5E2b**
- 459. Marchesi, C, Ossola, P, et al. Clinical management of perinatal anxiety disorders: A systematic review. J Affect Disord. 190: 543-550. 2016. PMID: 26571104. dx.doi.org/10.1016/j.jad.2015.11.004 KQ4E10a, KQ5E10a
- 460. Maslej, MM, Furukawa, TA, et al. Individual Differences in Response to Antidepressants: A Meta-analysis of Placebo-Controlled Randomized Clinical Trials. JAMA Psychiatry. 78(5): 490-497. 2021. PMID: 33595620. doi.org/10.1001/jamapsychiatry.2020.45 64 KQ4E5, KQ5E5

- 461. Maslej, MM, Furukawa, TA, et al. Individual Differences in Response to Antidepressants: A Meta-analysis of Placebo-Controlled Randomized Clinical Trials. JAMA Psychiatry. 77(6): 607-617. 2020. PMID: 32074273. dx.doi.org/10.1001/jamapsychiatry.2019.4815 KQ4E13, KQ5E13
- 462. Mathiasen, K, Riper, H, et al. Internet-based CBT for social phobia and panic disorder in a specialised anxiety clinic in routine care: Results of a pilot randomised controlled trial. Internet Interventions. 4: 92-98. 2016. PMID: 30135794. dx.doi.org/10.1016/j.invent.2016.03.001 KQ4E11, KQ5E11
- 463. Mayo-Wilson, E, Montgomery, P. Media-delivered cognitive behavioural therapy and behavioural therapy (self-help) for anxiety disorders in adults. Cochrane Database of Systematic Reviews. (9). 2013. https://dx.doi.org/10.1002/14651858.CD 005330.pub4 KQ4E8, KQ5E8
- 464. McAuliffe, C, McLeavey, BC, et al. Group problem-solving skills training for self-harm: randomised controlled trial. Br J Psychiatry. 204: 383-90. 2014. PMID: 24434070. dx.doi.org/10.1192/bjp.bp.111.101816 KQ4E2b, KQ5E2b
- 465. McCall, WV, Benca, RM, et al.
 Reducing Suicidal Ideation Through
 Insomnia Treatment (REST-IT): A
 Randomized Clinical Trial. Am J
 Psychiatry. 176(11): 957-965. 2019.
 PMID: 31537089.
 dx.doi.org/10.1176/appi.ajp.2019.19030
 267 KQ4E4, KQ5E4
- 466. McDonagh, M, Matthews, A, et al. Treatment of depression during pregnancy and the postpartum period: A Systematic Review and Meta-Analysis. Obstetrics & Gynecology 124(3):p 526-534. https://doi.org/

- 10.1097/AOG.00000000000000410. 2014. **KQ4E5, KQ5E10a**
- 467. McFarquhar, T, Luyten, P, et al.
 Changes in interpersonal problems in
 the psychotherapeutic treatment of
 depression as measured by the Inventory
 of Interpersonal Problems: A systematic
 review and meta-analysis. J Affect
 Disord. 226: 108-123. 2018. KQ4E10a,
 KO5E5
- 468. McGregor, M, Coghlan, M, et al. The effect of physician-based cognitive behavioural therapy among pregnant women with depressive symptomatology: a pilot quasi-experimental trial. Early Interv Psychiatry. 8(4): 348-357. 2013. PMID: 23855406. **KQ4E3, KQ5E3a**
- 469. McIntyre, RS, Harrison, J, et al. The Effects of Vortioxetine on Cognitive Function in Patients with Major Depressive Disorder: A Meta-Analysis of Three Randomized Controlled Trials. International Journal of Neuropsychopharmacology. 19(10): 15. 2016. PMID: 27312740. dx.doi.org/10.1093/ijnp/pyw055 KQ4E10a, KQ5E10a
- 470. Meeker, AS, Herink, MC, et al. The safety and efficacy of vortioxetine for acute treatment of major depressive disorder: a systematic review and meta-analysis. Syst Rev. 4: 21. 2015. PMID: 25874839. dx.doi.org/10.1186/s13643-015-0001-y KQ4E10a, KQ5E10a
- 471. Meltzer-Brody, S, Colquhoun, H, et al. Efficacy of Brexanolone Injection in Subjects With Postpartum Depression With and Without Baseline Antidepressant Therapy: insights From an Integrated Analysis of Three Pivotal Trials. Biol Psychiatry. 85(10): S241. 2019. https://dx.doi.org/10.1016/j.biopsych.20 19.03.610 KQ4E14, KQ5E14
- 472. Menon, V, Rajan, TM, et al. Psychotherapeutic Applications of

- Mobile Phone-based Technologies: A Systematic Review of Current Research and Trends. Indian J Psychol Med. 39(1): 4-11. 2017. PMID: 28250552. dx.doi.org/10.4103/0253-7176.198956 **KQ4E10a, KQ5E10a**
- 473. Messiah, A, Notredame, CE, et al. Combining green cards, telephone calls and postcards into an intervention algorithm to reduce suicide reattempt (AlgoS): P-hoc analyses of an inconclusive randomized controlled trial. PLoS ONE [Electronic Resource]. 14(2): e0210778. 2019. PMID: 30707710. dx.doi.org/10.1371/journal.pone.021077 8 KQ4E2b, KQ5E2b
- 474. Meuldijk, D, Carlier, IV, et al. The clinical effectiveness of concise cognitive behavioral therapy with or without pharmacotherapy for depressive and anxiety disorders; a pragmatic randomized controlled equivalence trial in clinical practice. Contemp Clin Trials. 47: 131-8. 2016. PMID: 26762883. dx.doi.org/10.1016/j.cct.2015.12.021 KQ4E4a, KQ5E4a

475. Meyers, MA, Groh, CJ, et al. Depression screening and treatment in uninsured urban patients. Journal of the American Board of Family Medicine: JABFM. 27(4): 520-9. 2014. PMID: 25002006.

dx.doi.org/10.3122/jabfm.2014.04.1302 54 **KQ4E3a, KQ5E3a**

- 476. Mezzacappa, A, Lasica, PA, et al. Risk for Autism Spectrum Disorders According to Period of Prenatal Antidepressant Exposure: A Systematic Review and Meta-analysis. JAMA Pediatr. 171(6): 555-563. 2017. PMID: 28418571. dx.doi.org/10.1001/jamapediatrics.2017. 0124 KQ4E5, KQ5E10a
- 477. Michel, K, Valach, L, et al. A Novel
 Therapy for People Who Attempt
 Suicide and Why We Need New Models

- of Suicide. International Journal of Environmental Research & Public Health [Electronic Resource]. 14(3): 01. 2017. PMID: 28257071. dx.doi.org/10.3390/ijerph14030243 **KQ4E2b, KQ5E2b**
- 478. Milgrom, J, Holt, CJ, et al. Treating postnatal depressive symptoms in primary care: a randomised controlled trial of GP management, with and without adjunctive counselling. BMC Psychiatry. 11: 95. 2011. PMID: 21615968. **KQ4E3a, KQ5E3a**
- 479. Milgrom, J, Negri, LM, et al. A randomized controlled trial of psychological interventions for postnatal depression. Br J Clin Psychol. 44(Pt 4): 529-542. 2005. PMID: 16368032. **KQ4E3a, KQ5E3a**
- 480. Miller, M, Pate, V, et al. Antidepressant class, age, and the risk of deliberate self-harm: a propensity score matched cohort study of SSRI and SNRI users in the USA. CNS Drugs. 28(1): 79-88. 2014. PMID: 24146116. dx.doi.org/10.1007/s40263-013-0120-8 KQ4E3, KQ5E4
- 481. Miller, M, Swanson, SA, et al.
 Antidepressant dose, age, and the risk of deliberate self-harm. JAMA Intern Med. 174(6): 899-909. 2014. PMID: 24782035.
 dx.doi.org/10.1001/jamainternmed.2014
 - dx.doi.org/10.1001/jamainternmed.2014 .1053 **KQ4E3, KQ5E4**
- 482. Milner, A, Aitken, Z, et al. The relationship between an electronic mental health stigma campaign and suicidal thoughts and behaviours: a two-arm randomized controlled trial in the Australian construction industry. Health Promot Int. 35(3): 478-485. 2020. PMID: 31081030. dx.doi.org/10.1093/heapro/daz034 KQ4E7b, KQ5E7b
- 483. Mitchell, J, Goodman, J. Comparative effects of antidepressant medications and untreated major depression on

- pregnancy outcomes: a systematic review. Arch Womens Ment Health. 21(5): 505-516. 2018. **KQ4E5**, **KQ5E10a**
- 484. Mohlman, J, Gorenstein, EE, et al. Standard and enhanced cognitive-behavior therapy for late-life generalized anxiety disorder: two pilot investigations. Am J Geriatr Psychiatry. 11(1): 24-32. 2003. **KQ4E7b, KQ5E7b**
- 485. Molyneaux, Emma, Howard, LouiseM, et al. Antidepressant treatment for postnatal depression. Issues Ment Health Nurs. 38(2): 188-190. 2017. **KQ4E10a**, **KO5E10a**
- 486. Moore, LucyM, Carr, Alan, et al. Does group CBT for depression do what it says on the tin? A systemic review and meta-analysis of group CBT for depressed adults (2000-2016). Journal of Contemporary Psychotherapy: On the Cutting Edge of Modern Developments in Psychotherapy. 47(3): 141-152. 2017. **KO4E10a, KO5E5**
- 487. Morthorst, B, Krogh, J, et al. Effect of assertive outreach after suicide attempt in the AID (assertive intervention for deliberate self harm) trial: randomised controlled trial. BMJ. 345: e4972. 2012. PMID: 22915730. dx.doi.org/10.1136/bmj.e4972 KQ4E2b, KQ5E2b
- 488. Morvaridi, Maryam, Mashhadi, Ali, et al. The effectiveness of group emotional schema therapy on emotional regulation and social anxiety symptoms. Int J Cogn Ther. 12(1): 16-24. 2019. https://dx.doi.org/http://dx.doi.org/10.10 07/s41811-018-0037-6 KQ4E2a, KQ5E2a
- 489. Mosca, D, Zhang, M, et al. Efficacy of Desvenlafaxine Compared With Placebo in Major Depressive Disorder Patients by Age Group and Severity of Depression at Baseline. J Clin Psychopharmacol. 37(2): 182-192. 2017. PMID: 28146000.

- 490. Motter, JN, Pimontel, MA, et al. Computerized cognitive training and functional recovery in major depressive disorder: A meta-analysis. J Affect Disord. 189: 184-91. 2016. PMID: 26437233. dx.doi.org/10.1016/j.jad.2015.09.022 KQ4E10a, KQ5E10a
- 491. Motto, JA, Bostrom, AG. A randomized controlled trial of postcrisis suicide prevention. Psychiatr Serv. 52(6): 828-833. 2001. PMID: 11376235. **KQ4E8**, **KQ5E8**
- 492. Mouaffak, F, Marchand, A, et al. OSTA program: A French follow up intervention program for suicide prevention. Psychiatry Res. 230(3): 913-8. 2015. **KQ4E2b, KQ5E2b**
- 493. Mullin, A, Dear, Bf, et al. The UniWellbeing course: a randomised controlled trial of a transdiagnostic internet-delivered cognitive behavioural therapy (CBT) programme for university students with symptoms of anxiety and depression. Internet interventions. 2(2): 128-136. 2015. https://dx.doi.org/10.1016/j.invent.2015. 02.002 KO4E7, KO5E7
- 494. Munk-Olsen, T, Liu, X, et al. Maternal and infant outcomes associated with lithium use in pregnancy: an international collaborative meta-analysis of six cohort studies. The Lancet Psychiatry. 5(8): 644-652. 2018. PMID: 29929874. dx.doi.org/10.1016/S2215-0366(18)30180-9 KQ4E5, KQ5E10a
- 495. Murray, L, Cooper, PJ, et al. Controlled trial of the short- and long-term effect of psychological treatment of post-partum depression: 2. Impact on the mother-child relationship and child outcome. Br J Psychiatry. 182: 420-427. 2003. PMID: 12724245. **KQ4E3a**, **KQ5E3a**
- 496. Murrough, Jw. Ketamine for the rapid treatment of suicidal ideation: new

- findings from a randomized controlled trial. Biol Psychiatry. 79(9): 37s. 2016. https://dx.doi.org/10.1016/j.biopsych.20 16.03.1748 **KQ4E14**, **KQ5E14**
- 497. Muscatello, MRA, Zoccali, RA, et al. Duloxetine in Psychiatric Disorders: Expansions Beyond Major Depression and Generalized Anxiety Disorder. Frontiers in psychiatry Frontiers Research Foundation. 10: 772. 2019. PMID: 31749717. dx.doi.org/10.3389/fpsyt.2019.00772 KQ4E10a, KQ5E10a
- 498. Muzik, Maria, Hamilton, SusanE. Use of antidepressants during pregnancy? What to consider when weighing treatment with antidepressants against untreated depression. Matern Child Health J. 20(11): 2268-2279. 2016. KQ4E5, KQ5E10a
- 499. Naglich, AC, Brown, ES, et al. Systematic review of preclinical, clinical, and post-marketing evidence of bupropion misuse potential. Am J Drug Alcohol Abuse. 45(4): 341-354. 2019. **KQ4E7, KQ5E7**
- 500. Nair, NP, Bakish, D, et al. Comparison of fluvoxamine, imipramine, and placebo in the treatment of outpatients with panic disorder. Anxiety. 2(4): 192-8. 1996. **KQ4E7b, KQ5E7b**
- 501. Nash, A, Turkoz, I, et al. Esketamine nasal spray for rapid reduction of symptoms of major depressive disorder in adult patients at imminent risk for suicide: a post-hoc analysis of north American subjects.
 Neuropsychopharmacology. 44: 127. 2019.
 https://dx.doi.org/10.1038/s41386-019-0545-y KQ4E14, KQ5E14
- 502. Naslund, J, Hieronymus, F, et al. Incidence of early anxiety aggravation in trials of selective serotonin reuptake inhibitors in depression. Acta Psychiatr Scand. 136(4): 343-351. 2017. KQ4E10a, KQ5E10a

- 503. Naslund, J, Hieronymus, F, et al. Net effect of serotonin reuptake inhibitors on suicidality in depression is beneficial rather than harmful already during the first week of treatment. Eur Neuropsychopharmacol. 27: S869-s870. 2017. **KQ4E14, KQ5E14**
- 504. Negt, P, Brakemeier, EL, et al. The treatment of chronic depression with cognitive behavioral analysis system of psychotherapy: a systematic review and meta-analysis of randomized-controlled clinical trials. Brain Behav. 6(8): e00486. 2016. PMID: 27247856. dx.doi.org/10.1002/brb3.486 KQ4E10a, KQ5E10a
- 505. Nelms, JA, Castel, L. A Systematic Review and Meta-Analysis of Randomized and Nonrandomized Trials of Clinical Emotional Freedom Techniques (EFT) for the Treatment of Depression. Explore: The Journal of Science & Healing. 12(6): 416-426. 2016. PMID: 27843054. dx.doi.org/10.1016/j.explore.2016.08.00 1 KQ4E8, KQ5E8
- 506. Newby, JM, Mackenzie, A, et al. Internet cognitive behavioural therapy for mixed anxiety and depression: a randomized controlled trial and evidence of effectiveness in primary care. Psychol Med. 43(12): 2635-48. 2013. **KQ4E7b**, **KQ5E7b**
- 507. Newby, JM, McKinnon, A, et al. Systematic review and meta-analysis of transdiagnostic psychological treatments for anxiety and depressive disorders in adulthood. Clin Psychol Rev. 40: 91-110. 2015. PMID: 26094079. https://dx.doi.org/10.1016/j.cpr.2015.06. 002 KQ4E10a, KQ5E10a
- 508. Newby, JM, Twomey, C, et al.

 Transdiagnostic computerised cognitive behavioural therapy for depression and anxiety: A systematic review and meta-analysis. J Affect Disord. 199: 30-41. 2016. PMID: 27060430.

- https://dx.doi.org/10.1016/j.jad.2016.03. 018 **KQ4E10a, KQ5E10a**
- 509. Nezafati, MH, Eshraghi, A, et al. Selective serotonin reuptake inhibitors and cardiovascular events: A systematic review. Journal of Research in Medical Sciences. 21: 66. 2016. **KQ4E10a**, **KQ5E10a**
- 510. Nezafati, MH, Vojdanparast, M, et al. Antidepressants and cardiovascular adverse events: A narrative review. ARYA Atheroscler. 11(5): 295-304. 2015. PMID: 26715935. **KQ4E11**, **KQ5E11**
- 511. Nicolini, H, Bakish, D, et al. Improvement of psychic and somatic symptoms in adult patients with generalized anxiety disorder: examination from a duloxetine, venlafaxine extended-release and placebo-controlled trial. Psychol Med. 39(2): 267-76. 2009. PMID: 18485261. https://dx.doi.org/10.1017/s0033291708 003401 KQ4E7b, KQ5E7b
- 512. Nillni, YI, Mehralizade, A, et al.

 Treatment of depression, anxiety, and trauma-related disorders during the perinatal period: A systematic review.

 Clin Psychol Rev. 66: 136-148. 2018.

 PMID: 29935979.

 dx.doi.org/10.1016/j.cpr.2018.06.004

 KQ4E10a, KQ5E10a
- 513. Nomikos, GG, Tomori, D, et al. Efficacy, safety, and tolerability of vortioxetine for the treatment of major depressive disorder in patients aged 55 years or older. CNS Spectr. 22(4): 348-362. 2017. PMID: 27869048. dx.doi.org/10.1017/S109285291600062 6 KQ4E10a, KQ5E10a
- 514. Normann, N, Morina, N. The Efficacy of Metacognitive Therapy: A Systematic Review and Meta-Analysis. Front Psychol. 9: 2211. 2018. PMID: 30487770. dx.doi.org/10.3389/fpsyg.2018.02211 KQ4E10a, KQ5E5

- 515. Norton, AR, Abbott, MJ, et al. A systematic review of mindfulness and acceptance-based treatments for social anxiety disorder. J Clin Psychol. 71(4): 283-301. 2015. PMID: 25529254. dx.doi.org/10.1002/jclp.22144 KQ4E10a, KQ5E5
- 516. Norton, PJ, Provencher, MD, et al. Impact of group transdiagnostic cognitive-behavior therapy for anxiety disorders on comorbid diagnoses:

 Results from a pragmatic randomized clinical trial in primary care. Depress Anxiety. 18: 18. 2021.

 dx.doi.org/10.1002/da.23184 KQ4E7b, KQ5E5
- 517. O'Connor, E, Rossom, RC, et al. Primary Care Screening for and Treatment of Depression in Pregnant and Postpartum Women: Evidence Report and Systematic Review for the US Preventive Services Task Force. JAMA. 315(4): 388-406. 2016. PMID: 26813212. dx.doi.org/10.1001/jama.2015.18948 KQ4E10a, KQ5E10a
- 518. O'Connor, RC, Smillie, S, et al. SAFETEL: a pilot randomised controlled trial to assess the feasibility and acceptability of a safety planning and telephone follow-up intervention to reduce suicidal behaviour. Pilot & Feasibility Studies. 8(1): 156. 2022. PMID: 35897119. dx.doi.org/10.1186/s40814-022-01081-5 KQ4E2b, KQ5E2b
- 519. O'Connor, Rory C, Ferguson, Eamonn, et al. A brief psychological intervention to reduce repetition of self-harm in patients admitted to hospital following a suicide attempt: A randomised controlled trial. The Lancet Psychiatry. 4(6): 451-460. 2017. **KQ4E2b**, **KO5E2b**
- 520. O'Connor, SS, Comtois, KA, et al. The development and implementation of a brief intervention for medically admitted

- suicide attempt survivors. Gen Hosp Psychiatry. 37(5): 427-33. 2015. PMID: 25983187. dx.doi.org/10.1016/j.genhosppsych.2015 .05.001 KQ4E2b, KQ5E2b
- 521. O'Connor, SS, Johnson, LL, et al. Three-year follow-up of suicide prevention-focused group therapy for veterans. Psychol Serv. 30: 30. 2021. PMID: 34968124. dx.doi.org/10.1037/ser0000451 KQ4E3, KQ5E3
- 522. O'Day, EB, Butler, RM, et al. Reductions in social anxiety during treatment predict lower levels of loneliness during follow-up among individuals with social anxiety disorder. J Anxiety Disord. 78: 102362. 2021. dx.doi.org/10.1016/j.janxdis.2021.10236 2 KQ4E7b, KQ5E7b
- 523. Olivares, PabloJ, Olivares, Jose, et al. Community versus Clinical Cognitive-Behavioral Intervention in Young-Adult Spanish Population with Generalized Social Phobia. Terapia Psicologica. 34(1): 23-30. 2016. **KQ4E2, KQ5E2**
- 524. Olthuis, JV, Watt, MC, et al. Therapistsupported Internet cognitive behavioural therapy for anxiety disorders in adults. Cochrane Database of Systematic Reviews. (3): CD011565. 2015. PMID: 25742186.
 - dx.doi.org/10.1002/14651858.CD01156 5 KQ4E10a, KQ5E5
- 525. Olthuis, JV, Watt, MC, et al. Therapistsupported Internet cognitive behavioural therapy for anxiety disorders in adults. Cochrane Database Syst Rev. 3: CD011565. 2016. PMID: 26968204. https://dx.doi.org/10.1002/14651858.CD 011565.pub2 **KQ4E8**, **KQ5E8**
- 526. O'Mahen, H, Himle, JA, et al. A pilot randomized controlled trial of cognitive behavioral therapy for perinatal depression adapted for women with low incomes. Depress Anxiety. 30(7): 679-

- 687. 2013. PMID: 23319454. KQ4E3a, KQ5E3a
- 527. Ono, Y, Sakai, A, et al. Effectiveness of a multimodal community intervention program to prevent suicide and suicide attempts: a quasi-experimental study. PLoS ONE [Electronic Resource]. 8(10): e74902. 2013. PMID: 24130673. dx.doi.org/10.1371/journal.pone.007490 2 KO4E8, KO5E8
- 528. Orgeta, V, Brede, J, et al. Behavioural activation for depression in older people: systematic review and metaanalysis. Br J Psychiatry. 211(5): 274-279. 2017. PMID: 28982660. dx.doi.org/10.1192/bjp.bp.117.205021 **KQ4E10a, KQ5E5**
- 529. Orsolini, L, Tomasetti, C, et al. Current and Future Perspectives on the Major Depressive Disorder: Focus on the New Multimodal Antidepressant Vortioxetine. CNS Neurol Disord Drug Targets. 16(1): 65-92. 2017. KQ4E10a, KO5E10a
- 530. Orsolini, L, Tomasetti, C, et al. New advances in the treatment of generalized anxiety disorder: the multimodal antidepressant vortioxetine. Expert Rev Neurother. 16(5): 483-95. 2016.

KO4E5, KO5E10a

- 531. Oser, M, Wallace, ML, et al. Guided Digital Cognitive Behavioral Program for Anxiety in Primary Care: Propensity-Matched Controlled Trial. JMIR Mental Health. 6(4): e11981. 2019. KQ4E3, KQ5E3
- 532. Osma, J, Navarro Haro, MV, et al. Unified Protocol in a Group Format for Improving Specific Symptoms of Emotional Disorders in the Spanish Public Health System. Psicothema. 34(1): 25-34. 2022. PMID: 35048892. dx.doi.org/10.7334/psicothema2021.246 KQ4E7b, KQ5E7b
- 533. O'Toole, MiaS, Arendt, MikkelB, et al. Testing an app-assisted treatment for suicide prevention in a randomized

- controlled trial: Effects on suicide risk and depression. Behav Ther. 50(2): 421-429. 2019. https://dx.doi.org/http://dx.doi.org/10.10 16/j.beth.2018.07.007 **KQ4E11**, **KO5E11**
- 534. O'Toole, Ms, Arendt, Mb, et al. Testing an App-Assisted Treatment for Suicide Prevention in a Randomized Controlled Trial: effects on Suicide Risk and Depression. Behav Ther. 50(2): 421-429. 2019. https://dx.doi.org/10.1016/j.beth.2018.0 7.007 KQ4E11, KQ5E11
- 535. Ougrin, D. Adding group psychotherapy to routine care does not improve outcomes in adolescents who repeatedly self-harm. Evid Based Ment Health. 14(3): 84. 2011. **KQ4E7a, KQ5E7a**
- 536. Owens, D, Wright-Hughes, A, et al. Problem-solving therapy rather than treatment as usual for adults after self-harm: a pragmatic, feasibility, randomised controlled trial (the MIDSHIPS trial). Pilot & Feasibility Studies. 6: 119. 2020. dx.doi.org/10.1186/s40814-020-00668-0 KQ4E2b, KQ5E2b
- 537. Owens, D, Wright-Hughes, A, et al. Problem-solving therapy rather than treatment as usual for adults after self-harm: a pragmatic, feasibility, randomised controlled trial (the MIDSHIPS trial). Pilot and feasibility studies. 6(1). 2020. https://dx.doi.org/10.1186/s40814-020-00668-0 KQ4E2b, KQ5E2b
- 538. Oyama, H, Sakashita, T. Differences in specific depressive symptoms among community-dwelling middle-aged Japanese adults before and after a universal screening intervention. Soc Psychiatry Psychiatr Epidemiol. 49(2): 251-8. 2014. **KQ4E8, KQ5E8**
- 539. Oyama, H, Sakashita, T. Effects of universal screening for depression among middle-aged adults in a

- community with a high suicide rate. J Nerv Ment Dis. 202(4): 280-6. 2014. **KO4E8. KO5E8**
- 540. Oyama, H, Sakashita, T, et al. A community-based survey and screening for depression in the elderly: the short-term effect on suicide risk in Japan. Crisis. 31(2): 100-8. 2010. PMID: 20418216. doi.org/10.1027/0227-5910/a000007 KQ4E8, KQ5E8
- 541. Oyama, H, Sakashita, T. Long-Term Effects of a Screening Intervention for Depression on Suicide Rates among Japanese Community-Dwelling Older Adults. American Journal of Geriatric Psychiatry. 24(4): 287-96. 2016. PMID: 26796924. dx.doi.org/10.1016/j.jagp.2015.10.008 KQ4E8, KQ5E8
- 542. Pae, CU, Wang, SM, et al. Vortioxetine: a meta-analysis of 12 short-term, randomized, placebo-controlled clinical trials for the treatment of major depressive disorder. J Psychiatry Neurosci. 40(3): 174-86. 2015. **KQ4E10a, KQ5E10a**
- 543. Pae, CU, Wang, SM, et al. Vortioxetine, a multimodal antidepressant for generalized anxiety disorder: a systematic review and meta-analysis. J Psychiatr Res. 64: 88-98. 2015. PMID: 25851751. https://dx.doi.org/10.1016/j.jpsychires.2 015.02.017 KQ4E10a, KQ5E10a
- 544. Palacios, JE, Enrique, A, et al.
 Durability of treatment effects following internet-delivered cognitive behavioural therapy for depression and anxiety delivered within a routine care setting.
 Clin Psychol Psychother. 29(5): 1768-1777. 2022. PMID: 35466486.
 dx.doi.org/10.1002/cpp.2743 KQ4E5, KQ5E5
- 545. Palmsten, K, Hernandez-Diaz, S, et al. Use of antidepressants near delivery and risk of postpartum hemorrhage: cohort study of low income women in the

- United States. BMJ. 347: f4877. 2013. PMID: 23965506. **KQ4E3, KQ5E3a**
- 546. Palmsten, K, Huybrechts, KF, et al. Antidepressant use and risk for preeclampsia. Epidemiology. 24(5): 682-691. 2013. PMID: 23873072. KQ4E3, KQ5E3a
- 547. Palmsten, K, Huybrechts, KF, et al. Harnessing the Medicaid Analytic eXtract (MAX) to evaluate medications in pregnancy: design considerations. PLoS One. 8(6): e67405. 2013. PMID: 23840692. KQ4E3, KQ5E3a
- 548. Papakostas, GI, Martinson, MA, et al. Demographic variables, design characteristics, and effect sizes of randomized, placebo-controlled, monotherapy trials of major depressive disorder and bipolar depression. J Clin Psychiatry. 77(5): e619-24. 2016. PMID: 27249092. dx.doi.org/10.4088/JCP.14r09767 KQ4E10a, KQ5E10a
- 549. Parker, Zachary J, Waller, Glenn, et al. The role of exposure in treatment of anxiety disorders: A meta-analysis. International Journal of Psychology & Psychological Therapy. 18(1): 111-141.
 - 2018. **KQ4E5, KQ5E5**
- 550. Pasarelu, CR, Andersson, G, et al. Internet-delivered transdiagnostic and tailored cognitive behavioral therapy for anxiety and depression: a systematic review and meta-analysis of randomized controlled trials. Cogn Behav Ther. 46(1): 1-28. 2017. **KQ4E10a**, KQ5E10a
- 551. Patel, K, Allen, S, et al. Bupropion: a systematic review and meta-analysis of effectiveness as an antidepressant. Ther Adv Psychopharmacol. 6(2): 99-144. 2016. PMID: 27141292. dx.doi.org/10.1177/2045125316629071 **KQ4E10a, KQ5E5**
- 552. Penate, W, Fumero, A. A meta-review of Internet computer-based psychological treatments for anxiety

- disorders. J Telemed Telecare. 22(1): 3-11. 2016. PMID: 26026188. dx.doi.org/10.1177/1357633X15586491 KQ4E10a, KQ5E10a
- 553. Picardi, A, Lega, I, et al. A randomised controlled trial of the effectiveness of a program for early detection and treatment of depression in primary care. J Affect Disord. 198: 96-101. 2016. KQ4E3a, KQ5E3a
- 554. Pistorello, Jacqueline, Jobes, David A, et al. Developing adaptive treatment strategies to address suicidal risk in college students: A pilot Sequential, Multiple Assignment, Randomized Trial (SMART). Archives of Suicide Research. 22(4): 644-664. 2018.

KQ4E5, KQ5E5

- 555. Polen, KN, Rasmussen, SA, et al. Association between reported venlafaxine use in early pregnancy and birth defects, national birth defects prevention study, 1997-2007. Birth Defects Res. 97(1): 28-35. 2013. PMID: 23281074. KQ4E3, KQ5E3a
- 556. Pollack, M, Mangano, R, et al. A randomized controlled trial of venlafaxine ER and paroxetine in the treatment of outpatients with panic disorder. Psychopharmacology (Berl). 194(2): 233-42. 2007. PMID: 17589833. https://dx.doi.org/10.1007/s00213-007-0821-0 **KQ4E7b**, **KQ5E7b**
- 557. Pollack, MH, Lepola, U, et al. A doubleblind study of the efficacy of venlafaxine extended-release, paroxetine, and placebo in the treatment of panic disorder. Depress Anxiety. 24(1): 1-14. 2007. PMID: 16894619. https://dx.doi.org/10.1002/da.20218 KQ4E7b, KQ5E7b
- 558. Pollack, MH, Otto, MW, et al. Sertraline in the treatment of panic disorder: a flexible-dose multicenter trial. Arch Gen Psychiatry. 55(11): 1010-6. 1998. PMID: 9819070.

- https://dx.doi.org/10.1001/archpsyc.55.1 1.1010 **KQ4E7b, KQ5E7b**
- 559. Pollack, MH, Zaninelli, R, et al.
 Paroxetine in the treatment of
 generalized anxiety disorder: results of a
 placebo-controlled, flexible-dosage trial.
 J Clin Psychiatry. 62(5): 350-7. 2001.
 PMID: 11411817.
 https://dx.doi.org/10.4088/jcp.v62n0508
 KQ4E7b, KQ5E7b
- 560. Pollok, Justyna, van Agteren, Joseph, et al. Evaluation of existing experimental evidence for treatment of depression in indigenous populations: A systematic review. Aust J Psychol. 70(4): 305-317. 2018. **KO4E7a, KO5E7a**
- 561. Pompoli, A, Furukawa, TA, et al. Dismantling cognitive-behaviour therapy for panic disorder: a systematic review and component network meta-analysis. Psychol Med. 48(12): 1945-1953. 2018. PMID: 29368665. dx.doi.org/10.1017/S003329171700391 9 KQ4E5, KQ5E5
- Pompoli, A, Furukawa, TA, et al. Psychological therapies for panic disorder with or without agoraphobia in adults: a network meta-analysis.
 Cochrane Database of Systematic Reviews. 4: CD011004. 2016. PMID: 27071857.
 dx.doi.org/10.1002/14651858.CD01100 4.pub2 KQ4E10a, KQ5E10a
- 563. Powell, J, Williams, V, et al.

 Effectiveness and cost-effectiveness of a self-guided internet intervention for social anxiety symptoms in a general population sample: randomized controlled trial. J Med Internet Res. 22(1). 2020.

 https://dx.doi.org/10.2196/16804

 KQ4E7b, KQ5E7b
- 564. Powell, JG, Garland, S, et al.
 Brexanolone (Zulresso): Finally, an
 FDA-Approved Treatment for
 Postpartum Depression. Annals of
 Pharmacotherapy. 54(2): 157-163. 2020.

- PMID: 31476884. dx.doi.org/10.1177/1060028019873320 **KO4E10a, KQ5E10a**
- 565. Power, KG, Jerrom, DWA, et al. A
 Controlled Comparison of Cognitive—
 Behaviour Therapy, Diazepam and
 Placebo in the Management of
 Generalized Anxiety. Behavioural
 Psychotherapy. 17(1): 1-14. 1989.
 KO4E11, KO5E11
- 566. Power, MJ, Freeman, C. A randomized controlled trial of IPT versus CBT in primary care: with some cautionary notes about handling missing values in clinical trials. Clin Psychol Psychother. 19(2): 159-69. 2012. PMID: 22337508. https://dx.doi.org/10.1002/cpp.1781 KQ4E7a, KQ5E7a
- 567. Prado, CE, Watt, S, et al. A metaanalysis of the effects of antidepressants on cognitive functioning in depressed and non-depressed samples. Neuropsychol Rev. 28(1): 32-72. 2018. **KO4E7, KO5E7**
- 568. Prendergast, J, Austin, MP. Early childhood nurse-delivered cognitive behavioural counselling for post-natal depression. Australas Psychiatry. 9(3): 255-259. 2001. PMID: None. **KQ4E3a**, **KO5E3a**
- 569. Pruckner, N, Holthoff-Detto, V. Antidepressant pharmacotherapy in oldage depression-a review and clinical approach. Eur J Clin Pharmacol. 73(6): 661-667. 2017. **KQ4E10a**, **KQ5E10a**
- 570. Qin, B, Huang, G, et al. Vortioxetine treatment for generalised anxiety disorder: a meta-analysis of anxiety, quality of life and safety outcomes. BMJ Open. 9(11): e033161. 2019. PMID: 31784448. dx.doi.org/10.1136/bmjopen-2019-033161 **KQ4E10a**, **KQ5E10a**
- 571. Quagliato, LA, Freire, RC, et al. Risks and benefits of medications for panic disorder: a comparison of SSRIs and benzodiazepines. Expert Opin Drug Saf.

17(3): 315-324. 2018. **KQ4E10a, KQ5E10a**

- 572. Quagliato, LA, Cosci, F, et al. Selective serotonin reuptake inhibitors and benzodiazepines in panic disorder: A meta-analysis of common side effects in acute treatment. J Psychopharmacol. 33(11): 1340-1351. 2019. PMID: 31304840. dx.doi.org/10.1177/0269881119859372 KQ4E5, KQ5E10a
- 573. Rahmani, F, Abbass, A, et al.
 Challenging the role of challenge in intensive short-term dynamic psychotherapy for social anxiety disorder: A randomized controlled trial.
 J Clin Psychol. 76(12): 2123-2132.
 2020. dx.doi.org/10.1002/jclp.22993
 KQ4E2a, KQ5E2a
- 574. Ram, D, Gandotra, S. Antidepressants, anxiolytics, and hypnotics in pregnancy and lactation. Indian J Psychiatry. 57(Suppl 2): S354-71. 2015. PMID: 26330654. dx.doi.org/10.4103/0019-5545.161504 **KQ4E5**, **KQ5E10a**
- 575. Randell, BP, Eggert, LL, et al. Immediate post intervention effects of two brief youth suicide prevention interventions. Suicide Life Threat. Behav. 31: 41-61. 2001. **KQ4E7a**, **KQ5E7a**
- 576. Rees, ClareS, Maclaine, Ellen. A systematic review of videoconference-delivered psychological treatment for anxiety disorders. Aust Psychol. 50(4): 259-264. 2015. **KQ4E10a, KQ5E5**
- 577. Reinholt, N, Krogh, J. Efficacy of transdiagnostic cognitive behaviour therapy for anxiety disorders: a systematic review and meta-analysis of published outcome studies. Cogn Behav Ther. 43(3): 171-84. 2014. **KQ4E10a**, **KO5E10a**
- 578. Renner, F, Cuijpers, P, et al. The effect of psychotherapy for depression on improvements in social functioning: a

- meta-analysis. Psychol Med. 44(14): 2913-26. 2014. **KQ4E10a, KQ5E10a**
- 579. Rezaeifard, Akbar, Mazraeh, Nasrollah, et al. The effect of group-based emotional schema therapy on anxiety sensitivity and anxiety severity in outpatient females with generalized anxiety disorder. Journal of Evidence-Based Psychotherapies. 22(1): 39-54. 2022.
 - dx.doi.org/10.24193/jebp.2022.1.3 **KQ4E2a, KQ5E2a**
- 580. Richards, Ann, Barkham, Michael, et al. PHASE: a randomised, controlled trial of supervised self-help cognitive behavioural therapy in primary care. Br J Gen Pract. 53(495): 764-770. 2003. PMID: 14601351. **KQ4E11, KQ5E11**
- 581. Richards, D, Enrique, A, et al. A pragmatic randomized waitlist-controlled effectiveness and cost-effectiveness trial of digital interventions for depression and anxiety. Npj Digital Medicine. 3: 85. 2020. dx.doi.org/10.1038/s41746-020-0293-8 KQ4E7b, KQ5E7b
- 582. Richards, D, Timulak, L, et al.
 Effectiveness of an internet-delivered intervention for generalized anxiety disorder in routine care: A randomised controlled trial in a student population. Internet Interventions. 6: 80-88. 2016. PMID: 30135817. dx.doi.org/10.1016/j.invent.2016.10.003 KQ4E7b, KQ5E7b
- 583. Rickels, K, Gallop, R, et al. The Course of Adverse Events in Venlafaxine XR Treatment in Generalized Anxiety Disorder. J Clin Psychopharmacol. 39(3): 258-260. 2019. **KQ4E3, KQ5E3**
- 584. Rickels, K, Mangano, R, et al. A double-blind, placebo-controlled study of a flexible dose of venlafaxine ER in adult outpatients with generalized social anxiety disorder. J Clin Psychopharmacol. 24(5): 488-96. 2004. **KQ4E7b, KQ5E7b**

- 585. Rickels, K, Pollack, MH, et al. Efficacy of extended-release venlafaxine in nondepressed outpatients with generalized anxiety disorder. Am J Psychiatry. 157(6): 968-74. 2000. PMID: 10831478. https://dx.doi.org/10.1176/appi.ajp.157. 6.968 KQ4E7b, KQ5E7b
- 586. Rickels, K, Zaninelli, R, et al.
 Paroxetine treatment of generalized anxiety disorder: a double-blind, placebo-controlled study. Am J
 Psychiatry. 160(4): 749-56. 2003.
 PMID: 12668365.
 https://dx.doi.org/10.1176/appi.ajp.160.
 4.749 KQ4E7b, KQ5E7b
- 587. Roberge, EM, Bryan, CJ, et al.
 Variables associated with reductions in insomnia severity among acutely suicidal patients receiving brief cognitive behavioral therapy for suicide prevention. J Affect Disord. 252: 230-236. 2019. KQ4E2b, KQ5E2b
- 588. Roberge, P, Provencher, MD, et al. Group transdiagnostic cognitive-behavior therapy for anxiety disorders: a pragmatic randomized clinical trial. Psychol Med. 52(13): 1-11. 2020. dx.doi.org/10.1017/S003329172000431 6 KQ4E7b, KQ5E5
- 589. Robinson, J, Hetrick, S, et al. Study protocol: the development of a randomised controlled trial testing a postcard intervention designed to reduce suicide risk among young help-seekers. BMC Psychiatry. 9: 59. 2009. PMID: 19775469. **KQ4E7a, KQ5E7a**
- 590. Robinson, J, Yuen, HP, et al. Can receipt of a regular postcard reduce suicide-related behaviour in young help seekers? A randomized controlled trial. Early Interv Psychiatry. 6(2): 145-152. 2012. PMID: 22260366. **KQ4E7a**, **KQ5E7a**
- 591. Rodriguez-Pulido, F, Castillo, G, et al. Treatment of Depression in Primary Care with Computerized Psychological

- Therapies: Systematic Reviews. J Med Syst. 44(3): 67. 2020. **KQ4E4**, **KQ5E4**
- 592. Rogers, J, Sicouri, G. A Single-Session Online Cognitive Bias Modification of Interpretations Modified for Adults With Anxiety and Depressive Symptoms. Behav Ther. 53(5): 967-980. 2022. PMID: 35987552. dx.doi.org/10.1016/j.beth.2022.04.006 KQ4E7b, KQ5E7b
- 593. Rollman, Bl, Belnap, Bh, et al. Online treatments for mood and anxiety disorders in primary care: a randomized controlled trial. J Gen Intern Med. 31(2): S316-s317. 2016. **KQ4E14**, **KQ5E14**
- 594. Romijn, G, Batelaan, N, et al. Internet-Delivered Cognitive Behavioral Therapy for Anxiety Disorders in Open Community Versus Clinical Service Recruitment: Meta-Analysis. J Med Internet Res. 21(4): e11706. 2019. KQ4E8, KQ5E8
- 595. Roopan, S, Larsen, ER. Use of antidepressants in patients with depression and comorbid diabetes mellitus: a systematic review. Acta Neuropsychiatr. 29(3): 127-139. 2017. **KQ4E5, KQ5E5**
- 596. Roose, SP, Rutherford, BR. Selective Serotonin Reuptake Inhibitors and Operative Bleeding Risk: A Review of the Literature. J Clin Psychopharmacol. 36(6): 704-709. 2016. PMID: 27684291. KQ4E11, KQ5E11
- 597. Rosenblat, JD, Kakar, R, et al. The Cognitive Effects of Antidepressants in Major Depressive Disorder: A Systematic Review and Meta-Analysis of Randomized Clinical Trials. International Journal of Neuropsychopharmacology. 19(2): 25. 2015. PMID: 26209859. dx.doi.org/10.1093/ijnp/pyv082 KQ4E10a, KQ5E10a
- 598. Rudd, MD, Bryan, CJ, et al. Brief cognitive-behavioral therapy effects on

- post-treatment suicide attempts in a military sample: results of a randomized clinical trial with 2-year follow-up. Am J Psychiatry. 172(5): 441-9. 2015. PMID: 25677353. dx.doi.org/10.1176/appi.ajp.2014.14070 843 **KQ4E2b, KQ5E2b**
- 599. Rudd, MD, Rajab, MH, et al. Effectiveness of an outpatient intervention targeting suicidal young adults: preliminary results. J Consult Clin Psychol. 64(1): 179-190. 1996. PMID: 8907098. **KQ4E2b**, **KQ5E2b**
- 600. Ruiz, FJ, Pena-Vargas, A, et al. Efficacy of a two-session repetitive negative thinking-focused acceptance and commitment therapy (ACT) protocol for depression and generalized anxiety disorder: A randomized waitlist control trial. Psychotherapy: Theory, Research, Practice, Training. 57(3): 444-456. 2020. dx.doi.org/10.1037/pst0000273 KQ4E7b, KQ5E7b
- 601. Rutherford, BR, Bailey, VS, et al. Influence of Study Design on Treatment Response in Anxiety Disorder Clinical Trials. Depress Anxiety. 32(12): 944-57. 2015. **KQ4E11**, **KQ5E11**
- 602. Rutherford, BR, Tandler, J, et al. Clinic visits in late-life depression trials: effects on signal detection and therapeutic outcome. American Journal of Geriatric Psychiatry. 22(12): 1452-61. 2014. PMID: 24200597. dx.doi.org/10.1016/j.jagp.2013.09.003 KQ4E10a, KQ5E5
- 603. Ryberg, W, Zahl, P-H, et al. Managing suicidality within specialized care: a randomized controlled trial. J Affect Disord. 249: 112-120. 2019. **KQ4E2b**, **KQ5E2b**
- 604. Rynn, M, Russell, J, et al. Efficacy and safety of duloxetine in the treatment of generalized anxiety disorder: a flexible-dose, progressive-titration, placebocontrolled trial. Depress Anxiety. 25(3): 182-9. 2008. **KQ4E7b, KQ5E7b**

- 605. Sadeghi, R, Mokhber, N, et al. A systematic review and meta-analysis on controlled treatment trials of metacognitive therapy for anxiety disorders. Journal of Research in Medical Sciences. 20(9): 901-9. 2015. **KQ4E10a, KQ5E5**
- 606. Safer, Dj. Raising the minimum effective dose of serotonin reuptake inhibitor antidepressants. J Clin Psychopharmacol. 36(5): 483-491. 2016. **KQ4E10a**, **KQ5E10a**
- 607. Safer, DJ. Raising the Minimum Effective Dose of Serotonin Reuptake Inhibitor Antidepressants: Adverse Drug Events. J Clin Psychopharmacol. 36(5): 483-91. 2016. **KQ4E1, KQ5E1**
- 608. Sakiris, Nathan, Berle, David. A systematic review and meta-analysis of the Unified Protocol as a transdiagnostic emotion regulation based intervention. Clinical Psychology Review. 72: 101751. 2019. **KQ4E10a, KQ5E5**
- 609. Salagre, E, Grande, I, et al.
 Vortioxetine: A new alternative for the treatment of major depressive disorder.
 Rev Psiquiatr Salud Ment. 11(1): 48-59.
 2018. **KQ4E10a**, **KQ5E10a**
- 610. Salagre, E, Sole, B, et al. Treatment of neurocognitive symptoms in unipolar depression: A systematic review and future perspectives. J Affect Disord. 221(): 205-221. 2017. PMID: 28651185. dx.doi.org/10.1016/j.jad.2017.06.034 KQ4E5, KQ5E5
- 611. Salisbury, AL, O'Grady, KE, et al. The Roles of Maternal Depression, Serotonin Reuptake Inhibitor Treatment, and Concomitant Benzodiazepine Use on Infant Neurobehavioral Functioning Over the First Postnatal Month. Am J Psychiatry. 173(2): 147-57. 2016. PMID: 26514656. dx.doi.org/10.1176/appi.ajp.2015.14080 989 KQ4E3, KQ5E10a
- 612. Salisbury-Afshar, E. Adverse Events of Pharmacologic Treatments of Major

- Depression in Older Adults. Am Fam Physician. 101(3): 179-181. 2020. **KQ4E3, KQ5E3**
- 613. Salza, A, Giusti, L, et al. Cognitive behavioral therapy (CBT) anxiety management and reasoning bias modification in young adults with anxiety disorders: a real-world study of a therapist-assisted computerized (TACCBT) program Vs. "person-toperson" group CBT. Internet interventions. 19: 100305. 2020. https://dx.doi.org/10.1016/j.invent.2020. 100305 KQ4E7b, KQ5E7b
- 614. Samaraweera, S, Sivayogan, S, et al. RCT of cognitive behaviour therapy in active suicidal ideation as feasibility study in Sri Lanka. Eur J Psychiatry. 21(3): 175-178. 2007. PMID: None. **KO4E2a, KO5E2a**
- 615. Sampaio, FMC, Araujo, O, et al. A randomized controlled trial of a nursing psychotherapeutic intervention for anxiety in adult psychiatric outpatients. J Adv Nurs. 74(5): 1114-1126. 2018. PMID: 29288510. dx.doi.org/10.1111/jan.13520 KQ4E7b, KQ5E7b
- 616. Sanaeinasab, H, Saffari, M, et al. A spiritual intervention to reduce stress, anxiety and depression in pregnant women: Randomized controlled trial. Health Care Women Int. 42(12): 1340-1357. 2021. dx.doi.org/10.1080/07399332.2020.183 6643 KQ4E2a, KQ5E2a
- 617. Santoft, F, Axelsson, E, et al. Cognitive behaviour therapy for depression in primary care: systematic review and meta-analysis. Psychol Med. 49(8): 1266-1274. 2019. **KQ4E10a, KQ5E10a**
- 618. Sayal, K, Roe, J, et al. Feasibility of a randomised controlled trial of remotely delivered problem-solving cognitive behaviour therapy versus usual care for young people with depression and repeat self-harm: lessons learnt (e-DASH).

- BMC Psychiatry. 19(1): 42. 2019. PMID: 30678674. dx.doi.org/10.1186/s12888-018-2005-3 **KQ4E11, KQ5E11**
- 619. Schmidt, NB, Norr, AM, et al. A randomized clinical trial targeting anxiety sensitivity for patients with suicidal ideation. J Consult Clin Psychol. 85(6): 596-610. 2017. **KQ4E5**, **KQ5E5**
- 620. Schwartze, Dominique, Barkowski, Sarah, et al. Efficacy of group psychotherapy for panic disorder: Meta-analysis of randomized, controlled trials. Group Dynamics: Theory, Research, and Practice. 21(2): 77-93. 2017. **KQ4E10a, KQ5E5**
- 621. Schweiger, JU, Schweiger, U, et al. The Use of Antidepressive Agents and Bone Mineral Density in Women: A Meta-Analysis. International Journal of Environmental Research & Public Health [Electronic Resource]. 15(7): 30. 2018. PMID: 29966324. dx.doi.org/10.3390/ijerph15071373 KO4E11, KO5E11
- 622. Seekles, W, Cuijpers, P, et al. Psychological treatment of anxiety in primary care: a meta-analysis. Psychol Med. 43(2): 351-61. 2013. **KQ4E3**, **KQ5E3**
- 623. Seeley, JR, Manitsas, T, et al. Feasibility study of a peer-facilitated low intensity cognitive-behavioral intervention for mild to moderate depression and anxiety in older adults. Aging Ment Health. 21(9): 968-974. 2017. **KQ4E7a**, **KQ5E7a**
- 624. Segre, LS, Brock, RL, et al. Depression treatment for impoverished mothers by point-of-care providers: a randomized controlled trial. J Consult Clin Psychol. 83(2): 314-324. 2014. PMID: 25486371. **KQ4E3a, KQ5E3a**
- 625. Senanayake, B, Wickramasinghe, SI, et al. Effectiveness of text messaging interventions for the management of

- depression: A systematic review and meta-analysis. J Telemed Telecare. 25(9): 513-523. 2019. PMID: 31631764. dx.doi.org/10.1177/1357633X19875852 **KO4E10a, KO5E5**
- 626. Sharma, T, Guski, LS, et al. Drop-out rates in placebo-controlled trials of antidepressant drugs: A systematic review and meta-analysis based on clinical study reports. International Journal of Risk & Safety in Medicine. 30(4): 217-232. 2019. **KQ4E5**, **KQ5E10a**
- 627. Sharma, T, Guski, LS, et al. Suicidality and aggression during antidepressant treatment: systematic review and meta-analyses based on clinical study reports. BMJ. 352: i65. 2016. PMID: 26819231. dx.doi.org/10.1136/bmj.i65 KQ4E5, KO5E10a
- 628. Sharp, DM, Power, KG, et al. A comparison of the efficacy and acceptability of group versus individual cognitive behaviour therapy in the treatment of panic disorder and agoraphobia in primary care. Clin Psychol Psychother. 11(2): 73-82. 2004. **KQ4E11, KQ5E11**
- 629. Sharp, DM, Power, KG, et al. Global measures of outcome in a controlled comparison of pharmacological and psychological treatment of panic disorder and agoraphobia in primary care. Br J Gen Pract. 47(416): 150-155. 1997. PMID: 9167318. **KQ4E11**, **KQ5E5**
- 630. Sharp, DonaldM, Power, KevinG, et al. Fluvoxamine, placebo, and cognitive behaviour therapy used alone and in combination in the treatment of panic disorder and agoraphobia. J Anxiety Disord. 10(4): 219-242. 1996. doi.org/10.1016/0887-6185(96)00008-4 KQ4E11, KQ5E11
- 631. Sheehan, DV, Nakagome, K, et al. Restoring function in major depressive disorder: A systematic review. J Affect

- Disord. 215: 299-313. 2017. **KQ4E11**, **KQ5E11**
- 632. Shepardson, RL, Buchholz, LJ, et al. Psychological interventions for anxiety in adult primary care patients: A review and recommendations for future research. J Anxiety Disord. 54: 71-86. 2018. PMID: 29427898. doi.org/10.1016/j.janxdis.2017.12.004 KQ4E3, KQ5E3
- 633. Shi, L, Wang, J, et al. Efficacy and tolerability of vilazodone for major depressive disorder: evidence from phase III/IV randomized controlled trials. Drug Des Devel Ther. 10: 3899-3907. 2016. PMID: 27932864.

KQ4E10a, KQ5E10a

- 634. Shi, Z, MacBeth, A. The Effectiveness of Mindfulness-Based Interventions on Maternal Perinatal Mental Health Outcomes: a Systematic Review.

 Mindfulness (N Y). 8(4): 823-847.
 2017. PMID: 28757900.
 dx.doi.org/10.1007/s12671-016-0673-y
 KQ4E10a, KQ5E5
- 635. Shim, IH, Bahk, WM, et al.
 Pharmacological Treatment of Major
 Depressive Episodes with Mixed
 Features: A Systematic Review. Clinical
 Psychopharmacology & Neuroscience.
 16(4): 376-382. 2018. PMID: 30466209.
 dx.doi.org/10.9758/cpn.2018.16.4.376
 KQ4E10a, KQ5E10a
- 636. Shinfuku, M, Kishimoto, T, et al. Effectiveness and safety of long-term benzodiazepine use in anxiety disorders: a systematic review and meta-analysis. Int Clin Psychopharmacol. 34(5): 211-221. 2019. **KQ4E10a**, **KQ5E10a**
- 637. Shulman, B, Dueck, R, et al. Feasibility of a mindfulness-based cognitive therapy group intervention as an adjunctive treatment for postpartum depression and anxiety. J Affect Disord. 235: 61-67. 2018. **KQ4E7b**, **KQ5E7b**
- 638. Silverstone, PH, Rittenbach, K, et al. Depression Outcomes in Adults

Attending Family Practice Were Not Improved by Screening, Stepped-Care, or Online CBT during a 12-Week Study when Compared to Controls in a Randomized Trial. Frontiers in psychiatry Frontiers Research Foundation. 8: 32. 2017. PMID: 28373846.

dx.doi.org/10.3389/fpsyt.2017.00032

KQ4E11, KQ5E11

- 639. Simmonds-Buckley, M, Kellett, S, et al. Acceptability and Efficacy of Group Behavioral Activation for Depression Among Adults: A Meta-Analysis. Behav Ther. 50(5): 864-885. 2019. PMID: 31422844.
 - dx.doi.org/10.1016/j.beth.2019.01.003

KQ4E10a, KQ5E10a

- 640. Sinyor, M, Cheung, CP, et al.
 Antidepressant-placebo differences for specific adverse events in major depressive disorder: A systematic review. J Affect Disord. 267: 185-190. 2020. **KO4E5, KO5E10a**
- 641. Slee, N, Garnefski, N, et al. Cognitive-behavioural intervention for self-harm: randomised controlled trial. Br J Psychiatry. 192(3): 202-211. 2008.
 PMID: 18310581. KQ4E2b, KQ5E2b
- 642. Slee, N, Spinhoven, P, et al. Emotion regulation as mediator of treatment outcome in therapy for deliberate self-harm. Clin Psychol Psychother. 15(4): 205-216. 2008. PMID: 19115441. **KQ4E2b, KQ5E2b**
- 643. Slesnick, Natasha, Zhang, Jing, et al. Cognitive therapy for suicide prevention: A randomized pilot with suicidal youth experiencing homelessness. Cognit Ther Res. 44(2): 402-411. 2020. **KQ4E2**, **KQ5E2**
- 644. Smit, M, Dolman, KM, et al.
 Mirtazapine in pregnancy and lactation A systematic review. Eur
 Neuropsychopharmacol. 26(1): 126-135.
 2016. PMID: 26631373.

- dx.doi.org/10.1016/j.euroneuro.2015.06. 014 **KQ4E5, KQ5E10a**
- 645. Sockol, LE. A systematic review and meta-analysis of interpersonal psychotherapy for perinatal women. J Affect Disord. 232: 316-328. 2018. **KQ4E10a, KQ5E10a**
- 646. Sockol, LE. A systematic review of the efficacy of cognitive behavioral therapy for treating and preventing perinatal depression. J Affect Disord. 177: 7-21. 2015. **KQ4E10a, KQ5E5**
- 647. Sole, B, Jimenez, E, et al. Cognition as a target in major depression: new developments. Eur
 Neuropsychopharmacol. 25(2): 231-47.
 2015. PMID: 25640673.
 dx.doi.org/10.1016/j.euroneuro.2014.12.
 004 KQ4E10a, KQ5E10a
- 648. Soleimani, L, Dewilde, K, et al. Effects of ketamine on suicidal ideation in patients with mood and anxiety spectrum disorders: a randomized controlled pilot study.

 Neuropsychopharmacology.. 39: S386-s387. 2014.

 https://dx.doi.org/10.1038/npp.2014.281

 KQ4E14, KQ5E14
- 649. Soler, J, Pascual, JC, et al. Dialectical behaviour therapy skills training compared to standard group therapy in borderline personality disorder: a 3-month randomised controlled clinical trial. Behav Res Ther. 47(5): 353-8. 2009.
 - https://dx.doi.org/10.1016/j.brat.2009.01 .013 **KQ4E7a, KQ5E7a**
- 650. Springer, KS, Levy, HC, et al. Remission in CBT for adult anxiety disorders: A meta-analysis. Clin Psychol Rev. 61: 1-8. 2018. **KQ4E10a, KQ5E5**
- 651. Stahl, SM, Gergel, I, et al. Escitalopram in the treatment of panic disorder: a randomized, double-blind, placebocontrolled trial. J Clin Psychiatry. 64(11): 1322-7. 2003. **KQ4E7b**, **KQ5E7b**

- 652. Stahl, ST, Rodakowski, J, et al.
 Systematic review of dyadic and familyoriented interventions for late-life
 depression. Int J Geriatr Psychiatry.
 31(9): 963-73. 2016. PMID: 26799782.
 dx.doi.org/10.1002/gps.4434 KQ4E10a,
 KQ5E5
- 653. Stamou, G, Garcia-Palacios, A, et al. Cognitive-Behavioural therapy and interpersonal psychotherapy for the treatment of post-natal depression: a narrative review. BMC psychology. 6(1): 28. 2018. PMID: 29914574. dx.doi.org/10.1186/s40359-018-0240-5 **KQ4E10a, KQ5E5**
- 654. Stangier, U, Schramm, E, et al.
 Cognitive therapy vs interpersonal
 psychotherapy in social anxiety
 disorder: a randomized controlled trial.
 Arch Gen Psychiatry. 68(7): 692-700.
 2011. PMID: 21727253.
 dx.doi.org/10.1001/archgenpsychiatry.2
 011.67 KQ4E4, KQ5E4
- 655. Stanley, MelindaA, Hopko, DerekR, et al. Cognitive—Behavior Therapy for Late-Life Generalized Anxiety Disorder in Primary Care: Preliminary Findings. The American Journal of Geriatric Psychiatry. 11(1): 92-96. 2003. **KO4E11, KO5E11**
- 656. Staples, LG, Fogliati, VJ, et al. Internet-delivered treatment for older adults with anxiety and depression: implementation of the Wellbeing Plus Course in routine clinical care and comparison with research trial outcomes. BJPsych Open. 2(5): 307-313. 2016. PMID: 27703794. **KQ4E4, KQ5E4**
- 657. Stech, EP, Lim, J, et al. Internetdelivered cognitive behavioral therapy for panic disorder with or without agoraphobia: a systematic review and meta-analysis. Cogn Behav Ther. 49(4): 270-293. 2020. **KQ4E10a, KQ5E5**
- 658. Stefanopoulou, E, Lewis, D, et al.
 Digitally Delivered Psychological
 Interventions for Anxiety Disorders: a

- Comprehensive Review. Psychiatr Q. 90(1): 197-215. 2019. **KQ4E10a**, **KO5E5**
- 659. Stein, AT, Carl, E, et al. Looking beyond depression: a meta-analysis of the effect of behavioral activation on depression, anxiety, and activation. Psychol Med. 51(9): 1491-1504. 2021. **KO4E10a, KO5E5**
- 660. Stein, Dj, Ahokas, A, et al. Efficacy and safety of agomelatine (10 or 25 mg/day) in non-depressed out-patients with generalized anxiety disorder: a 12-week, double-blind, placebo-controlled study. European neuropsychopharmacology. 27(5): 526-537. 2017. https://dx.doi.org/10.1016/j.euroneuro.2 017.02.007 KQ4E8, KQ5E8
- 661. Stein, DJ, Westenberg, HG, et al. Fluvoxamine CR in the long-term treatment of social anxiety disorder: the 12- to 24-week extension phase of a multicentre, randomized, placebocontrolled trial. Int J Neuropsychopharmacol. 6(4): 317-23. 2003. PMID: 14604447. https://dx.doi.org/10.1017/s1461145703 00364x KQ4E7b, KQ5E7b
- 662. Stella, F, Loureiro, JC, et al. Safety Limits of Antidepressant Use Plus Combinations: Focus on Cardiovascular Function. Curr Drug Metab. 19(8): 641-652. 2018. **KQ4E11, KQ5E11**
- 663. Stephens, S, Ford, E, et al. Effectiveness of Psychological Interventions for Postnatal Depression in Primary Care: A Meta-Analysis. Ann Fam Med. 14(5): 463-72. 2016. PMID: 27621164. dx.doi.org/10.1370/afm.1967 KQ4E10a, KQ5E10a
- 664. Strauss, C, Cavanagh, K, et al.
 Mindfulness-based interventions for
 people diagnosed with a current episode
 of an anxiety or depressive disorder: a
 meta-analysis of randomised controlled
 trials. PLoS ONE [Electronic Resource].
 9(4): e96110. 2014. PMID: 24763812.

- dx.doi.org/10.1371/journal.pone.009611 0 **KQ4E10a, KQ5E5**
- 665. Stubner, Susanne, Grohmann, Renate, et al. Suicidal ideation and suicidal behavior as rare adverse events of antidepressant medication: Current report from the AMSP multicenter drug safety surveillance project. International Journal of Neuropsychopharmacology. 21(9): 814-821. 2018. https://dx.doi.org/http://dx.doi.org/10.10 93/ijnp/pyy048 KQ4E5, KQ5E3
- of home-based non-pharmacological interventions for treating depression: a systematic review and network meta-analysis of randomised controlled trials. BMJ Open. 7(7): e014499. 2017. PMID: 28706086. dx.doi.org/10.1136/bmjopen-2016-014499 **KQ4E10a**, **KQ5E5**
- 667. Sullivan, S, Spears, Ap, et al. Supporting older veterans with suicidal symptomology and their caregivers with a novel treatment. American journal of geriatric psychiatry. 27(3): S174-s175. 2019.
 - https://dx.doi.org/10.1016/j.jagp.2019.0 1.129 **KQ4E14, KQ5E14**
- 668. Svensson, M, Nilsson, T, et al. The Effect of Patient's Choice of Cognitive Behavioural or Psychodynamic Therapy on Outcomes for Panic Disorder: A Doubly Randomised Controlled Preference Trial. Psychother Psychosom. 90(2): 107-118. 2021. dx.doi.org/10.1159/000511469 KQ4E7b, KQ5E7b
- 669. Szanto, K, Kalmar, S, et al. A suicide prevention program in a region with a very high suicide rate. Arch Gen Psychiatry. 64(8): 914-920. 2007. PMID: 17679636. **KQ4E8, KQ5E8**
- 670. Sztein, DM, Koransky, CE, et al. Efficacy of cognitive behavioural therapy delivered over the Internet for depressive symptoms: A systematic review and meta-analysis. J Telemed

- Telecare. 24(8): 527-539. 2018. PMID: 28696153. dx.doi.org/10.1177/1357633X17717402 **KQ4E10a, KQ5E5**
- 671. Tachibana, Yoshiyuki, Koizumi,
 Noriaki, et al. An integrated community
 mental healthcare program to reduce
 suicidal ideation and improve maternal
 mental health during the postnatal
 period: The findings from the Nagano
 trial. BMC Psychiatry. 20(1): 389. 2020.
 https://dx.doi.org/http://dx.doi.org/10.11
 86/s12888-020-02765-z KQ4E3,
 KQ5E5
- 672. Taha, F, Zhang, H, et al. Effects of a culturally informed intervention on abused, suicidal African American women. Cultur Divers Ethnic Minor Psychol. 21(4): 560-70. 2015. **KQ4E11**, **KQ5E11**
- 673. Tang, TC, Jou, SH, et al. Randomized study of school-based intensive interpersonal psychotherapy for depressed adolescents with suicidal risk and parasuicide behaviors. Psychiatry Clin Neurosci. 63(4): 463-470. 2009. **KQ4E7a, KQ5E7a**
- 674. Tata, N, Esmaeilpour, K, et al. The Effect of Beck's Cognitive Therapy On Anxiety and Fear of Childbirth: a Randomized Controlled Trial. Journal of midwifery & reproductive health. 10(2): 1-12. 2022. https://dx.doi.org/10.22038/JMRH.2022. 62495.1775 KQ4E2a, KQ5E2a
- 675. Tavares, LR, Barbosa, MR. Efficacy of group psychotherapy for geriatric depression: A systematic review. Arch Gerontol Geriatr. 78: 71-80. 2018. PMID: 29933137. dx.doi.org/10.1016/j.archger.2018.06.00 1 KQ4E10a, KQ5E10a
- 676. Telang, S, Walton, C, et al. Metaanalysis: Second generation antidepressants and headache. J Affect Disord. 236: 60-68. 2018. PMID: 29715610.

- dx.doi.org/10.1016/j.jad.2018.04.047 **KQ4E10a, KQ5E10a**
- 677. Tepper, M, Whitehead, J, et al.
 Cognitive therapy and preventing
 suicide attempts. JAMA. 294(22): 28472848. 2005. PMID: 16352790.
 KQ4E2b, KQ5E2b
- 678. Terides, MD, Dear, BF, et al. Increased skills usage statistically mediates symptom reduction in self-guided internet-delivered cognitive-behavioural therapy for depression and anxiety: a randomised controlled trial. Cogn Behav Ther. 47(1): 43-61. 2018. **KQ4E7b**, **KQ5E7b**
- 679. Tham, A, Jonsson, U, et al. Efficacy and tolerability of antidepressants in people aged 65 years or older with major depressive disorder A systematic review and a meta-analysis. J Affect Disord. 205: 1-12. 2016. PMID: 27389296. dx.doi.org/10.1016/j.jad.2016.06.013 **KO4E10a, KO5E10a**
- 680. Thase, M, Asami, Y, et al. A metaanalysis of the efficacy of venlafaxine extended release 75-225 mg/day for the treatment of major depressive disorder. Curr Med Res Opin. 33(2): 317-326. 2017. **KQ4E10a**, **KQ5E10a**
- 681. Thase, ME, Fayyad, R, et al. Effects of desvenlafaxine on blood pressure in patients treated for major depressive disorder: a pooled analysis. Curr Med Res Opin. 31(4): 809-20. 2015. **KQ4E11, KQ5E11**

- 683. Thase, ME, Mahableshwarkar, AR, et al. A meta-analysis of randomized, placebo-controlled trials of vortioxetine for the treatment of major depressive disorder in adults. Eur Neuropsychopharmacol. 26(6): 979-93. 2016. PMID: 27139079. dx.doi.org/10.1016/j.euroneuro.2016.03. 007 KO4E10a, KO5E10a
- 684. Thew, GR, Kwok, APL, et al. Internet-delivered cognitive therapy for social anxiety disorder in Hong Kong: A randomized controlled trial. Internet Interventions. 28: 100539. 2022. PMID: 35493437. dx.doi.org/10.1016/j.invent.2022.10053 9 KQ4E7b, KQ5E7b
- 685. Thimm, JC, Johnsen, TJ. Time trends in the effects of mindfulness-based cognitive therapy for depression: A meta-analysis. Scand J Psychol. 61(4): 582-591. 2020. PMID: 32319124. dx.doi.org/10.1111/sjop.12642

 KO4E10a, KO5E5
- 686. Thomas, HV, Lewis, G, et al.
 Computerised patient-specific
 guidelines for management of common
 mental disorders in primary care: a
 randomised controlled trial. Br J Gen
 Pract. 54(508): 832-7. 2004. PMID:
 15527609. **KQ4E8, KQ5E8**
- 687. Thomas, William Joshua Frazier.
 Effectiveness of cognitive-behavioral therapies for late-life depression:
 Research synthesis and meta-analysis.
 Dissertation Abstracts International:
 Section B: The Sciences and
 Engineering. 76(1-B(E)): No Pagination
 Specified. 2015. **KQ4E10a**, **KQ5E5**
- 688. Thombre Kulkarni, M, Holzman, C, et al. Pregnancy hypertension and its associations with pre-pregnancy depression, anxiety, antidepressants, and anxiolytics. Pregnancy Hypertens. 16: 67-74. 2019. **KQ4E3, KQ5E3a**
- 689. Thompson, EA, Eggert, LL, et al. Evaluation of indicated suicide risk

- prevention approaches for potential high school dropouts. Am J Public Health. 91(5): 742-752. 2001. PMID: 11344882. **KQ4E7a, KQ5E7a**
- 690. Thorlund, K, Druyts, E, et al.
 Comparative efficacy and safety of
 selective serotonin reuptake inhibitors
 and serotonin-norepinephrine reuptake
 inhibitors in older adults: a network
 meta-analysis. J Am Geriatr Soc. 63(5):
 1002-9. 2015. PMID: 25945410.
 dx.doi.org/10.1111/jgs.13395 KQ4E11,
 KQ5E11
- 691. Tribe, RH, Sendt, KV, et al. A systematic review of psychosocial interventions for adult refugees and asylum seekers. J Ment Health. 28(6): 662-676. 2019. **KQ4E10a, KQ5E10a**
- 692. Trivedi, Daksha. Cochrane Review Summary: Interventions to improve return to work in depressed people. Prim Health Care Res Dev. 19(2): 107-109. 2018. https://dx.doi.org/http://dx.doi.org/10.10 17/S1463423617000482 KQ4E10a, KQ5E5
- 693. Tuerk, PW, Keller, SM, et al. Treatment for Anxiety and Depression via Clinical Videoconferencing: Evidence Base and Barriers to Expanded Access in Practice. Focus (Madison). 16(4): 363-369. 2018. **KQ4E10a, KQ5E5**
- 694. Tunvirachaisakul, C, Gould, RL, et al. Predictors of treatment outcome in depression in later life: A systematic review and meta-analysis. J Affect Disord. 227: 164-182. 2018. **KQ4E10a**, **KQ5E5**
- 695. Twohig, MP, Levin, ME. Acceptance and Commitment Therapy as a Treatment for Anxiety and Depression: A Review. Psychiatr Clin North Am. 40(4): 751-770. 2017. **KQ4E10a**, **KO5E5**
- 696. Twomey, C, O'Reilly, G, et al. Effectiveness of an individually-tailored computerised CBT programme

- (Deprexis) for depression: A metaanalysis. Psychiatry Res. 256: 371-377. 2017. **KQ4E10a, KQ5E5**
- 697. Twomey, C, O'Reilly, G, et al.
 Effectiveness of a tailored, integrative
 Internet intervention (deprexis) for
 depression: Updated meta-analysis.
 PLoS ONE [Electronic Resource].
 15(1): e0228100. 2020. PMID:
 31999743.
 dx.doi.org/10.1371/journal.pone.022810
 0 KQ4E10a, KQ5E10a
- 698. Twomey, C, O'Reilly, G, et al.
 Effectiveness of cognitive behavioural therapy for anxiety and depression in primary care: a meta-analysis. Fam Pract. 32(1): 3-15. 2015. PMID: 25248976.
 https://dx.doi.org/10.1093/fampra/cmu0 60 KO4E10a, KO5E10a
- 699. Twomey, C, O'Reilly, G. Effectiveness of a freely available computerised cognitive behavioural therapy programme (MoodGYM) for depression: Meta-analysis. Aust N Z J Psychiatry. 51(3): 260-269. 2017. PMID: 27384752. dx.doi.org/10.1177/0004867416656258 KQ4E8, KQ5E5
- 700. Tyrer, P, Jones, V, et al. Service variation in baseline variables and prediction of risk in a randomised controlled trial of psychological treatment in repeated parasuicide: the POPMACT Study. Int J Soc Psychiatry. 49(1): 58-69. 2003. PMID: 12793516. **KQ4E2b, KQ5E2b**
- 701. Tyrer, P, Thompson, S, et al.
 Randomized controlled trial of brief
 cognitive behaviour therapy versus
 treatment as usual in recurrent deliberate
 self-harm: the POPMACT study.
 Psychol Med. 33(6): 969-976. 2003.
 PMID: 12946081. **KQ4E2b, KQ5E2b**
- 702. Tyrer, P, Tom, B, et al. Differential effects of manual assisted cognitive behavior therapy in the treatment of

- recurrent deliberate self-harm and personality disturbance: the POPMACT study. J Pers. Disord. 18(1): 102-116. 2004. PMID: 15061347. **KQ4E2b**, **KO5E2b**
- 703. Uguz, F. Is There Any Association
 Between Use of Antidepressants and
 Preeclampsia or Gestational
 Hypertension?: A Systematic Review of
 Current Studies. J Clin
 Psychopharmacol. 37(1): 72-77. 2017.
 KQ4E5, KQ5E10a
- 704. Uguz, Faruk. Maternal antidepressant use during pregnancy and the risk of attention-deficit/hyperactivity disorder in children: A systematic review of the current literature. J Clin Psychopharmacol. 38(3): 254-259. 2018. **KQ4E5, KQ5E10a**
- 705. Unlu Ince, B, Riper, H, et al. The effects of psychotherapy on depression among racial-ethnic minority groups: a metaregression analysis. Psychiatr Serv. 65(5): 612-7. 2014. PMID: 24535615. https://dx.doi.org/10.1176/appi.ps.20130 0165 **KQ4E10a**, **KQ5E10a**
- 706. Vaidyam, AN, Wisniewski, H, et al. Chatbots and Conversational Agents in Mental Health: A Review of the Psychiatric Landscape. Canadian Journal of Psychiatry Revue Canadienne de Psychiatrie. 64(7): 456-464. 2019. PMID: 30897957. dx.doi.org/10.1177/0706743719828977 KQ4E10a, KQ5E5
- 707. Vaiva, G, Berrouiguet, S, et al.
 Combining Postcards, Crisis Cards, and
 Telephone Contact Into a DecisionMaking Algorithm to Reduce Suicide
 Reattempt: A Randomized Clinical Trial
 of a Personalized Brief Contact
 Intervention. J Clin Psychiatry. 79(6):
 25. 2018. **KQ4E2b, KQ5E2b**
- 708. Vaiva, G, Ducrocq, F, et al. Effect of telephone contact on further suicide attempts in patients discharged from an emergency department: randomised

- controlled study. BMJ. 332(7552): 1241-1245. 2006. PMID: 16735333. **KO4E8. KO5E8**
- 709. Valenstein, M, Kim, HM, et al.
 Antidepressant agents and suicide death among US Department of Veterans
 Affairs patients in depression treatment.
 J Clin Psychopharmacol. 32(3): 346-53.
 2012. PMID: 22544011.
 dx.doi.org/10.1097/JCP.0b013e3182539
 f11 KQ4E3, KQ5E4
- 710. Valerio, MP, Szmulewicz, AG, et al. A quantitative review on outcome-to-antidepressants in melancholic unipolar depression. Psychiatry Res. 265: 100-110. 2018. PMID: 29702301. dx.doi.org/10.1016/j.psychres.2018.03.0 88 KQ4E10a, KQ5E10a
- 711. Vallury, KD, Jones, M, et al.
 Computerized Cognitive Behavior
 Therapy for Anxiety and Depression in
 Rural Areas: A Systematic Review. J
 Med Internet Res. 17(6): e139. 2015.
 PMID: 26048193.
 https://dx.doi.org/10.2196/jmir.4145
 KQ4E10a, KQ5E10a
- 712. Van Ameringen, M, Mancini, C, et al. Nefazodone in the treatment of generalized social phobia: a randomized, placebo-controlled trial. J Clin Psychiatry. 68(2): 288-95. 2007. **KQ4E7b, KQ5E7b**
- 713. Van Ameringen, MA, Lane, RM, et al. Sertraline treatment of generalized social phobia: a 20-week, double-blind, placebo-controlled study. Am J Psychiatry. 158(2): 275-81. 2001. PMID: 11156811. https://dx.doi.org/10.1176/appi.ajp.158. 2.275 KQ4E7b, KQ5E7b
- 714. van Boeijen, CA, van Oppen, P, et al. Treatment of anxiety disorders in primary care practice: a randomised controlled trial. Br J Gen Pract. 55(519): 763-9. 2005. PMID: 16212851. **KQ4E4a, KQ5E4a**

- 715. Van Den Bosch, LM, Koeter, MW, et al. Sustained efficacy of dialectical behaviour therapy for borderline personality disorder. Behav Res Ther. 43(9): 1231-1241. 2005. PMID: 16005708. **KQ4E7, KQ5E7**
- 716. van der Heiden, C, Muris, P, et al.
 Randomized controlled trial on the
 effectiveness of metacognitive therapy
 and intolerance-of-uncertainty therapy
 for generalized anxiety disorder. Behav
 Res Ther. 50(2): 100-9. 2012. PMID:
 22222208.
 https://dx.doi.org/10.1016/j.brat.2011.12
 .005 KQ4E7b, KQ5E7b
- 717. Van Heeringen, C, Jannes, S, et al. The management of non-compliance with referral to out-patient after-care among attempted suicide patients: a controlled intervention study. Psychol Med. 25(5): 963-970. 1995. PMID: 8588015. **KQ4E8, KQ5E8**
- 718. van Rangelrooij, K, Solans-Buxeda, R, et al. Effectiveness of a 4-week sophrology program for primary care patients with moderate to high anxiety levels: a randomised controlled trial. Actas Esp Psiquiatr. 48(5): 200-208. 2020. **KQ4E6, KQ5E6**
- 719. Van Ravesteyn, LM, Kamperman, AM, et al. Group-based multicomponent treatment to reduce depressive symptoms in women with co-morbid psychiatric and psychosocial problems during pregnancy: A randomized controlled trial. J Affect Disord. 226: 36-44. 2018. **KQ4E4a, KQ5E4a**
- 720. van Ravesteyn, LM, Lambregtse-van den Berg, MP, et al. Interventions to treat mental disorders during pregnancy: A systematic review and multiple treatment meta-analysis. PLoS ONE [Electronic Resource]. 12(3): e0173397. 2017. PMID: 28358808. dx.doi.org/10.1371/journal.pone.017339 7 KQ4E10a, KQ5E5

- 721. van Spijker, BA, Werner-Seidler, A, et al. Effectiveness of a Web-Based Self-Help Program for Suicidal Thinking in an Australian Community Sample: Randomized Controlled Trial. J Med Internet Res. 20(2): e15. 2018. https://dx.doi.org/10.2196/jmir.8595 KO4E11, KO5E11
- 722. Varker, T, Brand, RM, et al. Efficacy of synchronous telepsychology interventions for people with anxiety, depression, posttraumatic stress disorder, and adjustment disorder: A rapid evidence assessment. Psychol Serv. 16(4): 621-635. 2019. **KQ4E10a**, **KQ5E10a**
- 723. Vega, ML, Newport, GC, et al. Implementation of Advanced Methods for Reproductive Pharmacovigilance in Autism: A Meta-Analysis of the Effects of Prenatal Antidepressant Exposure. Am J Psychiatry. 177(6): 506-517. 2020. PMID: 32375539. dx.doi.org/10.1176/appi.ajp.2020.18070 766 KQ4E5, KQ5E10a
- 724. Verbeek, T, Ci, Lh, et al. Psychological treatment of antenatal depression and anxiety: effects on obstetric outcomes.

 Arch Womens Ment Health. 18(2): 284-. 2015. **KO4E14**, **KO5E14**
- 725. Verheul, R, Van Den Bosch, LM, et al. Dialectical behaviour therapy for women with borderline personality disorder: 12-month, randomised clinical trial in The Netherlands. Br J Psychiatry. 182: 135-140. 2003. PMID: 12562741. **KQ4E7a**, **KQ5E7a**
- 726. Vu, AnnaMarie Huong. Randomized controlled trial of Pacifica, a CBT and mindfulness-based app for stress, depression, and anxiety management with health monitoring. Dissertation Abstracts International: Section B: The Sciences and Engineering. 82(4-B): No Pagination Specified. 2021. **KQ4E7b**, **KQ5E7b**

- 727. Wade, AG. Use of the internet to assist in the treatment of depression and anxiety: a systematic review. Prim Care Companion J Clin Psychiatry. 12(4). 2010. **KO4E10a, KO5E5**
- 728. Wadephul, F, Jones, C, et al. The Impact of Antenatal Psychological Group Interventions on Psychological Well-Being: A Systematic Review of the Qualitative and Quantitative Evidence. Healthcare. 4(2): 08. 2016. PMID: 27417620. dx.doi.org/10.3390/healthcare4020032 KQ4E10a, KQ5E5
- 729. Wagner, G, Schultes, MT, et al. Efficacy and safety of levomilnacipran, vilazodone and vortioxetine compared with other second-generation antidepressants for major depressive disorder in adults: A systematic review and network meta-analysis. J Affect Disord. 228: 1-12. 2018. PMID: 29197738. dx.doi.org/10.1016/j.jad.2017.11.056 KQ4E10a, KQ5E10a
- 730. Wang, YY, Li, XH, et al. Mindfulness-based interventions for major depressive disorder: A comprehensive meta-analysis of randomized controlled trials. J Affect Disord. 229: 429-436. 2018. **KQ4E10a, KQ5E5**
- 731. Ward-Ciesielski, Erin Faye. Brief interventions for suicidal individuals not engaged in treatment. Dissertation Abstracts International: Section B: The Sciences and Engineering. 77(2-B(E)): No Pagination Specified. 2016. KQ4E2, KQ5E2
- 732. Watts, SE, Turnell, A, et al. Treatment-as-usual (TAU) is anything but usual: a meta-analysis of CBT versus TAU for anxiety and depression. J Affect Disord. 175: 152-67. 2015. **KQ4E10a, KQ5E5**
- 733. Weisberg, RB, Gonsalves, MA, et al. Development of a cognitive bias modification intervention for anxiety disorders in primary care. Br J Clin

- Psychol. 61(Suppl 1): 73-92. 2022. dx.doi.org/10.1111/bjc.12281 **KQ4E8**, **KO5E8**
- 734. Weisel, KK, Fuhrmann, LM, et al. Standalone smartphone apps for mental health-a systematic review and meta-analysis. Npj Digital Medicine. 2: 118. 2019. PMID: 31815193. dx.doi.org/10.1038/s41746-019-0188-8 KQ4E10a, KQ5E5
- 735. Weisel, KK, Zarski, AC, et al. User Experience and Effects of an Individually Tailored Transdiagnostic Internet-Based and Mobile-Supported Intervention for Anxiety Disorders: Mixed-Methods Study. J Med Internet Res. 22(9): e16450. 2020. dx.doi.org/10.2196/16450 KQ4E3, KQ5E3
- 736. Weitz, E, Hollon, SD, et al. Do depression treatments reduce suicidal ideation? The effects of CBT, IPT, pharmacotherapy, and placebo on suicidality. J Affect Disord. 167: 98-103. 2014. **KQ4E3a, KQ5E3a**
- 737. Wells, MJ, Owen, JJ, et al. Computer-Assisted Cognitive-Behavior Therapy for Depression in Primary Care:
 Systematic Review and Meta-Analysis.
 Prim Care Companion CNS Disord.
 20(2): 01. 2018. KQ4E10a, KQ5E5
- 738. Welu, TC. A follow-up program for suicide attempters: evaluation of effectiveness. Suicide Life Threat. Behav. 7(1): 17-20. 1977. PMID: 206990. **KQ4E2b, KQ5E2b**
- 739. Westen, D, Morrison, K. A multidimensional meta-analysis of treatments for depression, panic, and generalized anxiety disorder: an empirical examination of the status of empirically supported therapies. J Consult Clin Psychol. 69(6): 875-99. 2001. **KQ4E10a**, **KQ5E5**
- 740. Whiston, A, Bockting, CLH, et al. Towards personalising treatment: a systematic review and meta-analysis of

- face-to-face efficacy moderators of cognitive-behavioral therapy and interpersonal psychotherapy for major depressive disorder. Psychol Med. 49(16): 2657-2668. 2019. **KQ4E10a**, **KQ5E5**
- 741. Wickberg, B, Hwang, CP. Counselling of postnatal depression: A controlled study on a population based Swedish sample. J Affect Disorder. 39: 209-216. 1996. PMID: 8856425. **KQ4E3a**, **KQ5E3a**
- 742. Wiklund, I, Mohlkert, P, et al. Evaluation of a brief cognitive intervention in patients with signs of postnatal depression: a randomized controlled trial. Acta Obstet Gynecol Scand. 89(8): 1100-1104. 2010. PMID: 20636249. **KQ4E3a, KQ5E3a**
- 743. Wilks, CR, Zieve, GG, et al. Are Trials of Computerized Therapy
 Generalizable? A Multidimensional
 Meta-analysis. Telemedicine Journal &
 E-Health. 22(5): 450-7. 2016. PMID:
 26461235.
 dx.doi.org/10.1089/tmj.2015.0129

KQ4E10a, KQ5E5

- 744. Williams, Coleen Ruth. Long-term effectiveness of CBT for anxiety disorders: A meta-analytic review. Dissertation Abstracts International: Section B: The Sciences and Engineering. 77(3-B(E)): No Pagination Specified. 2016. **KQ4E10a**, **KQ5E5**
- 745. Williams, T, McCaul, M, et al.
 Pharmacological treatments for social
 anxiety disorder in adults: a systematic
 review and network meta-analysis. Acta
 Neuropsychiatr. 32(4): 169-176. 2020.
 KQ4E10a, KQ5E10a
- 746. Williamson, MK, Pirkis, J, et al. Recruiting and retaining GPs and patients in intervention studies: the DEPS-GP project as a case study. BMC Med Res Methodol. 7: 42. 2007. PMID: 17875219. **KQ4E8, KQ5E8**

- 747. Wilson, H, Mannix, S, et al. The impact of medication on health-related quality of life in patients with generalized anxiety disorder. CNS Drugs. 29(1): 29-40. 2015. PMID: 25516469. dx.doi.org/10.1007/s40263-014-0217-8 KQ4E10a, KQ5E5
- 748. Witt, K. The use of emergency department-based psychological interventions to reduce repetition of self-harm behaviour. The Lancet. Psychiatry. 4(6): 428-429. 2017. **KQ4E14**, **KQ5E14**
- 749. Womersley, Kate, Ripullone, Katherine, et al. What are the risks associated with different selective serotonin re-uptake inhibitors (SSRIs) to treat depression and anxiety in pregnancy? An evaluation of current evidence. Psychiatr Danub. 29(Suppl 3): 629-644. 2017. **KQ4E5, KQ5E10a**
- 750. Wong, SY, Tang, WK, et al.

 Mindfulness-based cognitive therapy for generalised anxiety disorder and health service utilisation among Chinese patients in primary care: a randomised, controlled trial. Hong Kong Medical Journal. 22 Suppl 6(6): 35-36. 2016.

 KQ4E14, KQ5E14
- 751. Wong, SY, Yip, BH, et al. Mindfulness-based cognitive therapy v. group psychoeducation for people with generalised anxiety disorder: randomised controlled trial. Br J Psychiatry. 209(1): 68-75. 2016. PMID: 26846612. dx.doi.org/10.1192/bjp.bp.115.166124 KQ4E7b, KQ5E7b
- 752. Wood, A, Trainor, G, et al. Randomized trial of group therapy for repeated deliberate self-harm in adolescents. J Am Acad Child Adolesc Psychiatry. 40(11): 1246-1253. 2001. PMID: 11699797. **KQ4E7a**, **KQ5E7a**
- 753. Wright, JH, Mishkind, M, et al. Computer-Assisted Cognitive-Behavior Therapy and Mobile Apps for

- Depression and Anxiety. Curr Psychiatry Rep. 21(7): 62. 2019.
- KQ4E10a, KQ5E10a
- 754. Wright, JH, Owen, JJ, et al. Computer-Assisted Cognitive-Behavior Therapy for Depression: A Systematic Review and Meta-Analysis. J Clin Psychiatry. 80(2): 19. 2019. **KQ4E10a, KQ5E10a**
- 755. Wu, CK, Tseng, PT, et al.
 Antidepressants during and after
 Menopausal Transition: A Systematic
 Review and Meta-Analysis. Sci Rep.
 10(1): 8026. 2020. PMID: 32415128.
 dx.doi.org/10.1038/s41598-020-64910-8
 KQ4E10a, KQ5E10a
- 756. Yang, X, Liu, D, et al. Effectiveness of Zhong-Yong thinking based dialectical behavior therapy group skills training versus supportive group therapy for lowering suicidal risks in Chinese young adults: A randomized controlled trial with a 6-month follow-up. Brain Behav. e01621. 2020. PMID: 32304353. dx.doi.org/10.1002/brb3.1621 KQ4E2a, KQ5E2a
- 757. Yazdanimehr, R, Omidi, A, et al. The Effect of Mindfulness-integrated Cognitive Behavior Therapy on Depression and Anxiety among Pregnant Women: a Randomized Clinical Trial. Journal of Caring Sciences. 5(3): 195-204. 2016. PMID: 27752485. **KQ4E2a**, **KQ5E2a**
- 758. Yazdy, MM, Mitchell, AA, et al. Use of selective serotonin-reuptake inhibitors during pregnancy and the risk of clubfoot. Epidemiology. 25(6): 859-865. 2014. PMID: 25171134. **KQ4E3**, **KO5E3a**
- 759. Ye, YY, Zhang, YF, et al. Internet-Based Cognitive Behavioral Therapy for Insomnia (ICBT-i) Improves Comorbid Anxiety and Depression-A Meta-Analysis of Randomized Controlled Trials. PLoS ONE [Electronic Resource]. 10(11): e0142258. 2015. PMID: 26581107.

- dx.doi.org/10.1371/journal.pone.014225 8 **KQ4E10a, KQ5E5**
- 760. Yee, A, Ng, CG, et al. Vortioxetine Treatment for Anxiety Disorder: A Meta-Analysis Study. Curr Drug Targets. 19(12): 1412-1423. 2018. KQ4E10a, KQ5E10a
- 761. Youash, S, Sharma, V. Depression, Antidepressants and Hypertensive Disorders of Pregnancy: A Systematic Review. Curr Drug Saf. 14(2): 102-108. 2019. **KQ4E5, KQ5E10a**
- 762. Yulish, NE, Goldberg, SB, et al. The importance of problem-focused treatments: A meta-analysis of anxiety treatments. Psychotherapy: Theory, Research, Practice, Training. 54(4): 321-338. 2017. **KQ4E10a, KQ5E5**
- 763. Yunitri, Ninik, Kao, Ching-Chiu, et al. The effectiveness of eye movement desensitization and reprocessing toward anxiety disorder: A meta-analysis of randomized controlled trials. J Psychiatr Res. 123: 102-113. 2020. **KQ4E10a**, **KQ5E5**
- 764. Zainal, NH, Chan, WW, et al. Pilot randomized trial of self-guided virtual reality exposure therapy for social anxiety disorder. Behav Res Ther. 147: 103984. 2021. PMID: 34740099. dx.doi.org/10.1016/j.brat.2021.103984 **KQ4E7b, KQ5E7b**
- 765. Zareifopoulos, N, Dylja, I. Efficacy and tolerability of vilazodone for the acute treatment of generalized anxiety disorder: A meta-analysis. Asian J Psychiatr. 26: 115-122. 2017. PMID: 28483071. dx.doi.org/10.1016/j.ajp.2017.01.016 KQ4E10a, KQ5E10a
- 766. Zhang, A, Franklin, C, et al. The effectiveness of strength-based, solution-focused brief therapy in medical settings: a systematic review and meta-analysis of randomized controlled trials. J Behav Med. 41(2): 139-151. 2018. **KQ4E10a, KQ5E10a**

- 767. Zhang, A, Park, S, et al. The Effectiveness of Problem-Solving Therapy for Primary Care Patients' Depressive and/or Anxiety Disorders: A Systematic Review and Meta-Analysis. Journal of the American Board of Family Medicine: JABFM. 31(1): 139-150. 2018. PMID: 29330248. dx.doi.org/10.3122/jabfm.2018.01.1702 70 KQ4E10a, KQ5E10a
- 768. Zhang, B, Wang, C, et al. Short-Term Efficacy and Tolerability of Paroxetine Versus Placebo for Panic Disorder: A Meta-Analysis of Randomized Controlled Trials. Front Pharmacol. 11(): 275. 2020. PMID: 32296330. dx.doi.org/10.3389/fphar.2020.00275 KQ4E10a, KQ5E10a
- 769. Zhang, XF, Wu, L, et al. Evaluation of the efficacy and safety of vilazodone for treating major depressive disorder.

 Neuropsychiatr Dis Treat. 11: 1957-65.
 2015. PMID: 26345981.
 dx.doi.org/10.2147/NDT.S87968

 KQ4E10a, KQ5E10a
- 770. Zhang, Y, Huang, G, et al. Duloxetine in treating generalized anxiety disorder in adults: A meta-analysis of published randomized, double-blind, placebocontrolled trials. Asia Pac Psychiatry. 8(3): 215-25. 2016. **KQ4E10a**, **KQ5E10a**
- 771. Zhao, X, Liu, Q, et al. A meta-analysis of selective serotonin reuptake inhibitors (SSRIs) use during prenatal depression

- and risk of low birth weight and small for gestational age. J Affect Disord. 241: 563-570. 2018. **KQ4E5, KQ5E10a**
- 772. Zheng, J, Wang, Z, et al. The efficacy and safety of 10 mg/day vortioxetine compared to placebo for adult major depressive disorder: a meta-analysis. Afr Health Sci. 19(1): 1716-1726. 2019. PMID: 31149002. dx.doi.org/10.4314/ahs.v19i1.48

KQ4E10a, KQ5E10a

- 773. Zheng, W, Cai, DB, et al. Brexanolone for postpartum depression: A meta-analysis of randomized controlled studies. Psychiatry Res. 279: 83-89. 2019. PMID: 31323375. dx.doi.org/10.1016/j.psychres.2019.07.0 06 **KQ4E10a**, **KQ5E10a**
- 774. Zhong, Z, Wang, L, et al. A metaanalysis of effects of selective serotonin reuptake inhibitors on blood pressure in depression treatment: outcomes from placebo and serotonin and noradrenaline reuptake inhibitor controlled trials. Neuropsychiatr Dis Treat. 13: 2781-2796. 2017. PMID: 29158677. dx.doi.org/10.2147/NDT.S141832 KQ4E5, KQ5E10a

775. Zou, Y, Li, H, et al. Efficacy of psychological pain theory-based

cognitive therapy in suicidal patients with major depressive disorder: a pilot study. Psychiatry Res. 249: 23-29. 2017. **KO4E2a, KO5E2a**

Author, Year	Target Pop	Mean Age (Range), years	% Women*	Education	Other SES	Race or Ethnicity	% Screen Pos	BL MH Status
Bergus, 2005 ²⁷	General adults	41 (NR)	66.7	High school grad: NR College grad: NR	Employed: NR Single: NR Other SES: NR	Black: NR Latinx: NR Asian/AA: NR Native Am/AN: NR White: 94.1	13.8	Medication for depression or anxiety: 38%
Bijl, 2003 ²⁸	Older adults	65.6 (55+)	57.2	High school grad: NR College grad: NR	Employed: NR Single: NR Other SES: Education none- low: 65%	Black: NR Latinx: NR Asian/AA: NR Native Am/AN: NR White: NR	17.2	NR
Callahan, 1994 ²⁹	Older adults	65.3 (NR)	75.9	High school grad: NR College grad: NR	Employed: NR Single: NR Other SES: NR	Black: 51.2 Latinx: NR Asian/AA: NR Native Am/AN: NR White: NR	16.2	Depression dx in medical chart: 20.8% Antidepressants: 11.5% Alcohol dependency, CAGE score ≥2: 13.8%
Glavin, 2010 ³⁰	Perinatal	32.5 (≥18)	100 (Postpartum)	High school grad: NR College grad: NR	Employed: NR Single: NR Other SES: NR	Black: NR Latinx: NR Asian/AA: NR Native Am/AN: NR White: NR	10.1	NR
Jarjoura, 2004 ³¹	General adults	45 (24- 67)	68.9	High school grad: NR College grad: NR High school grad: NR College grad: NR	Employed: Single: Other SES: Medicaid or uninsured + below poverty line: 100%	Black: NR Latinx: NR Asian/AA: NR Native Am/AN: NR White: NR	45.4	Treatment for depression: 0%

Author, Year	Target Pop	Mean Age (Range), years	% Women*	Education	Other SES	Race or Ethnicity	% Screen Pos	BL MH Status
Kroenke, 2018 ³²	General adults	49.4 (NR)	71.7	High school grad: NR College grad: 13.3	Employed: NR Single: NR Other SES: Edu high school or less: 53.3%	Black: 49.3 Latinx: NR Asian/AA: NR Native Am/AN: NR White: 45.0	89	t-score ≥55 on PROMIS depression subscale: 59.3% t-score ≥55 on PROMIS anxiety subscale: 72.3%
Leung, 2011 ³³	Perinatal	NR (NR)	100 (Postpartum)	High school grad: NR College grad: NR	Employed: 57.4 Single: 4.5 Other SES: Family income ≤HK\$19,999: 50.4%	Black: NR Latinx: NR Asian/AA: NR Native Am/AN: NR White: NR	25.1	NR
MacArthur, 2002 ³⁴	Perinatal	NR (NR)	100 (Postpartum)	High school grad: NR College grad: NR	Employed: NR Single: NR Other SES: Deprived Townsend quartile: 24.4%; Most deprived Townsend quartile: 24.4%	Black: NR Latinx: NR Asian/AA: NR Native Am/AN: NR White: NR	NR	NR
Morrell, 2009 ³⁵	Perinatal	NR (≥18)	100 (Postpartum)	High school grad: NR College grad: NR	Employed: NR Single: NR Other SES: Living with partner: 93.8%; Rent council or housing association: 14.4%	Black: NR Latinx: NR Asian/AA: NR Native Am/AN: NR White: 95.3%	17.3	EPDS ≥12: 15.2%
Rost, 2001 ³⁶	General adults	42.6 (≥18)	83.9	High school grad: 79.1 College grad: NR	Employed: 55.5 Single: Other SES: Health insurance: 84.1%; Income	Black: NR Latinx: NR Asian/AA: NR Native Am/AN: NR White: 84.3	5.9	NR

Author, Year	Target Pop	Mean Age (Range), years	% Women*	Education	Other SES	Race or Ethnicity	% Screen Pos	BL MH Status
van der Weele, 2012 ³⁷	Older adults	80 (≥75)	72.4	High school grad: NR College grad: NR	(mean) \$10,408 Employed: Single: Other SES: Income only social security: 16.7%; Living independently: 71.5%; Living alone: 64.4%	Black: NR Latinx: NR Asian/AA: NR Native Am/AN: NR White: NR	5.5	MDD: 15% Treatment for depression: 0% >14 drinks/wk alcohol: 9.6%
van der Zee, 2017 ³⁸	Perinatal	30.7 (NR)	100 (Postpartum)	High school grad: NR College grad: NR	Employed: 82.5 Single: NR Other SES: NR	Black: NR Latinx: NR Asian/AA: NR Native Am/AN: NR White: NR	6.6	Lifetime depression: 19.8%
Wells, 2000 ³⁹	General adults	43.7 (≥18)	70.7	High school grad: 29.7 College grad: 19.9	Employed: NR Single: NR Other SES: NR	Black: 7.1 Latinx: 29.6 Asian/AA: NR Native Am/AN: NR White: 57.0	14.3	MDD: 41.4% Any anxiety disorder: 43.3% Antidepressants: 27.4% Alcohol abuse: 7%
Whooley, 2000 ⁴⁰	Older adults	75.8 (≥65)	60.7	High school grad: 81.1 College grad: NR	Employed: NR Single: NR Other SES: NR	Black: 32.6 Latinx: 4.5 Asian/AA: 7.5 Native Am/AN: NR White: 43.9	14.1	Antidepressants, past 12 mo: 19.9%
Wickberg, 2005 ⁴¹	Perinatal	NR (NR)	100 (Pregnant)	High school grad: NR College grad: NR	Employed: NR Single: NR Other SES: NR	Black: NR Latinx: NR Asian/AA: NR Native Am/AN: NR White: NR	13.9	EPDS ≥12: 13.9%

Author, Year	Target Pop	Mean Age (Range), years	% Women*	Education	Other SES	Race or Ethnicity	% Screen Pos	BL MH Status
Williams, 1999 ⁴²	General adults	58 (≥18)	71	High school grad: NR College grad: NR	Employed: NR Single: NR Other SES: Edu (yrs, median): 11; Annual income <\$7200: 39.3% Annual income \$7200-16799: 36.4% Annual income >=16800: 24.3%	Black: 10.4 Latinx: 59.3 Asian/AA: NR Native Am/AN: NR White: 29	37.1	MDD: 8.0% Panic disorder or GAD: 4.1% Alcohol abuse: 15.2%
Yawn, 2012 ⁴³	Perinatal	26.4 (≥18)	100 (Postpartum)	High school grad: NR College grad: NR	Employed: NR Single: NR Other SES: Living with a partner: 75.7%; Income >\$50,000: 37.1%; Uninsured at 2mo postpartum: 36.8%	Black: 18 Latinx: 12 Asian/AA: NR Native Am/AN: NR White: NR	27.9	NR

^{*}Gender was not reported in studies of perinatal patients so participants are counted as women, recognizing that there may be some individuals who do not identify as women; non-binary/gender non-conforming categories were not reported in any studies.

Abbreviations: Asian/AA = Asian/Asian American; BL = baseline; CAGE score = Cut, Annoyed, Guilty, and Eye; dx = diagnosis; EPDS = Edinburgh Postnatal Depression Scale; GAD = generalized anxiety disorder; MDD = major depressive disorder; MH = mental health; Native Am/AN = Native American/Alaska Native; NR = not reported; pos = positive; PROMIS = Patient Reported Outcomes Measurement Information System; SES = socioeconomic status.

Author, Year	IG	Intervention detail	Adherence	Acceptability
Bergus, 2005 ²⁷	IG1	Medical providers of control subjects were not informed of the PHQ-9 results. Providers of intervention subjects were asked to review the completed PHQ-9, which made them aware of the subjects' self-reported severity of depression symptoms. All the providers were educated about the PHQ-9 but were not otherwise influenced to change their practices	NR	Physicians reported the instrument was useful in 18 (78%) of these 23 baseline visits
Bijl, 2003 ²⁸	IG1	4-hour training session covering screening, diagnosis, and treatment of depression. GPs were instructed to provide education, information, drug therapy, and supportive contact to patient. Based on Dutch depression guideline (van Marwijk, 1994). GPs completed diagnostic interview using PRIME-MD when notified patient had screened positive on GDS. Patient enrolled and treated if GP assigned MDD diagnosis. Treatment guidelines consisted of education and information, drug therapy, and supportive counseling. The treatment was divided into two phases: an acute treatment phase, in which the patients had to return every 2 weeks for a period of 2 months, and a continued treatment phase, in which the patients had to return every month for a period of 4 months. The total treatment lasted for 6 months. Recommended drug therapy was 20 mg paroxetine daily. For supportive counseling, the patient and the GP together decided in consultation on one specific problem, which bothered the patient. A practical problem was to be chosen, because it was not the intention to include more reflective forms of psychotherapy.	NR	NR
Callahan, 1994 ²⁹	IG1	Three additional appointments to their primary care physicians were scheduled for intervention patients over 3 months. These occurred immediately after the first extended interview and immediately after the interviews at 1 and 3 months. The patient's medical record was supplemented by the intervention materials, which included an educational flyer for the patient, feedback of the patient's HAM-D score and its interpretation, previous HAM-D scores, and a list of currently prescribed medications that have been associated with depression. The primary care physicians, using this information in addition to his/her own clinical history and examination, made the determination of whether the patient would benefit from therapy for depression. Clinicians received a letter for	NR	NR

Author, Year	IG	Intervention detail	Adherence	Acceptability
		each patient that contained a clinical algorithm detailing the		
		initiation, management, and monitoring of antidepressant		
		medications in elderly patients. General recommendations were to		
		discontinue medications associated with depression (a list of such		
		medications was provided, with alternatives); nortriptyline or		
		imiprimine were recommended first-line agents if medications were		
		initiated, with fluoxetine as a 2 nd -line agent. After 3 intervention		
		visits, physicians were asked to complete a brief questionnaire		
		concerning their clinical decision making for that particular patient.		
Glavin, 2010 ³⁰	IG1	A the standard 2-weeks postpartum home visit by the public health	NR	NR
		nurse (PHN), there was an increased focus on maternal mental		
		health (e.g., brochure) and mothers were informed about study.		
		Mothers were enrolled in the study at the 6 weeks' postpartum visit.		
		At this session, the EPDS was administered and all women were		
		given a supportive counseling session by the PHN (20-min session		
		w/active listening and emphatic communication). Subsequently,		
		supportive counseling was provided by the PHN for the depressed		
		mothers (30 min per session, number of sessions was		
		individualized). PHNs were trained to encourage openness about		
		mental health issues at every clinic visit and system for referral to		
		further treatment in the municipality was implemented. Nurses		
		received 5 days of training about postpartum depression w/monthly		
		supervision by psychologists. The training program consisted of: (i)		
		learning about PPD as a phenomenon, risk factors, symptoms, and		
		treatment; (ii) identification of mental health problems among new		
		mothers; (iii) becoming familiar with EPDS forms and the scoring of		
		these in combination with clinical judgment to identify postpartum		
		mothers with depressive symptoms; (iv) training in supportive		
		counselling methods. Some main elements were emphasized in		
		the counselling: (i) Listen and try to understand how things are from		
		the woman's point of view, (ii) Check your understanding of the		
		situation with the woman if unsure, (iii) Treat the woman with the		
		utmost respect and consideration, (iv) Be self-aware, self-		
		accepting, and open with the woman.		

Author, Year	IG	Intervention detail	Adherence	Acceptability
Jarjoura, 2004 ³¹	IG1	Screening nurse gave residents screening results and provided treatment protocol outline asking them to: (1) explore sx with the pt to affirm screen results; (2) attempt to rule out physical conditions, medications, or other primary psychiatric dx that could explain the results; and (3) do the following if a depression diagnosis was appropriate: (a) educate pt about depression, (b) give pt materials, (c) encourage behavioral treatment at partner agency, (d) discuss antidepressants and decide if appropriate, (e) schedule appt in 4 wks, and (f) ensure pts sees nurse for referral info/help. Nurse arranged behavioral tx appointment if desired, or instructions to make an appointment. Nurse faxed pt information to behavioral tx provider. All residents were trained to follow AHRQ depression tx guidelines. Medications provided for free.	NR	NR
Leung, 2011 ³³	IG1	EPDS used to identify pts w/postnatal depression; those w/scores ≥9/10 or suicidal ideation (positive answer to question 10) offered non-directive counseling by nurses or management by the community psychiatric team as appropriate (as were those in the CG assessed as having likely depression by usual clinical interview). In both conditions, nurses underwent 12-hour training course (3-hour lecture on postnatal depression and 9-hour workshop on non-directive counseling) in addition to basic professional and in-service training; also received ongoing support from doctors and community psychiatric team. Counseling lasted about 30-45 minutes, doctor not involved in study made final management recommendation according to protocol.	67 (29%) of IG women screened positive and thus should have received counseling, 16 did not; 4 of 9 additional cases identified through clinical assessment received counseling; overall, 55/76 (72.4%), or 23.8% of all IG group received counseling.	NR
MacArthur, 2002 ³⁴	IG1	Care led by midwives w/referral to GP as needed. Systematic screening at 4-week postpartum, midwives trained in postpartum depression care. Symptom checklist at first visit, day 10 and 28, and at discharge (10-12 weeks); EPDS for depression screening at day 28 and discharge. Care plans made and visits scheduled based on sx and EPDS results. 10 evidence-based guidelines, summarized in leaflets, were used for subsequent midwife management of physical and psychological disorders. All midwives also trained in general postnatal care, health, and trial design. Continuing contact w/midwives included monthly visit from a study	Data recorded by midwives on the frequency of midwife home visits differed from that recorded by women (table 6). The duration of home visits was recorded only in the midwife records. On the basis of the	NR

Author, Year	IG	Intervention detail	Adherence	Acceptability
		midwife, daily telephone availability for consultations, and monthly newsletters.	number of midwife- recorded visits, the mean total midwife visit duration was 192.3 min (SD, 35.4) in the intervention; and based on the number of visits recorded by the women, mean duration was 186.9 (SD, 33.0).	
Morrell, 2009 ³⁵	IG1	Health visitors trained (manualized) to identify depressive sx using EPDS (face-to-face and/or postal) and to use clinical assessment skills to assess mother's mood including suicidal thoughts; trained to deliver psychologically informed sessions based on CBT or person-centered principles. At-risk women (EPDS scores ≥12; found to be moderately to severely depressed via interview) asked to state their preference for psychological sessions, SSRI, or both. All other women offered usual care or psychological session if assessment indicates woman might benefit. EPDS assessments at 6 and 8 weeks postpartum, health visitor or GP informed if score ≥12.	NR	NR
Rost, 2001 ³⁶	IG1	Physicians and nurses at intervention sites participated in a series of 4 1.5-hour conference calls. Calls reviewed study protocol, went over guidelines for detection and evaluation of depression in primary care, and provided training on pharmacological therapy and referral to mental health specialists. One nurse in each site also completed an 8-hour training session plus 1 phone call to: 1) review current clinical issues in detection and management of major depression in PC settings; 2) used manual and videotapes to train nurses in treatment protocol, and 3) use role playing and written test to ensure nurses mastery of material. Admin staff training in study protocol, including 2-stage depression screening. The objective of initial intervention was to increase the proportion of patients who received pharmacotherapy or psychotherapy for major depression. Once the intervention began, physicians in	Physicians and nurses in intervention sites participated in training calls. Nurses intervened with 92.5% of intervention patients and contacted them an average of 5.2 times during the study. 60% of contacts were by phone, 40% in-person.	NR

Author, Year	IG	Intervention detail	Adherence	Acceptability
		enhanced care practices were informed of their enrolled positive		
		screening results, and told to evaluate the depression diagnosis,		
		give the patient a copy of the AHCPR's Patient Guide to		
		Depression, and ask the patient to return in 1 week to meet with		
		the nurse and see the physician again. Immediately before this		
		return visit, an office nurse trained to provide care management		
		reassessed the patient's depressive symptoms, provided education		
		about treatment options, asked the patient to complete "homework"		
		assignments to increase his or her readiness to engage in active		
		treatment, and arranged subsequent followup contacts. At the 1-		
		week visit, the nurse assessed the 9 criteria for major depression,		
		evaluated the patient's treatment preferences (drugs, CBT,		
		watchful waiting) and identified barriers to care. Nurses provided		
		physicians with a description of the patients' symptoms and		
		treatment preferences for their review before seeing the patient on		
		that same day. Phone and in-person followup took place for the		
		next 5-8 weeks. Nurses prepared monthly patient summaries for		
		providers. Long-term followup began at approximately 9 months		
		after the initial visit. In telephone calls averaging 12 minutes in		
		length, nurse care managers monitored depression symptoms,		
		encouraged patients whose symptoms were resolving to adhere to		
		treatment recommendations, and suggested to patients whose		
		symptoms had not resolved that they raise this problem with their		
		primary care doctor at their next visit. Patients reporting 3 or more		
		of the 9 criteria for depression were called again the next month,		
		whereas patients reporting fewer than 3 depression criteria were		
		called again in 3 months. Primary care doctors reviewed monthly		
		summaries of patient symptoms and current treatment prepared by		
		nurse care managers, along with reminders to adjust treatment for		
		symptomatic patients according to guidelines reviewed by		
		psychiatrist.		
van der Weele,	IG1	PCPs instructed to inform screen-positive pts about their result and	101/121 screen	NR
2012 ³⁷		motivate them for referral to Community Mental Health Clinic for a	positive pts in IG	
		stepped care intervention which included: 1) individual counseling	accepted referral to the	
		about treatment needs and motivation of the patient during 1 or 2	community MHC to	
		home visits by a community psychiatric nurse; 2) coping with	start the intervention.	

Author, Year	IG	Intervention detail	Adherence	Acceptability
		depression course; 3) referral back to GP to discuss further treatment if indicated. The Coping with Depression course was based on CBT and consists of 10 weekly group meetings with 2 course instructors and 6-10 participants. If patients could not attend, they were offered the course in-home.	Course participation was accepted by 23/101 (19%) and completed by 70%. 2 followed the course on individual basis, and 21 others participated in a group course. When adherence was examined by age group (75-79 v. 80+), similar rates of uptake with NS differences.	
van der Zee, 2017 ³⁸	IG1	On initiation of the screening, a guideline was developed containing instructions on use of the EPDS, interpretation, and referral options. The guideline was discussed in structured, intercollegiate learning sessions by the professionals. During the home visit 2 weeks postpartum, the WCC nurse explained the purpose of screening for postpartum depression and asked the mother to complete an EPDS form before the WCC visits at 1, 3, and 6 months. During these visits, the WCC physician scored the EPDS and discussed the outcome with the mother. A score ≥13 was interpreted as indicating a high risk of having major depression. If the physician's clinical impression was consistent with the score, guideline instructions were to refer the mother to her family practitioner or mental health care professional. EPDS scores from 9 to 12 were an indication for minor depression. According to the guideline, mothers with scores from 9 to 12 were offered a home visit by the WCC nurse to clarify if the mothers could cope with these symptoms on their own, with support from WCC, or needed further referral. In case of suicidal ideation, 24-hour crisis services were available provided by the mental health care organizations in the region. Followup was part of standard care.	NR	NR
Wells, 2000 ³⁹	IG1	QI-Med Support and QI-CBT groups analyzed together. In both IGs, practices provided in-kind resources; training provided to PCP, nursing supervisor, and MH specialist to implement the	NR	NR

Author, Year	IG	Intervention detail	Adherence	Acceptability
		interventions, including a 2-day workshop to review depression treatment and principals of collaborative care. Trained "leaders" distributed clinician manuals, initiated monthly lectures, and provided academic detailing prior to pt recruitment. Monthly team meetings held where leaders provided audit + feedback on the clinic or clinician level. Nurses also received 1-day workshop on how to conduct brief clinical assessments, patient education, and behavioral activation based on study manual/video. Monthly phone calls held between leaders and study team to review study progress. Other materials provided to sites (slides, pocket cards, videos, study charts, etc.). IG provided list of enrolled patients. In QI-Meds, nurse specialist performed initial patient assessment, PCP used that assessment to formulate a treatment plan with the patient. Nurses supported medication adherence through monthly visits or calls. QI-Meds patients able to access counseling via usual options with usual co-pay. In QI-Therapy, PCP used nurse assistant to formulate treatment plan with patient and referred, as appropriate, to CBT, available in English and Spanish. Studytrained psychotherapists provided individual and group CBT for a reduce co-pay (\$0-10); patients could access other therapy for the usual co-payments (\$20-35). Brief (4-session) CBT recommended for patients with minor depression. Medication treatment from regular PCP was available if preferred by patient, but nurse specialists did not provide monthly medication management followup.		
Wells, 2000 ³⁹	IG2	In both IGs, practices provided in-kind resources; training provided to PCP, nursing supervisor, and MH specialist to implement the interventions, including a 2-day workshop to review depression treatment and principals of collaborative care. Trained "leaders" distributed clinician manuals, initiated monthly lectures, and provided academic detailing prior to pt recruitment. Monthly team meetings held where leaders provided audit + feedback on the clinic or clinician level. Nurses also received 1-day workshop on how to conduct brief clinical assessments, patient education, and behavioral activation based on study manual/video. Monthly phone calls held between leaders and study team to review study	NR	NR

Author, Year	IG	Intervention detail	Adherence	Acceptability
		progress. Other materials provided to sites (slides, pocket cards,		
		videos, study charts, etc.). IG provided list of enrolled patients. In		
		QI-Therapy, PCP used nurse assistant to formulate treatment plan		
		with patient and referred, as appropriate, to CBT, available in		
		English and Spanish. Study-trained psychotherapists provided		
		individual and group CBT for a reduced co-pay (\$0-10); patients		
		could access other therapy for the usual co-payments (\$20-35).		
		Brief (4-session) CBT recommended for patients with minor		
		depression. Medication treatment from regular PCP was available if		
		preferred by patient, but nurse specialists did not provide monthly		
		medication management followup.		
Wells, 2000 ³⁹	IG3	In both IGs, practices provided in-kind resources; training provided	NR	NR
		to PCP, nursing supervisor, and MH specialist to implement the		
		interventions, including a 2-day workshop to review depression		
		treatment and principals of collaborative care. Trained "leaders"		
		distributed clinician manuals, initiated monthly lectures, and		
		provided academic detailing prior to pt recruitment. Monthly team		
		meetings held where leaders provided audit + feedback on the		
		clinic or clinician level. Nurses also received 1-day workshop on		
		how to conduct brief clinical assessments, patient education, and		
		behavioral activation based on study manual/video. Monthly phone		
		calls held between leaders and study team to review study		
		progress. Other materials provided to sites (slides, pocket cards,		
		videos, study charts, etc.). IG provided list of enrolled patients. In		
		QI-Meds, nurse specialist performed initial patient assessment,		
		PCP used that assessment to formulate a treatment plan with the		
		patient. Nurses supported medication adherence through monthly		
		visits or calls. QI-Meds patients able to access counseling via usual		
		options with usual co-pay.		
Whooley, 2000 ⁴⁰	IG1	Primary care physicians in the intervention clinics were notified of	12% of participants	NR
		each participant's GDS score on the day of the participant's visit to	attend the group	
		the medical clinic and given an instruction sheet indicating the	sessions	
		ranges of scores associated with depression. It was suggested that		
		physicians refer participants with severe depressive symptoms		
		(GDS ≥11) to the Psychiatry Department, and evaluate and treat		
		participants with mild to moderate depressive symptoms (GDS		

Author, Year	IG	Intervention detail	Adherence	Acceptability
		scores of 6–10) themselves. In addition, intervention clinic participants with depression were offered a series of organized educational group sessions on coping with depression. Family members were invited to attend the group sessions. This series, which consisted of 6 weekly educational sessions followed by 1 booster session 4 to 6 months later, was developed by a psychiatrist and led by a psychiatric nurse. Topics included the nature of depression, its clinical course, physical and emotional manifestations, relation to other medical conditions, treatment alternatives, medications and their side effects, coping mechanisms, and preventive strategies. Sessions were conducted at the Kaiser Permanente Medical Center Psychiatry Clinic. Study provided 1-hr educational sessions for clinicians at both IG and CG clinics on assessment of depression, differential diagnosis, suicidal risk assessment, management of depression, treatment options, duration of treatment, and evaluation of dementia vs. pseudodementia, which was attended by ~60% of clinicians.		
Wickberg, 2005 ⁴¹	IG1	Midwives received information about aim of study; also received a 1-afternoon session about different aspects of depression (e.g., sx, etiology, and effects) and about the value of listening and support. All women took EPDS at gestational week 25 and week 36; those who scored 12 at week 25 were phoned to ask for permission to disclose score to midwife.	NR	NR
Williams, 1999 ⁴²	IG1	Combination of case-finding interventions (single question and 20-item CES-D instrument).	NR	Physician rating of case-finding helpfulness: 38% very helpful, 29% somewhat helpful, 29% no impact, 2% somewhat unhelpful, 2% very unhelpful. Staff physicians generally rated helpfulness higher than residents
Williams, 199942	IG2	CES-D validated questionnaire w/20 items that focuses on	NR	NR

Author, Year	IG	Intervention detail	Adherence	Acceptability
		depressive symptoms in the last week; scores ≥16 identify people w/probable depression; self-administered unless pt could not read or requested it be read to them. All physicians given copy of "Quick Reference Guide for Clinicians" on managing depression in primary care and attended a continuing education session on interpreting case-finding questionnaires, diagnosing depression, and depression treatment.		
Williams, 1999 ⁴²	IG3	Single question: "Have you felt depressed or sad much of the time in the past year?"; self-administered unless pt could not read or requested it be read to them. All physicians given copy of "Quick Reference Guide for Clinicians" on managing depression in primary care and attended a continuing education session on interpreting case-finding questionnaires, diagnosing depression, and depression treatment.	NR	NR
Yawn, 2012 ⁴³	IG1	All women screened w/EPDS and PHQ-9 and queried about suicidal ideation; clinicians had routine access to screening test results. Clinicians were trained in a multistep postpartum depression screening and diagnosis process, practices provided w/a set of tools to facilitate diagnosis, followup, and postpartum depression management. The tools included an outline for the content of followup postpartum depression visits, including repeated use of the PHQ-9 to help determine response to therapy, and a written format for nursing followup telephone calls that dealt with medication initiation, adherence, and side effects. Selection, modification, and followup of specific types of therapy were left to the discretion of the physician and patient, with the support tools to describe common side effects and usual dose range for medications and an explanation of cognitive behavioral therapy. Standard recommended was for 6 in-person contacts and 5 to 9 nurse calls (number depending on the duration of symptoms) to monitor symptoms and support treatment engagement. Materials also included an immediate action protocol for patients at high risk of suicide.	250/287 (87%) of IG diagnosed w/depression received ≥1 nursing support calls; 5 had no attempted contacts. Only 22% had ≥2 calls (mean, 2.3 calls). No women in CG had a followup call. Loss of insurance potential reason for lack of followup calls.	NR

Abbreviations: AHRQ = Agency for Healthcare Research and Quality; CBT = cognitive behavioral therapy; CES-D = Center for Epidemiological Studies Depression; EPDS = Edinburgh Postnatal Depression Scale; GDS = Geriatric Depression Scale; GP = general practitioner; IG = intervention group; MHC = mental health care; NR = not reported; PC = primary care; PCP = primary care provider; PHN = public health nurse; PHQ = Patient Health Questionnaire; PPD =

Appendix E Table 2. Intervention Description of Depression Screening Studies (KQ1) postpartum depression; PRIME-MD = Primary Care Evaluation of Mental Disorders; QI = quality improvement; SSRIs = selective serotonin reuptake inhibitors; WCC = well-child care.

Appendix E Table 3. Depression Prevalence Results for Studies of Depression Screening (KQ1)

Author (Pop)	Measure	IG	Analyzed	FUP, wks	OR (95% CI)	IG n/N (%)	CG n/N (%)	p- value	Adj
Williams, 1999 ⁴² (G)	Depression dx	IG1	All	13	0.67 (0.37 to 1.21)	56/153 (37.0)	30/65 (46.0)	0.19	Yes
Glavin, 2010 ³⁰ (PP)	EPDS ≥ 10	IG1	All	p13	0.4 (0.3 to 0.6)	65/1516 (4.3)	42/405 (10.4)	<0.05	No
	EPDS ≥ 10	IG1	All	p26 (20)	0.5 (0.3 to 0.8)	40/1122 (3.6)	32/367 (8.8)	<0.05	No
	EPDS ≥ 10	IG1	All	0	0.6 (0.4 to 0.8)	164/1806 (9.1)	64/441 (14.5)	<0.05	No
Leung, 2011 ³³ (PP)	EPDS ≥ 10	IG1	All	p26 (18)	0.53 (0.32 to 0.86)	30/231 (13.0)	51/231 (22.1)	<0.05	No
	EPDS ≥ 10	IG1	All	p78	1.11 (0.66 to 1.88)	34/231 (14.7)	31/231 (13.4)	NR, NSD	NR
Morrell, 2009 ³⁵ (PP)	EPDS ≥12	IG1	All	p26 (20)	0.67 (0.52 to 0.86)	205/1745 (11.7)	150/914 (16.4)	0.002	Yes
	EPDS ≥12	IG1	All	0	1.11 (0.92 to 1.34)	404/2277 (17.7)	191/1172 (16.3)	NR	NR
Wickberg, 2005 ⁴¹ (Pr)	EPDS ≥12	IG1	All	g36 (11)	0.8 (0.48 to 1.35)	26/273 (9.5)	40/345 (11.5)	<0.001	NR
	EPDS ≥12	IG1	All	0	1.21 (0.78 to 1.87)	48/318 (15.1)	45/351 (12.8)	NR	NR
MacArthur, 2002 ³⁴ (PP)	EPDS ≥13	IG1	All	p17 (12)	0.47 (0.31 to 0.76)	115/801 (14.4)	149/702 (21.2)	<0.05	Yes
Whooley, 2000 ⁴⁰ (O)	GDS ≥6	IG1	GDS ≥11 at BL	104	0.8 (0.2 to 3.4)	8/13 (62.0)	14/21 (67.0)	0.8	No
	GDS ≥6	IG1	All	104	0.7 (0.4 to 1.3)	41/97 (42.0)	54/109 (50.0)	0.3	No
van der Zee, 2017 ³⁸ (PP)	Major and minor depression diagnosis	IG1	All	p39 (36)	0.38 (0.24 to 0.61)	56/1843 (3.0)	105/1246 (8.4)	<0.001	Yes
All and the second second	Major depression diagnosis	IG1	All	p39 (36)	0.3 (0.13 to 0.66)	11/1843 (0.6)	31/1246 (2.5)	0.001	Yes

Abbreviations: Adj = adjusted; BL = baseline; CG = control group; dx = diagnosis; EPDS = Edinburgh Postnatal Depression Scale; FUP = followup; G = general adults; GDS = Geriatric Depression Scale; IG = intervention group; NR = not reported; NSD = no significant difference; O = older adults; OR = odds ration; Pop = population; PP = postpartum population; Pr = pregnant population; wks = weeks.

Appendix E Table 4. Depression Remission Results for Studies of Depression Screening (KQ1)

Author, Year (Pop)	Measure	IG	Analyzed	FUP, wks	OR (95% CI)	IG n/N (%)	CG n/N (%)	p- value	Adj
Williams, 1999 ⁴² (G)	≤1 MDD sx	IG1	Depression dx at BL	13	2.51 (0.98 to 6.44)	32/67 (48.0)	8/30 (27.0)	<0.05	Yes
Rost, 2001 ³⁶ (G)	CESD <16	IG1	New treatment episode	26	1.51 (0.79 to 2.9)	30/97 (31.0)	21/92 (23.0)	NR	NR
	CESD <16	IG1	New treatment episode	52	2.33 (1.24 to 4.4)	40/85 (47.0)	24/87 (28.0)	NR	NR
	CESD <16	IG1	New treatment episode	104	4.06 (1.99 to 8.27)	51/69 (74.0)	30/73 (41.0)	<0.05	No
Wells, 2000 ³⁹ (G)	CESD <20	IG1	All	26	1.46 (1.13 to 1.88)	343/770 (44.6)	137/386 (35.6)	0.005	Yes
	CESD <20	IG1	All	52	1.33 (1.03 to 1.72)	342/752 (45.5)	144/374 (38.6)	0.04	Yes
	CIDI negative, full	IG2	All	104	1.14 (0.85 to 1.54)	285/413 (69.0)	255/386 (66.0)	NSD	Yes
	CIDI negative, full	IG3	All	104	0.81 (0.6 to 1.09)	218/357 (61.0)	255/386 (66.0)	NSD	Yes
	CIDI negative, 2- item	IG1	All	26	1.51 (1.18 to 1.93)	463/770 (60.1)	193/386 (50.1)	0.001	Yes
	CIDI negative, 2- item	IG1	All	52	1.46 (1.14 to 1.88)	439/752 (58.4)	183/374 (48.8)	0.005	Yes
	CIDI negative, 2- item	IG1	All	104	1.03 (0.81 to 1.31)	482/835 (57.7)	235/413 (57.0)	NR	NR
	CIDI negative, 2- item	IG1	Black or Latinx	260	1.89 (1.18 to 3.04)	133/220 (60.5)	46/103 (44.2)	NR	NR
	CIDI negative, 2- item	IG1	All	260	1.32 (1 to 1.73)	428/679 (63.0)	176/312 (56.4)	NR	NR
	CIDI negative, 2- item	IG1	White	260	1.13 (0.8 to 1.62)	274/410 (66.8)	128/200 (64.0)	NR	NR
	CIDI negative, 2-	IG2	All	26	1.5 (1.15 to 1.97)	263/446 (59.0)	202/413 (49.0)	<0.05	Yes

Appendix E Table 4. Depression Remission Results for Studies of Depression Screening (KQ1)

Author, Year (Pop)	Measure	IG	Analyzed	FUP, wks	OR (95% CI)	IG n/N (%)	CG n/N (%)	p- value	Adj
	item								
	CIDI negative, 2- item	IG2	All	52	1.32 (1.01 to 1.73)	263/446 (59.0)	215/413 (52.0)	<0.05	Yes
Wells, 2000 ³⁹ continued (G)	CIDI negative, 2- item	IG2	All	104	1.14 (0.87 to 1.5)	268/446 (60.0)	235/413 (57.0)	NSD	Yes
	CIDI negative, 2- item	IG2	All	260	1.37 (1 to 1.86)	228/357 (63.8)	176/312 (56.4)	0.05	Yes
	CIDI negative, 2- item	IG2	Black or Latinx	260	2.26 (1.33 to 3.84)	84/130 (64.4)	46/103 (44.2)	0.01	Yes
	CIDI negative, 2- item	IG2	White	260	0.93 (0.61 to 1.42)	131/200 (65.6)	128/191 (64.0)	0.74	Yes
	CIDI negative, 2- item	IG3	All	26	1.51 (1.14 to 2)	230/389 (59.0)	202/413 (49.0)	<0.05	Yes
	CIDI negative, 2- item	IG3	All	52	1.28 (0.97 to 1.69)	226/389 (58.0)	215/413 (52.0)	<0.05	Yes
	CIDI negative, 2- item	IG3	All	104	0.93 (0.7 to 1.22)	214/389 (55.0)	235/413 (57.0)	NSD	Yes
	CIDI negative, 2- item	IG3	White	260	1.2 (0.8 to 1.81)	143/210 (68.1)	128/200 (64.0)	0.34	Yes
	CIDI negative, 2- item	IG3	All	260	1.27 (0.92 to 1.74)	200/322 (62.1)	176/312 (56.4)	0.08	Yes
	CIDI negative, 2- item	IG3	Black or Latinx	260	1.48 (0.84 to 2.61)	49/90 (54.6)	46/103 (44.2)	0.13	Yes
Glavin, 2010 ³⁰ (PP)	EPDS <10	IG1	BL	p13	2.34 (1.22 to 4.49)	95/128 (74.2)	32/58 (55.2)	NR	NR
	EPDS <10	IG1	EPDS ≥10 at BL	p26 (20)	2.34 (1.1 to 4.97)	75/96 (78.1)	29/48 (60.4)	NR	NR

Appendix E Table 4. Depression Remission Results for Studies of Depression Screening (KQ1)

Author, Year (Pop)	Measure	IG	Analyzed	FUP, wks	OR (95% CI)	IG n/N (%)	CG n/N (%)	p- value	Adj
Morrell, 2009 ³⁵ (PP)	EPDS<12	IG1	EPDS ≥12 at p06	p26 (20)	1.67 (1.05 to 2.63)	179/271 (66.1)	80/147 (54.4)	0.028	Yes
Wickberg, 2005 ⁴¹ (Pr)	EPDS<12	IG1	EPDS ≥12 at BL	g36 (11)	4.81 (1.81 to 12.8)	22/42 (52.4)	8/43 (18.6)	NR	NR
Callahan, 1994 ²⁹ (O)	HAM-D≤10	IG1	All	26	1.06 (0.34 to 3.28)	10/76 (13.2)	7/60 (11.7)	NR	No
Bijl, 2003 ²⁸ (O)	MADRS <10	IG1	All	8	1.33 (0.61 to 2.89)	18/67 (27.0)	16/74 (22.0)	NR, NSD	Yes
	MADRS <10	IG1	All	26	2.49 (1.19 to 5.24)	29/60 (48.0)	18/66 (66.0)	<0.05	Yes
	MADRS <10	IG1	All	52	1.14 (0.56 to 2.32)	26/56 (46.0)	29/67 (43.0)	NR, NSD	Yes
Bergus, 2005 ²⁷ (G)	PHQ-9 <5	IG1	PHQ-9 ≥10 at BL	10	0.93 (0.21 to 4.11)	5/14 (36.0)	6/16 (38.0)	NR, NSD	No
	PHQ-9 <5	IG1	All	10	2.01 (0.66 to 6.16)	13/24 (54.0)	10/27 (37.0)	0.22	No
	PHQ-9 <5	IG1	All	24	1.7 (0.56 to 5.2)	12/24 (52.0)	10/27 (38.0)	0.35	No
	PHQ-9 <5	IG1	PHQ-9 ≥10 at BL	24	2.93 (0.66 to 13.09)	8/14 (54.0)	5/16 (31.0)	NR, NSD	No
Bijl, 2003 ²⁸ (O)	PRIME-MD recovered	IG1	All	26	0.89 (0.43 to 1.85)	35/58 (60.3)	41/65 (63.1)	NR, NSD	No
	PRIME-MD recovered	IG1	All	52	0.83 (0.41 to 1.68)	25/58 (43.1)	32/67 (47.8)	0.60	No

Abbreviations: Adj = adjusted; BL = baseline; CES-D = Center for Epidemiological Studies Depression; CG = control group; CIDI = Composite International Diagnostic Interview; dx = diagnosis; EPDS = Edinburgh Postnatal Depression Scale; FUP = followup; g = weeks' gestation; G = general adults; GDS = Geriatric Depression Scale; IG = intervention group; MADRS = Montgomery-Asberg Depression Rating Scale; MDD = major depressive disorder; NR = not reported; NSD = no significant difference; O = older adults; OR = odds ratio; p = weeks postpartum; PHQ = Patient Health Questionnaire; Pop = population; PP = postpartum population; PRIME-MD = Primary Care Evaluation of Mental Disorders; wks = weeks.

Appendix E Table 5. Depression Response Results for Studies of Depression Screening (KQ1)

Author, Year (Pop)	Measure	IG	Analyzed	FUP, wks	OR (95% CI)	IG n/N (%)	CG n/N (%)	p- value	Adj
Jarjoura, 2004 ³¹ (G)	10-pt reduction in BDI-	IG1	All	52	2.3 (0.69 to 7.7)	11/33 (32.0)	5/28 (17.0)	NR	NR
Bijl, 2003 ²⁸ (O)	50% decrease in MADRS	IG1	All	8	2.36 (1.05 to 5.28)	21/67 (31.0)	12/74 (16.0)	<0.05	Yes
	50% decrease in MADRS	IG1	All	26	2.06 (0.97 to 4.37)	25/60 (42.0)	17/66 (26.0)	NR, NSD	Yes
	50% decrease in MADRS	IG1	All	52	1.37 (0.67 to 2.81)	26/56 (46.0)	26/67 (39.0)	NR, NSD	Yes
van der Weele, 2012 ³⁷ (O)	50% decrease in MADRS	IG1	Age 75-79	26	0.8 (0.27 to 2.35)	7/47 (14.9)	9/50 (18.0)	0.68	No
	50% decrease in MADRS	IG1	All	26	0.66 (0.33 to 1.32)	17/107 (15.9)	23/103 (22.3)	0.24	No
	50% decrease in MADRS	IG1	Age 80+	26	0.56 (0.22 to 1.39)	10/60 (16.7)	14/53 (26.4)	0.21	No
	50% decrease in MADRS	IG1	All	52	0.52 (0.28 to 1)	21/101 (20.8)	31/93 (33.3)	0.049	No
	50% decrease in MADRS	IG1	Age 75-79	52	0.51 (0.22 to 1.22)	13/46 (28.3)	20/46 (43.5)	0.13	No
	50% decrease in MADRS	IG1	Age 80+	52	0.56 (0.2 to 1.53)	8/55 (14.5)	11/47 (23.4)	0.25	No
Bergus, 2005 ²⁷ (G)	50% decrease in PHQ-9	IG1	PHQ-9 ≥10 at BL	10	1.08 (0.24 to 4.79)	9/14 (64.0)	10/16 (60.0)	NR, NSD	No
	50% decrease in PHQ- 9	IG1	All	10	2.15 (0.69 to 6.71)	16/24 (67.0)	13/27 (48.0)	NR, NSD	No
	50% decrease in PHQ-9	IG1	All	24	1.08 (0.36 to 3.24)	12/24 (52.0)	13/27 (48.0)	NR, NSD	No
	50% decrease in PHQ-9	IG1	PHQ-9 ≥10 at BL	24	1.94 (0.42 to 8.92)	10/14 (69.0)	9/16 (54.0)	NR, NSD	No
Yawn, 2012 ⁴³ (PP)	5-pt decrease in PHQ- 9	IG1	EPDS ≥10 at BL	p52 (44)	1.74 (1.05 to 2.86)	98/219 (45.0)	60/178 (35.0)	NR	Yes

Abbreviations: Adj = adjusted; BL = baseline; BDI = Beck Depression Inventory; CG = control group; dx = diagnosis; FUP = followup; g = weeks' gestation; G = general adults; IG = intervention group; MADRS = Montgomery-Asberg Depression Rating Scale; MDD = major depressive disorder; NR = not reported; NSD = no significant difference; O = older adults; OR = odds ratio; p = weeks postpartum; Pop = population; PP = perinatal population; PHQ = patient health questionnaire; wks = weeks.

Author, year (Pop)	Measure	Scale range	Higher=	Analyzed	IG	FUP, wks	IG n	CG n	IG BL Mean (SD)	CG BL Mean (SD)	IG Chg Mean (SD)	CG Chg Mean (SD)	Diff in Chg (CI)	p-value	Adj
Bergus, 2005 ²⁷ (G)	PHQ-9	0-27	Worse	All	IG1	10	24	27	12 (NR)	12.7 (NR)	-5.8 (NR)	-5.8 (NR)	NR	NR, NSD	Yes
	PHQ-9	0-27	Worse	All	IG1	24	24	27	12 (NR)	12.7 (NR)	-5.7 (NR)	-5 (NR)	NR	0.45	Yes
	PHQ-9	0-27	Worse	PHQ-9 ≥10 at BL	IG1	10	14	16	16.1 (NR)	15.4 (NR)	-7.3 (NR)	-9.1 (NR)	NR	NR, NSD	Yes
	PHQ-9	0-27	Worse	PHQ-9 ≥10 at BL	IG1	24	14	16	16.1 (NR)	15.4 (NR)	-8.5 (NR)	-8.2 (NR)	NR	NR, NSD	Yes
Jarjoura, 2004 ³¹ (G)	BDI-II	0-63	Worse	All	IG1	26	28	33	28 (10.6)	23 (11.5)	NR	NR	-7.6 (-15 to -0.4)	NR	No
	BDI-II	0-63	Worse	All	IG1	52	28	33	28 (10.6)	23 (11.5)	NR	NR	-6.5 (-14 to 1.2)	NR	No
Kroenke, 2018 ³² (G)	PROMIS- Depression	4-20	Worse	All	IG1	13	151	149	55.8 (10.4)	56 (9.1)	-3.1 (NR)	-1.6 (NR)	-1.5 (NR)	0.174	NR
Rost, 2001 ³⁶ (G)	CESD	0-60	Worse	In treatment at BL	IG1	26	NR	NR	56.9 ()	57.4 ()	-14.5 (NR)	-11 (NR)	-3.5 (NR)	NR, NSD	Yes
	CESD	0-60	Worse	New treatment episode	IG1	26	97	92	55.1 (NR)	52.7 (NR)	-21.7 (NR)	-13.7 (NR)	-8.2 (-0.2 to -16.1)	0.04	Yes
Bijl, 2003 ²⁸ (O)	GDS	0-15	Worse	All	IG1	8	70	75	7.3 (NR)	7.6 (NR)	-1.8 (NR)	-1.8 (NR)	NR	NR, NSD	Yes
	PRIME-MD	NR	Worse	All	IG1	26	70	75	6.1 (6.7)	6.3 (8.7)	-3.3 (7.9)	-2.3 (9.8)	-1 (-3.9 to 1.9)	NR, NSD	Yes
	GDS	0-15	Worse	All	IG1	26	70	75	7.3 (NR)	7.6 (NR)	-2.6 (NR)	-2.4 (NR)	NR	NR, NSD	Yes
	MADRS	0-60	Worse	All	IG1	52	58	67	19.3 (8.7)	18.7 (7.7)	-7.8 (9)	-7.2 (9)	-0.6 (-3.8 to	0.70	Yes

Author, year (Pop)	Measure	Scale range	Higher=	Analyzed	IG	FUP, wks	IG n	CG n	IG BL Mean (SD)	CG BL Mean (SD)	IG Chg Mean (SD)	CG Chg Mean (SD)	Diff in Chg (CI)	p-value	Adj
	PRIME-MD	NR	Worse	All	IG1	52	70	75	6.1 (6.7)	6.3 (8.7)	-2.9 (7.9)	-2.6 (9.7)	2.6) -0.3 (-3.2 to 2.6)	NR, NSD	Yes
	GDS	0-15	Worse	All	IG1	52	70	75	7.3 (NR)	7.6 ()	-2.6 (NR)	-2.9 (NR)	NR	NR, NSD	Yes
Callahan, 1994 ²⁹ (O)	HAM-D	0-52	Worse	All	IG1	26	76	60	22 (NR)	21.8 (NR)	-4.2 (NR)	-4.9 (NR)	NR	NR, NSD	No
	HAM-D	0-52	Worse	All	IG1	39	NR	NR	22 (NR)	21.8 (NR)	-6.1 (NR)	-7 (NR)	NR	NR, NSD	No
van der Weele, 2012 ³⁷ (O)	MADRS	0-60	Worse	Age 75- 79	IG1	26	47	50		NR	-1.2 (6.5)	-3 (5.7)	1.6 (-0.6 to 4.2)	0.12	Yes
	MADRS	0-60	Worse	Age 75- 79	IG1	52	46	46	NR	NR	-4.3 (6.2)	-4.6 (5.2)	0.3 (-2 to 2.6)	0.36	Yes
	MADRS	0-60	Worse	Age 80+	IG1	26	60	53	NR	NR	-0.9 (6.2)	-2.7 (6.1)	1.2 (-0.5 to 4.1)	0.25	Yes
	MADRS	0-60	Worse	Age 80+	IG1	52	55	47	NR	NR	-2 (6)	-4.6 (7.1)	2.6 (0.1 to 5.1)	0.12	Yes
	MADRS	0-60	Worse	All	IG1	26	107	103	NR	NR	-1.1 (6.3)	-2.9 (5.9)	1.4 (0.1 to 3.5)	0.056	Yes
	MADRS	0-60	Worse	All	IG1	52	101	93	NR	NR	-3.1 (6.1)	-4.6 (6.2)	1.5 (-0.2 to 3.2)	0.0888	Yes

Author, year (Pop)	Measure	Scale range	Higher=	Analyzed	IG	FUP, wks	IG n	CG n	IG BL Mean (SD)	CG BL Mean (SD)	IG Chg Mean (SD)	CG Chg Mean (SD)	Diff in Chg (CI)	p-value	Adj
Whooley, 2000 ⁴⁰ (O)	GDS	0-15	Worse	All	IG1	104	76	97	8.2 (26.7)	8.4 (31.2)	-1.8 (3.5)	-2.2 (3.9)	0.3 (-0.7 to 1.4)	0.41	Yes
	GDS	0-15	Worse	GDS ≥11 at BL	IG1	104	13	21	NR	NR	-5.6 (4.3)	-3.4 (4.1)	-2.2 (-5.1 to 0.7)	0.15	Yes
	GDS	0-15	Worse	GDS 6- 10 at BL	IG1	104	69	76	NR	NR	-1.6 (3.3)	-1.8 (3.5)	0.2 (-0.9 to 1.3)	0.70	Yes
Glavin, 2010 ³⁰ (PP)	EPDS	0-30	Worse	All	IG1	p13	1516	405	NR	NR	FU=3.8 (3.4)	FU=4.9 (3.8)	NR	NR	NR
	EPDS	0-30	Worse	All	IG1	p26 (20)	1122	367	NR	NR	FU=3.1 (3.3)	FU=4.8 (3.3)	NR	NR	NR
	EPDS	0-30	Worse	EPDS ≥10 at BL	IG1	p13	128	58	12.6 (3.6)	12.5 (2.4)	-5.4 (4.9)	-2.7 (4.7)	-2.7 (-4.2 to -1.2)	0.001	No
	EPDS	0-30	Worse	EPDS ≥10 at BL	IG1	p26 (20)	97	49	12.6 (3.6)	12.5 (2.4)	-5.9 (4.9)	-3.4 (4.8)	-2.5 (-4.2 to -0.8)	0.003	No
Leung, 2011 ³³ (PP)	EPDS	0-30	Worse	All	IG1	p26 (18)	231	231	6.4 (4.3)	NR	-1.3 (3.8)	FU=6.5 (4.4)	NR	<0.001	No
	EPDS	0-30	Worse	All	IG1	p78	231	231	6.4 (4.3)	NR	-0.7 (3.9)	FU=5.8 (3.6)	NR	0.819	No
MacArthur, 2002 ³⁴ (PP)	EPDS	0-30	Worse	All	IG1	p17 (12)	801	702	()	NR	FU=6.4 (0.4)	FU=8.1 (11.1)	-1.7 (-2.5 to -0.8)	<0.0001	No
Morrell, 2009 ³⁵ (PP)	EPDS	0-30	Worse	All	IG1	p26 (20)	1745	914	6.6 (4.8)	6.8 (5)	-1.1 (4.8)	-0.4 (5.1)	-1 (-1.5 to -0.4)	0.001	Yes

Author, year (Pop)	Measure	Scale range	Higher=	Analyzed	IG	FUP, wks	IG n	CG n	IG BL Mean (SD)	CG BL Mean (SD)	IG Chg Mean (SD)	CG Chg Mean (SD)	Diff in Chg (CI)	p-value	Adj
	EPDS	0-30	Worse	EPDS ≥12 at p06	IG1	p26 (20)	271	147	15.1 (2.9)	15.4 (3.2)	-5.9 (4.7)	-4.1 (5)	-2.1 (-3.4 to -0.8)	0.002	Yes
Wickberg, 2005 ⁴¹ (Pr)	EPDS	0-30	Worse	All	IG1	g36 (11)	226	231	6.4 (6.2)	6.1 (5.2)	-1 (5.7)	0 (5.4)	-1.1 (-2.1 to 0)	<0.05	NR

Abbreviations: Adj = adjusted; BL = baseline; BDI = Beck Depression Inventory; CES-D = Center for Epidemiological Studies Depression; CG = control group; CI = confidence interval; Diff = difference; dx = diagnosis; EPDS = Edinburgh Postnatal Depression Scale; FUP = followup; g = weeks' gestation; G = general adults; GDS = Geriatric Depression Scale; HAM-D = Hamilton Rating Scale for Depression; IG = intervention group; MADRS = Montgomery-Asberg Depression Rating Scale; MDD = major depressive disorder; NR = not reported; NSD = no significant difference; O = older adults; p = weeks postpartum; PHQ = Patient Health Questionnaire; Pop = population; PP = postpartum population; Pr = pregnant population; PRIME-MD = Primary Care Evaluation of Mental Disorders; PROMIS = Patient Reported Outcomes Measurement Information System; SD = standard deviation; wks = weeks.

Appendix E Table 7. Other Continuous Measures of Mental Health Results for Studies of Depression Screening (K1)

Author, Year (Pop)	Outcome	Measure	Scale range	Higher=	Analyzed	IG	FUP, wks	IG n	CG n	IG BL Mean (SD)	CG BL Mean (SD)	IG Chg Mean (SD)	CG Chg Mean (SD)	Diff in Chg (CI)	p- value	Adj
Kroenke, 2018 ³² (G)	Anxiety symptoms	PROMIS- Anxiety	4-20	Worse	All	IG1	13	151	149	59 (10.1)	59.2 (8.7)	-3 (NR)	-2.1 (NR)	-0.8 (NR)	0.471	NR
Morrell, 2009 ³⁵ (PP)	Anxiety symptoms	STAI	20-80	Worse	All	IG1	p26 (20)	1634	858	NR	NR	FU=33.2 (10.9)	FU=34.3 (11.7)	-1.3 (-2.7 to -0.1)	0.042	Yes
	Anxiety symptoms	STAI	20-80	Worse	EPDS ≥12 at p06	IG1	p26 (20)	254	136	NR	NR	FU=41.7 (11.8)	FU=45.5 (12.5)	-3.8 (-6.6 to 1)	0.008	Yes
van der Zee, 2017 ³⁸ (PP)	Anxiety symptoms	STAI-6	NR	Worse	All	IG1	p52	1843	1246	NR	NR	FU=33.9 (NR)	FU=37.3 (NR)	-3.1 (-4.4 to -1.8)	<0.001	Yes
Morrell, 2009 ³⁵ (PP)	Other suicide-related	CORE- OM self- harm risk	NR	Worse	All	IG1	p26 (20)	1736	906	NR	NR	FU=0 (0.2)	FU=0.1 (0.2)	0 (0 to 0)	0.143	Yes
, ,	Other suicide-related	CORE- OM self- harm risk	NR	Worse	EPDS ≥12 at p06	IG1	p26 (20)	269	145	NR	NR	FU=0.1 (0.2)	FU=0.2 (0.4)	0 (-0.1 to 0)	0.149	Yes
Leung, 2011 ³³ (PP)	Global mental health symptoms	GHQ	0-100	Worse	All	IG1	p26 (18)	231	231	NR	NR	FU=1.1 (0.8)	FU=1.4 (2.2)	NR	0.084	No
	Global mental health symptoms	GHQ	0-100	Worse	All	IG1	p78	231	231	NR	NR	FU=1.8 (2.6)	FU=1.8 (3.1)	NR	0.727	No
Morrell, 2009 ³⁵ (PP)	Global mental health symptoms	CORE- OM well- being	NR	Worse	All	IG1	p26 (20)	1735	907	NR	NR	FU=0.7 (0.7)	FU=0.8 (0.8)	-0.1 (-0.1 to 0)	0.015	Yes
	Global mental health symptoms	CORE- OM	0-40	Worse	All	IG1	p26 (20)	1736	906	0.5 (0.5)	0.6 (0.5)	-0.1 (0.5)	0 (0.5)	-0.1 (-0.2 to 0)	0.001	Yes
	Global	CORE-	0-40	Worse	EPDS	IG1	p26	269	146	1.4	1.4	7.8 (5.2)	9.9 (5.6)	-2.3	0.006	Yes

Appendix E Table 7. Other Continuous Measures of Mental Health Results for Studies of Depression Screening (K1)

Author, Year (Pop)	Outcome	Measure	Scale range	Higher=	Analyzed	IG	FUP, wks	IG n	CG n	IG BL Mean (SD)	CG BL Mean (SD)	IG Chg Mean (SD)	CG Chg Mean (SD)	Diff in Chg (CI)	p- value	Adj
	mental health symptoms	ОМ			≥12 at p06		(20)			(0.5)	(0.5)			(-0.4 to - 0.1)		
	Global mental health symptoms	CORE- OM well- being	NR	Worse	EPDS ≥12 at p06	IG1	p26 (20)	269	146	NR	NR	FU=1.2 (0.9)	FU=1.6 (0.9)	-0.3 (-0.5 to -0.2)	0.001	Yes

Abbreviations: Adj = adjusted; BL = baseline; CG = control group; CI = confidence interval; CORE-OM = Clinical Outcomes Routine Evaluation – Outcome Measure; Diff = difference; dx = diagnosis; FUP = followup; g = weeks' gestation; G = general adults; IG = intervention group; NR = not reported; O = older adults; p = weeks postpartum; Pop = population; PP = postpartum population; Pr = pregnant population; PROMIS = Patient Reported Outcomes Measurement Information System; SD = standard deviation; STAI = Spielberger State-Trait Anxiety Inventory; wks = weeks.

Author, Year (Pop)	Measure	Higher=	Analyzed	IG	FUP, wks	IG n	CG n	IG BL Mean (SD)	CG BL Mean (SD)	IG Chg Mean (SD)	CG Chg Mean (SD)	Diff in Chg (CI)	p- value	Adj
Jarjoura, 2004 ³¹ (G)	SF-36 Total	Better	All	IG1	52	33	28	NR	NR	NR	NR	3.6 (-2.8 to 10)	0.27	Yes
Rost, 2001 ³⁶ (G)	SF-36 PCS	Better	New treatment episode	IG1	24	97	92	50 (NR)	50 (NR)	6 (NR)	1 (NR)	NR	NR	Yes
	SF-36 MCS	Better	New treatment episode	IG1	26	97	92	35 (NR)	35 (NR)	30 (NR)	23 (NR)	NR	NR	Yes
	SF-36 MCS	Better	New treatment episode	IG1	52	85	87	35 (NR)	35 (NR)	34 (NR)	22 (NR)	NR	NR	Yes
	SF-36 PCS	Better	New treatment episode	IG1	52	85	87	50 (NR)	50 (NR)	10 (NR)	1 (NR)	NR	NR	Yes
	SF-36 MCS	Better	New treatment episode	IG1	104	69	73	35 (NR)	35 (NR)	38 (NR)	14 (NR)	NR	0.002	Yes
	SF-36 PCS	Better	New treatment episode	IG1	104	69	73	50 (NR)	50 (NR)	13 (NR)	-4 (NR)	NR	0.005	Yes
Wells, 2000 ³⁹ (G)	SF-12 MCS	Better	All	IG1	26	770	386	35.6 (12.4)	36.1 (10.9)	6 (12.7)	3.7 (11.1)	2.3 (0.8 to 3.8)	0.009	Yes
	SF-12 PCS	Better	All	IG1	26	770	386	45.2 (12.4)	44.6 (11.2)	-1.3 (12.4)	-0.9 (10.7)	-0.4 (-1.9 to 1.1)	0.72	Yes
	SF-12 MCS	Better	All	IG1	52	752	374	35.6 (12.4)	36.1 (10.9)	5.3 (12.8)	3.2 (11.5)	2.1 (0.6 to 3.6)	0.04	Yes
	SF-12 PCS	Better	All	IG1	52	752	374	45.2 (12.	44.6 (11.2)	-1.1 (12.1)	0 (10.5)	-1.1 (-2.5	0.38	Yes

Author, Year (Pop)	Measure	Higher=	Analyzed	IG	FUP, wks	IG n	CG n	IG BL Mean (SD)	CG BL Mean (SD)	IG Chg Mean (SD)	CG Chg Mean (SD)	Diff in Chg (CI)	p- value	Adj
								NR 4)				to		
Wells, 2000 ³⁹ continued (G)	SF-12 MCS	Better	All	IG2	26	464	386	34.9 (10.4)	36.4 (11)	7 (NR)	3.4 (11.1)	0.3) NR	<0.05	Yes
(2)	SF-12 MCS	Better	All	IG2	52	464	374	34.9 (10.4)	36.4 (11)	7.3 (NR)	2.9 (11.5)	NR	<0.05	Yes
	SF-12 MCS	Better	All	IG2	104	464	430	34.9 (10.4)	36.4 (11)	7.8 (NR)	4.2 ()	NR	<0.05	Yes
	SF-12 MCS	Better	All	IG2	260	357	312	34.9 (10.4)	36.4 (11)	9.4 (21.4)	6.2 (13.7)	3.2 (0.4 to 6)	0.14	Yes
	SF-12 MCS	Better	All	IG3	26	405	386	36 (10.8)	36.4 (11)	4.9 (NR)	3.4 (11.1)	NR	<0.05	Yes
	SF-12 MCS	Better	All	IG3	52	405	374	36 (10.8)	36.4 (11)	4.9 (NR)	2.9 (11.5)	NR	<0.05	Yes
	SF-12 MCS	Better	All	IG3	104	405	430	36 (10.8)	36.4 (11)	4.8 (NR)	4.2 (NR)	NR	NR, NSD	Yes
	SF-12 MCS	Better	All	IG3	260	322	312	36 (10.8)	36.4 (11)	7.9 (17.5)	6.2 (13.7)	1.7 (-0.7 to 4.1)	0.21	Yes
	SF-12 MCS	Better	Black or Latinx	IG2	260	130	103	NR	NR	FU=44.5 (30)	FU=40 (14.5)	NR	0.03	Yes
	SF-12 MCS	Better	Black or Latinx	IG3	260	90	103	NR	NR	FU=41.6 (16)	FU=40 (14.5)	NR	0.35	Yes
	SF-12 MCS	Better	White	IG2	260	200	191	NR	NR	FU=44.6 (12.3)	FU=44.5 (11.3)	NR	0.92	Yes
	SF-12 MCS	Better	White	IG3	260	210	191	NR	NR	FU=45.4 (16.3)	FU=44.5 (11.3)	NR	0.45	Yes
Bijl, 2003 ²⁸ (O)	SF-36 MCS	Better	All	IG1	8	70	75	47 (NR)	50.2 (NR)	7.4 (NR)	4.4 (NR)	NR	NR, NSD	Yes
	SF-36 PCS	Better	All	IG1	8	70	75	60.5 (NR)	61.2 (NR)	0.2 (NR)	2.3 (NR)	NR	NR, NSD	Yes
	SF-36 PCS	Better	All	IG1	26	70	75	60.5 (NR)	61.2 (NR)	0.9 (NR)	1.9 (NR)	NR	NR, NSD	Yes

Author, Year (Pop)	Measure	Higher=	Analyzed	IG	FUP, wks	IG n	CG n	IG BL Mean (SD)	CG BL Mean (SD)	IG Chg Mean (SD)	CG Chg Mean (SD)	Diff in Chg (CI)	p- value	Adj
Bijl, 2003 ²⁸ continued (O)	SF-36 MCS	Better	All	IG1	26	70	75	47 (NR)	50.2 (NR)	11.4 (NR)	7.4 (NR)	NR	NR, NSD	Yes
	EuroQoL	Better	All	IG1	26	70	75	62 (NR)	62.3 (NR)	2.9 (NR)	3.6 (NR)	NR	NR, NSD	Yes
	EuroQoL	Better	All	IG1	52	70	75	62 (NR)	62.3 (NR)	0.4 (NR)	0.6 (NR)	NR	NR, NSD	Yes
	SF-36 MCS	Better	All	IG1	52	70	75	47 (NR)	50.2 (NR)	12.2 (NR)	10.4 (NR)	NR	NR, NSD	Yes
	SF-36 PCS	Better	All	IG1	52	70	75	60.5 (NR)	61.2 (NR)	0.2 (NR)	2.4 (NR)	NR	NR, NSD	Yes
	QALYs gained	Better	All	IG1	52	58	67	NR	NR	0.6 (0.2)	0.7 (0.2)	-0.1 (-0.1 to 0)	0.20	No
van der Weele, 2012 ³⁷ (O)	QALYs gained	Better	Age 75- 79	IG1	52	54	55	NR	NR	FU=0.6 (NR)	FU=0.6 (NR)	NR	0.78	NR
	QALYs gained	Better	Age 80+	IG1	52	54	55	NR	NR	FU=0.6 (NR)	FU=0.6 (NR)	NR	0.46	NR
MacArthur, 2002 ³⁴ (PP)	SF-36 PCS	Better	All	IG1	p17 (12)	801	702	NR	NR	FU=46.7 (12.8)	FU=47.8 (18.9)	-1.2 (-2.5 to 0.2)	0.089	No
	SF-36 MCS	Better	All	IG1	p17 (12)	801	702	NR	NR	FU=50.5 (40.9)	FU=47.5 (17.6)	3 (1.2 to 4.8)	0.002	No
Morrell, 2009 ³⁵ (PP)	SF-12 PCS	Better	All	IG1	p26 (20)	1694	885	51.4 (8)	50.5 (8.7)	3.3 (7.2)	4 (7.9)	0.2 (-0.3 to 0.7)	0.469	Yes
	SF-12 MCS	Better	All	IG1	p26 (20)	1694	885	42.9 (9.3)	42.7 (9.5)	6 (9.4)	4.9 (10)	1.5 (0.3 to 2.6)	0.010	Yes
	QALYs gained		All	IG1	p26 (20)	1712	903	NR	NR	FU=0 (NR)	FU=0 (NR)	0 (0 to 0)	NR	NA
	SF-12	Better	EPDS	IG1	p26	263	142	29.1	29.4	13.2	8.4	4.7	0.001	Yes

Author, Year (Pop)	Measure	Higher=	Analyzed	IG	FUP, wks	IG n	CG n	IG BL Mean (SD)	CG BL Mean (SD)	IG Chg Mean (SD)	CG Chg Mean (SD)	Diff in Chg (CI)	p- value	Adj
	MCS		≥12 at p06		(20)			(8)	(9.2)	(9.7)	(10.7)	(1.8 to 7.6)		
	QALYs gained		EPDS ≥12 at p06	IG1	p26 (20)	266	144	NR	NR	FU=0 (NR)	FU=0 (NR)	0 (0 to 0)	NR	NA
	SF-12 PCS	Better	EPDS ≥12 at p06	IG1	p26 (20)	263	142	50.1 (9.4)	48.5 (10.9)	2.9 (8.6)	5.8 (10.1)	-1.4 (-3.5 to 0.7)	0.204	Yes
van der Zee, 2017 ³⁸ (PP)	SF-12 PCS	Better	All	IG1	p52	1843	1246	NR	NR	FU=52.4 (NR)	FU=52.8 (NR)	-0.5 (-1.3 to 0.2)	0.07	Yes
	SF-12 MCS	Better	All	IG1	p52	1843	1246	NR	NR	FU=51.7 (NR)	FU=49.2 (NR)	2.2 (1.3 to 3)	<0.001	Yes

Abbreviations: Adj = adjusted; BL = baseline; CG = control group; CI = confidence interval; Diff = difference; dx = diagnosis; FUP = followup; g = weeks' gestation; G = general adults; IG = intervention group; NR = not reported; O = older adults; p = weeks postpartum; Pop = population; PP = postpartum population; Pr = pregnant population; QALY = quality-adjusted life year; SD = standard deviation; SF MCS = Short Form Mental Component Score; SF PCS = Short Form Physical Component Score; wks = weeks.

Appendix E Table 9. Functioning Outcomes Results for Studies of Depression Screening (KQ1)

Author, Year (Pop)	Outcome	Measure	Higher=	Analyzed	IG	FUP, wks	IG n	CG n	IG BL Mean (SD)	CG BL Mean (SD)	IG Chg Mean (SD)	CG Chg Mean (SD)	Diff in Chg (CI)	p- value	Adj
Leung, 2011 ³³	Family functioning	PSI-PD	Better	All	IG1	p26 (18)	231	231	NR	NR	FU=29.9 (2.3)	FU=31.1 (6.9)	NR	0.063	No
(PP)	Family functioning	PSI-PCD	Better	All	IG1	p26 (18)	231	231	NR	NR	FU=24.8 (1.8)	FU=25.9 (6.2)	NR	0.050	No
	Family functioning	Chinese Kansas marital satisfaction score	Better	All	IG1	p26 (18)	231	231	17.4 (2.8)	17.3 (2.7)	-0.4 (4.3)	-0.9 (3.1)	0.4 (-0.3 to 1.1)	0.093	No
	Family functioning	PSI	Better	All	IG1	p26 (18)	231	231	NR	NR	FU=80.9 (5.5)	FU=83.7 (16.3)	NR	0.065	No
	Family functioning	PSI-DC	Better	All	IG1	p26 (18)	231	231	NR	NR	FU=26.2 (4.4)	FU=26.7 (6.2)	NR	0.397	No
	Family functioning	PSI	Better	All	IG1	p78	231	231	NR	NR	FU=87.1 (9.5)	FU=89.3 (17.4)	NR	0.187	No
	Family functioning	PSI-PCD	Better	All	IG1	p78	231	231	NR	NR	FU=26.6 (3.1)	FU=27.6 (6.9)	NR	0.112	No
	Family functioning	PSI-PD	Better	All	IG1	p78	231	231	NR	NR	FU=31.6 (5.1)	FU=32.1 (6.9)	NR	0.426	No
	Family functioning	Chinese Kansas marital satisfaction score	Better	All	IG1	p78	231	231	17.4 (2.8)	17.3 (2.7)	-1 (3.2)	-1.1 (2.9)	0.1 (-0.5 to 0.6)	0.636	No
	Family functioning	PSI-DC	Better	All	IG1	p78	231	231	NR	NR	FU=29.5 (5.9)	FU=29.7 (7)	NR	0.654	No
Morrell, 2009 ³⁵ (PP)	Family functioning	PSI-DC	Better	All	IG1	p26 (20)	1365	740	NR	NR	FU=53.3 (5.6)	FU=52.8 (6)	0.5 (0 to 1.1)	0.054	Yes
	Family functioning	PSI-PCD	Better	All	IG1	p26 (20)	1435	776	NR	NR	FU=57.1 (4.5)	FU=56.9 (4.8)	0.3 (-0.1 to 0.6)	0.178	Yes
	Family functioning	PSI-PD	Worse	All	IG1	p26 (20)	1422	766	NR	NR	FU=47.4 (8.6)	FU=46.3 (9)	1.2 (0.4 to 2)	0.003	Yes

Appendix E Table 9. Functioning Outcomes Results for Studies of Depression Screening (KQ1)

Author, Year (Pop)	Outcome	Measure	Higher=	Analyzed	IG	FUP, wks	IG n	CG n	IG BL Mean (SD)	CG BL Mean (SD)	IG Chg Mean (SD)	CG Chg Mean (SD)	Diff in Chg (CI)	p- value	Adj
	Family functioning	PSI	Better	All	IG1	p26 (20)	1310	698	NR	NR	FU=157.9 (15.3)	FU=155.9 (16.9)	2.1 (0.3 to 3.9)	0.021	Yes
	Family functioning	PSI	Better	EPDS ≥12 at p06	IG1	p26 (20)	211	106	NR	NR	FU=148.9 (17)	FU=139.6 (50.4)	9.2 (4.8 to 13.7)	0.001	Yes
	Family functioning	PSI-DC	Better	EPDS ≥12 at p06	IG1	p26 (20)	217	113	NR	NR	FU=51.5 (6.9)	FU=48.1 (7.7)	2.9 (1.7 to 4.2)	0.001	Yes
	Family functioning	PSI-PD	Worse	EPDS ≥12 at p06	IG1	p26 (20)	229	114	NR	NR	FU=41.3 (8.8)	FU=38.1 (9.5)	3.5 (1.3 to 5.8)	0.002	Yes
	Family functioning	PSI-PCD	Better	EPDS ≥12 at p06	IG1	p26 (20)	231	118	NR	NR	FU=55.7 (5.8)	FU=53.6 (6.9)	2.1 (0.7 to 3.5)	0.003	Yes
Bijl, 2003 ²⁸	Functioning	ADL	Better	All	IG1	8	70	75	9.5 (NR)	9.6 (NR)	1.7 (NR)	1.9 (NR)	NR	NR, NSD	Yes
(O)	Functioning	ADL	Better	All	IG1	26	70	75	9.5 ()	9.6 (NR)	-0.3 (NR)	0 (NR)	NR	NR, NSD	Yes
	Functioning	ADL	Better	All	IG1	52	70	75	9.5 (NR)	9.6 (NR)	-0.1 (NR)	0 (NR)	NR	NR, NSD	Yes
Callahan, 1994 ²⁹	Functioning	SIP	Worse	All	IG1	26	76	60	33 (NR)	29.9 (NR)	-3.7 (NR)	-5 (NR)	NR	NR, NSD	No
(O)	Functioning	SIP	Worse	All	IG1	39	NR	NR	33 (NR)	29.9 (NR)	-5.6 (NR)	-6.1 (NR)	NR	NR, NSD	No
Morrell, 2009 ³⁵ (PP)	Functioning	CORE-OM functioning	Worse	All	IG1	p26 (20)	1735	905	(NR)	(NR)	FU=0.5 (0.6)	FU=0.6 (0.7)	-0.1 (-0.1 to 0)	0.001	Yes
	Functioning	CORE-OM functioning	Worse	EPDS ≥12 at p06	IG1	p26 (20)	269	146	NR	NR	FU=1 (0.8)	FU=1.2 (0.8)	0 (-0.4 to	0.001	Yes

Appendix E Table 9. Functioning Outcomes Results for Studies of Depression Screening (KQ1)

Author, Year (Pop)	Outcome	Measure	Higher=	Analyzed	IG	FUP, wks	IG n	CG n	IG BL Mean (SD)	CG BL Mean (SD)	IG Chg Mean (SD)	CG Chg Mean (SD)	Diff in Chg (CI)	p- value	Adj	
													-0.1)			l

Abbreviations: ADL = activities of daily living; Adj = adjusted; BL = baseline; CG = control group; CI = confidence interval; CORE-OM = Clinical Outcomes Routine Evaluation – Outcome Measure; DAS = Disability Assessment Score; DC = difficult child; Diff = difference; dx = diagnosis; EPDS = Edinburgh Postnatal Depression Scale; FUP = followup; g = weeks' gestation; G = general adults; IG = intervention group; NR = not reported; O = older adults; p = weeks postpartum; PP = postpartum population; Pr = pregnant population; PD = parental distress; PCDI = parent—child dysfunctional interaction; PSI = Parenting Stress Index; SD = standard deviation; wks = weeks.

Appendix E Table 10. Other Health Outcomes for Studies of Depression Screening (KQ1), Dichotomous Measures

Author, Year (Pop)	Outcome	Measure	IG	Analyzed	FUP, wks	OR (95% CI)	IG n/N (%)	CG n/N (%)	p- value	Adj
van der Weele, 2012 ³⁷ (O)	All-cause mortality	All-cause mortality	IG1	All	52	0.36 (0.15 to 0.92)	7/121 (5.8)	17/118 (14.4)	NR	Yes
, ,	Suicide deaths	Suicide death	IG1	All	52	0.32 (0.01 to 7.99)	0/121 (0.0)	1/118 (0.8)	NR	NR
Yawn, 2012 ⁴³ (PP)	Suicide deaths	Suicide death	IG1	All	p52 (44)	0.73 (0.01 to 36.91)	0/1353 (0.0)	0/990 (0.0)	NR	NR
	Family functioning	DAS-6 in bottom 10%	IG1	EPDS ≥10 at BL	p52 (44)	0.24 (0.05 to 1.18)	2/322 (2.0)	6/233 (5.0)	0.30	NR
	Family functioning	PSI >74	IG1	EPDS ≥10 at BL	p52 (44)	0.65 (0.47 to 0.92)	128/322 (72.0)	117/233 (74.0)	0.82	NR

Abbreviations: Adj = adjusted; BL = baseline; CG = control group; CI = confidence interval; DAS = disability assessment score; Diff = difference; dx = diagnosis; EPDS = Edinburgh Postnatal Depression Scale; FUP = followup; g = weeks' gestation; IG = intervention group; NR = not reported; O = older adults; p = weeks postpartum; PP = postpartum population; PSI = Parenting Stress Index; SD = standard deviation; wks = weeks.

Appendix E Table 11. Other Health Outcomes for Studies of Depression Screening (KQ1), Continuous Measures

Author, Year (Pop)	Outcome	Measure	Higher=	Analyzed	IG	FUP, wks	IG n	CG n	IG BL Mean (SD)	CG BL Mean (SD)	IG Chg Mean (SD)	CG Chg Mean (SD)	Diff in Chg (CI)	p- value	Adj
Leung, 2011 ³³	Child/Infant Outcomes	Body weight (kg)	Worse	All	IG1	p26 (18)	231	231	NR	NR	FU=7.7 (1)	FU=7.7 (0.8)	NR	0.504	No
(PP)	Child/Infant Outcomes	Hospitalizations	Worse	All	IG1	p26 (18)	231	231	NR	NR	FU=0.4 (0.9)	FU=0.3 (0.7)	NR	0.518	No
	Child/Infant Outcomes	Hospitalizations	Worse	All	IG1	p78	231	231	NR	NR	FU=0.4 (0.7)	FU=0.4 (0.7)	NR	0.772	No
	Child/Infant Outcomes	Body weight (kg)	Worse	All	IG1	p78	231	231	NR	NR	FU=10.8 (1.2)	FU=10.7 (1)	NR	0.563	No
van der Zee, 2017 ³⁸ (PP)	Child/Infant Outcomes	ASQ-SE	Worse	All	IG1	p52	1843	1246	NR	NR	FU=13 (NR)	FU=14.4 (NR)	-1.1 (-2.1 to 0)	0.02	Yes
Morrell, 2009 ³⁵	ED or inpt utilization	A and E attendances	Worse	All	IG1	p26 (20)	1237	495	NR	NR	FU=0 (NR)	FU=0 (NR)	0 (NR)	NR	NA
(PP)	ED or inpt utilization	A and E attendances	Worse	EPDS ≥12 at p06	IG1	p26 (20)	195	78	NR	NR	FU=0 (NR)	FU=0 (NR)	0 (NR)	NR	NA

Abbreviations: Adj = adjusted; ASQ-SE = Ages and Stages Questionnaire- Social Emotional; BL = baseline; CG = control group; CI = confidence interval; Diff = difference; dx = diagnosis; ED = emergency department; FUP = followup; g = weeks' gestation; IG = intervention group; kg = kilograms; NR = not reported; p = weeks postpartum; PP = postpartum; SD = standard deviation; wks = weeks.

Appendix E Table 12. Test Accuracy of the Geriatric Depression Scale to Detect MDD or Depression (KQ2)

Screening test	Author, year	Condition	Cutoff	Sensitivity (95% CI)	Specificity (95% CI)	PPV (95% CI)	NPV (95% CI)	AUC (95% CI or SE)
GDS-1	van Marwijk,	MDD	NA	0.18	0.92	0.13	0.95	NR
	1995 ⁴⁴			(0.09, 0.34*)	(0.90, 0.94*)	(0.06, 0.25*)	(0.93, 0.97*)	
GDS-4	van Marwijk,	MDD	≥1	0.61	0.72	0.11	0.97	NR
	1995 ⁴⁴			(0.44, 0.75*)	(0.68, 0.76*)	(0.08, 0.17*)	(0.95, 0.98*)	
	van Marwijk,	MDD	≥2	0.67	0.66	0.10	0.97	NR
	1995 ⁴⁴			(0.50, 0.80*)	(0.62, 0.70*)	(0.07, 0.15*)	(0.95, 0.98*)	
GDS-5	Eriksen, 2019 ⁴⁵	Any symptom of	≥2	0.73	0.73	0.53	0.87	0.81
		depression		(0.60, 0.83*)	(0.65, 0.80*)	(0.42, 0.63*)	(0.80, 0.92*)	(0.75, 0.87)
	Izal, 2010 ⁴⁶	MDD	≥2	0.67	0.78	0.22	0.96	0.82
				(0.30, 0.92)	(0.68, 0.86)	(0.09, 0.42)	(0.89, 0.99)	(0.68, 0.95)
GDS-7	Broekman,	MDD	≥2	0.93	0.91	0.27	1.0	0.99
	2011 ⁴⁷			(0.88, 0.97)	(0.90, 0.92)	(0.23, 0.31)	(0.99, 1.0)	(0.98, 1.0)
GDS-R	Izal, 2010 ⁴⁶	MDD	≥5	1.0	0.98	0.82	1.0	0.99
				(0.662, 1.0)	(0.93, 1.0)	(0.48, 0.97)	(0.96, 1.0)	(0.95, 1.0)
GDS-10	van Marwijk,	MDD	≥2	0.67	0.66	0.10	0.97	NR
	1995 ⁴⁴			(0.50, 0.80*)	(0.62, 0.70*)	(0.07, 0.15*)	(0.95, 0.98*)	
	Izal, 2010 ⁴⁶	MDD	≥3	1.0	0.81	0.33	1.0	0.95
				(0.66, 1.0)	(0.72, 0.88)	(0.17, 0.54)	(0.95, 1.0)	(0.89, 0.98)
	van Marwijk,	MDD	≥3	0.52	0.83	0.15	0.97	NR
	1995 ⁴⁴			(0.35, 0.67*)	(0.80, 0.86*)	(0.10, 0.23*)	(0.95, 0.98*)	
GDS-15	Marc, 2008 ⁴⁸	MDD	≥0	1.0	0.0	0.14	NA	0.793
				(0.95, 1.0*)	(0, 0.01*)	(0.12, 0.18*)		(0.733, 0.854)
	Alves Apostolo,	MDD	≥0.5	1.0	0.17	0.19	1.0	NR
	2018 ⁴⁹			(0.86, 1.0*)	(0.11, 0.25*)	(0.13, 0.27)*	(0.84, 1.0)*	
	Marc, 2008 ⁴⁸	MDD	≥1	0.97	0.15	0.16	0.97	0.793
				(0.90, 0.99*)	(0.12, 0.18*)	(0.13, 0.20)*	(0.89, 0.99)*	(0.733, 0.854)
	Alves Apostolo,	MDD	≥1.5	1.0	0.32	0.23	1.0	NR
	2018 ⁴⁹			(0.86, 1.00)*	(0.24, 0.41)*	(0.16, 0.32)*	(0.91, 1.0)*	
	Marc, 2008 ⁴⁸	MDD	≥2	0.93	0.34	0.19	0.97	0.793
				(0.85, 0.97*)	(0.30, 0.39*)	(0.15, 0.24)*	(0.92, 0.99)*	(0.733, 0.854)
	van Marwijk,	MDD	≥2	0.76	0.53	0.09	0.97	NR
	1995 ⁴⁴			(0.59, 0.87*)	(0.49, 0.57*)	(0.06, 0.13*)	(0.95, 0.99*)	
	Alves Apostolo,	MDD	≥2.5	1.0	0.38	0.24	1.0	NR
	2018 ⁴⁹			(0.86, 1.0*)	(0.30, 0.47*)	(0.17, 0.34)*	(0.92, 1.0)*	
	Jung, 2019 ⁵⁰	Any depressive	≥3	0.94	0.64	0.69	0.93	0.896
		disorder		(0.90, 0.97*)	(0.58, 0.71*)	(0.62, 0.74*)	(0.88, 0.96*)	(0.015)
	Marc, 2008 ⁴⁸	MDD	≥3	0.83	0.51	0.22	0.95	0.793

Screening test	Author, year	Condition	Cutoff	Sensitivity (95% CI)	Specificity (95% CI)	PPV (95% CI)	NPV (95% CI)	AUC (95% CI or SE)
				(0.73, 0.90*)	(0.47, 0.56*)	(0.18, 0.28)*	(0.91, 0.97)*	(0.733, 0.854)
	van Marwijk,	MDD	≥3	0.67	0.73	0.13	0.97	NR
	1995 ⁴⁴			(0.50, 0.80*)	(0.69, 0.76*)	(0.08, 0.18*)	(0.95, 0.99)*	
	Alves Apostolo,	MDD	≥3.5	0.96	0.46	0.26	0.98	NR
	2018 ⁴⁹			(0.79, 0.99*)	(0.37, 0.55*)	(0.18, 0.36)*	(0.90, 1.0)*	
	Jung, 2019 ⁵⁰	MDD	≥4	1.0	0.60	0.25	1.00	0.923
				(0.92, 1.0*)	(0.54, 0.65*)	(0.19, 0.31*)	(0.98, 1.00)*	(0.016)
	Jung, 2019 ⁵⁰	Any depressive	≥4	0.80	0.80	0.77	0.83	0.896
		disorder		(0.74, 0.86*)	(0.74, 0.85*)	(0.70, 0.82*)	(0.78, 0.88)*	(0.015)
	Marc, 2008 ⁴⁸	MDD	≥4	0.76	0.65	0.27	0.94	0.793
				(0.65, 0.84*)	(0.60, 0.69*)	(0.21, 0.33*)	(0.91, 0.96)*	(0.733, 0.854)
	Pellas, 2021 ⁵¹	MDE	≥4	1.0	0.76	0.42	1.0	0.97 (NR)
				(0.80, 1.0)	(0.66, 0.84)	(0.28, 0.58)*	(0.95,1.0)*	, ,
	Rait, 1999 ⁵²	GMS depression	≥4	0.92	0.71	0.26	0.99	NR
		score ≥3		(0.64, 1.0)	(0.63, 0.79)	(0.16, 0.40)*	(0.94, 1.0)*	
	Alves Apostolo,	MDD	≥4.5	0.96	0.53	0.29	0.98	NR
	2018 ⁴⁹			(0.79, 0.99*)	(0.44, 0.61*)	(0.20, 0.39)*	(0.91, 1.0)*	
	Broekman,	MDD	≥5	0.97	0.95	0.42	1.0	0.98
	2011 ⁴⁷			(0.94, 1.0)	(0.95, 0.96)	(0.37, 0.47)	(1.0, 1.0)	(0.97, 0.99)
	Davison,	MDD	≥5	0.93	0.77	0.44	0.98	NR
	2009 ⁵³			(0.76, 0.99)	(0.69, 0.84)	(0.32, 0.57)*	(0.94,1.0)*	
	Izal, 2010 ⁴⁶	MDD	≥5	1.0	0.88	0.43	1.0	0.97
				(0.66, 1.0)	(0.79, 0.93)	(0.22, 0.66)	(0.96, 1.0)	(0.91, 0.99)
	Jung, 2019 ⁵⁰	Any depressive	≥5	0.62	0.91	0.85	0.74	0.896 (0.015)
		disorder		(0.54, 0.68*)	(0.86, 0.94*)	(0.78, 0.90)*	(0.68, 0.79)*	
	Jung, 2019 ⁵⁰	MDD	≥5	0.91	0.75	0.32	0.98	0.92 (0.016)
				(0.79, 0.96*)	(0.70, 0.79*)	(0.25, 0.41)*	(0.96, 0.99)*	
	Licht-Strunk,	MDD [†]	≥5	0.58	0.91	0.47	0.94	NR
	2005 ⁵⁴			(0.54, 0.62)*	(0.90, 0.91)*	(0.43, 0.50)*	(0.93, 0.94)*	
	Marc, 2008 ⁴⁸	MDD	≥5	0.72	0.78	0.36	0.94	0.793
				(0.60, 0.81*)	(0.74, 0.82*)	(0.28, 0.44)*	(0.91, 0.96)*	(0.733, 0.854)
	Pellas, 2021 ⁵¹	MDE	≥5	1.0	0.81 (0.72,	0.49	1.0	0.97 (NR)
				(0.80, 1.0)	0.88)	(0.33, 0.64)*	(0.95, 1.0)*	
	Alves Apostolo,	MDD	≥5.5	0.78	0.58	0.27	0.93	NR
	2018 ⁴⁹			(0.58, 0.90*)	(0.49, 0.66*)	(0.18, 0.39)*	(0.85, 0.97)*	
	Blank, 2004 ⁵⁵	MDD	≥6	0.79	0.75	0.28	0.97	0.81
				(0.51, 0.94)	(0.71, 0.77)	(0.17, 0.44)*	(0.90, 0.99)*	(0.76, 0.96)

Screening test	Author, year	Condition	Cutoff	Sensitivity (95% CI)	Specificity (95% CI)	PPV (95% CI)	NPV (95% CI)	AUC (95% CI or SE)
	Davison,	MDD	≥6	0.85	0.84	0.50	0.97	NR
	2009 ⁵³			(0.66, 0.96)	(0.76, 0.89)	(0.36, 0.64)*	(0.92, 0.99)*	
	Jung, 2019 ⁵⁰	MDD	≥6	0.89	0.82	0.40	0.98	0.923 (0.016)
				(0.77, 0.95*)	(0.78, 0.86*)	(0.31, 0.50*)	(0.96, 0.99*)	, ,
	Jung, 2019 ⁵⁰	Any depressive	≥6	0.50	0.94	0.87	0.70	0.896 (0.015)
		disorder		(0.43, 0.57*)	(0.90, 0.96*)	(0.79, 0.92*)	(0.64, 0.75*)	, ,
	Marc, 2008 ⁴⁸	MDD	≥6	0.61	0.86	0.43	0.93	0.793
				(0.49, 0.71*)	(0.83, 0.89*)	(0.33, 0.52)*	(0.90, 0.95)*	(0.733, 0.854)
	Pellas, 2021 ⁵¹	MDE	≥6	0.94	0.88 (0.79,	0.57	0.99	0.97 (NR)
				(0.71, 1.0)	0.93)	(0.39, 0.73)*	(0.94, 1.0)*	, ,
	Alves Apostolo,	MDD	≥6.5	0.74	0.64	0.29	0.93	NR
	2018 ⁴⁹			(0.54, 0.87*)	(0.55, 0.72*)	(0.19, 0.41)*	(0.85, 0.97)*	
	Jung, 2019 ⁵⁰	MDD	≥7	0.80	0.91	0.54	0.97	0.923 (0.016)
				(0.66, 0.89*)	(0.88, 0.94*)	(0.43, 0.66*)	(0.95, 0.99*)	, ,
	Marc, 2008 ⁴⁸	MDD	≥7	0.55	0.91	0.51	0.92	0.793
				(0.43, 0.66*)	(0.88, 0.94*)	(0.40, 0.62)*	(0.89, 0.94*)	(0.733, 0.854)
	Pellas, 2021 ⁵¹	MDE	≥7	0.88	0.91 (0.83,	0.62	0.98	0.97 (NR)
				(0.64, 0.99)	0.96)	(0.43, 0.79)*	(0.92, 0.99)*	
	Alves Apostolo,	MDD	≥7.5	0.57 (0.37,	0.70 (0.61,	0.27	0.89	NR
	2018 ⁴⁹			0.74*)	0.77*)	(0.17, 0.41)*	(0.81, 0.94)*	
	Marc, 2008 ⁴⁸	MDD	≥8	0.38	0.93	0.48	0.90	0.793
				(0.28, 0.50*)	(0.90, 0.95*)	(0.36, 0.61)*	(0.87, 0.92)*	(0.733, 0.854)
	Pellas, 2021 ⁵¹	MDE	≥8	0.82	0.93	0.67	0.97	0.97 (NR)
				(0.57, 96)	(0.86, 0.97)	(0.45,0.83)*	(0.91, 0.99)*	
	Shin, 2019 ⁵⁶	MDD	≥8	0.90	0.88	0.23	0.99	0.93 (NR)
				(0.74, 0.97*)	(0.86, 0.90*)	(0.17, 0.32*)	(0.99, 1.0*)	
	Alves Apostolo,	MDD	≥8.5	0.52	0.72	0.27	0.88	NR
	2018 ⁴⁹			(0.33, 0.71*)	(0.64, 0.80*)	(0.16, 0.42)*	(0.80, 0.93)*	
	Blank, 2004 ⁵⁵	MDD	≥9	0.71	0.91	0.08	0.96	NR
				(0.45, 0.90)	(0.88, 0.93)	(0.05, 0.15)*	(0.91, 0.99)*	
	Marc, 2008 ⁴⁸	MDD	≥9	0.25	0.95	0.49	0.88	0.793
				(0.17, 0.37*)	(0.93, 0.97*)	(0.33, 0.64)*	(0.85, 0.91)*	(0.733, 0.854)
	Pellas, 2021 ⁵¹	MDE	≥9	0.71	0.97 (0.91,	0.80	0.95	0.97 (NR)
				(0.44, 90)	0.99)	(0.55, 0.93)*	(0.89, 0.98)*	
	Stefan, 2017 ⁵⁷	MDD	≥9	0.96	0.89	0.58	0.99	NR
				(0.80, 0.99*)	(0.82, 0.93*)	(0.42, 0.71*)	(0.96, 1.0*)	
	Alves Apostolo,	MDD	≥9.5	0.44	0.86	0.38	0.88	NR

Screening test	Author, year	Condition	Cutoff	Sensitivity (95% CI)	Specificity (95% CI)	PPV (95% CI)	NPV (95% CI)	AUC (95% CI or SE)
	2018 ⁴⁹			(0.26, 0.63*)	(0.79, 0.91*)	(0.22, 0.57)*	(0.81, 0.93)*	
	Marc, 2008 ⁴⁸	MDD	≥10	0.21	0.97	0.56	0.88	0.793
				(0.13, 0.32*)	(0.95, 0.98*)	(0.37, 0.72)*	(0.85, 0.91)*	(0.733, 0.854)
	Stefan, 2017 ⁵⁷	MDD	≥10	0.79	0.92	0.63	0.96	NR
	·			(0.60, 0.91*)	(0.87, 0.96*)	(0.46, 0.78*)	(0.92, 0.98*)	
	Alves Apostolo,	MDD	≥10.5	0.44	0.97	0.71	0.90	NR
	2018 ⁴⁹			(0.26, 0.63*)	(0.91, 0.99*)	(0.45, 0.88)*	(0.83, 0.94)*	
	Marc, 2008 ⁴⁸	MDD	≥11	0.17	0.98	0.60	0.88	0.793
				(0.10, 0.27*)	(0.96, 0.99*)	(0.39, 0.78)*	(0.84, 0.90)*	(0.733, 0.854)
	Alves Apostolo,	MDD	≥11.5	0.35	0.97	0.73	0.88	NR
	2018 ⁴⁹			(0.19, 0.55*)	(0.93, 0.99*)	(0.43, 0.90)*	(0.82, 0.93)*	
	Marc, 2008 ⁴⁸	MDD	≥12	0.11	0.99	0.62	0.87	0.793
				(0.06, 0.21)	(0.97, 0.99)	(0.36, 0.82)*	(0.84, 0.90)*	(0.733, 0.854)
	Alves Apostolo,	MDD	≥12.5	0.09	0.98	0.50	0.84	NR
	2018 ⁴⁹			(0.02, 0.27*)	(0.94, 1.0*)	(0.15, 0.85)*	(0.77, 0.90)*	
	Marc, 2008 ⁴⁸	MDD	≥13	0.07	0.99	0.71	0.86	0.793
				(0.02, 0.13*)	(0.99, 1.0*)	(0.36, 0.92)*	(0.83, 0.89)*	(0.733, 0.854)
	Alves Apostolo,	MDD	≥14	0.04	1.0	1.0	0.84	NR
	2018 ⁴⁹			(0.01, 0.21*)	(0.97, 1.0*)	(0.21, 1.0)*	(0.77, 0.89)*	
	Marc, 2008 ⁴⁸	MDD	≥14	0	1.0	NA	0.86	0.793
				(0, 0.05*)	(0.99, 1.0*)		(0.82, 0.88)*	(0.733, 0.854)
GDS-30	van Marwijk,	MDD	≥7	0.79	0.67	0.12	0.98	NR
	1995 ⁴⁴			(0.62, 0.89*)	(0.62, 0.70*)	(0.09, 0.17*)	(0.96, 0.99*)	
	Blank, 2004 ⁵⁵	MDD	≥10	0.79	0.67	0.23	0.96	0.87
				(0.50, 0.94)	(0.63, 0.69)	(0.13, 0.37)*	(0.89, 0.99)*	(0.77, 0.97)
	van Marwijk,	MDD	≥11	0.55	0.86	0.19	0.97	NR
	1995 ⁴⁴			(0.38, 0.70*)	(0.83, 0.89*)	(0.12, 0.28*)	(0.95, 0.98*)	
	Izal, 2010 ⁴⁶	MDD	≥15	1.0	0.96	0.69	1.0	0.98
				(0.66, 1.0)	(0.90, 0.99)	(0.39, 0.91)	(0.96, 1.0)	(0.93, 1.0)
	Blank, 2004 ⁵⁵	MDD	≥17	0.79	0.87	0.44	0.97	0.87
				(0.51, 0.94)	(0.84, 0.89)	(0.27, 0.63)*	(0.92, 0.99)*	(0.77, 0.97)
	Stefan, 2017 ⁵⁷	MDD	≥17	1.0	0.89	0.60	1.0	NR
				(0.86, 1.0*)	(0.83, 0.93*)	(0.45, 0.74*)	(0.97, 1.0*)	
	Stefan, 2017 ⁵⁷	MDD	≥18	0.88	0.91	0.60	0.98	NR
				(0.69, 0.96*)	(0.85, 0.94*)	(0.44, 0.74*)	(0.94, 0.99*)	
	Stefan, 2017 ⁵⁷	MDD	≥19	0.83	0.92	0.63	0.97	NR
				(0.64, 0.93*)	(0.86, 0.95*)	(0.45, 0.77*)	(0.93, 0.99*)	

Abbreviations: AUC = area under curve; CI = confidence interval; GDS = Geriatric Depression Scale; MDD = major depressive disorder; NPV = negative predictive value; NR = not reported; PPV = positive predictive value; SE = standard error.

^{*} Calculated sensitivity, specificity, PPV, NPV, or confidence interval.

[†] Adjusted for partial verification.

Screening test	Author, year	Reference standard	Cutoff	Sensitivity (95% CI)	Specificity (95% CI)	AUC (95% CI)
PHQ-9 Linear	Negeri, 2021 ⁵⁸	Fully structured	≥5	0.91 (0.85, 0.95)	0.61 (0.51, 0.69)	0.84
		diagnostic	≥6	0.88 (0.80, 0.93)	0.69 (0.60, 0.76)	
		interview	≥7	0.82 (0.73, 0.89)	0.75 (0.67, 0.82)	
			≥8	0.77 (0.66, 0.86)	0.81 (0.74, 0.86)	
			≥9	0.69 (0.59, 0.78)	0.85 (0.79, 0.90)	
			≥10	0.57 (0.46, 0.67)	0.91 (0.87, 0.94)	
			≥11	0.52 (0.41, 0.63)	0.93 (0.89, 0.95)	
			≥12	0.45 (0.35, 0.56)	0.95 (0.92, 0.97)	
			≥13	0.39 (0.30, 0.50)	0.96 (0.94, 0.97)	
			≥14	0.32 (0.24, 0.41)	0.97 (0.95, 0.98)	
			≥15	0.91 (0.85, 0.95)	0.61 (0.51, 0.69)	
		MINI	≥5	0.96 (0.93, 0.97)	0.60 (0.55, 0.64)	0.88
			≥6	0.92 (0.89, 0.95)	0.68 (0.63, 0.72)	
			≥7	0.88 (0.83, 0.92)	0.74 (0.70, 0.78)	
			≥8	0.85 (0.79, 0.89)	0.80 (0.76, 0.83)	
			≥9	0.80 (0.73, 0.85)	0.85 (0.82, 0.88)	
			≥10	0.67 (0.60, 0.73)	0.91 (0.89, 0.93)	
			≥11	0.61 (0.54, 0.68)	0.93 (0.91, 0.95)	
			≥12	0.55 (0.47, 0.62)	0.95 (0.93, 0.96)	
			≥13	0.47 (0.41, 0.54)	0.96 (0.95, 0.97)	
			≥14	0.40 (0.35, 0.46)	0.97 (0.96, 0.98)	
			≥15	0.96 (0.93, 0.97)	0.60 (0.55, 0.64)	
		Semi-structured	≥5	0.98 (0.95, 0.99)	0.53 (0.49, 0.58)	0.90
		diagnostic	≥6	0.97 (0.94, 0.98)	0.61 (0.57, 0.65)	
		interview	≥7	0.95 (0.92, 0.98)	0.68 (0.64, 0.72)	
			≥8	0.92 (0.88, 0.95)	0.74 (0.70, 0.77)	
			≥9	0.89 (0.84, 0.92)	0.80 (0.76, 0.82)	
			≥10	0.81 (0.75, 0.86)	0.88 (0.85, 0.90)	
			≥11	0.75 (0.69, 0.80)	0.90 (0.88, 0.92)	
			≥13	0.67 (0.61, 0.72)	0.93 (0.91, 0.94)	
			≥12	0.61 (0.55, 0.67)	0.94 (0.93, 0.96)	
			≥14	0.52 (0.46, 0.58)	0.96 (0.94, 0.97)	
			≥15	0.98 (0.95, 0.99)	0.53 (0.49, 0.58)	
	Wang, 2021 ⁵⁹	Fully or semi-	≥7	0.82 (0.74, 0.91)	0.77 (0.68, 0.87)	NR

Screening test	Author, year	Reference standard	Cutoff	Sensitivity (95% CI)	Specificity (95% CI)	AUC (95% CI)
		structured	≥10	0.81 (NR)	0.79 (NR)	NR
		diagnostic				
		interview				
PHQ-9 Algorithm	He, 2020 ⁶⁰	Fully structured	Original	0.35 (0.26, 0.46)	0.95 (0.93, 0.97)	NR
		diagnostic interview	Modified	0.37 (0.27, 0.48)	0.95 (0.92, 0.97)	NR
		MINI	Original	0.51 (0.49, 0.53)	0.97 (0.96, 0.98)	NR
			Modified	0.54 (0.45, 0.64)	0.96 (0.94, 0.97)	NR
		Semi-structured	Original	0.57 (0.49, 0.64)	0.95 (0.94, 0.97)	NR
		diagnostic interview	Modified	0.61 (0.54, 0.68)	0.95 (0.93, 0.96)	NR
PHQ-8	Wu, 2020 ⁶¹	Fully structured	≥5	0.92 (0.85, 0.96)	0.57 (0.49, 0.66)	0.852
	, , ,	diagnostic	≥6	0.88 (0.79, 0.93)	0.65 (0.57, 0.73)	=
		interview	≥7	0.83 (0.73, 0.90)	0.72 (0.64, 0.79)	
			≥8	0.77 (0.66, 0.85)	0.78 (0.71, 0.84)	
			≥9	0.69 (0.59, 0.77)	0.83 (0.76, 0.87)	
			≥10	0.63 (0.52, 0.72)	0.86 (0.81, 0.90)	
			≥11	0.57 (0.45, 0.67)	0.89 (0.85, 0.93)	
			≥12	0.51 (0.38, 0.64)	0.92 (0.88, 0.94)	1
			≥13	0.43 (0.32, 0.55)	0.94 (0.91, 0.96)	
			≥14	0.36 (0.26, 0.47)	0.95 (0.93, 0.97)	1
			≥15	0.30 (0.22, 0.39)	0.96 (0.95, 0.98)	
		MINI	≥5	0.96 (0.93, 0.98)	0.58 (0.50, 0.65)	0.894
			≥6	0.92 (0.85, 0.96)	0.67 (0.59, 0.74)	
			≥7	0.89 (0.81, 0.94)	0.73 (0.67, 0.79)	
			≥8	0.83 (0.75, 0.89)	0.80 (0.75, 0.84)	
			≥9	0.78 (0.69, 0.85)	0.85 (0.81, 0.89)	
			≥10	0.72 (0.63, 0.79)	0.88 (0.84, 0.91)	
			≥11	0.65 (0.57, 0.73)	0.91 (0.88, 0.94)	
			≥12	0.59 (0.51, 0.66)	0.93 (0.91, 0.95)	
			≥13	0.53 (0.44, 0.62)	0.95 (0.93, 0.97)	
			≥14	0.43 (0.35, 0.51)	0.97 (0.95, 0.98)	
			≥15	0.37 (0.29, 0.45)	0.98 (0.96, 0.99)	
		Semi-structured	≥5	0.98 (0.95, 0.99)	0.55 (0.50, 0.60)	0.930

Screening test	Author, year	Reference standard	Cutoff	Sensitivity (95% CI)	Specificity (95% CI)	AUC (95% CI)
		diagnostic	≥6	0.98 (0.95, 0.99)	0.63 (0.58, 0.68)	
		interview	≥7	0.97 (0.93, 0.99)	0.70 (0.66, 0.74)	
			≥8	0.94 (0.89, 0.96)	0.76 (0.72, 0.79)	
			≥9	0.89 (0.84, 0.92)	0.81 (0.78, 0.84)	
			≥10	0.86 (0.80, 0.90)	0.86 (0.83, 0.89)	
			≥11	0.81 (0.75, 0.87)	0.90 (0.87, 0.92)	
			≥12	0.74 (0.68, 0.79)	0.92 (0.89, 0.93)	
			≥13	0.67 (0.60, 0.73)	0.94 (0.92, 0.95)	
			≥14	0.59 (0.53, 0.65)	0.96 (0.94, 0.97)	
			≥15	0.51 (0.44, 0.57)	0.97 (0.95, 0.98)	
PHQ-4	Harel, 2022 ⁶²	Fully structured	≥1	0.94 (0.88, 0.97)	0.40 (0.30, 0.50)	NR
		diagnostic	≥2	0.88 (0.80, 0.92)	0.60 (0.51, 0.69)	
		interview	≥3	0.78 (0.69, 0.85)	0.74 (0.66, 0.81)	
			≥4	0.68 (0.56, 0.78)	0.85 (0.78, 0.90)	
			≥5	0.54 (0.42, 0.66)	0.91 (0.86, 0.94)	
			≥6	0.41 (0.31, 0.52)	0.95 (0.91, 0.97)	
			≥7	0.30 (0.23, 0.38)	0.97 (0.94, 0.98)	
			≥8	0.22 (0.17, 0.27)	0.98 (0.96, 0.99)	
			≥9	0.15 (0.11, 0.20)	0.99 (0.98, 0.99)	
			≥10	0.07 (0.04, 0.12)	0.99 (0.99, 1.00)	
			≥11	0.04 (0.02, 0.07)	1.00 (0.99, 1.00)	
			≥12	0.03 (0.01, 0.06)	1.00 (1.00, 1.00)	
		MINI	≥1	0.98 (0.96, 0.99)	0.41 (0.36, 0.46)	NR
			≥2	0.95 (0.93, 0.97)	0.59 (0.53, 0.64)	
			≥3	0.89 (0.84, 0.92)	0.72 (0.67, 0.76)	
			≥4	0.80 (0.73, 0.85)	0.83 (0.80, 0.86)	
			≥5	0.67 (0.60, 0.74)	0.90 (0.87, 0.92)	
			≥6	0.54 (0.46, 0.61)	0.94 (0.93, 0.96)	
			≥7	0.41 (0.34, 0.48)	0.97 (0.96, 0.98)	
			≥8	0.30 (0.25, 0.36)	0.99 (0.98, 0.99)	
			≥9	0.21 (0.17, 0.26)	0.99 (0.99, 0.99)	
			≥10	0.12 (0.09, 0.16)	1.00 (0.99, 1.00)	
			≥11	0.08 (0.06, 0.10)	1.00 (1.00, 1.00)	
			≥12	0.04 (0.03, 0.06)	1.00 (1.00, 1.00)	

Screening test	Author, year	Reference standard	Cutoff	Sensitivity (95% CI)	Specificity (95% CI)	AUC (95% CI)
		Semi-structured	≥1	1.00 (0.91, 1.00)	0.35 (0.30, 0.40)	NR
		diagnostic	≥2	0.98 (0.95, 1.00)	0.52 (0.46, 0.57)	7
		interview	≥3	0.97 (0.92, 0.99)	0.66 (0.61, 0.71)	
			≥4	0.88 (0.81, 0.93)	0.79 (0.74, 0.83)	
			≥5	0.80 (0.73, 0.86)	0.87 (0.84, 0.90)	
			≥6	0.66 (0.58, 0.74)	0.92 (0.89, 0.94)	
			≥7	0.52 (0.43, 0.60)	0.95 (0.93, 0.97)	
			≥8	0.38 (0.30, 0.46)	0.97 (0.96, 0.98)	
			≥9	0.28 (0.22, 0.35)	0.99 (0.98, 0.99)	
			≥10	0.18 (0.13, 0.24)	0.99 (0.99, 1.00)	
			≥11	0.11 (0.08, 0.16)	1.00 (0.99, 1.00)	
			≥12	0.07 (0.05, 0.11)	1.00 (1.00, 1.00)	
PHQ-2	Levis, 2020 ⁶³	Fully structured	≥1	0.93 (0.88, 0.96)	0.48 (0.38, 0.58)	0.82 (0.81, 0.84)
		diagnostic	≥2	0.82 (0.75, 0.87)	0.71 (0.63, 0.77)	
		interview	≥3	0.53 (0.44, 0.62)	0.89 (0.84, 0.92)	
			≥4	0.36 (0.30, 0.43)	0.94 (0.92, 0.96)	
			≥5	0.21 (0.16, 0.26)	0.98 (0.97, 0.99)	
			≥6	0.13 (0.09, 0.17)	0.99 (0.98, 0.99)	1
		MINI	≥1	0.96 (0.94, 0.98)	0.48 (0.43, 0.53)	0.87 (0.85, 0.88)
			≥2	0.89 (0.84, 0.92)	0.68 (0.64, 0.73)	
			≥3	0.69 (0.62, 0.75)	0.87 (0.84, 0.90)	1
			≥4	0.50 (0.44, 0.56)	0.94 (0.93, 0.96)	
			≥5	0.30 (0.25, 0.36)	0.98 (0.97, 0.98)	1
			≥6	0.18 (0.15, 0.22)	0.99 (0.99, 0.99)	1
		Semi-structured	≥1	0.98 (0.96, 0.99)	0.46 (0.42, 0.51)	0.88 (0.86, 0.89)
		diagnostic	≥2	0.91 (0.88, 0.94)	0.67 (0.64, 0.71)	1
		interview	≥3	0.72 (0.67, 0.77)	0.85 (0.83, 0.87)	
			≥4	0.55 (0.50, 0.61)	0.93 (0.91, 0.94)	1
			≥5	0.35 (0.31, 0.40)	0.97 (0.96, 0.98)	1
			≥6	0.23 (0.19, 0.27)	0.99 (0.98, 0.99)	
PHQ-2 + PHQ-9	Levis, 2020 ⁶³	Semi-structured diagnostic	≥2 (PHQ-2), ≥10 (PHQ-9)	0.82 (0.76, 0.86)	0.87 (0.84, 0.89)	NR
		interview	≥3 (PHQ-2), ≥10 (PHQ-9)	0.70 (0.64, 0.75)	0.91 (0.89, 0.93)	NR

Screening test	Author, year	Reference standard	Cutoff	Sensitivity (95% CI)	Specificity (95% CI)	AUC (95% CI)
Whooley	Bosanquet,	Diagnostic	NA	0.95 (0.88, 0.97)	0.65 (0.56, 0.74)	NR
	2015 ⁶⁴	interview				
	Smith, 2022 ⁶⁵	Diagnostic	NA	0.95 (0.81, 0.99)	0.60 (0.44, 0.74)	0.87
		interview				
CES-D	Vilagut, 2016 ⁶⁶	Standardized	≥20	0.83 (0.75, 0.89)	0.78 (0.71, 0.83)	0.87
		diagnostic	≥16	0.87 (0.82, 0.91)	0.70 (0.65, 0.75)	
		interview	≥22	0.79 (0.69, 0.85)	0.80 (0.75, 0.85)	
EPDS	Levis, 2020 ⁶⁷	Fully structured	≥7	0.95 (0.71, 0.99)	0.57 (0.36, 0.76)	0.924
		diagnostic	≥8	0.95 (0.70, 0.99)	0.62 (0.41, 0.80)	
		interview	≥9	0.95 (0.64, 1.00)	0.71 (0.50, 0.85)	
			≥10	0.93 (0.64, 0.99)	0.78 (0.57, 0.90)	
			≥11	0.90 (0.58, 0.98)	0.83 (0.62, 0.94)	
			≥12	0.81 (0.56, 0.94)	0.86 (0.70, 0.94)	
			≥13	0.79 (0.50, 0.94)	0.90 (0.75, 0.96)	
			≥14	0.77 (0.43, 0.94)	0.93 (0.82, 0.98)	
			≥15	0.66 (0.37, 0.87)	0.95 (0.86, 0.99)	
		MINI	≥7	0.95 (0.89, 0.98)	0.60 (0.52, 0.67)	0.890
			≥8	0.91 (0.85, 0.95)	0.67 (0.60, 0.74)	
			≥9	0.88 (0.80, 0.93)	0.74 (0.66, 0.80)	
			≥10	0.84 (0.74, 0.91)	0.79 (0.73, 0.84)	
			≥11	0.82 (0.71, 0.89)	0.84 (0.79, 0.89)	
			≥12	0.74 (0.60, 0.85)	0.89 (0.83, 0.92)	
			≥13	0.69 (0.54, 0.81)	0.91 (0.87, 0.94)	
			≥14	0.60 (0.45, 0.73)	0.94 (0.91, 0.96)	
			≥15	0.52 (0.39, 0.64)	0.95 (0.92, 0.97)	
		Semi-structured	≥7	0.95 (0.91, 0.97)	0.65 (0.58, 0.71)	0.915
		diagnostic	≥8	0.92 (0.87, 0.95)	0.72 (0.66, 0.78)	
		interview	≥9	0.89 (0.83, 0.93)	0.78 (0.73, 0.83)	7
			≥10	0.85 (0.79, 0.90)	0.84 (0.79, 0.88)	1
			≥11	0.81 (0.75, 0.87)	0.88 (0.85, 0.91)	1
			≥12	0.75 (0.67, 0.81)	0.92 (0.89, 0.94)	1
			≥13	0.66 (0.58, 0.74)	0.95 (0.92, 0.96)	1
			≥14	0.58 (0.50, 0.66)	0.96 (0.95, 0.98)	1
I			≥15	0.51 (0.44, 0.58)	0.97 (0.96, 0.98)	1

Abbreviations: AUC = area under the curve; CES-D = Center for Epidemiologic Studies Depression scale; CI = confidence interval; EPDS = Edinburgh Postnatal Depression Scale; MINI = Mini International Neuropsychiatric Interview; PHQ = Patient Health Questionnaire.

Appendix E Table 14. Adverse Events for Studies of Depression Screening (KQ3)

Author, Year (Pop)	Measure	G	Analyzed	FUP, wks	OR (95% CI)	IG n/N (%)	CG n/N (%)	p- value	Adj
Leung, 2011 ³³ (PP)	Adverse events (any)	IG1	All	p78	1 (0.02 to 50.61)	0/231 (0.0)	0/231 (0.0)	NR	NA

Abbreviations: Adj = adjusted; CG = control group; FUP = followup; IG = intervention group; OR = odds ratio; p = weeks postpartum; PP = perinatal population.

Author, Year	Population Criteria	Intervention Criteria	Control Criteria	Setting Criteria	Outcome Notes
Aherne, 2017 ⁶⁸	Studies that included the treatment of moderate depression solely	RCTs and systematic reviews that investigated pharmacotherapy, psychotherapy alone, and pharmacotherapy and psychotherapy combined, with moderate depression alone	NR	NR	NR
Castro, 2020 ⁶⁹	Adults (age ≥18 years) with major depression using ICD, DSM, or significant (moderate to severe) depressive symptoms established using a validated screening measure	Telephone-administered of any kind of psychotherapy; contact between therapist and patient had to be at least 90% over the telephone and aim of the intervention was to reduce depressive symptomatology	Control condition (e.g., waiting-list control, treatment as usual) or an active treatment (psychological or pharmacological)	Any setting	Included trials that used variety of depression instruments: BDI, PHQ- 9, POMs, MADRS, QIDS, CES-D, and SCL- 20.
Collado, 2016 ⁷⁰	Studies must comprise an adult sample (age ≥18 years), include a sample of Latinos exclusively, or conduct analyses to determine whether Latino ethnicity moderated treatment results, or compare outcome differences between Latinos and individuals of other ethnicities, or include ethnicity as a covariate	Study must focus on the evaluation of a depression psychotherapy, focus on depressive symptoms or depression, describe preand post-treatment depression outcomes	NR	Studies have been conducted in the US, US territories, or US border with Mexico or Canada	NR

Author, Year	Population Criteria	Intervention Criteria	Control Criteria	Setting Criteria	Outcome Notes
Cuijpers, 2017 ⁷¹ Cuijpers, 2018a ⁷²	Adults with depression; depression could be established with a diagnostic interview or with a score above a cutoff on a self-report measure. Depression had to be defined according to a diagnostic interview in which a depressive disorder was established, or as a score above a cutoff on a self-rating depression scale. Studies in adults only.	Randomized trial in which a psychotherapy for adult depression was tested; allowed any treatment format. Psychological treatment of depression	Compared with a control group (waiting list, care-as-usual, placebo, other inactive treatment) or another treatment (psychological or pharmacological) Waiting list, care-as-usual, placebo, or other control. Studies in which psychotherapy was compared with another active treatment (e.g., pharmacotherapy, another psychotherapy) were not included.	NR NR	Compiled results for all outcomes they have examined, including depression sx, other mental health, QoL, functioning, suiciderelated, maternal. We only used those instruments that explicitly measured symptoms of depression, such as the Beck Depression Inventory (BDI; Beck, Ward, Mendelson, Mock, & Erbaugh, 1961) or the Hamilton Rating Scale for Depression (HAM-D; Hamilton, 1960). If more than one depression measure was used, the mean of the effect sizes was calculated, so that each comparison provided only one effect
Cuijpers, 2019a ⁷³	Adults (age >18 years) with a depressive disorder according to a diagnostic interview or an elevated level of depressive symptomatology (as indicated by a score above a cutoff score	All randomized trials in which at least one arm was a psychological treatment for adults	Required a control group (WL, UC, placebo, or similar).	NR	Size. Only included outcome measures that assess depressive symptoms.

Author, Year	Population Criteria	Intervention Criteria	Control Criteria	Setting Criteria	Outcome Notes
	on a validated self- report depression scale).				
Cuijpers, 2019b ⁷⁴	Adults suffering from depression. A diagnosis of depression could be established with a diagnostic interview or with a score above a cutoff on a self-report measure.	Psychological treatment	Care as usual: (1) CAU in primary care, meaning that patients were recruited from primary care and receiving the usual care given in that context; (2) CAU in specialized mental health care; (3) CAU in perinatal care; (4) CAU in general medical care (in patients with comorbid general medical disorders); and (5) no treatment. In the case of no treatment, we did allow minimal support from the study, like sharing the results of the screening, advise to seek treatment elsewhere, information booklets, or one information session.	Outpatient only	We used all measures examining depressive symptoms, such as the Beck Depression Inventory/BDI (Beck, Ward, Mendelson, Mock, & Erbaugh, 1961); the BDI-II (Beck, Steer, & Brown, 1996); or the Hamilton Rating Scale for Depression/HAMD-17 (Hamilton, 1960). When more than one depression measure was used in a study, we pooled the outcomes within a study.
Cuijpers, 2020 ⁷⁵	Adults with depression; depression could be established with a diagnostic interview or with a score above a cutoff on a self-report measure.	Randomized trial in which a psychotherapy for adult depression was tested; allowed any treatment format.	Compared with a control group (waiting list, care-as-usual, placebo, other inactive treatment) or another treatment (psychological or pharmacological)	NR	Used all measures examining depressive symptoms (such as the Beck Depression Inventory/BDI; the BDI-II; or the Hamilton Rating Scale for Depression/HAMD-17)

Author, Year	Population Criteria	Intervention Criteria	Control Criteria	Setting Criteria	Outcome Notes
Driessen, 2015 ⁷⁶	Adults	Psychological treatment for acute depression	Excluded studies in which all patients received the same psychological treatment and studies in which not all patients in a condition received psychological treatment.	NR	Depression was defined as meeting diagnostic criteria for major depressive disorder (MDD) or its equivalent in an earlier nosology (e.g., Research Diagnostic Criteria or Feighner criteria). We included studies that sampled patients who did not meet criteria for MDD only if outcomes were reported separately for those who did (since those were the patients included in our analyses).
Harerimana, 2019 ⁷⁷	Study sample must have included adults age ≥65 years who are either clinically diagnosed with depression or self-reported depressive symptoms.	Studies that examined the use of telehealth for mental healthcare delivery. Telehealth in this review involved mental healthcare delivery using mobile applications, smart technologies, teleconferencing systems, Internet-based therapies, and Skype (videoconferencing) calls.	Control group conditions included patients on a waiting list and/or treatment as usual. However, studies where a control group was not included were considered if they met other eligibility criteria	NR	NR
Harper Shehadeh, 2016 ⁷⁸	Studies where more than 75% of participants above a clinical cutoff for symptoms of unipolar	Studies that have a minimally-guided or unguided self-help program; 1 hour or less of face-to-face health	Any control condition, including placebo, treatment/care as usual, waitlist control, or active treatment	Studies where interventions were delivered in inpatient setting	Postintervention measures of symptoms of mental illness

Author, Year	Population Criteria	Intervention Criteria	Control Criteria	Setting Criteria	Outcome Notes
	depression or anxiety	worker or trained	comparison		
	including trauma-	layperson time or up to			
	related disorders,	90 minutes total			
	irrespective of the	telephone or email			
	clinical measure	support, regardless of			
	used; people	delivery mode; structured			
	culturally and	and active therapeutic			
	linguistically different	modality (i.e., the			
	to those for which the	intervention has clear			
	intervention was	theoretical underpinnings			
	originally designed	or an evidence base);			
		must include			
		methodology used (i.e.,			
		an observational or			
		controlled study, process			
		report, or a protocol)			
Holvast, 2017 ⁷⁹	Adults age ≥60 years	(a) Sample sizes ≥5	NR	Limited to primary	(1) Mean change,
	with depression	patients; (b) depression		care or community	defined as the difference
		as the primary outcome;		settings	in depressive symptoms
		(c) a study population of			between baseline and
		adults age ≥60 years at			followup measurement;
		the moment of inclusion			(2) responders, defined
		(or there were			as a ≥50% symptom
		adequately reported sub-			reduction in the outcome
		analyses of adults age			measure between
		≥60 years); (d) was			baseline and followup
		conducted in a primary			(unless stated
		care or community			otherwise); and (3) remission from
		setting; and (e) reported non-pharmacological			depression at followup
		treatments applicable in			measurement. The
		these settings.			definition of remission
		mese semings.			differed between studies.
					unierea between staales.

Author, Year	Population Criteria	Intervention Criteria	Control Criteria	Setting Criteria	Outcome Notes
Huang, 2018 ⁸⁰	The cohort of patients included women who gave birth to an infant in the past year, with formal diagnosis of PND or with the risk of PND.	CBT therapy interventions. Forms of CBT included internet-based therapy, telephone-based therapy, in-home therapy, and mindfulness-based cognitive behavioral therapy.	Usual care, home visiting, waitlist control, or other conventional treatment	NR	Mean depression scores, common depression score scale includes Edinburgh Postnatal Depression Scale (EPDS) and Beck Depression Inventory (BDI-II); improvement rates of PND after treatments were also extracted.
Karyotaki, 2017 ⁸¹	Adults (age >18 years) with elevated symptoms of depression based on any diagnosis or any self-report scale of depression	Self-guided iCBT	Control condition (usual care, waiting list, or attention control) were included.	NR	NR
Karyotaki, 2018a ⁸²	Adults with acute depression	Randomized trials in which the effects of a guided Internet-based interventions treatment were compared with either an active or inactive comparison group (waiting list, careas-usual, attention placebo, other) in adults with acute depression (diagnosed based on either a clinical interview or cutoff scores on self-report questionnaires). Guidance could be provided by either a professional or a	An active or inactive comparison group (waiting list, care-as-usual, attention placebo, other treatment)	NR	Adults with acute depression: diagnosed based on either a clinical interview or cutoff scores on self-report questionnaires. Majority of the studies used either the CES-D or BDI-I; BDI-II as an outcome measure. Two studies used the PHQ-9 and the MADRS.

Author, Year	Population Criteria	Intervention Criteria	Control Criteria	Setting Criteria	Outcome Notes
		paraprofessional			
Letourneau, 2017 ⁸³	Women defined as depressed in the antenatal or postpartum period (i.e., within the first year). Depression must be measured by a valid assessment tool (e.g., Edinburgh Postnatal Depression Scale) or been diagnosed by a physician and could range from mild to severe symptoms.	All types of treatment interventions for women diagnosed with AD or PPD (e.g., interpersonal psychotherapy, cognitive behavioral therapy, peer support, or maternal-child interaction guidance)	Another intervention group, treatment as usual, or a control group	NR	Inclusion of parenting and/or child development and health outcomes (e.g., cognitive, language, behavioral, mental, and physical health domains)
Li, 2022 ⁸⁴	Women who 1) were pregnant or postpartum (i.e., within 12 months post-delivery) and 2) had risk factors for perinatal depression, anxiety and/or stress at baseline	Only trials of interventions explicitly stating the use of CBT alone or CBT with a co-intervention (CBT-CI).	Control groups include no-intervention control, treatment as usual (TAU), enhanced TAU, waitlist, attention controls (e.g., standard parenting education), informational booklet about TAU, or active controls.	No restrictions	Short-term efficacy was defined as mean score changes in depression, or anxiety symptoms from baseline (i.e., preintervention assessment) to immediately post-intervention. Long-term efficacy was defined as mean score changes from baseline to the end of followup (~12 months).
Massoudi, 2019 ⁸⁵	Adult patients (age ≥18 years) with depressive and/or anxiety symptoms or with a primary diagnosis of a	Guided or self-guided e- health interventions; offered in primary care	Active controls but not e-health, waitlist controls, or no intervention	Primary care only	NR

Author, Year	Population Criteria	Intervention Criteria	Control Criteria	Setting Criteria	Outcome Notes
	depressive and/or anxiety disorder, excluding obsessive compulsive disorder or posttraumatic stress disorder				
Nair, 2018 ⁸⁶	Perinatal, postnatal, pregnant women	Telemedicine intervention in perinatal women	Treatment as usual, waitlist, or comparator groups	Telemedicine	NR
Nieuwenhuijsen, 2020 ⁸⁷	Adult (age >17 years) workers (employees or self-employed) diagnosed with depressive disorder fulfilling criteria of DSM-IV, ICD-10, or RDC for one of the following disorders: dysthymic disorder, minor depressive disorder, or major depressive disorder.	Healthcare interventions based on two mechanisms: one is improving conditions related to work, such as helping workers with depressive symptoms to overcome barriers that prevent them from working such as reducing work hours, changing tasks, light duty, graded work exposure addressing causes of depression at work such as a conflict, or supporting the worker in coping with the consequences of their depression in the workplace. This mechanism was called "work-directed interventions." The other mechanism was called "clinical interventions" and it was through	Any other intervention (no work-directed or clinical interventions), no intervention, or care as usual	Occupational health settings, primary care, or outpatient care settings.	Reduction in work disability was defined as a reduction in sickness absence and as enhancement in work functioning.

Author, Year	Population Criteria	Intervention Criteria	Control Criteria	Setting Criteria	Outcome Notes
		improvement of			
		depressive symptoms as			
		is usual in treatment			
		situations, assuming that			
		the symptoms are the			
		main barrier for not being			
		at work. For clinical			
		interventions, distinctions			
		were made among the			
		following treatment			
		modalities: psychological			
		or psychiatric treatment,			
		antidepressants, a			
		combination of these two,			
		and other interventions			
		such as improved care,			
		exercise, and diet.			
Pineros-Leano,	Studies that had a	Studies that used a	NR	NR	Included studies that
2017 ⁸⁸	sample of at least	cognitive behavioral			assessed depressive
	50% Latino immigrant	intervention to treat			symptoms using a
	adults being treated	depressive symptoms			standardized measure
	in the US (mean age				
	≥18 years) or				
	presented				
	disaggregated results				
	for this population				
	and assessed				
	depressive symptoms				
	using a standardized				
Dantin v. 000089	measure	Davish ala sia al	ND	ND	Ota-dian alaa badaa
Ponting, 2020 ⁸⁹	Study participants	Psychological	NR	NR	Studies also had to
	had to be a) pregnant	interventions were			measure depression and
	women, b) age ≥18	inclusive of manualized			anxiety symptoms as an
	years, and c) residing	psychoeducational			outcome using
	in the US. Further, a	strategies, cognitive			standardized depression
	majority of the	behavioral therapy,			and anxiety instruments

Author, Year	Population Criteria	Intervention Criteria	Control Criteria	Setting Criteria	Outcome Notes
	sample (75% or	interpersonal			(e.g., EPDS)
	more) had to identify	psychotherapy,			
	as Latina/Hispanic or	psychodynamic therapy,			
	Black/African	acceptance and			
	American	commitment therapy, and			
		mindfulness training			
		delivered during the			
		prenatal period via			
		telephone, home, or			
		clinic visits, or individual			
		or group sessions by a			
		health professional or lay			
Daisa Carris	Deutisiaanta	person	Control and the last to	Otandia a talaina	Ctuding had to include at
Rojas-Garcia, 2015 ⁹⁰	Participants were	Interventions were	Control groups had to	Studies taking	Studies had to include at
2015°°	socially	delivered via the	receive usual care or	place in the	least one measure of
	disadvantaged	healthcare system and	enhanced usual care	primary,	depressive disorders,
	patients with	target the patients (and		secondary or	which had to be determined either
	depressive disorders. The participants were	not health professionals or health services		tertiary care	
	judged to be socially	organization)		setting	according to the DSM/ICD-10 as
	disadvantaged when	organization)			ascertained by
	at least two thirds of				previously described
	them were				screening instruments.
	characterized as				screening manuficities.
	having low-income				
	and/or low-				
	educational levels				
	and/or unemployed.				
	Depressive disorders				
	had to be determined				
	either according to 1)				
	DSM and/or ICD-10				
	criteria for major or				
	minor depression, or				
	as ascertained by				
	screening				

Author, Year	Population Criteria	Intervention Criteria	Control Criteria	Setting Criteria	Outcome Notes
	instruments for depressive disorders for which there is available empirical evidence supporting their psychometric properties in terms of reliability, validity and/or responsiveness (e.g., BDI or HDRS).				
Roman, 2020 ⁹¹	Mothers (age 18 years) in the postpartum period (first year after childbirth)	Internet CBT (therapist- supported via phone, email, or website)	Waitlist or usual care	NR	Self-evaluation scales for depression (EPDS; PHQ-9; BDI-II) and structured clinical interviews (Structured Clinical Interview for DSM Disorders – SCID- IV).
Thomas, 2018 ⁹²	Older adults (age ≥55 years) with primary diagnosis of depression	CBT-based interventions for depression	Control condition (active and nonactive) or treatment comparison condition	NR	Determined by a diagnostic clinical interview and/or by meeting a level of depression severity above the cutoff scores on self-rated or clinician-rated depression scales.
Weaver, 2017 ⁹³	Adults age >18 years; rural or remote population	(a) the sample or intervention delivery site was identified as rural or remote; (b) the intervention was a CBT-based program and included at least one core treatment element (e.g., behavioral	No requirement	NR	Clinical diagnosis, symptom measures, or clinical judgment

Author, Year	Population Criteria	Intervention Criteria	Control Criteria	Setting Criteria	Outcome Notes
		activation, cognitive			
		restructuring, exposure);			
		(c) the primary aim of the			
		intervention study was to			
		reduce the symptoms or			
		incidence of depression			
		and/or anxiety disorders,			
		and the primary outcome			
		measure was symptoms			
		or diagnosis of the			
		targeted disorder; (d)			
		study participants were			
		adults; and (e) the study			
		was published in a peer-			
		reviewed, English-			
		language journal.			
Weitz, 2018 ⁹⁴	Adults with a primary	Psychotherapeutic	Control conditions	NR	Required a continuous
	diagnosis or elevated	treatment including at	(wait-list, pill placebo,		measure of anxiety
	symptoms of	least 3 treatment	care-as-usual, other)		(general symptoms)
	depression	sessions, in which either			
	established by a	verbal communication			
	standardized	between a therapist and			
	diagnostic interview	client was central to the			
	or a standardized	psychotherapy, or			
	clinician or self-report	psychological treatment			
	measure of	in book or internet format			
	depressive	which clients work			
	symptoms.	through individually			
		supported by a therapist			
		(by telephone or e-mail)			
Xiang, 2020 ⁹⁵	Studies in older	Intervention studies that	Active (treatment-as-	NR	Studies that used self-
	adults: in which all	tested the effectiveness	usual or standard-of-		reported or clinician-
	patients were age	of iCBT for depression or	care control condition		rated measures of
	≥50 years and their	depressive symptoms.	such as face-to-face		depressive symptoms
	mean age was ≥60	Studies that tested	CBT) or non-active		were both included.
	years. Studies using	transdiagnostic iCBT	controls (waitlist or non-		

Author, Year	Population Criteria	Intervention Criteria	Control Criteria	Setting Criteria	Outcome Notes
	mixed-age samples	Interventions designed to	treatment control)		
	were eligible only if	treat core symptoms of			
	the analyses were	anxiety and depression in			
	stratified by age	mixed depression and			
	groups so an effect	anxiety samples were			
	size specific to older	included if 80% or more			
	adults could be	of their samples had at			
	calculated.	least mild depressive			
	Participants were	symptoms or concerns of			
	classified as having a	depression. The main			
	depression concern if	component of the eligible			
	they had (1) a	interventions must have			
	diagnosis of	been delivered via			
	depression according	websites (i.e., web-			
	to the Diagnostic and	based) or dedicated apps			
	Statistical Manual of	on mobile devices or			
	Mental Disorders, the	tablets.			
	International				
	Classification of				
	Diseases, or the				
	Research Diagnostic				
	Criteria, or (2)				
	symptoms of				
	depression on self-				
	reported or clinician-				
	administered				
	standardized rating				
	scales, or (3) difficulty				
	with depression				
	based on self-				
71	reported measures.	Otrodo associat has	ND	Otrodo had to	Otrodo banka no control
Zhang, 2019a ⁹⁶	NR	Study must have	NR	Study had to	Study had to report at
		examined one of the four		examine a primary	least one depressive or
		interventions targeted in		care-based	anxiety outcome
		this review, cognitive		intervention as	
		behavioral therapy,		defined by the	

Author, Year	Population Criteria	Intervention Criteria	Control Criteria	Setting Criteria	Outcome Notes
		problem-solving therapy,		following criteria:	
		motivational interviewing,		(1) an intervention	
		or solution-focused brief		delivered in a	
		therapy.		primary care	
				setting by a	
				healthcare	
				provider or	
				through a	
				technological	
				platform or a	
				combination of	
				both, or (2) an	
				intervention	
				delivered outside	
				a primary care	
				setting by a	
				healthcare	
				provider or	
				through a	
				technological	
				platform, or a	
				combination of	
				both, but directly	
				connected with or	
				prescribed by a	
				primary care	
				health care	
				provider	
Zhang, 2019b ⁹⁷	NR	Studies targeting	NR	Studies had to be	NR
		depressive and/or		conducted in a	
		anxiety as primary		primary care-	
		outcomes. CBT needed		based setting	
		to be provided inside a			
		primary care setting by a			
		health care provider,			
		through a technological	_		

Author, Year	Population Criteria	Intervention Criteria	Control Criteria	Setting Criteria	Outcome Notes
		platform, or via a			
		combination of both, or			
		(2) CBT delivered outside			
		a primary care setting by			
		a health care provider,			
		through a technological			
		platform, or via a			
		combination of both, but			
		directly connected with or			
		prescribed by a primary			
		care health care provider.			
		All modalities of CBT			
		studies (e.g., technology-			
		assisted; in-person;			
		individual; group) were			
		included in the current			
		study			

Abbreviations: BDI = Beck Depression Inventory; CAU = care as usual; CBT = cognitive behavioral therapy; CES-D = Center for Epidemiological Studies Depression Scale; DSM = Diagnostic and Statistical Manual of Mental Disorders; HAM-D = Hamilton Rating Scale for Depression; iCBT = internet cognitive behavioral therapy; ICD-9/10 = International Classification of Diseases-ninth/tenth edition; MADRS = Montgomery-Asberg Depression Rating Scale; MDD = major depressive disorder; NR = not reported; PHQ = Patient Health Questionnaire; POM = Profile Of Mood States Questionnaire; QoL = quality of life; PND = postnatal depression; PPD = postpartum depression; RCT = randomized controlled trials; SLC = symptom checklist; sx = symptom; UC = usual care; US = United States; WL = waitlist.

Author, Year	Intervention	Outcome	Population	Control	FUP, wks	k	N Analyzed	Pooled Risk	Est (95% CI)	<i>f</i> ² (%)
Cuijpers, 2020 ⁷⁵	Psychotherapy (any)	Main depression outcome	All participants	Any	Post-tx	385	NR	Hedges' g	-0.72 (-0.78 to -0.67)	81
Cuijpers, 2019a ⁷³	Psychotherapy (any)	HAMD	All participants	Any	NR	103	NR	Hedges' g	-0.86 (-0.97 to -0.75)	74
	Psychotherapy (any)	BDI	All participants	Any	NR	128	NR	Hedges' g	-0.87 (-0.98 to -0.77)	72
	Psychotherapy (any)	BDI-II	All participants	Any	NR	80	NR	Hedges' g	-0.68 (-0.80 to -0.57)	74
	Psychotherapy (any)	Main depression outcome	All participants	UC	NR	158	NR	Hedges' g	-0.61 (-0.70 to -0.52)	78
Cuijpers, 2020 ⁷⁵	Psychotherapy (any)	Main depression outcome	All participants	UC	NR	165	NR	Hedges' g	-0.63 (-0.70 to -0.55)	80
	Psychotherapy (any)	Main depression outcome	All participants	WL	NR	157	NR	Hedges' g	-0.73 (-0.77 to -0.69)	75
	Psychotherapy (any)	Main depression outcome	All participants	Oth	NR	63	NR	Hedges' g	-0.57 (-0.70 to -0.43)	85
Zhang, 2019b ⁹⁷	Psychotherapy (any)	Main depression outcome	Primary care-based recruitment	Any	NR	59	113	Hedges' g	-0.42 (-0.56 to -0.29)	NR
Rojas-Garcia, 2015 ⁹⁰	Psychotherapy (any)	Main depression outcome	Low SES	UC or EUC	Long-term	4	NR	SMD	-0.53 (-1.12 to 0.05)	86.4
	Psychotherapy (any)	Main depression outcome	Low SES	UC or EUC	Short-term	5	NR	SMD	-0.66 (-0.92 to -0.41)	36.7
Castro, 2020 ⁶⁹	Psychotherapy, telephone- administered	Depression sx	All participants	UC or WL	NR	4	288	SMD	-0.85 (-1.56 to -0.15)	87
Massoudi, 2019 ⁸⁵	Psychotherapy, e-health	Main depression	Primary care-based	Any	Long-term	9	2707	SMD	-0.22 (-0.35 to -0.09)	57

Author, Year	Intervention	Outcome	Population	Control	FUP, wks	k	N Analyzed	Pooled Risk	Est (95% CI)	<i>f</i> ² (%)
		outcome	recruitment							
	Psychotherapy, e-health	Depression sx	Primary care-based recruitment	Any	Short-term	11	2952	SMD	-0.19 (-0.31 to -0.06)	58
	Psychotherapy, e-health	Depression sx	Primary care-based recruitment	UC	Short-term	9	2241	SMD	-0.14 (-0.26 to -0.02)	39
	Psychotherapy, e-health	Depression sx	Primary care-based recruitment	UC	Long-term	3	561	SMD	-0.45 (-0.62 to -0.29)	0
Rojas-Garcia, 2015 ⁹⁰	Counseling	Main depression outcome	Low SES	UC or EUC	Short-term	2	NR	SMD	-0.25 (-0.54 to 0.04)	0
	Counseling	Main depression outcome	Low SES	UC or EUC	Long-term	3	NR	SMD	-0.41 (-0.70 to -0.12)	0
Cuijpers, 2020 ⁷⁵	СВТ	Main depression outcome	All participants	Any	Post-tx	205	NR	Hedges' g	-0.73 (-0.80 to -0.65)	80
Li, 2022 ⁸⁴	CBT	Depression sx	Perinatal	Any	Post-tx	37	4374	SMD	-0.59 (-0.75 to -0.42)	84
	CBT	Depression sx	Perinatal	Any	Long-term (~12m)	54	5393	SMD	-0.69 (-0.83 to -0.55)	81
Zhang, 2019a ⁹⁶	СВТ	Main depression outcome	Primary care-based recruitment	Any	NR	51	NR	Hedges' g	-0.42 (-0.60 to -0.25)	NR
Thomas, 2018 ⁹²	CBT	Depression sx	Older adults	Any	4-13	12	NR	Hedges' g	-0.60 (-1.00 to -0.19)	78
	CBT	Depression sx	Older adults	Any	43-52	5	NR	Hedges' g	-0.14 (-0.42 to 0.14)	44
	CBT	Depression sx	Older adults	Any	26-39	10	NR	Hedges' g	-0.49 (-0.81 to -0.17)	72
	СВТ	Depression sx	Older adults	Any	Post-tx	52	2,925	Hedges' g	-0.63 (-0.76 to -0.49)	66

Author, Year	Intervention	Outcome	Population	Control	FUP, wks	k	N Analyzed	Pooled Risk	Est (95% CI)	<i>f</i> ² (%)
Holvast, 2017 ⁷⁹	СВТ	Main depression outcome	Older, PC	Any	26	4	445	SMD	-0.21 (-0.40 to -0.03)	0
	СВТ	Main depression outcome	Older, PC	Any	Short-term	4	274	SMD	-0.16 (-0.34 to 0.02)	0
Xiang, 2020 ⁹⁵	iCBT	Main depression outcome	Older adults	Any	NR	4	214	SMD	-1.18 (-1.73 to -0.63)	68
Roman, 2020 ⁹¹	iCBT	Depression sx	Postpartum mothers	UC or WL	10-69	6	635	SMD	-0.55 (-0.76 to -0.34)	25
Karyotaki, 2017 ⁸¹	Self-guided, iCBT	Depression sx	All participants (Traditional MA)	Any	6-16	13	NR	Hedges' g	-0.33 (-0.46 to -0.19)	71
Cuijpers, 2020 ⁷⁵	IPT	Main depression outcome	All participants	Any	Post-tx	27	NR	Hedges' g	-0.60 (-0.86 to -0.34)	87
	PST	Main depression outcome	All participants	Any	Post-tx	30	NR	Hedges' g	-0.75 (-0.97 to -0.53)	87
	BAT	Main depression outcome	All participants	Any	Post-tx	21	NR	Hedges' g	-1.05 (-1.30 to -0.80)	77
	3rd wave therapy	Main depression outcome	All participants	Any	Post-tx	19	NR	Hedges' g	-0.85 (-1.07 to -0.63)	75
	Psychodynamic	Main depression outcome	All participants	Any	Post-tx	12	NR	Hedges' g	-0.39 (-0.62 to -0.16)	70
	Non-directive supportive	Main depression outcome	All participants	Any	Post-tx	19	NR	Hedges' g	-0.58 (-0.75 to -0.42)	45
	Life review	Main depression	All participants	Any	Post-tx	14	NR	Hedges' g	-1.10 (-1.51 to -0.68)	89

Author, Year	Intervention	Outcome	Population	Control	FUP, wks	k	N Analyzed	Pooled Risk	Est (95% CI)	f (%)
		outcome								
	Other (psychotherapy)	Main depression outcome	All participants	Any	Post-tx	52	NR	Hedges' g	-0.70 (-0.84 to -0.56)	78
Rojas-Garcia, 2015 ⁹⁰	Combined (Psych+Pharm)	Main depression outcome	Low SES	UC or EUC	Short-term	3	NR	SMD	-0.68 (-0.97 to -0.40)	55.0
	Combined (Psych+Pharm)	Main depression outcome	Low SES	UC or EUC	Long-term	3	NR	SMD	-0.47 (-0.97 to 0.03)	85.0

Abbreviations: BAT = behavioral activation therapy; BDI = Beck Depression Inventory; CBT = cognitive behavioral therapy; CI = confidence interval; Est = estimated; EUC = enhanced usual care; k = number of studies; HAM-D = Hamilton Rating Scale for Depression; iCBT = internet cognitive behavioral therapy; IPT = interpersonal therapy; NR = not reported; Oth = other; PST = problem solving therapy; SES = socioeconomic status; SMD = standardized mean difference; sx = symptoms; Post-tx = post treatment; UC = usual care.

Author, Year	Effect mod category	Population	Intervention	Control	k	N Analyzed	Pooled risk	Est (95% CI)	<i>p</i> ² (%)	Effect modification results
Cuijpers,	Age	General	Psychotherapy	Any	275	NR	Hedges'	-0.68	72	Effects among
2018a ⁷²		adults	(any)				g	(-0.74		students > general
								to		and older adult
								-0.63)		populations
	Age	Older adults	Psychotherapy	Any	39	NR	Hedges'	-0.78	85	Effects among
			(any)				g	(-0.98		students > general
								to		and older adult
								-0.59)		populations
	Age	Students	Psychotherapy	Any	18	NR	Hedges'	-1.15	42	Effects among
			(any)				g	(-1.39		students > general
								to		and older adult
								-0.91)		populations
	Comorbidities	Comorbid	Psychotherapy	Any	48	NR	Hedges'	-0.57	71	Smaller effect sizes
		medical	(any)				g	(-0.69		in studies that are
		condition						to		limited to people
								-0.44)		with medical
										comorbidities
	Comorbidities	Not limited to	Psychotherapy	Any	284	NR	Hedges'	-0.74	75	Smaller effect sizes
		comorbid	(any)				g	(-0.80		in studies that are
		medical						to		limited to people
		condition						-0.68)		with medical
										comorbidities
	Control type	All	Psychotherapy	Pill	11	NR	Hedges'	-0.36	52	Smaller effect in
		participants	(any)	placebo			g	(-0.55		studies with pill
								to		placebo than other
								-0.18)		types of controls
Cuijpers,	Control type	All	Psychotherapy	UC, PC	37	NR	Hedges'	-0.46	72	No effect
2019b ⁷⁴		participants	(any)				g	(-0.60		modification by
								to		usual care category
								-0.31)		
	Control type	All	Psychotherapy	UC, US	5	NR	Hedges'	-0.95	87	Larger effects in
		participants	(any)	PC			g	(-1.74		US-based primary
								to		care compared to
								-0.16)		UK- or NDL-based

Author, Year	Effect mod category	Population	Intervention	Control	k	N Analyzed	Pooled risk	Est (95% CI)	<i>f</i> ² (%)	Effect modification results
										primary care
	Control type	All participants	Psychotherapy (any)	UC, gen med	38	NR	Hedges' g	-0.58 (-0.74 to -0.42)	74	No effect modification by usual care category
	Control type	All participants	Psychotherapy (any)	UC, perinatal	25	NR	Hedges' g	-0.69 (-0.96 to -0.41)	79	No effect modification by usual care category
	Control type	All participants	Psychotherapy (any)	UC, MH	29	NR	Hedges' g	-0.68 (-0.99 to -0.36)	80	No effect modification by usual care category
	Control type	All participants	Psychotherapy (any)	UC, US MH	7	NR	Hedges' g	-0.21 (-0.33 to -0.08)	0	Smaller effects in studies with usual US-based specialty mental health control group (vs. NDL)
	Control type	All participants	Psychotherapy (any)	No tx	29	NR	Hedges' g	-0.73 (-0.94 to -0.51)	80	No effect modification by usual care category
Thomas, 2018 ⁹²	Control type	Older adults	СВТ	UC or WL	24	NR	Hedges' g	-0.92 (-1.12 to -0.72)	46	larger treatment effect than active (e.g., education group) controls (g= -0.37; 95% CI: -0.52 to -0.23; p<0.001).
Cuijpers, 2018a ⁷²	Depression criteria	Any mood disorder	Psychotherapy (any)	Any	70	NR	Hedges' g	-0.83 (-0.99 to -0.68)	84	No differences between studies based on type of depression

Author, Year	Effect mod category	Population	Intervention	Control	k	N Analyzed	Pooled risk	Est (95% CI)	<i>f</i> ² (%)	Effect modification results
										inclusion criteria
	Depression criteria	Chronic depression	Psychotherapy (any)	Any	7	NR	Hedges' g	-0.70 (-1.14 to -0.26)	75	No differences between studies based on type of depression inclusion criteria
	Depression criteria	Cut-off score	Psychotherapy (any)	Any	147	NR	Hedges' g	-0.69 (-0.77 to -0.62)	69	No differences between studies based on type of depression inclusion criteria
	Depression criteria	MDD diagnosis	Psychotherapy (any)	Any	97	NR	Hedges' g	-0.68 (-0.78 to -0.59)	69	No differences between studies based on type of depression inclusion criteria
Cuijpers, 2018a ⁷² continued	Depression criteria	Subthreshold depression	Psychotherapy (any)	Any	11	NR	Hedges' g	-0.61 (-0.88 to -0.34)	82	No differences between studies based on type of depression inclusion criteria
	Format	All participants	Psychotherapy, individual	Any	113	NR	Hedges' g	-0.79 (-0.90 to -0.68)	81	Smaller effect in studies with other/mixed format (vs individual, group, or guided self-help)
	Format	All participants	Psychotherapy, individual	Any	145	NR	Hedges' g	-0.71 (-0.80 to -0.63)	73	Smaller effect in studies with other/mixed format (vs individual, group, or guided self-help)
	Format	All	Psychotherapy,	Any	17	NR	Hedges'	-0.49	46	Smaller effect in

Author, Year	Effect mod category	Population	Intervention	Control	k	N Analyzed	Pooled risk	Est (95% CI)	<i>p</i> ² (%)	Effect modification results
		participants	other/mixed format				g	(-0.64 to -0.35)		studies with other/mixed format (vs individual, group, or guided self-help)
	Format	All participants	Guided self-help (any format)	Any	57	NR	Hedges' g	-0.67 (-0.77 to -0.58)	60	Smaller effect in studies with other/mixed format (vs individual, group, or guided self-help)
Cuijpers, 2018a ⁷² continued	Gender	Gender men and women	Psychotherapy (any)	Any	270	NR	Hedges' g	-0.73 (-0.80 to -0.67)	76	No differences between women only studies and those that include men and women.
	Gender	Women only	Psychotherapy (any)	Any	62	NR	Hedges' g	-0.64 (-0.75 to -0.54)	70	No differences between women only studies and those that include men and women.
Cuijpers, 2017 ⁷¹	No. sessions	All participants	Psychotherapy, 4-6 invididual sessions	Any	23	NR	Hedges' g	-0.47 (-0.65 to -0.30)	45	No effect modification by number of sessions (4 levels, ranging 4-24)
	No. sessions	All participants	Psychotherapy, 7-10 individual sessions	Any	27	NR	Hedges' g	-0.58 (-0.74 to -0.42)	69	No effect modification by number of sessions (4 levels, ranging 4-24)
	No. sessions	All participants	Psychotherapy, 12-16 individual sessions	Any	22	NR	Hedges' g	-0.68 (-0.85 to	57	No effect modification by number of sessions

Author, Year	Effect mod category	Population	Intervention	Control	k	N Analyzed	Pooled risk	Est (95% CI)	<i>p</i> ² (%)	Effect modification results
								-0.50)		(4 levels, ranging 4-24)
	No. sessions	All participants	Psychotherapy, 18-24 individual sessions	Any	20	NR	Hedges' g	-0.61 (-0.81 to -0.41)	42	No effect modification by number of sessions (4 levels, ranging 4-24)
Cuijpers, 2018a ⁷²	Perinatal status	Not limited to perinatal	Psychotherapy (any)	Any	296	NR	Hedges' g	-0.74 (-0.80 to -0.68)	76	Smaller effect sizes in studies that are limited to perinatal patients
	Perinatal status	Perinatal	Psychotherapy (any)	Any	36	NR	Hedges' g	-0.59 (-0.70 to -0.48)	60	Smaller effect sizes in studies that are limited to perinatal patients
Driessen, 2015 ⁷⁶	Publication bias	All participants (Unpublished studies)	Psychotherapy (any)	Any	6	NR	Hedges' g	-0.20 (-0.51 to 0.11)	4	NR
	Publication bias	All participants (Published + Unpublished)	Psychotherapy (any)	Any	26	NR	Hedges' g	-0.39 (-0.70 to -0.08)	50	Among comparisons to control conditions, adding unpublished studies (identified via NIH grant database) to published studies reduced the psychotherapy effect size point estimate by 25%.
	Publication bias	All participants (Published	Psychotherapy (any)	Any	20	NR	Hedges' g	-0.52 (-0.68 to	51	NR

Author, Year	Effect mod category	Population	Intervention	Control	k	N Analyzed	Pooled risk	Est (95% CI)	<i>p</i> ² (%)	Effect modification results
		studies)						-0.37)		
Cuijpers, 2018a ⁷²	Race or ethnicity	Not specific race or ethnic	Psychotherapy (any)	Any	319	NR	Hedges' g	-0.72 (-0.77 to -0.66)	74	No differences between studies limited to race or ethnic "minority" populations vs not limited
	Race or ethnicity	Specific race or ethnic	Psychotherapy (any)	Any	13	NR	Hedges' g	-0.63 (-0.89 to -0.36)	73	No differences between studies limited to race or ethnic "minority" populations vs not limited
	Recruitment setting	Community- based recruitment	Psychotherapy (any)	Any	154	NR	Hedges' g	-0.67 (-0.73 to -0.61)	46	No effect modification by recruitment setting
	Recruitment setting	Other outpatient recruitment	Psychotherapy (any)	Any	39	NR	Hedges' g	-0.78 (-0.93 to -0.64)	52	No effect modification by recruitment setting
	Recruitment setting	Other recruitment	Psychotherapy (any)	Any	94	NR	Hedges' g	-0.59 (-0.68 to -0.50)	75	No effect modification by recruitment setting
	Recruitment setting	Primary care- based recruitment	Psychotherapy (any)	Any	30	NR	Hedges' g	-0.40 (-0.51 to -0.29)	49	No effect modification by recruitment setting
Cuijpers, 2019b ⁷⁴	See narrative	All participants	Psychotherapy (any)	UC, US perintal	3	NR	Hedges' g	-0.39 (-2.43 to 1.64)	87	No effect modification by country of perinatal care (US, UK, China, Australia)

Appendix E Table 17. Results of Analyses From ESRs Examining Effect Modification of Depression Symptom Severity for Psychological Treatment of Depression (KQ4)

Author, Year	Effect mod category	Population	Intervention	Control	k	N Analyzed	Pooled risk	Est (95% CI)	<i>f</i> ² (%)	Effect modification results
Cuijpers,	Sessions/wk	All	Psychotherapy,	Any	10	NR	Hedges'	-0.44	64	Larger effects with
2017 ⁷¹		participants					g	(-0.69		greater
								to		sessions/week,
								-0.19)		controlling for total
										number of sessions
	Sessions/wk	All	Psychotherapy,	Any	46	NR	Hedges'	-0.58	53	Larger effects with
		participants	1 session/wk				g	(-0.70		greater
								to		sessions/week,
								-0.46)		controlling for total
										number of sessions
	Sessions/wk	All	Psychotherapy,	Any	22	NR	Hedges'	-0.71	53	Larger effects with
		participants	>1 session/wk				g	(-0.91		greater
								to		sessions/week,
								-0.52)		controlling for total
										number of sessions

Abbreviations: BAT = behavioral activation therapy; BDI = Beck Depression Inventory; CBT = cognitive behavioral therapy; CI = confidence interval; Est = estimated; EUC = enhanced usual care; k = number of studies; HAM-D = Hamilton Rating Scale for Depression; iCBT = internet cognitive behavioral therapy; IPT = interpersonal therapy; NR = not reported; Oth = other; PST = problem solving therapy; SES = socioeconomic status; SMD = standardized mean difference; sx = symptoms; Post-tx = post treatment; wk = week(s); UC = usual care.

Author, Year	Population	Outcome Category	Outcome	Behavioral Intv	Intervention	Control	Findings
Holvast, 2017 ⁷⁹	Older adults	Depression symptoms	Main depression outcome	Psychological	Bibliotherapy	Any	4 RCTs showed that bibliotherapy was effective at reducing depressive symptoms at 4 weeks' followup compared with remaining on a WL or being given a control form of bibliotherapy
Harerimana, 2019 ⁷⁷	Older adults	Depression symptoms	Main depression outcome	E- interventions	Psychotherapy, telehealth (phone, video)	Any	Telehealth for mental health care among older adults with depressive symptoms demonstrated a positive impact, including reduced emergency visit and hospitalizations, reduced depressive symptoms, and improved cognitive functioning. (k=9, no pooling)
Aherne, 2017 ⁶⁸	Moderate- level depression	Depression symptoms	Main depression outcome	Psychological	Psychotherapy (any)	Any	4 studies showed that CBT alone (k=3) or when combined with another form of psychotherapy (k=1) was effective in reducing moderate depressive symptoms; no pooling.
Pineros-Leano, 2017 ⁸⁸	Latinx	Depression symptoms	Main depression outcome	CBT-specific	СВТ	Oth	9 of 11 included RCTs (k=5) and pre-post/post-only (k=6) studies showed a reduction in depressive symptoms, however no apparent difference from usual care/comparison groups. (No pooled results)
Holvast, 2017 ⁷⁹	Older adults	Depression symptoms	Main depression outcome	Psychological	Life review	Any	3 RCTs showed that Life Review found a positive effect on depressive symptoms from 2 to 8 weeks' followup.
	Older adults	Depression	Main	Psychological	PST	Any	3 RCTs showed that individually

Author, Year	Population	Outcome Category	Outcome	Behavioral Intv	Intervention	Control	Findings
		symptoms	depression outcome				delivered PST reduced depressive symptoms.
Collado, 2016 ⁷⁰	Latinx	Depression symptoms	Main depression outcome	Psychological	Psychotherapy (any)	Any	Among Latino populations, CBT generally showed greater improvement than usual care (k=18); they found "growing support" for PST (k=4) and IPT (k=4); the strongest support for IPT was for perinatal depression. (No pooled results)
Ponting, 2020 ⁸⁹	Perinatal Black and Latina	Depression symptoms	Main depression outcome	Psychological	Psychotherapy (any)	Any	CBT: 1 of 4 included RCTs found statistically significant group differences. IPT: 1 of 4 included RCTs found statistically significant group differences. (No pooled results)
Weaver, 2017 ⁹³	Rural	Depression symptoms	Main depression outcome	CBT-specific	Psychotherapy (any)	Any	Five of the 6 studies testing the effect of CBT for depression and 2 of the 3 studies for depression and anxiety found a statistically significant decrease in symptoms compared to controls. Where reported, Cohen's d effect sizes ranged from 0.03 to 2.69, suggesting variability in the effect of CBT across studies. However, the majority of studies reporting Cohen's d had effect sizes in the medium to large range.
Letourneau, 2017 ⁸³	Perinatal	Family functioning	Mother-child interaction	Counseling	Psychotherapy (any)	Any	For AD, IPT, CBT, and massage produced large effects on parenting (e.g., adjustment and attention toward infant) and child development (e.g., behavior).

Author, Year	Population	Outcome Category	Outcome	Behavioral Intv	Intervention	Control	Findings
							For PPD, maternal-child interaction guidance and psychotherapeutic group support produced large effects on parenting (e.g., sense of competence) and child development (e.g., cortisol). However, meta-analysis revealed nonsignificant effects of IPT on maternal-child attachment and CBT on parenting stress (pooled SMD=0.15 [95% CI, -0.01 to 0.31] p=0.06, k=6). Promising findings exist for IPT, CBT, maternal-child interaction guidance, massage, and psychotherapeutic group support for specific parenting and/or
Jonsson, 2016 ⁹⁸	All participants	Adverse events	Adverse events	Psychological	Psychotherapy (any)	Any	child development outcomes Safety data were not reported in any included trials
Cuijpers, 2018a ⁷²	All participants	Depression symptoms	Main depression outcome	Psychological	Psychotherapy (any)	Any	According to Duval and Tweedie's trim and fill procedure, there was considerable publication bias, with 81 missing studies and an adjusted effect size of g = -0.50 (95% CI, -0.56 to -0.44; NNT = 6.14), vs0.71 (95% CI, -0.77 to -0.66) in the main analysis. When limited to the studies with low risk of bias, we still found significant publication bias, with 19 missing studies and an

Author, Year	Population	Outcome Category	Outcome	Behavioral Intv	Intervention	Control	Findings
							adjusted effect size of g = -0.37 (95% CI, -0.44 to -0.31]; NNT = 8.64).
Thomas, 2018 ⁹²	Older adults	Depression symptoms	Depression sx	CBT-specific	СВТ	Any	Examined effect modification for specific depressive diagnosis, age category, allowed use of concurrent pharmacotherapy, recruitment (clinical, community, both), type of CBT, type of outcome measure, session format (individual, group, self-help), number of sessions, and intention-to-treat vs. completers only analysis. All NSD except (a) smaller and NSD effect for behavioral activation compared with other types of CBT (k=3), and (b) larger effect for completers only analysis, but both analysis types showed a statistically significant benefit.
Karyotaki, 2017 ⁸¹	All participants	Depression symptoms	Depression sx	E- interventions	Self-guided, iCBT	Any	Examined effect modification by gender, age, education level, in a relationship (vs. not), employment status, comorbid anxiety, baseline depression severity, presence of previous depression episodes, antidepressant use, problematic alcohol use. All NSD for both symptom level and response.
Karyotaki, 2018a ⁸²	All participants	Depression remission	Depression remission	E- interventions	Guided, internet- based intv	Any	Examined effect modification for gender, age, ethnicity (native born vs. not), education level, in a relationship (vs. not),

Author, Year	Population	Outcome Category	Outcome	Behavioral Intv	Intervention	Control	Findings
Cuijpers, 2017 ⁷¹	All	Depression	Depression	Psychological	Psychotherapy	Any	employment status, comorbid anxiety, baseline depression severity, presence of previous depression episodes, antidepressant use, and problematic alcohol use. All NSD except larger effect associated with older age, being native born, and higher baseline severity. No statistically significant
- Ca, poi c, 2011	participants	response	response	, eyenelegica.	(any)	,y	association between effect size and total contact time, number of sessions, or duration of the therapy after controlling for other study characteristics. However, there was a larger effect with more sessions/wk.
Karyotaki, 2017 ⁸¹	All participants	Depression response	Depression response	E- interventions	Self-guided, iCBT	Any	No effect modification by age, sex, education level, relationship status, employment status, comorbid anxiety, or baseline depression severity.

Abbreviations: AD = antenatal depression; CBT = cognitive behavioral therapy; CI = confidence interval; iCBT = internet cognitive behavioral therapy; IPT = interpersonal therapy; intv = intervention; NNT = number needed to treat; NSD = no significant difference; PPD = postpartum depression; PST = problem solving therapy; RCT = randomized controlled trial; SMD = standardized mean difference; WL = waitlist.

Appendix E Table 19. Results for Remission and Response to Treatment From ESRs of Psychological Treatment for Depression (KQ4)

Author, Year	Intervention	Outcome	Population	Control	Followup	k	N analyzed	Effect	ES (95% CI)	<i>p</i> (%)
Huang, 2018 ⁸⁰	CBT	Depression remission	Postpartum patients	Any	FUP (NOS)	9	1,558	OR	2.00 (1.61 to 2.48)	0
	СВТ	Depression remission	Postpartum patients	Any	Post-tx	4	590	OR	6.57 (1.84 to 23.48)	60
Karyotaki, 2018a ⁸²	Guided, internet- based intv	Depression remission	All participants	Any	5-13	26	4,867	OR	2.41 (2.07 to 2.79)	NR
Cuijpers, 2017 ⁷¹	Psychotherapy (any)	Depression response	All participants	Any	27+	55	NR	OR	1.92 (1.60 to 2.31)	65
	Psychotherapy (any)	Depression response	All participants	Any	53+	11	NR	OR	1.59 (1.14 to 2.21)	55
Karyotaki, 2017 ⁸¹	Self-guided, iCBT	Depression response	All participants	Any	Post-tx	13	3,795	Beta coefficient	0.53 (NR)	NR
Karyotaki, 2018a ⁸²	Guided, internet- based intv	Depression response	All participants	Any	5-13	26	4,867	OR	2.49 (2.17 to 2.85)	NR

Abbreviations: CBT = cognitive behavioral therapy; CI = confidence interval; ES = effect size; FUP = followup; iCBT = internet cognitive behavioral therapy; intv = intervention; NOS = not otherwise specified; NR = not reported; OR = odds ratio; tx = treatment.

Appendix E Table 20. Pooled Standardized Mean Differences Between Groups for Health Outcomes Other Than Depression in ESRs of Psychological Treatment of Depression (KQ4)

Author, Year	Intervention	Outcome	Population	Control	Followup	k	N analyzed	Effect	ES (95% CI)	<i>I</i> ² (%)
Weitz, 2018 ⁹⁴	Psychotherapy	Anxiety Sx	All	Any	NR	62	NR	Hedges' g	-0.52 (-0.60	55
	(any)		participants						to -0.44)	
Huang, 2018 ⁸⁰	CBT	Anxiety Sx	Postpartum	Any	Long-	2	72	MD	-0.81 (-3.22	0
			mothers		term				to 1.59)	
	CBT	Anxiety Sx	Postpartum	Any	Short-	2	72	MD	-4.64	84
			mothers		term				(-12.62 to	
									3.33)	
Cuijpers, 2017 ⁷¹	Psychotherapy	Suicidality	All	Any	NR	4	NR	Hedges' g	-0.12 (-0.44	31
	(any)		participants						to 0.20)	
	Psychotherapy	Hopelessness	All	Any	NR	18	NR	Hedges' g	-1.10 (-1.48	77
	(any)		participants						to -0.72)	
	Psychotherapy	QoL	All	Any	NR	31	NR	Hedges' g	0.33 (0.24	21
	(any)		participants						to 0.42)	
	Psychotherapy	Social Fx	All	Any	NR	39	NR	Hedges' g	0.46 (0.32	71
	(any)		participants						to 0.60)	
	Psychotherapy	Parental Fx	All	Any	NR	5	NR	Hedges' g	0.67 (0.30	51
	(any)		participants						to 1.04)	
	Psychotherapy	Mother-child	All	Any	NR	8	NR	Hedges' g	0.35 (0.17	0
	(any)	interaction	participants						to 0.52)	
	Psychotherapy	MH in	All	Any	NR	7	NR	Hedges' g	0.40 (0.22	1
	(any)	children	participants						to 0.59)	
Nieuwenhuijsen,	ACT	Occupational	All	UC	13	1	58	SMD	0.05 (-0.46	NR
2020 ⁸⁷		Fx	participants						to 0.57)	
	Psychotherapy	Sickness	All	UC	9-52	9	1649	SMD	-0.15 (-0.28	NR
	(any)	absence	participants						to -0.03)	

Abbreviations: ACT = acceptance and commitment therapy; CBT = cognitive behavioral therapy; CI = confidence interval; ES = effect size; Fx = functioning; MD = mean difference; MH = mental health; NR = not reported; QoL = quality of life; SMD = standardized mean difference; UC = usual care.

Author, Year	Population Criteria	Intervention Criteria	Control Criteria	Setting Criteria	Outcome Notes
Arroll, 2016 ⁹⁹	Primary care studies that examined the outcomes of antidepressant treatment of patients with depression where there was a placebo comparison group. "Primary care studies" were defined as ≥50% of the study sample being subjects who have been recruited from primary care settings. "Patients with depression" were defined as subjects diagnosed with depression by a primary care clinician or by diagnostic inventory or criteria	Any class of antidepressant medication. The treating clinician could be from primary or secondary care, as we were interested in the drug/placebo difference and any nondrug skill would apply equally to all arms of the trials	Placebo	NR	Response or remission to treatment for dichotomous outcomes, and the Hamilton Depression Rating Scale (HAM-D) or the Montgomery Asberg Rating Scale (MADRS) for continuous outcomes.
Baune, 2018 ¹⁰⁰	Adult patients age ≥18 years with major depressive disorder	Pharmacological interventions: SSRIs (citalopram, escitalopram, fluoxetine, fluvoxamine, paroxetine, sertraline), SNRIs (desvenlafaxine, duloxetine, venlafaxine, milnacipran, levomilnacipran), TCAs (desipramine, imipramine, clomipramine, nortriptyline, tianeptine, dothiepin, opipramol, trimipramine, lofepramine, dibenzepin, amitriptyline, protriptyline, doxepin, melitracen, butriptyline, dimetacrine, quinupramine), TeCA	Any of the included interventions; Placebo/best supportive care	NR	Studies evaluating the effect of listed interventions on cognition in MDD patients were included. Studies that assess the impact of cognitive dysfunction on patient's daily functioning, work productivity, and

Author, Year	Population Criteria	Intervention Criteria	Control Criteria	Setting Criteria	Outcome Notes
		(mirtazapine, maprotiline, mianserin, amoxapine), MAOI (moclobemide, isocarboxazid, tranylcypromine, phenelzine, toloxatone); Nonpharmacological interventions: Cognitive therapy/remediation therapy, Exercise therapy; Other antidepressants: bupropion, reboxetine, viloxazine, trazodone, vortioxetine, etoperidone, nefazodone, bifemelane, agomelatine, vilazodone; Alternative therapy: Diet therapy, Sadenosylmethionine, vitamins, omega 3 fatty acid, tryptophan, 5-hydroxytryptophan, hypericum			quality of life were also of interest in the review
Cipriani, 2018 ¹⁰¹	Adults (age ≥18 years) with a primary diagnosis of MDD according to standard diagnostic criteria (Feighner criteria, Research Diagnostic Criteria, DSM-III, DSM-III-R, DSM-IV, DSM-5, and ICD-10)	RCTs comparing antidepressants with placebo or another active antidepressant as oral monotherapy for the acute treatment of adults with primary diagnosis of MDD. Additionally, included all secondgeneration antidepressants approved by the regulatory agencies in the US, Europe, or Japan: agomelatine, bupropion, citalopram, desvenlafaxine, duloxetine, escitalopram, fluoxetine, fluvoxamine, levomilnacipran, milnacipran, mirtazapine, paroxetine, reboxetine, sertraline, venlafaxine, vilazodone, and vortioxetine; two tricyclics (amitriptyline and clomipramine); trazodone and nefazodone.	Placebo or another active antidepressant as oral monotherapy	NR	Efficacy (response rate measured by the total number of patients who had a reduction of ≥50% of the total score on a standardized observer-rating scale for depression) and acceptability (treatment discontinuation measured by the proportion of patients who withdrew for any reason). When depressive symptoms had been

Author, Year	Population Criteria	Intervention Criteria	Control Criteria	Setting Criteria	Outcome Notes
		Additionally, included trials that allowed rescue medications so long as they were equally provided among the randomized groups			measured with more than one standardized rating scale, we used a predefined hierarchy, based on psychometric properties and consistency of use. 8-week outcomes were selected if available, or the closest to 8 weeks (within 4-12 weeks).
Cuijpers, 2015 ¹⁰²	Adults with depressive disorder	Combined treatment consisting of a psychological and a pharmacological intervention	A pill placebo only; pharmacotherapy only; psychotherapy only; or a psychotherapy plus pill placebo (only included placebo comparison)	NR	Effect sizes were standardized mean differences (Hedge's g) from only instruments that explicitly measured symptoms of depression (e.g., HAM-D, BDI). Thresholds were not reported.
Krause, 2019 ¹⁰³	Age ≥65 years	Any pharmacologic or non- pharmacologic intervention (included only for pharmacologic evidence; non- pharmacologic superseded by other reviews)	NR	Excluded studies from mainland China; studies before 1990	At least 50% reduction on the HAM-D, MADRS, BDI, or any other validated depression scale; or "much or very much improved" (score 1 or 2) on CGI improvement; number of

Author, Year	Population Criteria	Intervention Criteria	Control Criteria	Setting Criteria	Outcome Notes
					participants in
					remission;
					depressive
					symptoms at
					endpoint/mean
					reduction of
					depressive
					symptoms from
					baseline to endpoint;
					dropouts owing to
					any reason (all-
					cause
					discontinuation),
					dropouts owing to
					inefficacy of
					treatment, and
					dropouts due to
					adverse events.
					Further efficacy
					outcomes we
					analyzed were
					quality of life and
					social functioning
Lee, 2018 ¹⁰⁴	Adult subjects with	Interventions were pharmacological	Placebo or active	NR	Work functioning
	MDD as defined by	antidepressants as classified by the	comparator		and/or absence
	the DSM (any	Neuroscience-Based Nomenclature			assessed using a
	edition)				standardized metric
					and reported as a
					study outcome.
Lisinski, 2020 ¹⁰⁵	Patient-level data for	Duloxetine	Placebo	NR	Studies using the
	15 drug company-				HDRS-17 for
	sponsored, placebo-				assessment of
	controlled clinical				efficacy obtained
	trials regarding the				from the Clinical
	treatment of				Study Data Request

Author, Year	Population Criteria	Intervention Criteria	Control Criteria	Setting Criteria	Outcome Notes
	depression in adults with duloxetine				(CSDR) website.
Rabinowitz, 2016 ¹⁰⁶	NR	Patient- and trial-level data from 34 randomized placebo-controlled trials. Selected RCTs (1987-2007) of citalopram, duloxetine, escitalopram, quetiapine and sertraline from the NEWMEDS registry. This included all acute placebo-controlled trials of major depressive disorder in adult populations sponsored or owned by Pfizer (12 studies; active: n = 2,455, placebo: n = 888), Lilly (11 studies; active: n = 2,425, placebo: n = 1,134), AstraZeneca (4 studies; active: n = 1,021, placebo: n = 524) and Lundbeck (7 studies; active: n = 1,509, placebo n = 781) on these five compounds.	Placebo	NR	In three studies the Hamilton Rating Scale for Depression (HRSD) was estimated based on the Montgomery—Asberg Depression Rating Scale (MADRS) using equipercentile linking, which gives an equivalent score of one measure on the other measure. It was done using data from 16 studies that included both measures
Rojas-Garcia, 2015 ⁹⁰	Participants were socially disadvantaged patients with depressive disorders. The participants were judged to be socially disadvantaged when at least two thirds of them were characterized as having low income and/or low educational levels	Interventions were delivered via the healthcare system and target the patients (and not health professionals or health services organization)	Control groups had to receive usual care or enhanced usual care	Studies taking place in the primary, secondary, or tertiary care setting	Studies had to include at least one measure of depressive disorders, which had to be determined either according to the DSM/ICD-10 as ascertained by previously described screening instruments.

Author, Year	Population Criteria	Intervention Criteria	Control Criteria	Setting Criteria	Outcome Notes
	and/or unemployed.				
	Depressive disorders				
	had to be				
	determined either				
	according to 1) DSM				
	and/or ICD-10				
	criteria for major or				
	minor depression, or				
	as ascertained by				
	screening				
	instruments for				
	depressive disorders				
	for which there is				
	available empirical				
	evidence supporting				
	their psychometric				
	properties in terms of				
	reliability, validity				
	and/or				
	responsiveness				
	(e.g., BDI or HDRS).				
Viswanathan, 2021 107	For tx: Studies in	All US FDA-approved drugs for	Placebo or no tx, or	NR	NR
	women who are	mental health disorders and off-label	other		
	pregnant or	drugs used for mental health	pharmacologic		
	postpartum with new	disorders were eligible	interventions		
	or preexisting				
	diagnosis of anxiety,				
	depression, bipolar				
	disorder, or				
	schizophrenia. For tx				
	harms:				
	Reproductive-aged				
	women (15-44 years				
	old during				
	preconception [≤12				

Author, Year	Population Criteria	Intervention Criteria	Control Criteria	Setting Criteria	Outcome Notes
	weeks before				
	pregnancy],				
	pregnancy, and				
	postpartum [through				
	1 year]) with any				
	mental health				
	disorder (new or				
	preexisting)				

Abbreviations: BDI = Beck Depression Inventory; CGI = Clinical Global Impressions scale; DSM = Diagnostic and Statiscal Manual; HAM-D = Hamilton Depression Rating Scale; ICD = International Classification of Disease; MAOI = monoamine oxidase inhibitor; MDD = major depressive disorder; NEWMEDS = Novel methods leading to new medications in depression and schizophrenia; NR = not reported; RCT = randomized controlled trial; SNRI = serotonin and norepinephrine reuptake inhibitor; SSRI = selective serotonin reuptake inhibitor; TCA or TeCA = tricyclic antidepressant; US = United States of America.

Appendix E Table 22. Results for Depression Symptoms Severity From ESRs for Pharmacologic Treatment of Depression Compared to Placebo (KQ4)

Author, Year	Intervention	Population	Control	FUP, wks	k	N analyzed	Effect	ES (95% CI)	<i>f</i> ² (%)
Cipriani,	Agomelatine	All participants	Placebo	8	~23	NR	SMD	-0.26 (-0.33 to -0.19)	NR
2018 ¹⁰¹	Amitriptyline	All participants	Placebo	8	~96	NR	SMD	-0.48 (-0.55 to -0.41)	NR
	Bupropion	All participants	Placebo	8	~33	NR	SMD	-0.25 (-0.33 to -0.16)	NR
	Citalopram	All participants	Placebo	8	~38	NR	SMD	-0.24 (-0.31 to -0.17)	NR
	Clomipramine	All participants	Placebo	8	~20	NR	SMD	-0.33 (-0.45 to -0.21)	NR
Rojas-Garcia, 2015 ⁹⁰	Combined (Psych+Pharm)	Low SES	UC or EUC	Long-term	3	NR	SMD	-0.47 (-0.97 to 0.03)	85.0
	Combined	Low SES	UC or	Short-	3	NR	SMD	-0.68 (-0.97 to -0.40)	55.0
<u> </u>	(Psych+Pharm)		EUC	term	_		21.15		1
Cipriani,	Desvenlafaxine	All participants	Placebo	8	~9	NR	SMD	-0.25 (-0.35 to -0.15)	NR
2018 ¹⁰¹	Duloxetine	All participants	Placebo	8	~30	NR	SMD	-0.37 (-0.44 to -0.31)	NR
	Escitalopram	All participants	Placebo	8	~42	NR	SMD	-0.29 (-0.35 to -0.24)	NR
	Fluoxetine	All participants	Placebo	8	~117	NR	SMD	-0.23 (-0.28 to -0.19)	NR
	Fluvoxamine	All participants	Placebo	8	~32	NR	SMD	-0.32 (-0.43 to -0.22)	NR
	Levomilnacipran	All participants	Placebo	8	~6	NR	SMD	-0.27 (-0.40 to -0.13)	NR
	Milnacipran	All participants	Placebo	8	~10	NR	SMD	-0.30 (-0.44 to -0.16)	NR
	Mirtazapine	All participants	Placebo	8	~34	NR	SMD	-0.37 (-0.45 to -0.28)	NR
	Nefazodone	All participants	Placebo	8	~21	NR	SMD	-0.28 (-0.40 to -0.15)	NR
Rojas-Garcia,	Paroxetine	Low SES	Placebo	26	1	63	SMD	-0.39 (-0.74 to -0.04)	NA
2015 ⁹⁰	Paroxetine	Low SES	Placebo	13	1	63	SMD	-0.50 (-0.85 to -0.15)	NA
Cipriani,	Paroxetine	All participants	Placebo	8	~114	NR	SMD	-0.32 (-0.37 to -0.28)	NR
2018 ¹⁰¹	Reboxetine	All participants	Placebo	8	~17	NR	SMD	-0.17 (-0.26 to -0.08)	NR
	Sertraline	All participants	Placebo	8	~54	NR	SMD	-0.27 (-0.34 to -0.21)	NR
Arroll, 2016 ⁹⁹	SSRI	Primary care- based recruitment	Placebo	NR	NR	NR	SMD	-0.27 (-0.38 to -0.16)	NR
Cipriani, 2018 ¹⁰¹	Trazadone	All participants	Placebo	8	~26	NR	SMD	-0.29 (-0.40 to -0.17)	NR
Arroll, 2016 ⁹⁹	Tricyclic	Primary care- based recruitment	Placebo	NR	NR	NR	SMD	-0.26 (-0.50 to -0.02)	NR
Cipriani,	Venlafaxine	All participants	Placebo	8	~68	NR	SMD	-0.33 (-0.39 to -0.28)	NR
2018 ¹⁰¹	Vilazodone	All participants	Placebo	8	~9	NR	SMD	-0.27 (-0.38 to -0.15)	NR
	Vortioxetine	All participants	Placebo	8	~15	NR	SMD	-0.28 (-0.36 to -0.20)	NR

Abbreviations: CI = confidence interval; ES = effect size; EUC = enhanced usual care; FUP = followup; NR = not reported; SES = socioeconomic status; SMD = standardized mean difference; SSRI = selective serotonin reuptake inhibitor; UC = usual care.

Appendix E Table 23. Results for Depression Remission From ESRs for Pharmacologic Treatment of Depression Compared to Placebo (KQ4)

Author, Year	Intervention	Population	Control	FUP, wks	k	N analyzed	Effect	ES (95% CI)	<i>l</i> ² (%)
Cipriani, 2018 ¹⁰¹	Agomelatine	All participants	Placebo	8	~23	NR	OR	1.43 (1.24 to 1.65)	NR
	Amitriptyline	All participants	Placebo	8	~96	NR	OR	1.98 (1.73 to 2.25)	NR
	Bupropion	All participants	Placebo	8	~33	NR	OR	1.66 (1.40 to 1.97)	NR
	Citalopram	All participants	Placebo	8	~38	NR	OR	1.37 (1.16 to 1.57)	NR
	Clomipramine	All participants	Placebo	8	~20	NR	OR	1.68 (1.34 to 2.10)	NR
	Desvenlafaxine	All participants	Placebo	8	~9	NR	OR	1.40 (1.16 to 1.70)	NR
	Duloxetine	All participants	Placebo	8	~30	NR	OR	1.78 (1.59 to 1.99)	NR
	Escitalopram	All participants	Placebo	8	~42	NR	OR	1.64 (1.47 to 1.83)	NR
	Fluoxetine	All participants	Placebo	8	~117	NR	OR	1.46 (1.34 to 1.60)	NR
	Fluvoxamine	All participants	Placebo	8	~32	NR	OR	1.66 (1.35 to 2.05)	NR
	Levomilnacipran	All participants	Placebo	8	~6	NR	OR	1.33 (1.03 to 1.73)	NR
	Milnacipran	All participants	Placebo	8	~10	NR	OR	1.53 (1.14 to 2.07)	NR
	Mirtazapine	All participants	Placebo	8	~34	NR	OR	1.66 (1.41 to 1.95)	NR
	Nefazodone	All participants	Placebo	8	~21	NR	OR	1.75 (1.33 to 2.31)	NR
	Paroxetine	All participants	Placebo	8	~114	NR	OR	1.67 (1.53 to 1.82)	NR
	Reboxetine	All participants	Placebo	8	~17	NR	OR	1.23 (1.03 to 1.46)	NR
Viswanathan, 2021 ¹⁰⁷	Sertraline	Perinatal	Placebo	8	1	36	RR	2.52 (0.94 to 6.70)	NR

Appendix E Table 23. Results for Depression Remission From ESRs for Pharmacologic Treatment of Depression Compared to Placebo (KQ4)

Author, Year	Intervention	Population	Control	FUP, wks	k	N analyzed	Effect	ES (95% CI)	<i>f</i> ² (%)
Cipriani, 2018 ¹⁰¹	Sertraline	All participants	Placebo	8	~54	NR	OR	1.52 (1.34 to	NR
								1.73)	
Arroll, 2016 ⁹⁹	SSRI	Primary care-based	Placebo	8	7	1652	RR	1.33 (1.20 to	2
		recruitment						1.48)	
Cipriani, 2018 ¹⁰¹	Trazadone	All participants	Placebo	8	~26	NR	OR	1.37 (1.10 to	NR
								1.70)	
Arroll, 2016 ⁹⁹	Tricyclic	Primary care-based	Placebo	8	6	709	RR	1.23 (1.01 to	47
		recruitment						1.48)	
Cipriani, 2018 ¹⁰¹	Venlafaxine	All participants	Placebo	8	~68	NR	OR	1.70 (1.54 to	NR
								1.89)	
	Vilazodone	All participants	Placebo	8	~9	NR	OR	1.47 (1.18 to	NR
								1.84)	
	Vortioxetine	All participants	Placebo	8	~15	NR	OR	1.49 (1.29 to	NR
								1.72)	

Abbreviations: CI = confidence interval; ES = effect size; FUP = followup; NR = not reported; OR = odds ratio; SSRI = selective serotonin reuptake inhibitor.

Appendix E Table 24. Results for Response to Depression Treatment From ESRs for Pharmacologic Treatment of Depression Compared to Placebo (KQ4)

Author, Year	Intervention	Population	Control	FUP, wks	k	N analyzed	Effect	ES (95% CI)	P (%)
Cipriani,	Agomelatine	All participants	Placebo	NR	~23	8	OR	1.65 (1.44 to 1.88)	NR
2018 ¹⁰¹	Amitriptyline	All participants	Placebo	NR	~96	8	OR	2.13 (1.89 to 2.41)	NR
	Bupropion	All participants	Placebo	NR	~33	8	OR	1.58 (1.35 to 1.86)	NR
	Citalopram	All participants	Placebo	NR	~38	8	OR	1.52 (1.33 to 1.74)	NR
	Clomipramine	All participants	Placebo	NR	~20	8	OR	1.49 (1.21 to 1.85)	NR
	Desvenlafaxine	All participants	Placebo	NR	~9	8	OR	1.49 (1.24 to 1.79)	NR
	Duloxetine	All participants	Placebo	NR	~30	8	OR	1.85 (1.66 to 2.07)	NR
	Escitalopram	All participants	Placebo	NR	~42	8	OR	1.68 (1.50 to 1.87)	NR
	Fluoxetine	All participants	Placebo	NR	~117	8	OR	1.52 (1.40 to 1.66)	NR
	Fluvoxamine	All participants	Placebo	NR	~32	8	OR	1.69 (1.41 to 2.02)	NR
	Levomilnacipran	All participants	Placebo	NR	~6	8	OR	1.59 (1.24 to 2.05)	NR
	Milnacipran	All participants	Placebo	NR	~10	8	OR	1.74 (1.37 to 2.23)	NR
	Mirtazapine	All participants	Placebo	NR	~34	8	OR	1.89 (1.64 to 2.20)	NR
	Nefazodone	All participants	Placebo	NR	~21	8	OR	1.67 (1.32 to 2.12)	NR
	Paroxetine	All participants	Placebo	NR	~114	8	OR	1.75 (1.61 to 1.90)	NR
	Reboxetine	All participants	Placebo	NR	~17	8	OR	1.37 (1.16 to 1.63)	NR
	Sertraline	All participants	Placebo	NR	~54	8	OR	1.67 (1.49 to 1.87)	NR
	Trazadone	All participants	Placebo	NR	~26	8	OR	1.51 (1.25 to 1.83)	NR
	Venlafaxine	All participants	Placebo	NR	~68	8	OR	1.78 (1.61 to 1.96)	NR
	Vilazodone	All participants	Placebo	NR	~9	8	OR	1.60 (1.28 to 2.00)	NR
	Vortioxetine	All participants	Placebo	NR	~15	8	OR	1.66 (1.45 to 1.92)	NR

Abbreviations: CI = confidence interval; ES = effect size; FUP = followup; NR = not reported; OR = odds ratio.

Appendix E Table 25. Results for Other Outcomes From ESRs for Pharmacologic Treatment of Depression Compared to Placebo (KQ4)

Author, Year	Intervention	Outcome	Population	Control	FUP, wks	k	N analyzed (IG events, CG events)	Effect	ES (95% CI)	<i>p</i> (%)	KQs	Broad Condition
Krause, 2019 ¹⁰³	Bupropion	QoL	Older adults	Placebo	10	1	420	SMD	0.17 (-0.03 to 0.36)	NR	KQ4, KQ5	MDD
	Bupropion	Social Fx	Older adults	Placebo	10	1	420	SMD	0.26 (0.06 to 0.45)	NR	KQ4, KQ5	MDD
	Citalopram	QoL	Older adults	Placebo	8	1	175	SMD	-0.06 (-0.37 to 0.25)	NR	KQ4, KQ5	MDD
Baune, 2018 ¹⁰⁰	Citalopram	Digit Symbol Substitution Task	All participants	Placebo	Post- tx	1	NR	SMD	-0.04 (-0.33 to 0.26)	NR	KQ4	MDD
Krause, 2019 ¹⁰³	Duloxetine	QoL	Older adults	Placebo	8	2	NR	SMD	0.14 (-0.04 to 0.33)	NR	KQ4, KQ5	MDD
Baune, 2018 ¹⁰⁰	Duloxetine	Digit Symbol Substitution Task	All participants	Placebo	Post- tx	4	NR	SMD	0.13 (-0.03 to 0.28)	NR	KQ4	MDD
	Escitalopram	Digit Symbol Substitution Task	All participants	Placebo	Post- tx	1	NR	SMD	-0.25 (-0.57 to 0.06)	NR	KQ4	MDD
	Nortriptyline	Digit Symbol Substitution Task	All participants	Placebo	Post- tx	1	NR	SMD	0.01 (-0.56 to 0.58)	NR	KQ4	MDD
	Sertraline	Digit Symbol Substitution Task	All participants	Placebo	Post- tx	1	NR	SMD	-0.17 (-0.57 to 0.22)	NR	KQ4	MDD
	Vortioxetine	Digit Symbol Substitution Task	All participants	Placebo	Post- tx	3	NR	SMD	0.34 (0.18 to 0.49)	NR	KQ4	MDD

Abbreviations: CI = confidence interval; ES = effect size; FUP = followup; Fx = functioning; KQ = key question; MDD = major depressive disorder; NR = not reported; QoL = quality of life; SMD = standardized mean difference; tx = treatment.

Author, Year	Outcome Category	Effect mod category	Population	Interv	Control	k	N analyzed	Pooled Risk	Est (95% CI)	I2 (%)	Effect modification results
Naslund, 2018 ¹⁰⁸	Other suicide-related	Age	All participants	SSRI	Placebo	NR	NR	NR	NR	NR	Among adults age ≥25 years, the reduction in mean rating of suicidality was larger and the risk for aggravation of suicidality lower in patients receiving SSRI from week 1 and onwards, relatively to placebo, as assessed by item 3 of the HAM-D. In young adults (ages 18-24 years), those given an SSRI were at higher risk for worsening of suicidal ideation (in the unadjusted analysis) or

Author, Year	Outcome Category	Effect mod category	Population	Interv	Control	k	N analyzed	Pooled Risk	Est (95% CI)	I2 (%)	Effect modification results
											emergent suicidality during the late (weeks 3- 6) but not the early phase (weeks 1-2) of treatment.
Jakobsen, 2017 ¹⁰⁹	Adverse events	Age	All participants	SSRI	Placebo	44	NR	OR	1.39 (1.12 to 1.72)	0.0	Non-elderly: 1.29 (1.01 to 1.65); elderly: 1.75 (1.14 to 2.69)
Rabinowitz, 2016 ¹⁰⁶	Depression symptoms	BL depression severity	High BL Depr severity (IPD MA)	AD	Placebo	34	2,760	MD	-2.41 (-3.17 to -1.64)	NR	NR
	Depression symptoms	BL depression severity	Low BL Depr severity (IPD MA)	AD	Placebo	34	4,374	MD	-2.04 (-2.50 to -1.58)	NR	NR
	Depression symptoms	BL depression severity	Medium BL Depr severity (IPD MA)	AD	Placebo	34	3,447	MD	-1.82 (-2.40 to -1.24)	NR	NR
Bighelli, 2018 ¹¹	Depression symptoms	Drug class	All participants (Endpoint)	AD	Placebo	12	1,794	SMD	-0.41 (-0.57 to -0.25)	43	TCA: -0.54, SSRI: -0.27; both stat sig
	Depression symptoms	Drug class	All participants (Mean change)	AD	Placebo	7	1,052	SMD	-0.40 (-0.55 to -0.24)	28	TCA: -0.58, SSRI: -0.36; both stat sig
	Anxiety symptoms	Drug class	All participants	AD	Placebo	12	2,477	SMD	-0.33 (-0.47 to -0.20)	57	Range of SMDs for

Author, Year	Outcome Category	Effect mod category	Population	Interv	Control	k	N analyzed	Pooled Risk	Est (95% CI)	l2 (%)	Effect modification results
			(Mean change)								TCA, SSRI, SNRI: -0.62 to -0.26; SSRI & SNRI stat sig
Bighelli, 2018 ¹¹ continued	Anxiety symptoms	Drug class	All participants (Endpoint)	AD	Placebo	17	3,168	SMD	-0.46 (-0.63 to -0.29)	71	TCA: -0.35, SSRI: -0.42 (both p<.05)
	Anxiety symptoms	Drug class	All participants (Mean change)	AD	Placebo	10	2,010	SMD	-0.53 (-0.72 to -0.33)	73	Range of SMDs for TCA, SSRI, SNRI: -2.09 to -0.41; all stat sig
	Anxiety symptoms	Drug class	All participants (Endpoint)	AD	Placebo	15	3,699	SMD	-0.44 (-0.58 to -0.30)	68	Range of SMDs for TCA, SSRI, SNRI: -0.50 to -0.28; all stat sig
	Anxiety symptoms	Drug class	All participants (Endpoint)	AD	Placebo	16	1,671	SMD	-0.43 (-0.66 to -0.20)	78	TCA: -0.83, SSRI: -0.17 (both p<.05)
	Anxiety symptoms	Drug class	All participants (Mean change)	AD	Placebo	8	2,579	SMD	-0.43 (-0.72 to -0.14)	91	Range of SMDs for TCA, SSRI, SNRI: -0.87 to -0.08; SSRI & SNRI stat sig
Bighelli, 2018 ¹¹ continued	Anxiety symptoms	Drug class	All participants (Mean change)	AD	Placebo	7	1,792	SMD	-0.68 (-1.19 to -0.17)	96	Range of SMDs for TCA, SSRI, SNRI: -1.22

Author, Year	Outcome Category	Effect mod category	Population	Interv	Control	k	N analyzed	Pooled Risk	Est (95% CI)	I2 (%)	Effect modification results
											to -0.33; TCA & SNRI stat sig
	Anxiety symptoms	Drug class	All participants (Endpoint)	AD	Placebo	13	2,987	SMD	-0.69 (-0.99 to -0.39)	91	TCA: -0.59 (NS), SSRI: -0.50 (p<.05)
	Anxiety response	Drug class	All participants	AD	Placebo	31	6,500	RR	0.72 (0.66 to 0.79)	67	Range of effects for TCA, SSRI, SNRI: 0.61 to 0.75; all stat sig
	Anxiety remission	Drug class	All participants	AD	Placebo	24	6,164	RR	0.83 (0.78 to 0.88)	40	Range of effects for TCA, SSRI, SNRI: 0.82 to 0.84; all stat sig
Hengartner, 2021 ¹¹⁰	Adverse events	Drug class	All participants (Observational studies)	2nd gen	No AD	21	NR	RR	1.87 (1.55 to 2.25)	89.3	SSRI, SNA, Any Unsp: Q=9.39
	Adverse events	Drug class	All participants (Observational studies)	SNA	No AD	21	NR	RR	1.28 (0.90 to 1.80)	96.2	SSRI, SNA, Any Unsp: Q=9.39
Bighelli, 2018 ¹¹	Quality of life	Drug class	All participants	AD	Placebo	6	1,675	SMD	-0.13 (-0.29 to 0.03)	59	SSRI: -0.28 (p
	Functioning	Drug class	All participants (Endpoint)	AD	Placebo	9	1,872	SMD	-0.29 (-0.40 to -0.18)	11	Range of SMDs for TCA, SSRI, SNRI: -0.43

Author, Year	Outcome Category	Effect mod category	Population	Interv	Control	k	N analyzed	Pooled Risk	Est (95% CI)	I2 (%)	Effect modification results
											to -0.15; TCA & SSRI stat sig
	Functioning	Drug class	All participants (Mean change)	AD	Placebo	7	1429	SMD	-0.29 (-0.42 to -0.16)	27	Range of SMDs for TCA, SSRI, SNRI: -0.40 to -0.10; TCA & SSRI stat sig
	Adverse events	Drug class	All participants	AD	Placebo	16	4246	RR	1.11 (1.07 to 1.15)	0.0	Range of effects for TCA, SSRI, SNRI: 1.09 to 1.22; all stat sig
Bighelli, 2018 ¹¹ continued	Adverse events	Drug class	All participants	AD	Placebo	33	7,688	RR	1.49 (1.25 to 1.78)	0.0	Range of effects for TCA, SSRI, SNRI: 1.45 to 1.97; all stat sig
	Adverse events	Drug class	All participants	AD	Placebo	40	7,850	RR	0.88 (0.81 to 0.97)	30	Range of effects for TCA, SSRI, SNRI: 0.74 to 0.99; only TCA stat sig
Jacobsen, 2019 ¹¹¹	Adverse events	Gender	All participants	Citalo- pram	Placebo	1	NR	OR	1.32 (0.89 to 1.94)	NA	Men: 1.48 (0.80 to 2.73); Women: 1.18 (0.71 to 1.96)
	Adverse events	Gender	All participants	Desve- nlafax-	Placebo	3	NR	OR	1.02 (0.84 to 1.25)	NR	Sexual dysfunction

Author, Year	Outcome Category	Effect mod category	Population	Interv	Control	k	N analyzed	Pooled Risk	Est (95% CI)	I2 (%)	Effect modification results
				ine							greater in women. Men: 1.16 (0.50 to 2.69); Women: 1.98 (1.10 to 3.54)
Williams, 2017 ¹³	Anxiety response	Inclusion of MDD	All participants (Trials include MDD)	SSRI	Placebo	20	2,654	RR	1.77 (1.44 to 2.18)	70	No difference in ES between studies that did and did not include people with MDD
	Anxiety response	Industry funding	All participants (Excl Industry funded)	SSRI	Placebo	16	1,780	RR	1.99 (1.43 to 2.77)	77	No difference in ES between industry funded and non-industry funded
Cuijpers, 2015 ¹⁰²	Depression symptoms	Publication bias	All participants	Psych + Pharm	Pill placebo	6	NR	Hedges' g	-0.46 (-0.70 to -0.21)	17	Estimated effect adjusted for possible publication bias via Duvall and Tweedie's procedure: g=-0.31, 95% CI -0.60 to -0.01
Lisinski,	Depression	See	All	Dulox	Placebo	NR	NR	NR	NR	NR	Greater

Author, Year	Outcome Category	Effect mod category	Population	Interv	Control	k	N analyzed	Pooled Risk	Est (95% CI)	I2 (%)	Effect modification results
2020 ¹⁰⁵	symptoms	narrative	participants	etine							difference between duloxetine and placebo for suicidality items among adults age 25 and older vs. those age 18- 24; between- group differences were only statistically significant in adults age 25 and older. Greater symptom reduction with duloxetine
Krause, 2019 ¹⁰³	Depression symptoms	See narrative	Older adults	Dulox- etine	Placebo	1	NR	SMD	-0.39 (-0.64 to -0.14)	NR	Subgroup and meta- regression analyses showed no statistically significant impact on the response rates for the moderators mean age, study

Author, Year	Outcome Category	Effect mod category	Population	Interv	Control	k	N analyzed	Pooled Risk	Est (95% CI)	I2 (%)	Effect modification results
Krause, 2019 ¹⁰³	Depression remission	See narrative	Older adults	Dulox- etine	Placebo	1	NR	RR	1.57 (0.95 to 2.59)	NR	duration, sponsorship or publication year. Neither had the sensitivity analyses excluding studies with high risk in the various risk of bias domains. Subgroup and meta- regression analyses showed no statistically significant impact on the response rates for the moderators mean age, study duration, sponsorship or publication year. Neither had the sensitivity analyses excluding

Author, Year	Outcome Category	Effect mod category	Population	Interv	Control	k	N analyzed	Pooled Risk	Est (95% CI)	l2 (%)	Effect modification results
											studies with high risk in the various risk of bias domains.
Cipriani, 2018 ¹⁰¹	Depression response	See narrative	All participants	AD	Placebo	NR	NR	NR	NR	NR	Smaller studies and older studies presented larger effects of the active interventionsvs. placebo, in particular for amitriptyline, buproprion, fluoxetine, and reboxetine. Studies with patients with more severe depression showed larger effectiveness than studies with low/moderate depression, with fluvoxamine showing this relationship most strongly, although there

Author, Year	Outcome Category	Effect mod category	Population	Interv	Control	k	N analyzed	Pooled Risk	Est (95% CI)	l2 (%)	Effect modification results
											is a risk of ecological bias for all agents, leading to inconclusive results. No association with industry sponsorship or with publication status (published vs. unpublished) was detected, however there appeared to be limited ability to detect impact of these characteristics.
Jacobsen, 2019 ¹¹¹	Adverse events	Sex	All participants	Vilazo done	Placebo	3	NR	OR	1.11 (0.91 to 1.35)	NR	Sexual dysfunction greater in men. Men: 1.42 (1.04 to 1.93); Women: 0.92 (0.71 to 1.19)

Abbreviations: AD = antidepressant; BL = baseline; CI = confidence interval; ES = effect size; IPD MA = individual patient data meta-analysis; MD = mean difference; MDD = major depressive disorder; NR = not reported; OR = odds ratio; RR = relative risk; TCA = tricyclic antidepressant; SMD = standardized mean difference; SNRI = serotonin and norepinephrine reuptake inhibitor; SSRI = selective serotonin reuptake inhibitor.

Author, Year	Intervention	Population	Outcome	Findings
Cipriani, 2018 ¹⁰¹	Antidepressants	All participants	Depression response	Smaller studies and older studies presented larger effects of the active interventions vs. placebo, in particular for amitriptyline, bupropion, fluoxetine, and reboxetine. Studies with patients with more severe depression showed larger effectiveness than studies with low/moderate depression, with fluvoxamine showing this relationship most strongly, although there is a risk of ecological bias for all agents, leading to inconclusive results. No association with industry sponsorship or with publication status (published vs. unpublished) was detected, however there appeared to be limited ability to detect impact of these characteristics.
Lee, 2018 ¹⁰⁴	Antidepressants	All participants	Occupational fx	Thirteen placebo-controlled and four active comparator clinical trials reported on the efficacy of agomelatine, bupropion, desvenlafaxine, duloxetine, fluoxetine, levomilnacipran, paroxetine, sertraline, venlafaxine, or vortioxetine on subjective measures of workplace impairment. Overall, antidepressant treatment improved standardized measures of workplace functioning (e.g., Sheehan Disability Scale-work item). One placebo-controlled trial of agomelatine reported reduced number of days work lost in past week (p<.001).
Lisinski, 2020 ¹⁰⁵	Duloxetine	All participants	Depression symptoms	Greater difference between duloxetine and placebo for suicidality items among adults age 25 and older vs. those ages 18-24; between-group differences were only statistically significant in adults age 25 and older. Greater symptom reduction with duloxetine than placebo was present in patients with and without early side effects, although effect size was larger among those reporting early side effects (p=.02). No association between baseline severity and change in the overall HAM-D or when combining 6 items representing core depression symptoms; however, there was a larger group difference when combining the remaining (non-core) items (p=.02).
	Duloxetine	All participants	Depression symptoms	14 of 17 HAM-D items showed greater improvement with duloxetine vs placebo at week 8.

Abbreviations: ESRs = existing systematic reviews; fx = functioning; HAM-D = Hamilton Rating Scale for Depression.

Author, Year	Population Criteria	Intervention Criteria	Control Criteria	Setting Criteria	Outcome Notes
Cuijpers, 2018b ¹¹²	Depression could be established with a diagnostic interview or with a score above a cutoff on a self-report measure	Psychological treatment of depression, defined as having a primary focus on language-based communication between a patient and a therapist, or as bibliotherapy supported by a therapist.	Control group (waiting list, care-as-usual, placebo, other inactive treatment)	Outpatient settings	Clinically significant deterioration: We allowed any definition, as long as it indicated the proportion of patients in therapy and control groups who scored higher on depression symptom severity after treatment than they did at baseline, and as long as the authors described this as an indication for clinically significant deterioration.
Ebert, 2016 ¹¹³	Adults (age ≥18 years) with depression (established by diagnostic interview or elevated levels of depressive symptoms on self-report measures).	Internet-based guided self-help treatment	Control or comparison group (waiting list, care-as-usual, other)	NR	Deterioration rate: All studies used either the Centre for Epidemiological Studies – Depression Scale (CES-D) or the Beck Depression Inventory (BDI) as outcome measures. Where multiple depression measures were present, the BDI was coded as the primary outcome measure given that it was the most frequently used outcome measure across studies. For both measures we calculated deterioration and response rates according to the widely used reliable change index (RCI). Participants whose scores from pre-treatment to post-treatment had RCIs below the cut point of -1.96 were considered to have experienced deteriorations.

Author, Year	Population Criteria	Intervention Criteria	Control Criteria	Setting Criteria	Outcome Notes
Jonsson, 2016 ⁹⁸	Age 65 years or older and either be formally diagnosed with a depressive disorder in accordance with the definitions by American Psychiatric Association and the World Health Organization, or have significant depressive symptoms as measured with a validated scale.	Any psychological treatment, defined as an intervention based on an explicit psychological theory.	Any comparator (e.g., any alternative treatment, waitlist, or placebo)	Any setting	Any adverse events (any validated measure of was acceptable)
Karyotaki, 2018b ¹¹⁴	Adults (age ≥18 years) with symptoms of depression based either on a diagnostic interview or validated self-report scales.	Self-guided iCBT	Control condition (waiting list, treatment as usual, attention placebo or other non- active controls)	NR	Deterioration rate: The included studies used either the Beck Depression Inventory (BDI or BDI-II), the Centre for Epidemiological Studies Depression Scale (CES-D), or the Patient Health Questionnaire (PHQ-9) as outcome measures of depression severity. We classified "clinically significant deterioration" according to each participant's reliable change index (RCI). Participants showing a clinically significant change with an increase in their score (clinically significant negative change of more than -1.96) were classified as clinically significantly deteriorated.

Abbreviations: iCBT = internet cognitive behavioral therapy; NR = not reported.

Author, Year	Population Criteria	Intervention Criteria	Control Criteria	Setting Criteria	Outcome Notes
Braun, 2016 ¹¹⁵	Studies on patients with depressive disorders (diagnosed with a commonly applied diagnostic system)	Studies on patients randomized to receive antidepressants for at least 3 months' duration	Placebo	NR	Although in these studies the main outcomes were psychopathological variables, we restricted our selection process to studies reporting on suicides (primary outcome) and suicide attempts (secondary outcome) during treatment.
Chan, 2019 ¹¹⁶	Users of antidepressants	Antidepressants	NR	NR	Diagnosis of MCI or dementia using validated diagnostic criteria (e.g., ICD-10 or DSM-IV-TR)
Cipriani, 2018 ¹⁰¹	Adults (age ≥18 years) with a primary diagnosis of MDD according to standard diagnostic criteria (Feighner criteria, Research Diagnostic Criteria, DSM-III, DSM-III-R, DSM-IV, DSM-5, and ICD-10)	RCTs comparing antidepressants with placebo or another active antidepressant as oral monotherapy for the acute treatment of adults with primary diagnosis of MDD. Additionally, included all second-generation antidepressants approved by the regulatory agencies in the US, Europe, or Japan: agomelatine, bupropion, citalopram, desvenlafaxine, duloxetine,	Placebo or another active antidepressant as oral monotherapy	NR	Efficacy (response rate measured by the total number of patients who had a reduction of ≥50% of the total score on a standardized observer-rating scale for depression) and acceptability (treatment discontinuation measured by the proportion of patients who withdrew for any reason). When depressive symptoms had been measured with more than one standardized rating

Author, Year	Population Criteria	Intervention Criteria	Control Criteria	Setting Criteria	Outcome Notes
		escitalopram, fluoxetine, fluvoxamine, levomilnacipran, milnacipran, mirtazapine, paroxetine, reboxetine, sertraline, venlafaxine, vilazodone, and vortioxetine; two tricyclics (amitriptyline and clomipramine); trazodone and nefazodone. Additionally, included trials that allowed rescue medications so long as they were equally provided among the randomized groups			scale, we used a predefined hierarchy, based on psychometric properties and consistency of use. 8-week outcomes were selected if available, or the closest to 8 weeks (within 4-12 weeks).
Gibbons, 2012 ¹¹⁷	NR	Fluoxetine or venlafaxine	Placebo	NR	HAM-D item 3 (score of 2 or greater), and item 13 of the CDRS-R (score of 2 or greater); AERs of suicide attempts and suicide from studies
Gumusoglu, 2022 ¹¹⁸	Observational studies of preeclampsia risk or gestational hypertension given SSRI use in pregnancy.	Exposure group was women who were exposed to SSRIs (all types) during pregnancy	Those who were unexposed to SSRIs.	No language or location restrictions	Gestational hypertension or preeclampsia

Author, Year	Population Criteria	Intervention Criteria	Control Criteria	Setting Criteria	Outcome Notes
Hengartner, 2021 ¹¹⁰	Adults (age ≥18 years) with depression and any unspecified condition reporting suicide risk for patients exposed to SSRI or newgeneration serotonergicnoradrenergic ADs relative to unexposed patients. Also included studies reporting risk estimates for any unspecified antidepressant class when it was possible to infer from the data or external sources (e.g., prescription rates for different antidepressant classes in the underlying population) that at least 75% of all prescriptions in the study sample were SSRI or SNA.	Studies with patients exposed to SSRI or new-generation serotonergic-noradrenergic ADs relative to unexposed patients. Required exposed and unexposed groups to be broadly comparable in terms of clinical and socioeconomic characteristics	NR	NR	Primary outcomes were the risk of suicide and suicide attempt in people exposed to new- generation antidepressants relative to an unexposed group according to the statistically best- adjusted analysis reported in the primary study
Jacobsen, 2019 ¹¹¹	Patients at least age 18 years being treated for depression	Antidepressant approved by FDA for treatment of depression used within approved dosage range	placebo	NR	Validated sexual functioning questionnaire
Jakobsen, 2017 ¹⁰⁹	Participants had to be 18 years or older and have a primary diagnosis of major depressive disorder based on standardized criteria such as DSM III, DSM III-R, DSM IV, DSM V, or ICD 10	SSRI	Placebo, active placebo, or no intervention	NR	Serious adverse events (medical events that were life threatening, resulted in death, disability, significant loss of function, or caused hospital admission or prolonged hospitalization); suicides, suicide attempts, and suicide ideation

Author, Year	Population Criteria	Intervention Criteria	Control Criteria	Setting Criteria	Outcome Notes
Jensen, 2019 ¹¹⁹	NR	SSRI	Placebo or non- treatment	NR	Intracranial hemorrhage, hemorrhagic stroke, or intracerebral hemorrhage
Kaminski, 2020 ¹²⁰	Used the US FDA database (http://www.accessdata.fda.gov/) (FDA ACCESS DATA 2016): The Integrated Safety Summary data from approval packets for 14 investigational antidepressant programs (1991–2013, 40,857 patients, 10,890.5 exposure years) were used to calculate suicides and suicide attempts per 100,000 patient exposure years (standardized rates) for antidepressant and placebo treatment groups separately. For this analysis, we included programs for investigational antidepressants or new molecular formulations (such as extended-release formulations) of antidepressants indicated for the treatment of major depressive disorder (MDD) in adults (age >18 years).	Antidepressant	Placebo	NR	Death by suicide: the raw number of completed and confirmed deaths by suicide was reported for each program and treatment assignment. These deaths were judged by a medical examiner to be caused by suicide. Suicide attempts: we were able to record the number of suicide attempts for those ISS reports that tabulated suicidal attempts as a separate category of adverse events.
Khanassov, 2018 ¹²¹	Adults on an SSRI or SNRI, with or without a formal diagnosis of depression	SSRI or SNRI use (e.g., fluoxetine, citalopram, escitalopram, paroxetine, sertraline, fluvoxamine, venlafaxine, duloxetine (a full list is provided in Supplementary	None or some other form of anti-depressant treatment	NR	Fracture (any type of fracture at any anatomical sites either self-reported or identified in the hospital records)

Author, Year	Population Criteria	Intervention Criteria	Control Criteria	Setting Criteria	Outcome Notes
KoKoAung, 2015 ¹²²	Studies that included older people age 60 years and older, regardless of gender or ethnic background, with DSM-IV or equivalent diagnostic criteria for Major Depressive Disorder (MDD) without psychotic features. The review considered both community and hospitalized older patients with stable medical comorbidities.	material). Any SSRI medication including oral fluoxetine, sertraline, paroxetine, citalopram, escitalopram, and fluvoxamine with a clinically effective dose recommended by the manufacturer for older people for a minimum duration of four weeks.	Comparators included placebo or a different class of ADs including monoamine oxidase inhibitors or tricyclic antidepressants	NR	Primary outcomes: worsening or emergent suicidal ideation, attempted suicide, and completed suicide. Study reports on suicide attempt, completed suicide, and changes on the suicide item in depression rating scales were used to measure primary outcome data. The term "suicide attempt" referred to potentially self-injurious behavior with a non- fatal outcome.
Krause, 2019 ¹⁰³	Age 65 years and older	Any pharmacologic or non-pharmacologic intervention (included only for pharmacologic evidence; non- pharmacologic superseded by other reviews)	NR	Excluded studies from mainland China; studies before 1990	At least 50% reduction on the HAM-D, MADRS, BDI, or any other validated depression scale; or "much or very much improved" (score 1 or 2) on CGI improvement; number of participants in remission; depressive symptoms at endpoint/mean reduction of depressive symptoms from baseline to endpoint; dropouts owing to any reason (all-cause

Author, Year	Population Criteria	Intervention Criteria	Control Criteria	Setting Criteria	Outcome Notes
					discontinuation), dropouts owing to inefficacy of treatment and dropouts due to adverse events. Further efficacy outcomes we analyzed were quality of life and social functioning
Kunutsor, 2018 ¹²³	Adults with depression or antidepressant use with first VTE, DVT (deep vein thrombosis), or PE (pulmonary embolism) events	Antidepressant use	NR	NR	Primary outcome was composite of VTE (DVT and/or PE), as reported by each study. Number of cases of VTE, DVT, and/or PE were extracted. Risk estimates for the greatest degree of adjustment were extracted.
Maslej, 2017 ¹²⁴	Users of prescribed antidepressants	Any class or combination of antidepressant used in any dose or duration	Group not taking antidepressants	NR	All-cause mortality excluding overdose cases
Na, 2018 ¹²⁵	NR	Bupropion or mirtazapine use	NR	NR	Bleeding events
Naslund, 2018 ¹⁰⁸	Adults (age >18 years) included in SSRI trials	SSRI (regardless of drug and dose)	Placebo	Industry- sponsored, HRSD- based, FDA- registered placebo- controlled studies,	HRSD item 3: 1) higher rating than baseline (worsening), 2) rating of 2-4 during treatment in participant with baseline rating of 0 or 1 ("emergency suicidality: loose definition"), and 3)

Author, Year	Population Criteria	Intervention Criteria	Control Criteria	Setting Criteria	Outcome Notes
				post- registration, or post marketing trials	rating of 3-4 during treatment in participant with a rating of 0 or 1 at baseline ("emergency suicidality: strict definition")
Sobieraj, 2019 ¹²⁶	Patients age 65 years and older with MDD	Studies that compared one antidepressant with another antidepressant, placebo, or nonpharmacologic therapy. We included the following antidepressants as interventions: SSRIs (citalopram, escitalopram, fluoxetine, fluvoxamine, paroxetine, and sertraline), SNRIs (desvenlafaxine, duloxetine, levomilnacipran, milnacipran, and venlafaxine), and other antidepressants including bupropion, mirtazapine, trazodone, vilazodone, and vortioxetine.	Other antidepressants, placebo, or nonpharmacologic therapy. TCAs or monoamine oxidase inhibitors were allowed.	Studies were required to be conducted in a nonacute care setting such as a specialist or generalist outpatient setting, rehabilitation facility, or nursing facility.	Any serious event during the study: bleeding, blood pressure (changes in blood pressure, orthostatic blood pressure), cognitive measures (cognitive impairment, cognitive function), electrocardiogramrelated outcomes (arrhythmias, QTc prolongation), emergency department visits, falls, fractures, hospitalizations, mortality, seizures, serious adverse events (as defined per the study), suicide/suicide attempt, suicidal thoughts, SIADH or hyponatremia, weight changes, or number of subjects who withdrew from the study due to an adverse event

Author, Year	Population Criteria	Intervention Criteria	Control Criteria	Setting Criteria	Outcome Notes
Trajkova, 2019 ¹²⁷	Adults	Any use of antidepressant medication	NR	NR	Incident fatal/nonfatal stroke and recurrent strokes
Viswanathan, 2021 ¹⁰⁷	For tx: Studies in women who are pregnant or postpartum with new or preexisting diagnosis of anxiety, depression, bipolar disorder, or schizophrenia; For tx harms: Reproductive-aged women (ages 15-44 years during preconception [≤12 weeks before pregnancy], pregnancy, and postpartum [through 1 year]) with any mental health disorder (new or preexisting)	All US FDA-approved drugs for mental health disorders and off-label drugs used for mental health disorders were eligible	Placebo or no tx, or other pharmacologic interventions	NR	Outcomes included maternal benefits (symptoms, functional capacity, quality of life, delivery mode, breastfeeding, weight change, change in suicidal events); maternal harms (miscarriage, abruption, preterm labor/preterm birth, preeclampsia, gestational hypertensive disorders, gestational diabetes mellitus); and fetal, infant, or child harms (preterm birth, small or large for gestational age, congenital anomalies, Apgar score, withdrawal, respiratory distress, neonatal intensive care unit time, persistent pulmonary hypertension, delayed development, child mental health disorders, and death).

Author, Year	Population Criteria	Intervention Criteria	Control Criteria	Setting Criteria	Outcome Notes
Vlenterie, 2021 ¹²⁸	Studies included if they examined associations of depression, depressive symptoms, or use of antidepressants during pregnancy with gestational age, birth weight, SGA, or Apgar scores. Study population was divided into four partly overlapping cohorts: 1) depression cohort—all women with information on the presence of depressive symptoms or a clinical diagnosis of depression; 2) restricted depression cohort—depression cohort, excluding women who used antidepressants during pregnancy and those for whom no information was available about antidepressant use; 3) antidepressant use cohort—all women with information on AD use; and 4) restricted AD use cohort—antidepressant use cohort, excluding women without depressive symptoms or a clinical diagnosis of depression.	NR	NR	NR	Requested continuous exposure data on depressive symptoms collected via self-completed questionnaires, including the Center for Epidemiological Studies Depression Scale, the Edinburgh Postpartum Depression Scale (that is also called the Edinburgh Depression Scale, General Health Questionnaire, Patient Health Questionnaire, Patient Health Questionnaire, Primary Care Evaluation of Mental Disorders Patient Questionnaire, Brief Symptom Inventory, and Hopkins Symptoms Check list. Standardized instrument-specific cutoff values were used to dichotomize these data for presence or absence of depressive symptoms. Data on clinical diagnoses of depression and antidepressant use were delivered dichotomously. The exposure time windows were divided into trimesters of pregnancy, and the

Author, Year	Population Criteria	Intervention Criteria	Control Criteria	Setting Criteria	Outcome Notes
					types of ADs were divided into selective serotonin reuptake inhibitors (SSRIs), tricyclic ADs, and mirtazapine.
Wang, 2018 ¹²⁹	Mean age >50 years	Use of antidepressants, selective serotonin reuptake inhibitor (SSRI); tricyclic (TCA); and monoamine oxidase inhibitor (MAOI)	Nonusers of antidepressants	NR	Combined abstracted ORs and HRs to impute a common estimate of RR for development of dementia associated with use of SSRI

Abbreviations: AD(s) = antidepressant(s); BDI = Beck Depression Inventory; CGI = Clinical Global Impressions scale; DSM = Diagnostic and Statistical Manual; FDA = Food and Drug Administration; HAM-D = Hamilton Depression Rating scale; HR = hazard ratio; ICD = International Classification of Disease; MAOI = monoamine oxidase inhibitor; MDD = major depressive disorder; NEWMEDS = Novel methods leading to new medications in depression and schizophrenia; NR = not reported; OR = odds ratio; RCT = randomized controlled trial; RR = risk ratio; SNRI = serotonin and norepinephrine reuptake inhibitor; SSRI = selective serotonin reuptake inhibitor; TCA or TeCA = tricyclic antidepressant; US = United States of America,

Appendix E Table 30. Results of Narrative Syntheses From ESRs of Pharmacologic Treatment of Depression (KQ5)

Author, Year	Intervention	Population	Outcome	Findings
Viswanathan, 2021 ¹⁰⁷	Pharmacologic	Perinatal	Serious AEs	Although many studies report on adverse events, they could not rule out underlying disease severity as the cause of the association between exposures and adverse events. Five RCTs and 70 observational studies were included, reporting on 27 potential serious adverse events (including maternal, birth, and infant/child harms). The authors judged the certainty of evidence to draw conclusions to be insufficient or low in all instances (Table 3 in journal publication), including congenital and cardiac anomalies (graded insufficient), primarily because of lack of control for confounding. Table 2 (in journal publication) indicates no more than small absolute risk differences for all adverse events.
Gibbons, 2012 ¹¹⁷	Antidepressants	All participants	Suicidal ideation	Fluoxetine and venlafaxine decreased suicidal thoughts and behavior for adult and geriatric patients. This protective effect is mediated by decreases in depressive symptoms with treatment.
KoKoAung, 2015 ¹²²	SSRI	Older adults	Suicide deaths	One cohort study limited to people with depression showed a benefit (RR=0.64 [95% CI, 0.38 to 1.07]), but one cohort study not limited to people with depression showed a harm (RR=4.87 [95% CI, 1.99 to 11.94]).
	SSRI	Older adults	Suicide attempts	3 studies with effect ranging from benefit among depressed patients, SSRI vs. no AD (RR, 0.38 [95% CI, 0.16 to 0.91]) to harm when not limited to depressed patients, SSRI vs. no SSRI (RR, 2.16 [95% CI, 1.72 to 2.72). Largest study showed harm among depression patients, SSRI prescription vs. no SSRI prescription (RR, 1.12 [95% CI, 1.04 to 1.21]).
Naslund, 2018 ¹⁰⁸	SSRI	All participants	Suicidality	Among adults age 25 and older, the reduction in mean rating of suicidality was larger and the risk for aggravation of suicidality lower in patients receiving SSRI from week 1 and onwards, relative to placebo, as assessed by item 3 of the HAM-D. In young adults (ages 18-24 years), those given an SSRI were at higher risk for worsening of suicidal ideation (in the unadjusted analysis) or emergent suicidality during the late (weeks 3-6) but not the early phase (weeks 1-2) of treatment.

Appendix E Table 30. Results of Narrative Syntheses From ESRs of Pharmacologic Treatment of Depression (KQ5)

Author, Year	Intervention	Population	Outcome	Findings
Jakobsen,	SSRI	All	Any	Most common adverse effects (all p<.05 for group differences):
2017 ¹⁰⁹		participants	adverse	abnormal ejaculation, tremor, anorexia, nausea, somnolence,
			events	sweating, asthenia, diarrhea, constipation, insomnia, dizziness, dry
				mouth, libido decreased, sexual dysfunction, appetite decreased,
				fatigue, vomiting or upset stomach, flu syndrome, drowsiness,
				blurred/abnormal vision or dry eyes, nervousness, back pain,
				headache, dyspepsia, weight loss. Up to 78 studies per outcome.
Khanassov,	SNRI	All	Fractures	2 of 6 studies reported statistically significantly higher risk of fracture
2018 ¹²¹		participants		with SNRI use (details not available). No meta-analysis conducted due
				to excessive heterogeneity and limited number of studies.

Abbreviations: AD = antidepressant; AE = adverse event; CI = confidence interval; ESR = existing systematic review; HAM-D = Hamilton Rating Scale for Depression; RCT = randomized controlled trial; RR = risk ratio; SNRI = serotonin and norepinephrine reuptake inhibitor; SSRI = selective serotonin reuptake inhibitor.

Author, Year	Intervention	Outcome*	Population	Control	FUP, wks	k	IG n/N (%)	CG n/N (%)	Effect	ES (95% CI)	<i>l</i> ² (%)
Sobieraj, 2019 ¹²⁶	SSRI	Any adverse events	Older	Placebo	12-48	1	53/130 (40.8)	54/91 (59.3)	RR	0.69 (0.53 to 0.90)	NA
	SSRI	Any adverse events	Older	Placebo	12+	2	275/437 (62.9)	179/276 (64.9)	RR	1.07 (0.98 to 1.16)	0
Jakobsen, 2017 ¹⁰⁹	SSRI	Any adverse events	All	Placebo	Post- tx	NR	NR	NR	NR	NR	NR
Sobieraj, 2019 ¹²⁶	SSRI	Any adverse events (Cohort study)	Older	No AD	NR	1	NR/NR (NR)	NR/NR (NR)	HR	1.20 (1.02 to 1.42)	NR
	SNRI	Any adverse events	Older	Placebo	12+	3	359/460 (78.0)	239/345 (69.3)	RR	1.14 (1.03 to 1.25)	36
	Venlafaxine	Any adverse events (Cohort study)	Older	No AD	NR	1	NR/NR (NR)	NR/NR (NR)	HR	0.89 (0.55 to 1.46)	NR
	Vortioxetine	Any adverse events	Older	Placebo	12+	1	97/156 (62.2)	89/145 (61.4)	RR	1.01 (0.85 to 1.21)	NR
	Bupropion	Any adverse events	Older	Placebo	12+	1	121/211 (57.3)	122/207 (58.9)	RR	0.97 (0.83 to 1.14)	NR
	Mirtazapine	Any adverse events (Cohort study)	Older	No AD	NR	1	NR/NR (NR)	NR/NR (NR)	HR	1.02 (0.64 to 1.69)	NR
	Trazadone	Any adverse events (Cohort study)	Older	No AD	NR	1	NR/NR (NR)	NR/NR (NR)	HR	1.06 (0.50 to 2.24)	NR

^{*}Evidence is based on RCTs unless specified otherwise.

Abbreviations: AD = antidepressant; CG = control group; CI = confidence interval; ES = effect size; FUP = followup; HR = hazard ratio; IG = intervention group; NA = not applicable; NR = not reported; RR = risk ratio; SSRI = selective serotonin reuptake inhibitor; tx = treatment.

Appendix E Table 32. Results for Dropout for Any Reason From ESRs for Pharmacologic Treatment of Depression Compared to Placebo (KQ5)

Author, Year	Intervention	Outcome*	Population	Control	Followup	k	IG n/N (%)	CG n/N (%)	Effect	ES (95% CI)	<i>f</i> ² (%)
Cipriani, 2018 ¹⁰¹	Citalopram	Dropout for any reason	All	Placebo	8	~38	NR	NR	OR	0.94 (0.80 to 1.09)	NR
	Escitalopram	Dropout for any reason	All	Placebo	8	~42	NR	NR	OR	0.90 (0.80 to 1.02)	NR
	Fluoxetine	Dropout for any reason	All	Placebo	8	~117	NR	NR	OR	0.88 (0.80 to 0.96)	NR
Krause, 2019 ¹⁰³	Fluoxetine	Dropout for any reason	Older	Placebo	8	2	NR	NR	RR	1.49 (1.05 to 2.13)	NR
Cipriani, 2018 ¹⁰¹	Fluvoxamine	Dropout for any reason	All	Placebo	8	~32	NR	NR	OR	1.10 (0.91 to 1.33)	NR
	Paroxetine	Dropout for any reason	All	Placebo	8	~114	NR	NR	OR	0.95 (0.87 to 1.03)	NR
	Sertraline	Dropout for any reason	All	Placebo	8	~54	NR	NR	OR	0.96 (0.85 to 1.08)	NR
	Desvenlafaxine	Dropout for any reason	All	Placebo	8	~9	NR	NR	OR	1.08 (0.88 to 1.33)	NR
	Duloxetine	Dropout for any reason	All	Placebo	8	~30	NR	NR	OR	1.09 (0.96 to 1.23)	NR
	Levomilnacipran	Dropout for any reason	All	Placebo	8	~6	NR	NR	OR	1.19 (0.93 to 1.53)	NR
	Milnacipran	Dropout for any reason	All	Placebo	8	~10	NR	NR	OR	0.95 (0.73 to 1.26)	NR
	Venlafaxine	Dropout for any reason	All	Placebo	8	~68	NR	NR	OR	1.04 (0.93 to 1.15)	NR
	Reboxetine	Dropout for any reason	All	Placebo	8	~17	NR	NR	OR	1.16 (0.96 to 1.40)	NR
	Vortioxetine	Dropout for any reason	All	Placebo	8	~15	NR	NR	OR	1.01 (0.86 to 1.19)	NR
	Vilazodone	Dropout for any reason	All	Placebo	8	~9	NR	NR	OR	1.14 (0.88 to 1.47)	NR
	Nefazodone	Dropout for any reason	All	Placebo	8	~21	NR	NR	OR	0.93 (0.72 to 1.19)	NR
	Bupropion	Dropout for any reason	All	Placebo	8	~33	NR	NR	OR	0.96 (0.81 to 1.14)	NR

Appendix E Table 32. Results for Dropout for Any Reason From ESRs for Pharmacologic Treatment of Depression Compared to Placebo (KQ5)

Author, Year	Intervention	Outcome*	Population	Control	Followup	k	IG n/N (%)	CG n/N (%)	Effect	ES (95% CI)	<i>P</i> (%)
	Mirtazapine	Dropout for any	All	Placebo	8	~34	NR	NR	OR	0.99 (0.85	NR
		reason								to 1.15)	
	Amitriptyline	Dropout for any	All	Placebo	8	~96	NR	NR	OR	0.95 (0.83	NR
		reason								to 1.08)	
Krause,	Amitriptyline	Dropout for any	Older	Placebo	NR	NR	NR	NR	RR	1.81 (1.05	NR
2019 ¹⁰³		reason								to 3.12)	
Cipriani,	Clomipramine	Dropout for any	All	Placebo	8	~20	NR	NR	OR	1.30 (1.01	NR
2018 ¹⁰¹		reason								to 1.68)	
	Trazadone	Dropout for any	All	Placebo	8	~26	NR	NR	OR	1.15 (0.93	NR
		reason								to 1.42)	
	Agomelatine	Dropout for any	All	Placebo	8	~23	/ ()	/ ()	OR	0.84 (0.72	NR
		reason								to 0.97)	

^{*}Evidence is based on RCTs unless specified otherwise.

Abbreviations: CG = control group; CI = confidence interval; ES = effect size; IG = intervention group; NR = not reported; OR = odds ratio; RCT = randomized controlled trial.

Author, Year	Intervention	Outcome*	Population	Control	Followup	k	IG n/N (%)	CG n/N (%)	Effect	ES (95% CI)	P (%)
Sobieraj, 2019 ¹²⁶	SSRI	Dropout due to AE	Older	Placebo	12+	3	65/521 (12.5)	15/366 (4.1)	RR	2.90 (1.16 to 5.06)	0
Cipriani, 2018 ¹⁰¹	Citalopram	Dropout due to AE	All	Placebo	8	~38	NR	NR	OR	1.87 (1.39 to 2.51)	NR
Sobieraj, 2019 ¹²⁶	Escitalopram	Dropout due to AE	Older	Placebo	48+	2	7/95 (7.4)	8/79 (10.1)	RR	.81 (.31 to 2.11)	0
Cipriani, 2018 ¹⁰¹	Escitalopram	Dropout due to AE	All	Placebo	8	~42	NR	NR	OR	1.72 (1.38 to 2.14)	NR
Sobieraj, 2019 ¹²⁶	Escitalopram	Dropout due to AE	Older	Placebo	12-48	1	4/152 (2.6)	7/153 (4.6)	RR	.58 (.17 to 1.92)	NA
Krause, 2019 ¹⁰³	Escitalopram	Dropout due to AE	Older	Placebo	8	3	NR	NR	RR	2.07 (1.09 to 3.94)	NR
Cipriani, 2018 ¹⁰¹	Fluoxetine	Dropout due to AE	All	Placebo	8	~117	NR	NR	OR	1.82 (1.56 to 2.13)	NR
Krause, 2019 ¹⁰³	Fluoxetine	Dropout due to AE	Older	Placebo	8	2	NR	NR	RR	2.53 (1.49 to 4.29)	NR
Cipriani, 2018 ¹⁰¹	Fluvoxamine	Dropout due to AE	All	Placebo	8	~32	NR	NR	OR	2.83 (2.12 to 3.80)	NR
	Paroxetine	Dropout due to AE	All	Placebo	8	~114	NR	NR	OR	2.19 (1.90 to 2.53)	NR
Krause, 2019 ¹⁰³	Paroxetine	Dropout due to AE	Older	Placebo	NR	NR	NR	NR	RR	2.62 (1.13 to 6.10)	NR
Cipriani, 2018 ¹⁰¹	Sertraline	Dropout due to AE	All	Placebo	8	~54	NR	NR	OR	2.01 (1.61 to 2.52)	NR
Krause, 2019 ¹⁰³	Sertraline	Dropout due to AE	Older	Placebo	NR	NR	NR	NR	RR	2.22 (1.03 to 4.80)	NR
Sobieraj, 2019 ¹²⁶	SNRI	Dropout due to AE	Older	Placebo	12+	3	56/467 (12.0)	22/345 (6.4)	RR	1.85 (1.05 to 3.27)	NR
Cipriani, 2018 ¹⁰¹	Desvenlafaxine	Dropout due to AE	All	Placebo	8	~9	NR	NR	OR	1.66 (1.14 to 2.44)	NR
	Duloxetine	Dropout due to AE	All	Placebo	8	~30	NR	NR	OR	2.48 (2.02 to 3.06)	NR
Sobieraj, 2019 ¹²⁶	Duloxetine	Dropout due to AE	Older	Placebo	2-48	1	38/249 (15.3)	4/121 (3.3)	RR	2.64 (1.21 to 5.73)	NR

Author, Year	Intervention	Outcome*	Population	Control	Followup	k	IG n/N (%)	CG n/N (%)	Effect	ES (95% CI)	P (%)
Krause, 2019 ¹⁰³	Duloxetine	Dropout due to AE	Older	Placebo	8	2	NR	NR	RR	1.68 (1.03 to 2.75)	NR
Cipriani, 2018 ¹⁰¹	Levomilnacipran	Dropout due to AE	All	Placebo	8	~6	NR	NR	OR	2.57 (1.64 to 4.13)	NR
	Milnacipran	Dropout due to AE	All	Placebo	8	~10	NR	NR	OR	1.64 (1.06 to 2.52)	NR
	Venlafaxine	Dropout due to AE	All	Placebo	8	~68	NR	NR	OR	2.95 (2.49 to 3.51)	NR
Krause, 2019 ¹⁰³	Venlafaxine	Dropout due to AE	Older	Placebo	8	1	NR	NR	RR	3.07 (1.67 to 5.62)	NR
Cipriani, 2018 ¹⁰¹	Reboxetine	Dropout due to AE	All	Placebo	8	~17	NR	NR	OR	2.73 (2.02 to 3.69)	NR
Sobieraj, 2019 ¹²⁶	Vortioxetine	Dropout due to AE	Older	Placebo	12+	1	9/156 (5.8)	4/145 (2.8)	RR	2.09 (.66 to 6.64)	NR
Cipriani, 2018 ¹⁰¹	Vortioxetine	Dropout due to AE	All	Placebo	8	~15	NR	NR	OR	1.64 (1.25 to 2.14)	NR
	Vilazodone	Dropout due to AE	All	Placebo	8	~9	NR	NR	OR	2.26 (1.40 to 3.66)	NR
	Nefazodone	Dropout due to AE	All	Placebo	8	~21	NR	NR	OR	2.18 (1.49 to 3.18)	NR
	Bupropion	Dropout due to AE	All	Placebo	8	~33	NR	NR	OR	2.28 (1.68 to 3.10)	NR
Sobieraj, 2019 ¹²⁶	Bupropion	Dropout due to AE	Older	Placebo	12+	1	17/211 (8.1)	22/207 (10.6)	RR	.76 (.41 to 1.39)	NR
Cipriani, 2018 ¹⁰¹	Mirtazapine	Dropout due to AE	All	Placebo	8	~34	NR	NR	OR	2.21 (1.74 to 2.81)	NR
	Amitriptyline	Dropout due to AE	All	Placebo	8	~96	NR	NR	OR	3.11 (2.54 to 3.82)	NR
Krause, 2019 ¹⁰³	Amitriptyline	Dropout due to AE	Older	Placebo	NR	NR	NR	NR	RR	2.81 (1.28 to 6.18)	NR
Cipriani, 2018 ¹⁰¹	Clomipramine	Dropout due to AE	All	Placebo	8	~20	NR	NR	OR	4.44 (3.07 to 6.50)	NR
Krause, 2019 ¹⁰³	Nortriptyline	Dropout due to AE	Older	Placebo	NR	NR	NR	NR	RR	3.68 (1.15 to 11.76)	NR

Author, Year	Intervention	Outcome*	Population	Control	Followup	k	IG n/N (%)	CG n/N (%)	Effect	ES (95% CI)	f² (%)
Cipriani, 2018 ¹⁰¹	Trazadone	Dropout due to AE	All	Placebo	8	~26	NR	NR	OR	3.07 (2.15 to 4.38)	NR
	Agomelatine	Dropout due to AE	All	Placebo	8	~23	NR	NR	OR	1.21 (0.94 to 1.56)	NR

^{*}Evidence is based on RCTs unless specified otherwise.

Abbreviations: AE = adverse event; CG = control group; CI = confidence interval; ES = effect size; IG = intervention group; NR = not reported; OR = odds ratio; RR = relative risk; SSRI = selective serotonin reuptake inhibitor.

Author, Year	Intervention	Outcome*	Population	Control	Followup	k	IG n/N (%)	CG n/N (%)	Effect	ES (95% CI)	<i>f</i> ² (%)
Viswanathan, 2021 ¹⁰⁷	Pharm	Serious AEs	Perinatal	Any	NR	NR	NR	NR	NR	NR	NR
Jakobsen, 2017 ¹⁰⁹	SSRI	Serious AEs	All	Placebo	Post-tx	44	239/8,242 (2.7)	106/4,956 (2.1)	OR	1.39 (1.12 to 1.72)	0.0
Sobieraj, 2019 ¹²⁶	Citalopram	Serious AEs	Older	Placebo	48+	1	11/61 (18.0)	5/61 (8.2)	RR	2.20 (-0.81 to 5.96)	NR
	Duloxetine	Serious AEs	Older	Placebo	12+	2	2/358 (5.6)	7/249 (2.8)	RR	0.20 (0.04 to 0.97)	NR
	Duloxetine	Serious AEs	Older	Placebo	2-48	1	13/249 (5.2)	4/121 (3.3)	RR	1.58 (0.53 to 4.74)	NR
	Vortioxetine	Serious AEs	Older	Placebo	12+	1	1/156 (0.6)	4/145 (2.8)	RR	0.23 (0.03 to 2.05)	NR
	Bupropion	Serious AEs	Older	Placebo	12+	1	2/211 (0.9)	7/207 (3.4)	RR	0.28 (0.06 to 1.33)	NR

^{*}Evidence is based on RCTs unless specified otherwise.

Abbreviations: AE = adverse event; CG = control group; CI = confidence interval; ES = effect size; IG = intervention group; NR = not reported; OR = odds ratio; RR = relative risk; SSRI = selective serotonin reuptake inhibitor.

Author, Year	Intervention	Outcome*	Population	Control	FUP, wks	k	IG n/N (%)	CG n/N (%)	Effect	ES (95% CI)	<i>P</i> (%)
Braun, 2016 ¹¹⁵	AD	Suicide deaths	All	Placebo	12+	29	7/ (2.18) (0.87, 4.48)	1/ (0.43) (0.006, 2.41)	RR	5.03 (0.78 to 114.1)	NR
Kaminski, 2020 ¹²⁰	2nd gen	Suicide deaths	All	Placebo	Post- tx	NR	37/31,781 (0.12)	4/10,080 (0.04)	OR	1.74 (0.78 to 3.90)	NR
Jakobsen, 2017 ¹⁰⁹	SSRI	Suicide deaths	All	Placebo	Post- tx	6	3/ (NR)	4/ (NR)	RR	0.68 (0.16 to 2.81)	NR
KoKoAung, 2015 ¹²²	SSRI	Suicide deaths (Cohort studies)	Older	No SSRI prescription	NR	2	NR	NR	NR	NR	NR
Braun, 2016 ¹¹⁵	AD	Suicide attempts	All	Placebo	12+	25	13/ (4.34) (2.31, 7.42)	1/ (0.48) (0.006, 2.67)	RR	9.02 (1.58 to 193.6)	NR
Kaminski, 2020 ¹²⁰	2nd gen	Suicide attempts	All	Placebo	Post- tx	NR	206/31,781 (0.7)	28/10,080 (0.3)	OR	1.53 (1.09 to 2.15)	NR
Jakobsen, 2017 ¹⁰⁹	SSRI	Suicide attempts	All	Placebo	Post- tx	8	16/ (NR)	5/ (NR)	RR	1.76 (0.59 to 5.22)	NR
KoKoAung, 2015 ¹²²	SSRI	Suicide attempts	Older	Placebo	6-9	4	2/293 (0.7)	2/299 (0.7)	OR	1.00 (0.14 to 7.10)	23
	SSRI	Suicide attempts (Cohort studies)	Older	No SSRI prescription	NR	3	NR	NR	NR	NR	NR
Hengartner, 2021 ¹¹⁰	2nd gen	Suicide death or attempt (Obs studies)		No AD	NR	27	NR	NR	RR	1.29 (1.06 to 1.57)	95
	2nd gen	Suicide death or attempt (Obs,	All	No AD	NR	51	NR	NR	RR	1.40 (1.19 to 1.65)	94.1

Author, Year	Intervention	Outcome*	Population	Control	FUP, wks	k	IG n/N (%)	CG n/N (%)	Effect	ES (95% CI)	<i>I</i> ² (%)
		covariate adj)									
	2nd gen	Suicide death or attempt (Obs, no covar adj)	All	No AD	NR	10	NR	NR	RR	1.71 (0.96 to 3.04)	97.2
	2nd gen	Suicide death or attempt (Obs, financial COI)	All	No AD	NR	28	NR	NR	RR	0.96 (0.82 to 1.12)	86.1
	2nd gen	Suicide death or attempt (Obs, no financial COI)	All	No AD	NR	33	NR	NR	RR	2.02 (1.66 to 2.46)	94.3
Hengartner, 2021 ¹¹⁰ continued	2nd gen	Suicide death or attempt (Obs, oth country)	All	No AD	NR	4	NR	NR	RR	1.73 (0.84 to 3.57)	10.8
	2nd gen	Suicide death or attempt (Obs, Europe)	All	No AD	NR	36	NR	NR	RR	1.82 (1.51 to 2.20)	95.7
	2nd gen	Suicide death or attempt (Obs, N Am)	All	No AD	NR	21	NR	NR	RR	0.82 (0.68 to 0.99)	65.5
	2nd gen	Suicide death or attempt (Obs, high RoB)	All	No AD	NR	12	NR	NR	RR	1.92 (1.21 to 3.03)	96.5
	2nd gen	Suicide death or attempt (Obs, low RoB)	All	No AD	NR	49	NR	NR	RR	1.36 (1.15 to 1.61)	94.4
	2nd gen	Suicide death or attempt (Case-control)	All	No AD	NR	24	NR	NR	RR	1.22 (1.00 to 1.50)	79.7
	2nd gen	Suicide death	All	No AD	NR	37	NR	NR	RR	1.59	96.4

Author, Year	Intervention	Outcome*	Population	Control	FUP, wks	k	IG n/N (%)	CG n/N (%)	Effect	ES (95% CI)	<i>P</i> (%)
		or attempt (Cohort)								(1.27 to 1.99)	
Hengartner, 2021 ¹¹⁰	2nd gen	Suicide death or attempt (Obs studies)	Any dx	No AD	NR	20	NR	NR	RR	1.65 (1.26 to 2.17)	93.1
	2nd gen	Suicide death or attempt (Obs studies)	Older	No AD	NR	4	NR	NR	RR	1.67 (0.35 to 7.86)	94.7
	2nd gen	Suicide death or attempt (Obs studies)	Not older (<65 years)	No AD	NR	54	NR	NR	RR	1.44 (1.21 to 1.71)	95.0
	2nd gen	Suicide death or attempt (Obs studies)	MDD dx	No AD	NR	41	NR	NR	RR	1.35 (1.10 to 1.65)	95.6
	SSRI	Suicide death or attempt (Obs studies)	All	No AD	NR	19	NR	NR	RR	1.19 (0.88 to 1.60)	96.0
	SNA	Suicide death or attempt (Obs studies)	All	No AD	NR	21	NR	NR	RR	1.28 (0.90 to 1.80)	96.2
	Any 2nd gen	Suicide death or attempt (Obs studies)	All	No AD	NR	21	NR	NR	RR	1.87 (1.55 to 2.25)	89.3
Gibbons, 2012 ¹¹⁷	AD	Suicidal ideation	All	Placebo	9	NR	NR	NR	NR	NR	NR
Jakobsen, 2017 ¹⁰⁹	SSRI	Suicidal ideation	All	Placebo	Post- tx	11	NR	NR	RR	0.80 (0.36 to 1.77)	NR
KoKoAung, 2015 ¹²²	SSRI	Suicidal ideation	Older	Placebo	6-9	2	3/634 (0.5)	6/647 (0.9)	OR	0.52 (0.14 to 1.94)	0
Naslund, 2018 ¹⁰⁸	SSRI	Suicidality	All	Placebo	1-6	NR	NR	NR	NR	NR	NR

^{*}Evidence is based on RCTs unless specified otherwise.

Abbreviations: AD = antidepressant; AE = adverse event; CG = control group; CI = confidence interval; ES = effect size; FUP = followup; IG = intervention group; NR = not reported; OR = odds ratio; RoB = risk of bias; RR = relative risk; SSRI = selective serotonin reuptake inhibitor; tx = treatment.

Appendix E Table 36. Results for Falls and Fractures From ESRs for Pharmacologic Treatment of Depression Compared to Placebo (KQ5)

Author, Year	Intervention	Outcome*	Population	Control	FUP, wks	k	IG n/N (%)	CG n/N (%)	Effect	ES (95% CI)	<i>I</i> ² (%)
Sobieraj, 2019 ¹²⁶	SSRI	Falls (Cohort study)	Older	No AD	NR	1	NR	NR	HR	1.66 (1.58 to 1.73)	NR
Khanassov, 2018 ¹²¹	SSRI or SNRI	Falls (Cohort studies)	All	No SSRI or SNRI	NR	3	NR	NR	RR	1.66 (1.59 to 1.74)	0
Sobieraj, 2019 ¹²⁶	SNRI	Falls	Older	Placebo	12+	1	45/456 (10)	15/225 (7)	RR	1.46 (0.84 to 2.55)	0
	Duloxetine	Falls	Older	Placebo	2-48	1	59/249 (23.7)	17/121 (14)	RR	1.69 (1.03 to 2.76)	NR
	Duloxetine	Falls	Older	Placebo	12+	2	45/456 (9.9)	15/225 (6.7)	RR	1.46 (0.84 to 2.55)	NR
	Venlafaxine	Falls (Cohort study)	Older	No AD	NR	1	NR	NR	HR	1.67 (1.48 to 1.88)	NR
	Mirtazapine	Falls (Cohort study)	Older	No AD	NR	1	NR	NR	HR	1.18 (1.04 to 1.36)	NR
	Trazadone	Falls (Cohort study)	Older	No AD	NR	1	NR	NR	HR	1.54 (1.28 to 1.87)	NR
	SSRI	Fractures (Cohort study)	Older	No AD	NR	1	NR	NR	HR	1.58 (1.48 to 1.68)	NR
Khanassov, 2018 ¹²¹	SSRI	Fractures (Observational studies controlling for depression)	All	No SSRI	NR	10	NR	NR	RR	1.62 (1.39 to 1.90)	87.9
	SSRI	Fractures (Observational studies)	All	No SSRI	NR	23	NR	NR	RR	1.67 (1.56 to 1.79)	88.4
	SSRI	Fractures (Observational studies not controlling for depression)	All	No SSRI	NR	12	NR	NR	RR	1.73 (1.60 to 1.87)	86.5
	SNRI	Fractures (Observational studies)	All	NR	NR	NR	NR	NR	NR	NR	NR

Appendix E Table 36. Results for Falls and Fractures From ESRs for Pharmacologic Treatment of Depression Compared to Placebo (KQ5)

Author, Year	Intervention	Outcome*	Population	Control	FUP, wks	k	IG n/N (%)	CG n/N (%)	Effect	ES (95% CI)	<i>f</i> ² (%)
Sobieraj, 2019 ¹²⁶	Duloxetine	Fractures	Older	Placebo	12+	1	0/156 (0)	1/145 (0.7)	RD	-0.007 (-0.04 to 0.02)	NR
	Venlafaxine	Fractures (Cohort study)	Older	No AD	NR	1	NR	NR	HR	1.85 (1.58 to 2.18)	NR
	Vortioxetine	Fractures	Older	Placebo	12+	1	0/156 (0)	1/145 (0.7)	RD	-0.01 (-0.04 to 0.02)	NR
	Mirtazapine	Fractures (Cohort study)	Older	No AD	NR	1	NR	NR	HR	1.44 (1.23 to 1.73)	NR
	Trazadone	Fractures (Cohort study)	Older	No AD	NR	1	NR	NR	HR	0.95 (0.70 to 1.35)	NR
	Duloxetine	Hip fracture	Older	Placebo	2-48	1	1/249 (0.4)	0/121 (0)	RD	0.002 (-0.03 to 0.02)	NR
	Duloxetine	Ankle fracture	Older	Placebo	2-48	1	1/249 (0.4)	0/121 (0)	RD	0.002 (-0.03 to 0.02)	NR

^{*}Evidence is based on RCTs unless specified otherwise.

Abbreviations: AD = antidepressant; CG = control group; CI = confidence interval; ES = effect size; FUP = followup; HR = hazard ratio; IG = intervention group; NR = not reported; RD = risk difference; RR = relative risk; SNRI = serotonin and norepinephrine reuptake inhibitor; SSRI = selective serotonin reuptake inhibitor; tx = treatment.

Author, Year	Intervention	Outcome*	Population	Control	FUP, wks	k	IG n/N (%)	CG n/N (%)	Effect	ES (95% CI)	<i>I</i> ² (%)
Maslej, 2017 ¹²⁴	AD	CVD events (Cohort + RCT)	All	No AD	NR	NR	NR	NR	HR	1.05 (0.92 to 1.20)	26
	AD	CVD events (Cohort + RCT)	General	No AD	NR	NR	NR	NR	HR	1.14 (1.08 to 1.21)	NR
	AD	CVD events (Cohort + RCT)	CVD pts	No AD	NR	NR	NR	NR	HR	0.93 (0.82 to 1.06)	NR
	SSRI or SNRI	CVD events (Cohort + RCT)	All	No AD	NR	NR	NR	NR	HR	1.05 (0.90 to 1.24)	NR
	TCA	CVD events (Cohort studies)	All	No AD	NR	NR	NR	NR	HR	0.99 (0.83 to 1.18)	NR
	Oth 2nd gen	CVD events (Cohort + RCT)	All	No AD	NR	NR	NR	NR	HR	1.06 (0.87 to 1.29)	NR
Trajkova, 2019 ¹²⁷	AD	Stroke (Cohort studies, pts with MDD)	All	No AD	NR	5	NR	NR	RR	1.33 (1.12 to 1.55)	88.0
	AD	Stroke (Obs studies)	All	No AD	NR	16	NR	NR	RR	1.41 (1.13 to 1.69)	93.7
	AD	Stroke (Obs studies, adj for MDD)	All	No AD	NR	NR	NR	NR	RR	1.23 (1.07 to 1.39)	58.1
	SSRI	Stroke (Obs studies, adj for MDD)	All	No SSRI	NR	NR	NR	NR	RR	1.27 (1.07 to 1.47)	77.1
	SSRI	Stroke (Obs studies, pts with MDD)	All	No SSRI	NR	6	NR	NR	RR	1.27 (1.11 to 1.43)	76.6
	SSRI	Stroke (Obs studies)	All	No SSRI	NR	16	NR	NR	RR	1.41 (1.13 to 1.69)	94.5
	TCA	Stroke (Obs studies, pts with MDD)	All	No TCA	NR	5	NR	NR	RR	1.21 (1.02 to 1.40)	47.3
	TCA	Stroke (Obs studies)	All	No TCA	NR	9	NR	NR	RR	1.08 (0.93 to 1.22)	0
	TCA	Stroke (Cohort studies, adjusted	All	No TCA	NR	2	NR	NR	RR	1.20 (0.88 to 1.52)	0

Author, Year	Intervention	Outcome*	Population	Control	FUP, wks	k	IG n/N (%)	CG n/N (%)	Effect	ES (95% CI)	<i>l</i> ² (%)
		for MDD)									
Jensen, 2019 ¹¹⁹	SSRI	Intracranial hemorrhage (Obs studies, recurrent ICrH)	All	No SSRI	NR	3	NR	NR	RR	0.95 (0.83 to 1.09)	0.0
	SSRI	Intracranial hemorrhage (Obs studies, 1st ICrH)	All	No SSRI	NR	24	NR	NR	RR	1.31 (1.15 to 1.48)	75.4
	SSRI	Intracranial hemorrhage (Obs studies)	All	No SSRI	NR	27	NR	NR	RR	1.26 (1.11 to 1.42)	76.1
Kunutsor, 2018 ¹²³	AD	Venous thromboembolism (Obs studies)	All	No AD	0.9- 13.5y	6	NR	NR	RR	1.27 (1.06 to 1.51)	79
	SSRI	Venous thromboembolism (Obs studies)	All	No AD	0.9- 13.5y	4	NR	NR	RR	1.12 (1.02 to 1.23)	NR
	TCA	Venous thromboembolism (Obs studies)	All	No AD	0.9- 13.5y	4	NR	NR	RR	1.16 (1.06 to 1.27)	NR
	Oth 2nd gen	Venous thromboembolism (Obs studies)	All	No AD	0.9- 13.5y	4	NR	NR	RR	1.59 (1.21 to 2.09)	NR
Sobieraj, 2019 ¹²⁶	Duloxetine	Arrhythmia	Older	Placebo	2-48	3	1/249 (0.4)	0/121 (0)	RD	0.002 (-0.03 to 0.02)	NR
	Bupropion	Arrhythmia	Older	Placebo	12+	1	0/211 (0)	1/207 (0.5)	RD	-0.01 (-0.03 to 0.02)	NR

^{*}Evidence is based on RCTs unless specified otherwise.

Abbreviations: AD = antidepressant; CG = control group; CI = confidence interval; CVD = cardiovascular disease; ES = effect size; FUP = followup; HR = hazard ratio; IG = intervention group; MDD = major depressive disorder; NR = not reported; RCT = randomized controlled trial; RD = risk difference; RR = relative risk; SNRI = serotonin and norepinephrine reuptake inhibitor; SSRI = selective serotonin reuptake inhibitor; TCA = tricyclic antidepressant.

Appendix E Table 38. Results for Mortality From ESRs for Pharmacologic Treatment of Depression Compared to Placebo (KQ5)

Author, Year	Intervention	Outcome*	Population	Control	Followup	k	IG n/N (%)	CG n/N (%)	Effect	ES (95% CI)	l² (%)
Maslej, 2017 ¹²⁴	AD	Mortality (Cohort + RCT)	All	No AD	NR	16	NR	NR	HR	1.09 (0.92 to 1.29)	87
	AD	Mortality (Cohort + RCT)	General	No AD	NR	10	NR	NR	HR	1.33 (1.14 to 1.55)	NR
	AD	Mortality (Cohort + RCT)	CVD pts	No AD	NR	10	NR	NR	HR	0.90 (0.76 to 1.07)	NR
Sobieraj, 2019 ¹²⁶	SSRI	Mortality (Cohort study)	Older	No AD	NR	1	NR	NR	HR	1.54 (1.48 to 1.59)	NR
	Citalopram	Mortality	Older	Placebo	48+	1	0/60 (0)	1/61 (1.6)	RD	0.02 (-0.05 to 0.09)	NR
	Escitalopram	Mortality	Older	Placebo	12+	1	1/173 (0.6)	1/180 (0.6)	RD	0.00 (-0.046 to 0.027)	NR
	Fluoxetine	Mortality	Older	Placebo	12+	1	0/164 (0)	1/180 (0.6)	RD	-0.01 (-0.05 to 0.02)	NR
Maslej, 2017 ¹²⁴	SSRI or SNRI	Mortality (Cohort + RCT)	All	No AD	NR	NR	NR	NR	HR	1.06 (0.85 to 1.32)	NR
Sobieraj, 2019 ¹²⁶	Duloxetine	Mortality	Older	Placebo	2-48	1	0/249 (0)	0/121 (0)	RR	NA (NR)	NR
	Duloxetine	Mortality	Older	Placebo	12+	2	0/456 (0)	0/225	RR	NA (NR)	NR
	Venlafaxine	Mortality (Cohort study)	Older	No AD	NR	1	NR	NR	HR	1.65 (1.50 to 1.82)	NR
	Bupropion	Mortality	Older	Placebo	12+	1	0/211 (0)	0/207 (0)	RR	NA (NR)	NA
	Mirtazapine	Mortality (Cohort study)	Older	No AD	NR	1	NR	ŇŘ	HR	1.75 (1.61 to 1.91)	NR
Maslej, 2017 ¹²⁴	TCA	Mortality (Cohort studies)	All	No AD	NR	NR	NR	NR	HR	0.96 (0.75 to 1.24)	NR
Sobieraj, 2019 ¹²⁶	Trazadone	Mortality (Cohort study)	Older	No AD	NR	1	NR	NR	HR	1.82 (1.60 to 2.08)	NR
Maslej, 2017 ¹²⁴	Oth 2nd gen	Mortality (Cohort studies)	All	No AD	NR	NR	NR	NR	HR	1.30 (0.99 to 1.70)	NR

^{*}Evidence is based on RCTs unless specified otherwise.

Appendix E Table 38. Results for Mortality From ESRs for Pharmacologic Treatment of Depression Compared to Placebo (KQ5)

Abbreviations: AD = antidepressant; CG = control group; CI = confidence interval; ES = effect size; HR = hazard ratio; IG = intervention group; MDD = major depressive disorder; NR = not reported; RCT = randomized controlled trial; RD = risk difference; RR = relative risk; SSRI = selective serotonin reuptake inhibitor; TCA = tricyclic antidepressant.

Author, Year	Intervention	Outcome*	Population	Control	FUP, wks	k	IG n/N (%)	CG n/N (%)	Effect	ES (95% CI)	<i>p</i> ² (%)	Narrative Summary
Balasubramaniam, 2019 ¹³⁰	AD	Tolerability	Older	Any		NR	NR	NR	NR	NR	NR	In 5 of 8 trials of escitalopram, citalopram, duloxetine, or venlafaxine compared with a control group, most reported increased side effects with medication; most common side effects were GIrelated, fatigue/sedation, and sleep-related.
Na, 2018 ¹²⁵	Mirtazapine	GI Bleeding (Case-control)	All	No AD	7-180 days	4	NR	NR	OR	1.17 (1.01 to 1.37)	NR	3 of 4 studies showed insufficient quality.
	Mirtazapine	Bleeding (NOS) (Case-control)	All	No AD	7-180 days	4	NR	NR	OR	1.12 (0.97 to 1.29)	NR	3 of 4 studies showed insufficient quality.
Chan, 2019 ¹¹⁶	AD	Dementia (Obs studies)	MDD dx	No AD	NR	4	NR	NR	RR	1.37 (1.11 to 1.70)	0	NR
Gumusoglu, 2022 ¹¹⁸	SSRI	Preeclampsia (Obs studies)	Pregnant	No SSRI	NR	9	NR	NR	OR	1.43 (1.15 to 1.78)	88	Studies were confounded and limited by high heterogeneity and significant

Author, Year	Intervention	Outcome*	Population	Control	FUP, wks	k	IG n/N (%)	CG n/N (%)	Effect	ES (95% CI)		Narrative Summary
												asymmetry for outcomes of interest. Findings
												may be due to
												the relatively
												small size of
												cohorts from
												which study
												conclusion were
												drawn.
												Furthermore,
												despite evidence
												for increased
												preeclampsia risk
												with SSRIs, most studies do not
												account for risk
												factors shared
												between mood
												disorders and
												hypertension or
												for underlying risk
												factors shared by
												depression and
												preeclampsia.
Wang, 2018 ¹²⁹	SSRI	Dementia (Obs	Older	Any	3-	5	NR	NR	RR	1.75	98.6	Studies controlled
		studies)			11yr					(1.03		for a number of
										to		important
										2.96)		confounders,
												most commonly:
												age, gender,
												diabetes,
												hypertension,
												stroke, coronary

Author, Year	Intervention	Outcome*	Population	Control	FUP, wks	IG n/N (%)	CG n/N (%)	Effect	ES (95% CI)	<i>p</i> (%)	Narrative Summary
											artery disease,
											head injury,
											anxiety, and
											depression. Four
											of the studies
											reported higher
											risk ratios with
											SSRI use,
											ranging from 1.78
											(95% CI, 1.02 to
											3.11) to 3.66
											(95% CI, 2.62 to
											5.10). However,
											one study
											reported a
											statistically
											significantly lower
											likelihood of
											dementia (RR,
											0.58 [95% CI,
											0.50 to 0.68]),
											despite covering
											the same years,
											within the same
											geographic
											region (Taiwan),
											and controlling for
											the same
											confounders as
											another study
											that showed an
											increased risk.
											Detailed study
											characteristics

Author, Year	Intervention	Outcome*	Population	Control	FUP, wks	k	IG n/N (%)	CG n/N (%)	Effect	ES (95% CI)	<i>f</i> ² (%)	Narrative Summary
												were not provided to allow an exploration of the differences between the studies that could lead to such strongly differing results.
Wang, 2018 ¹²⁹	TCA	Dementia (Obs studies)	Older	Any	3- 11yr	5	NR	NR	RR	2.13 (1.43 to 3.18)	96	All 4 findings in direction of harm, 3 of 4 statistically significant
Chan, 2019 ¹¹⁶	AD	Mild cognitive impairment	MDD dx	No AD	NR	2	NR	NR	RR	1.20 (1.02 to 1.42)	0	NR
Jacobsen, 2019 ¹¹¹	Citalopram	Sexual dysfunction	All	Placebo	NR	1	NR	NR	OR	1.32 (0.89 to 1.94)	NA	NR
	Escitalopram	Sexual dysfunction	All	Placebo	NR	1	NR	NR	OR	1.99 (1.18 to 3.34)	NA	NR
	Paroxetine	Sexual dysfunction	All	Placebo	NR	1	NR	NR	OR	1.72 (1.28 to 2.32)	NA	NR
	Desvenlafaxine	Sexual dysfunction	All	Placebo	NR	3	NR	NR	OR	1.02 (0.84 to 1.25)	NR	NR
	Duloxetine	Sexual	All	Placebo	NR	3	NR	NR	OR	1.41	NR	NR

Author, Year	Intervention	Outcome*	Population	Control	FUP, wks	k	IG n/N (%)	CG n/N (%)	Effect	ČI)	<i>p</i> (%)	Narrative Summary
		dysfunction								(1.15 to 1.74)		
	Vortioxetine	Sexual dysfunction	All	Placebo	NR	6	NR	NR	OR	1.08 (0.88 to 1.32)	NR	NR
	Vilazodone	Sexual dysfunction	All	Placebo	NR	3	NR	NR	OR	1.11 (0.91 to 1.35)	NR	NR
Vlenterie, 2021 ¹²⁸	AD	Preterm birth	Perinatal	No AD	NR	15	216/ 2116 (10.2)	689/ 8917 (7.7)	OR	1.1 (0.9 to 1.5)	NR	NR
	SSRI	Preterm birth	Perinatal	No SSRI	NR	3	140/ 1,328 (10.5)	468/ 5,652 (8.2)	OR	1.6 (1.0 to 2.5)	NR	NR
	AD	Low birth weight	Perinatal	No AD	NR	14	160/ 2,084 (7.7)	534/ 8,702 (6,1)	OR	0.9 (0.7 to 1.3)	NR	NR
	SSRI	Low birth weight	Perinatal	No SSRI	NR	3	94/ 1,331 (7.1)	409/ 5,726 (7.1)	OR	0.7 (0.5 to 1.1)	NR	NR
	AD	SGA	Perinatal	No AD	NR	8	96/ 1,471 (6.5)	652/ 8,478 (7.7)	OR	0.9 (0.6 to 1.3)	NR	NR
	SSRI	SGA	Perinatal	No SSRI	NR	1	61/953 (6.4)	362/ 4,667 (7.8)	OR	0.8 (0.5 to 1.3)	NR	NR

^{*}Evidence is based on RCTs unless specified otherwise.

Abbreviations: AD = antidepressant; CG = control group; CI = confidence interval; CVD = cardiovascular disease; dx = diagnosis; ES = effect size; FUP = followup; GI = gastrointestinal; HR = hazard ratio; IG = intervention group; MDD = major depressive disorder; NOS = not otherwise specified; NR = not

Appendix E Tab	le 39. Results for	Other Adverse	Events From	ESRs for Pha	armacologic ⁻	Treatment o	of Depression (Compared to F	² lacebo
(KQ5)									

reported; $OR = odds \ ratio$; $RCT = randomized \ controlled \ trial$; $RD = risk \ difference$; $RR = relative \ risk$; $SNRI = serotonin \ and \ norepinephrine \ reuptake \ inhibitor$; $SSRI = selective \ serotonin \ reuptake \ inhibitor$; $TCA = tricyclic \ antidepressant$

Appendix F Table 1. Intervention Description of Anxiety Screening Studies (KQ1)

Author, Year	IG	Intervention Detail	Adherence	Acceptability
Kroenke, 2018 ³²	IG1	The screener was a 5-item scale in which patients rated their sleep, pain, anxiety, depression, and fatigue ("SPADE" symptoms) on a 0-10 scale, which was administered to all patients prior to randomization. Patients who scored ≥4 on any SPADE symptoms were invited to participate in the study. All participants completed the PROMIS, which includes 4 items per SPADE symptom, on a touch-screen tablet. Just before the encounter, clinicians of participants in the intervention group were provided with a printed bar graph of t-scores from the PROMIS for the 5 SPADE symptoms. The PROMIS numeric scores for all five SPADE symptoms were shown on the graph, and elevated scores (T scores ≥55) were further highlighted by including threshold lines and making symptom bars that crossed the threshold line red.	NR	NR
Mathias, 1994 ¹³¹	IG1	Physician intervention composed of two parts: 1) Educational demonstration provided to primary care physician by study team physician and 2) a reporting system summarizing the anxiety symptom levels and functional status of the patients enrolled in the study. A study team internist met with each demonstration arm physician to describe the psychometric instruments and their interpretations, explain the patient profile, review results for a minimum of three of their patients, provide educational materials on the management of anxiety, and provide a toll-free telephone number of a study team physician who could answer further questions. Patient profiles, designed to resemble laboratory slips, summarized all self-reported information in a simple format. The demonstration arm physicians received updated patient profiles throughout the course of the study, showing the changes in each patient's scores. No recommendation about treatment of specific patients was made. Instead, decisions regarding whether to provide counseling or medication, refer the patient, or do nothing were left entirely to the physician.	NR	NR

Abbreviations: IG = intervention group; NR = not reported; PROMIS = Patient-Reported Outcomes Measurement Information System.

Appendix F Table 2. Test Accuracy of Screening Instruments to Detect Generalized Anxiety Disorder (KQ2)

Screening Test	Cutoff	Author, year	Sensitivity (95% CI)	Specificity (95% CI)	PPV (95% CI)	NPV (95% CI)	AUC (95% CI or SE)
GAD-2	≥1	Nath, 2018 ¹³²	1.0	0.60	0.11	1.0	NR
			(0.99, 1.0*)	(0.60, 0.61*)	(0.10, 0.12)*	(1.0, 1.0)*	
	≥2	Ahn, 2019 ¹³³	0.93	0.69	0.20	0.99	NR
			(0.86, 0.97)	(0.68, 0.69)	(0.62, 0.24)	(0.98, 1.0)	
		Kujanpaa, 2014 ¹³⁴	0.83	0.75	0.12	0.99	NR
			(0.36, 0.99)	(0.67, 0.82)	(0.05, 0.26)*	(0.95, 1.0)*	
		Spitzer, 2006 ²⁰	0.95	0.64	0.18	0.99	0.908
			(0.87, 0.98)	(0.64, 0.67)	(0.14, 0.22)*	(0.98, 1.0)*	(0.876, 0.940)
	≥3	Ahn, 2019 ¹³³	0.76	0.88	0.34	0.98	NR
			(0.66, 0.83)	(0.87, 0.88)	(0.27, 0.41)	(0.97, 0.99)	
		Kujanpaa, 2014 ¹³⁴	0.83	0.90	0.26	0.99	NR
			(0.36, 0.99)	(0.84, 0.95)	(0.12, 0.49)*	(0.96, 1.0)*	
		Nath, 2018 ¹³²	0.69	0.91	0.26	0.98	NR
			(0.64, 0.73*)	(0.90, 0.91*)	(0.23, 0.28)*	(0.98, 0.99*)	
		Spitzer, 2006 ²⁰	0.86	0.83	0.29	0.99	0.908
			(0.76, 0.93)	(0.80, 0.85)	(0.24, 0.36)*	(0.98, 0.99)*	(0.876, 0.940)
	≥4	Ahn, 2019 ¹³³	0.60	0.93	0.42	0.96	NR
			(0.50, 0.69)	(0.92, 0.94)	(0.34, 0.51)	(0.95, 0.98)	
		Kujanpaa, 2014 ¹³⁴	0.67	0.95	0.36	0.99	NR
			(0.22, 0.96)	(0.90, 0.98)	(0.15, 0.65)*	(0.95, 1.0)*	
GAD-7	≥5	Ahn, 2019 ¹³³	0.93	0.71	0.21	0.99	NR
			(0.86, 0.97)	(0.70, 0.71)	(0.17, 0.25)	(0.99, 1.0)	
		Kujanpaa, 2014 ¹³⁴	1.0	0.73	0.13	1.0	NR
			(0.54, 1.0)	(0.65, 0.80)	(0.06, 0.26)*	(0.96, 1.0)*	
		Spitzer, 2006 ²⁰	0.97	0.57	0.16	1.0	0.905
			(0.90, 1.0)	(0.53, 0.60)	(0.13, 0.19)*	(0.99, 1.0)*	(0.872, 0.938)
	≥6	Ahn, 2019 ¹³³	0.90	0.76	0.24	0.99	NR
			(0.82, 0.95)	(0.76, 0.77)	(0.20, 0.25)	(0.98, 1.0)	
		Kujanpaa, 2014 ¹³⁴	1.0	0.79	0.17	1.0	NR
			(0.54, 1.0)	(0.72, 0.86)	(0.08, 0.32)*	(0.97, 1.0)*	
		Spitzer, 2006 ²⁰	0.95	0.65	0.18	0.99	0.905
			(0.87, 0.98)	(0.61, 0.67)	(0.15, 0.22)*	(0.98, 1.0)*	(0.872, 0.938)
	≥7	Ahn, 2019 ¹³³	0.87	0.81	0.28	0.99	NR
			(0.78, 0.92)	(0.80, 0.82)	(0.23, 0.33)	(0.98, 0.99)	
		Kujanpaa, 2014 ¹³⁴	1.0	0.83	0.19	1.0	NR
			(0.54, 1.0)	(0.75, 0.88)	(0.09, 0.36)*	(0.97, 1.0)*	
		Spitzer, 2006 ²⁰	0.95	0.70	0.20	0.99	0.905

Appendix F Table 2. Test Accuracy of Screening Instruments to Detect Generalized Anxiety Disorder (KQ2)

Screening Test	Cutoff	Author, year	Sensitivity (95% CI)	Specificity (95% CI)	PPV (95% CI)	NPV (95% CI)	AUC (95% CI or SE)
			(0.87, 0.98)*	(0.67, 0.73)*	(0.17, 0.25)*	(0.98, 1.0)*	(0.872, 0.938)
	≥8	Ahn, 2019 ¹³³	0.81	0.84	0.31	0.98	NR
			(0.72, 0.99)	(0.84, 0.85)	(0.25, 0.36)	(0.97, 0.99)	
		Kujanpaa, 2014 ¹³⁴	0.83	0.88	0.23	0.99	NR
			(0.36, 0.99)	(0.82, 0.93)	(0.10, 0.43)*	(0.96, 1.0)*	
		Spitzer, 2006 ²⁰	0.92	0.76	0.24	0.99	0.905
			(0.83, 0.96)*	(0.73, 0.79*)	(0.19, 0.09)*	(0.96, 1.0)*	(0.872, 0.938)
	≥9	Ahn, 2019 ¹³³	0.78	0.87	0.34	0.98	NR
			(0.68, 0.85)	(0.86, 0.88)	(0.27, 0.40)	(0.97, 0.99)	
		Kujanpaa, 2014 ¹³⁴	0.83	0.94	0.36	0.99	NR
			(0.36, 0.99)	(0.89, 0.97)	(0.16, 0.61)*	(0.96, 1.0)*	
		Spitzer, 2006 ²⁰	0.90	0.79	0.26	0.99	0.905
			(0.82, 0.95)*	(0.76, 0.82*)	(0.21, 0.32)*	(0.98, 1.0)*	(0.872, 0.938)
	≥10	Ahn, 2019 ¹³³	0.72	0.89	0.36	0.97	NR
			(0.62, 0.80)	(0.88, 0.90)	(0.29, 0.43)	(0.96, 0.98)	
		Kujanpaa, 2014 ¹³⁴	0.67	0.95	0.36	0.99	NR
			(0.22, 0.96)	(0.90, 0.98)	(0.15, 0.65)*	(0.95, 1.0)*	
		Spitzer, 2006 ²⁰	0.89	0.82	0.29	0.99	0.905
			(0.80, 0.94)*	(0.79, 0.84*)	(0.23, 0.35)*	(0.98, 0.99)*	(0.872, 0.938)
	≥11	Ahn, 2019 ¹³³	0.70	0.92	0.41	0.97	NR
			(0.60, 0.78)	(0.91, 0.92)	(0.34, 0.49)	(0.96, 0.98)	
		Spitzer, 2006 ²⁰	0.82	0.85	0.31	0.98	0.905
			(0.72,0.89)*	(0.82, 0.87)*	(0.25, 0.38)*	(0.97, 0.99)*	(0.872, 0.938)
	≥12	Spitzer, 2006 ²⁰	0.73	0.89	0.35	0.98	0.905
			(0.61, 0.82)*	(0.87, 0.91)*	(0.28, 0.43)*	(0.96, 0.98)*	(0.872, 0.938)
	≥13	Spitzer, 2006 ²⁰	0.66	0.91	0.38	0.97	0.906 (NR)
			(0.54, 0.76)*	(0.89, 0.93)*	(0.30, 0.46)*	(0.96, 0.98)*	
	≥14	Spitzer, 2006 ²⁰	0.56	0.92	0.37	0.96	0.905
			(0.45, 0.67)*	(0.90, 0.94)*	(0.28, 0.46)*	(0.95, 0.97)*	(0.872, 0.938)
	≥15	Spitzer, 2006 ²⁰	0.48	0.95	0.42	0.96	0.905
			(0.37, 0.59)*	(0.93, 0.96)*	(0.32, 0.52)*	(0.94, 0.97)*	(0.872, 0.938)

^{*}Calculated.

Abbreviations: AUC = area under curve; CI = confidence interval; EPDS = Edinburgh Postnatal Depression Scale; GAD = generalized anxiety disorder; GAS = Geriatric Anxiety Scale; NR = not reported; NPV = negative predictive value; NR = not reported; PPV = positive predictive value; SE = standard error.

Appendix F Table 3. Test Accuracy of Screening Instruments to Detect Any Anxiety Disorder (KQ2)

Screening Test	Cutoff	Author, Year	Sensitivity (95% CI)	Specificity (95% CI)	PPV (95% CI)	NPV (95% CI)	AUC (95% CI or SE)
GAD-2	≥1	Ahn, 2019 ¹³³	0.83	0.55	0.30	0.93	NR
0,12 -		7, 20 .0	(0.78, 0.87)	(0.53, 0.56)	(0.26, 0.34)	(0.91, 0.95)	
		Austin, 2021 ¹³⁵	0.90	0.63	0.07	0.99	0.834
			(0.74, 0.96)*	(0.59, 0.66)*	(0.05, 0.10)*	(0.98, 1.0)*	
		Nath, 2018 ¹³²	0.70	0.64	0.27	0.92	NR
		,	(0.68, 0.73)*	(0.63, 0.65)*	(0.26, 0.29)*	(0.91, 0.93)*	
	≥2	Ahn, 2019 ¹³³	0.74	0.73	0.39	0.92	NR
			(0.69, 0.79)	(0.71, 0.74)	(0.34, 0.43)	(0.90, 0.94)	
		Austin, 2021 ¹³⁵	0.70	0.82	0.11	0.99	0.834
			$(0.52, 0.83)^*$	(0.80, 0.85)*	(0.08, 0.17)*	(0.98, 0.99)*	
		Kujanpaa, 2014 ¹³⁴	0.62	0.80	0.39	0.91	NR
			$(0.43, 0.78)^*$	$(0.72, 0.86)^*$	(0.26, 0.54)*	(0.84, 0.95)*	
		Spitzer, 2006 ²⁰	0.86	0.70	0.41	0.95	0.853
			(0.80, 0.90)	(0.67, 0.74)	(0.36, 0.46)*	(0.93, 0.97)*	(0.823, 0.883)
	≥3	Ahn, 2019 ¹³³	0.50	0.90	0.54	0.88	NR
			(0.44, 0.55)	(0.89, 0.91)	(0.47, 0.61)	(0.86, 0.90)	
		Austin, 2021 ¹³⁵	0.30	0.98	0.27	0.98	0.834
			(0.17, 0.48*)	(0.96, 0.98*)	(0.16, 0.45*)	(0.96, 0.98*)	
		Kujanpaa, 2014 ¹³⁴	0.38	0.93	0.53	0.88	NR
			(0.22, 0.57)*	(0.87, 0.96)*	(0.32, 0.73)*	(0.81, 0.92)*	
		Nath, 2018 ¹³²	0.26	0.91	0.36	0.87	NR
			(0.24, 0.29*)	(0.90, 0.92*)	(0.33, 0.39*)	(0.86, 0.87*)	
		Spitzer, 2006 ²⁰	0.65	0.88	0.57	0.91	0.853
			(0.57, 0.71)	(0.85, 0.90)	(0.50, 0.63)*	(0.89, 0.93)*	(0.823, 0.883)
	≥4	Kujanpaa, 2014 ¹³⁴	0.27	0.97	0.64	0.86	NR
			(0.14, 0.46)*	(0.92, 0.99)*	(0.35, 0.85)*	(0.80, 0.91)*	
GAD-7	≥1	Makulowich, 2018 ¹³⁶	0.94	0.47	0.50	0.93	0.80
			(0.70, 1.0)	(0.30, 0.65)	(0.42, 0.58)	(0.66, 0.99)	(0.67, 0.90)
	≥2	Makulowich, 2018 ¹³⁶	0.88	0.59	0.54	0.89	0.80
			(0.62, 0.98)	(0.41, 0.75)	(0.43, 0.65)	(0.69, 0.97)	(0.67, 0.90)
		Vasiliadis, 2015 ¹³⁷	0.92	0.25	0.17	0.95	0.695 (NR)
			(0.88, 0.95)*	(0.23, 0.27)*	(0.15, 0.20)*	(0.92, 0.97)*	
	≥3	Makulowich, 2018 ¹³⁶	0.69	0.71	0.57	0.80	0.80
		407	(0.42, 0.89)	(0.52, 0.85)	(0.42, 0.71)	(0.65, 0.90)	(0.67, 0.90)
		Vasiliadis, 2015 ¹³⁷	0.87	0.35	0.19	0.94	0.695 (NR)
		400	(0.82, 0.90)*	(0.33, 0.37)*	(0.17, 0.21)*	(0.92, 0.96)*	
	≥4	Ahn, 2019 ¹³³	0.78	0.66	0.35	0.93	NR

Appendix F Table 3. Test Accuracy of Screening Instruments to Detect Any Anxiety Disorder (KQ2)

Screening Test	Cutoff	Author, Year	Sensitivity (95% CI)	Specificity	PPV (95% CI)	NPV (95% CI)	AUC (95% CI or SE)
Test			(0.72, 0.83)	(95% CI) (0.65, 0.68)	(0.31, 0.39)	(0.91, 0.95)	(95% CI OI 3E)
		Austin, 2021 ¹³⁵	0.80	0.71	0.08	0.99	0.818 (NR)
		Austin, 2021	(0.63, 0.90)*	(0.68, 0.73)*	(0.06, 0.12)*	(0.98, 1.0*)	0.010 (1414)
		Makulowich, 2018 ¹³⁶	0.62	0.88	0.75	0.81	0.80
		Wakulowidii, 2010	(0.35, 0.85)	(0.72, 0.97)	(0.52, 0.89)	(0.69, 0.89)	(0.67, 0.90)
		Vasiliadis, 2015 ¹³⁷	0.80	0.46	0.20	0.93	0.695 (NR)
		Vacinatio, 2010	(0.75, 0.85)*	(0.43, 0.49)*	(0.18, 0.23)*	(0.91, 0.95)*	0.000 (1111)
	≥5	Ahn, 2019 ¹³³ 4849	0.72	0.74	0.40	0.92	NR
		7 1111, 2010	(0.67, 0.78)	(0.73, 0.76)	(0.35, 0.44)	(0.90, 0.94)	
		Austin, 2021 ¹³⁵	0.67	0.80	0.10	0.99	0.818 (NR)
		7 (404), 2021	(0.49, 0.81)*	(0.77, 0.82)*	(0.06, 0.14)*	(0.98, 0.99)*	0.010 (1111)
GAD-7	1	Kujanpaa, 2014 ¹³⁴	0.81	0.81	0.47	0.95	NR
continued			(0.62, 0.91)*	(0.73, 0.87)*	(0.33, 0.61)*	(0.89, 0.98)*	
		Spitzer, 2006 ²⁰	0.90	0.63	0.37	0.96	0.864
			(0.85, 0.94)	(0.60, 0.66)	(0.33, 0.42)*	(0.94, 0.98)*	(0.835, 0.892)
		Vasiliadis, 2015 ¹³⁷	0.71	0.57	0.22	0.92	0.695 (NR)
		,	(0.65, 0.76)*	(0.54, 0.59)*	(0.19, 0.25)*	(0.90, 0.94)*	,
	≥6	Ahn, 2019 ¹³³	0.66	0.80	0.43	0.91	NR
			(0.60, 0.72)	(0.78, 0.81)	(0.38, 0.49)	(0.89, 0.93)	
		Austin, 2021 ¹³⁵	0.57	0.87	0.12	0.98	0.818 (NR)
			(0.39, 0.73)*	(0.84, 0.89)*	(0.08, 0.19)*	$(0.97, 0.99)^*$	
		Kujanpaa, 2014 ¹³⁴	0.77	0.87	0.56	0.95	NR
			(0.58, 0.89)*	(0.80, 0.92)*	$(0.40, 0.70)^*$	$(0.89, 0.98)^*$	
		Makulowich, 2018 ¹³⁶	0.38	0.91	0.70	0.72	0.80
			(0.16, 0.65)	(0.76, 0.98)	(0.41, 0.89)	(0.64, 0.79)	(0.67, 0.90)
		Spitzer, 2006 ²⁰	0.85	0.71	0.42	0.95	0.864
			(0.79, 0.90)	(0.68, 0.74)	(0.37, 0.47)*	(0.93, 0.97)*	(0.835, 0.892)
		Vasiliadis, 2015 ¹³⁷	0.56	0.70	0.24	0.90	0.695 (NR)
			(0.50, 0.62)*	(0.68, 0.72)*	(0.21, 0.28)*	(0.88, 0.92)*	
	≥7	Ahn, 2019 ¹³³	0.61	0.84	0.47	0.90	NR
			(0.55, 0.66)	(0.83, 0.86)	(0.41, 0.53)	(0.88, 0.92)	
		Austin, 2021 ¹³⁵	0.43	0.93	0.16	0.98	0.818 (NR)
		404	(0.27, 0.61)*	(0.91, 0.94)*	(0.10, 0.26)*	(0.97, 0.99)*	
		Kujanpaa, 2014 ¹³⁴	0.69	0.90	0.58	0.93	NR
		400	(0.50, 0.83)*	(0.83, 0.94)*	(0.41, 0.74)*	(0.87, 0.97)*	
		Makulowich, 2018 ¹³⁶	0.31	0.94	0.75	0.71	0.80
			(0.11, 0.59)	(0.80, 0.99)	(0.39, 0.93)	(0.63, 0.77)	(0.67, 0.90)

Appendix F Table 3. Test Accuracy of Screening Instruments to Detect Any Anxiety Disorder (KQ2)

Screening Test	Cutoff	Author, Year	Sensitivity (95% CI)	Specificity (95% CI)	PPV (95% CI)	NPV (95% CI)	AUC (95% CI or SE)
		Spitzer, 2006 ²⁰	0.80	0.76	0.45	0.94	0.864
			(0.74, 0.86)	(0.73, 0.79)	(0.39, 0.50)*	(0.92, 0.96)*	(0.835, 0.892)
		Vasiliadis, 2015 ¹³⁷	0.42	0.83	0.30	0.89	0.695 (NR)
		,	(0.36, 0.48*)	(0.81, 0.85*)	(0.25, 0.35)*	(0.88, 0.91)*	, ,
	≥8	Ahn, 2019 ¹³³	0.56	0.88	0.52	0.90	NR
			(0.51, 0.62)	(0.86, 0.89)	(0.45, 0.58)	(0.88, 0.92)	
		Kujanpaa, 2014 ¹³⁴	0.54	0.94	0.64	0.91	NR
			(0.35, 0.71)*	(0.88, 0.97)*	(0.43, 0.80)*	(0.84, 0.95)*	
		Spitzer, 2006 ²⁰	0.77	0.82	0.51	0.94	0.864
			(0.70, 0.82)	(0.80, 0.85)	(0.45, 0.57*	(0.92, 0.95)*	(0.835, 0.892)
		Vasiliadis, 2015 ¹³⁷	0.30	0.91	0.36	0.88	0.695 (NR)
			(0.25, 0.36)*	(0.89, 0.92)*	$(0.30, 0.43)^*$	(0.87, 0.90)*	
	≥9	Kujanpaa, 2014 ¹³⁴	0.50	0.99	0.93	0.90	NR
			(0.32, 0.68)	(0.96, 1.0)*	$(0.69, 0.99)^*$	(0.84, 0.94)*	
		Makulowich, 2018 ¹³⁶	0.25	0.94	0.70	0.69	0.80
			(0.07, 0.52)	(0.80, 0.99)	(0.33, 0.92)	(0.62, 0.75)	(0.67, 0.90)
		Spitzer, 2006 ²⁰	0.73	0.85	0.54	0.93	0.864
			(0.66, 0.80)	(0.83, 0.88)	(0.48, 0.60)*	(0.91, 0.94)*	
GAD-7	≥10	Austin, 2021 ¹³⁵	0.27	0.98	0.33	0.98	0.818 (NR)
continued			(0.14, 0.44)*	(0.97, 0.99)*	(0.18, 0.53)*	(0.96, 0.98)*	
		Kujanpaa, 2014 ¹³⁴	0.42	1.0	1.0	0.89	NR
			(0.26, 0.61)*	(0.97, 1.0)*	(0.74, 1.0)*	(0.83, 0.93)*	
		Spitzer, 2006 ²⁰	0.68	0.88	0.58	0.92	0.864
			(0.60, 0.74)	(0.85, 0.90)	(0.51, 0.64)*	(0.90, 0.94)*	(0.835, 0.892)
	≥13	Makulowich, 2018 ¹³⁶	0.12	0.97	0.70	0.66	0.80
			(0.02, 0.38)	(0.85, 1.0)	(0.19, 0.96)	(0.62, 0.70)	(0.67, 0.90)
	≥14	Makulowich, 2018 ¹³⁶	0.06	1.0	1.0	0.66	0.80
			(0.002, 0.30)		(0.21, 1.0*)	(0.63, 0.68)	(0.67, 0.90)
	≥21	Makulowich, 2018 ¹³⁶	0.00	1.0	NA	0.64	0.80
			(0.0, 0.21)	(0.90, 1.0)		(0.64, 0.64)	(0.67, 0.90)
GAS	>9	Gould, 2014 ¹³⁸	0.60	0.75	0.19	0.95	NR
			(0.31, 0.83)*	(0.66, 0.82)*	(0.09, 0.36)*	(0.88, 0.98)*	
	>10	Gould, 2014 ¹³⁸	0.50	0.82	0.22	0.94	NR
			(0.24, 0.76)*	(0.73, 0.88)*	(0.10, 0.42)*	(0.87, 0.98)*	
	>12	Gould, 2014 ¹³⁸	0.50	0.83	0.23	0.94	NR
			(0.24, 0.76)*	(0.74, 0.89)*	(0.10, 0.44)*	(0.87, 0.98)*	
	>13	Gould, 2014 ¹³⁸	0.50	0.84	0.24	0.94	NR

Appendix F Table 3. Test Accuracy of Screening Instruments to Detect Any Anxiety Disorder (KQ2)

Screening Test	Cutoff	Author, Year	Sensitivity (95% CI)	Specificity (95% CI)	PPV (95% CI)	NPV (95% CI)	AUC (95% CI or SE)
			(0.24, 0.76)*	(0.76, 0.90)*	(0.11, 0.45)*	(0.88, 0.98)*	
	>14	Gould, 2014 ¹³⁸	0.50	0.88	0.29	0.95	NR
			$(0.24, 0.76)^*$	$(0.80, 0.93)^*$	(0.13, 0.53)*	$(0.88, 0.98)^*$	
	>15	Gould, 2014 ¹³⁸	0.50	0.89	0.31	0.95	NR
			$(0.24, 0.76)^*$	(0.81, 0.94)*	(0.14, 0.56)*	$(0.88, 0.98)^*$	
	>16	Gould, 2014 ¹³⁸	0.40	0.94	0.40	0.94	NR
			(0.17, 0.69)*	(0.88, 0.97)*	(0.17, 0.69)*	(0.88, 0.97)*	
EPDS -	≥4	Austin, 2021 ¹³⁵	0.73	0.71	0.07	0.99	0.809
Anxiety			(0.56, 0.86)*	(0.68, 0.74)*	(0.05, 0.11)*	(0.98, 0.99)*	
Subscale	≥5	Austin, 2021 ¹³⁵	0.70	0.84	0.12	0.99	0.809
			$(0.52, 0.83)^*$	(0.81, 0.86)*	(0.08, 0.18)*	$(0.98, 0.99)^*$	
		Matthey, 2013 ¹³⁹	0.54	NR	NR	NR	NR
			(0.38, 0.70)				
	≥6	Austin, 2021 ¹³⁵	0.40	0.93	0.16	0.98	0.809
			(0.24, 0.58)*	(0.92, 0.95)*	(0.10, 0.26)*	(0.97, 0.99)*	

^{*} Calculated.

Abbreviations: AUC = area under curve; CI = confidence interval; GAD = generalized anxiety disorder; GAS = Geriatric Anxiety Scale; EPDS = Edinburgh Postnatal Depression Scale; NR = not reported; NPV = negative predictive value; PPV = positive predictive value; SE = standard error.

Appendix F Table 4. Test Accuracy of Screening Instruments to Detect Panic Disorder (KQ2)

Screening Test	Cutoff	Author, year	Sensitivity (95% CI)	Specificity (95% CI)	PPV (95% CI)	NPV (95% CI)	AUC (95% CI or SE)
GAD-2	≥2	Kujanpaa, 2014 ¹³⁴	0.50	0.74	0.10	0.95	NR
			(0.19, 0.81)	(0.66, 0.81)	(0.04, 0.21)*	(0.90, 0.98)*	
		Spitzer, 2006 ²⁰	0.91	0.63	0.15	0.99	0.848
		' '	(0.81, 0.97)	(0.60, 0.66)	(0.12, 0.19)*	(0.98, 1.0)*	(0.805, 0.891)
	≥3	Kujanpaa, 2014 ¹³⁴	0.30	0.89	0.17	0.95	NR
			(0.07, 0.65)	(0.82, 0.93)	(0.06, 0.39)*	(0.89, 0.97)*	
		Spitzer, 2006 ²⁰	0.76	0.81	0.23	0.98	0.848
		'	(0.64, 0.85)	(0.79, 0.84)	(0.18, 0.29)*	(0.97, 0.99)*	(0.805, 0.891)
	≥4	Kujanpaa, 2014 ¹³⁴	0.20	0.94	0.20	0.94	NR
			(0.03, 0.56)	(0.88, 0.97)	(0.06, 0.51)*	(0.89, 0.97)*	
GAD-7	≥5	Kujanpaa, 2014 ¹³⁴	0.70	0.73	0.16	0.97	NR
			(0.35, 0.94)	(0.65, 0.80)	(0.08, 0.29)*	(0.93, 0.99)*	
≥6		Spitzer, 2006 ²⁰	0.94	0.56	0.14	0.99	0.847
		' '	(0.85, 0.98)	(0.53, 0.59)	(0.11, 0.17)*	(0.98, 1.0)*	(0.802, 0.891)
	≥6	Kujanpaa, 2014 ¹³⁴	0.70	0.79	0.19	0.97	NR
		, , ,	(0.35, 0.93)	(0.72, 0.86)	(0.10, 0.35)*	(0.92, 0.99)*	
		Spitzer, 2006 ²⁰	0.88	0.64	0.15	0.99	0.847
		,	(0.78, 0.95)	(0.60, 0.67)	(0.12, 0.19)*	(0.97, 0.99)*	(0.802, 0.891)
	≥7	Kujanpaa, 2014 ¹³⁴	0.60	0.82	0.15	0.97	NR
			(0.26, 0.88)	(0.75, 0.88)	(0.07, 0.28)*	(0.92, 0.99)*	
		Spitzer, 2006 ²⁰	0.83	0.69	0.16	0.98	0.847
		' '	(0.72, 0.91)	(0.66, 0.72)	(0.13, 0.21)*	(0.97, 0.99)*	(0.802, 0.891)
	≥8	Kujanpaa, 2014 ¹³⁴	0.40	0.87	0.18	0.95	NR
			(0.12, 0.74)	(0.80, 0.92)	(0.07, 0.39)*	(0.90, 0.98)*	
		Spitzer, 2006 ²⁰	0.82	0.75	0.19	0.98	0.847
			(0.70, 0.90)	(0.72, 0.78)	(0.15, 0.24)	(0.97, 0.99)*	(0.802, 0.891)
	≥9	Kujanpaa, 2014 ¹³⁴	0.4	0.93	0.29	0.96	NR
			(0.12, 0.74)	(0.87, 0.97)	(0.12, 0.55)*	(0.91, 0.98)*	
		Spitzer, 2006 ²⁰	0.79	0.78	0.21	0.98	0.847
		,	(0.67, 0.88)	(0.75, 0.80)	(0.16, 0.26)*	(0.97, 0.99)*	(0.802, 0.891)
	≥10	Kujanpaa, 2014 ¹³⁴	0.40	0.95	0.36	0.96	NR
			(0.12, 0.74)	(0.90, 0.98)	(0.15, 0.65)*	(0.91, 0.98)*	
		Spitzer, 2006 ²⁰	0.74	0.81	0.22	0.98	0.847
		. ,	(0.62, 0.84)	(0.78, 0.83)	(0.17, 0.28)*	(0.96, 0.99)	(0.802, 0.891)
PHQ-PD	5**	Spitzer, 1999 ¹⁵	0.81	0.99	NR	NR	NR
•		' '	(0.69, 0.93)	(0.98 1.0)			

^{*} Calculated.

Appendix F Table 4. Test Accuracy of Screening Instruments to Detect Panic Disorder (KQ2)

** "Yes" to all 5 items.

Abbreviations: AUC = area under curve; CI = confidence interval; GAD = generalized anxiety disorder assessment; NR = not reported; NPV = negative predictive value; PHQ-PD = Patient Health Questionnaire – Panic Disorder; PPV = positive predictive value; SE = standard error.

Appendix F Table 5. Test Accuracy of Screening Instruments to Detect Social Anxiety Disorder (KQ2)

Screening Test	Cutoff	Author, year	Sensitivity (95% CI)	Specificity (95% CI)	PPV (95% CI)	NPV (95% CI)	AUC (95% CI or SE)
GAD-2	≥2	Spitzer, 2006 ²⁰	0.85	0.62	0.13	0.98	0.827
			(0.73, 0.93)	(0.59, 0.65)	(0.10, 0.17)*	(0.97, 0.99)*	(0.773, 0.881)
	≥3	Spitzer, 2006 ²⁰	0.70	0.81	0.20	0.98	0.827
			(0.57, 0.81)	(0.78, 0.83)	(0.15, 0.25)*	(0.96, 0.98)*	(0.773, 0.881)
GAD-7	≥5	Spitzer, 2006 ²⁰	0.88	0.55	0.12	0.99	0.833
			(0.77, 0.95)	(0.52, 0.59)	(0.09, 0.15)*	(0.97, 0.99)*	(0.780, 0.886)
	≥6	Spitzer, 2006 ²⁰	0.87	0.63	0.13	0.99	0.833
			(0.75, 0.94)	(0.60, .66)	(0.10, 0.17)*	(0.97, 0.99)*	(0.780, 0.886)
	≥7	Spitzer, 2006 ²⁰	0.85	0.69	0.15	0.99	0.833
			(0.73, .92)	(0.66, 0.72)	(0.12, 0.20)*	(0.97, 0.99)*	(0.780, 0.886)
	≥8	Spitzer, 2006 ²⁰	0.78	0.74	0.17	0.98	0.833
			(0.66, 0.88)	(0.71, 0.77)	(0.13, 0.21)	(0.97, 0.99)*	(0.780, 0.886)
	≥9	Spitzer, 2006 ²⁰	0.77	0.77	0.18	0.98	0.833
			(0.64, 0.87)	(0.74, 0.80)	(0.14, 0.23)*	(0.97, 0.99)*	(0.780, 0.886)
	≥10	Spitzer, 2006 ²⁰	0.72	0.80	0.19	0.98	0.833
			(0.59, 0.83)	(0.77, 0.83)	(0.15, 0.25)*	(0.96, 0.99)*	(0.780, 0.886)

^{*} Calculated.

Abbreviations: AUC = area under curve; CI = confidence interval; GAD = Generalized Anxiety Disorder assessment; NPV = negative predictive value; PPV = positive predictive value; SE = standard error.

Author, Year	Mean Age (Range), years	% Women*	Education	Other SES	Race or Ethnicity	BL MH status
Burger, 2020 ¹⁴⁰	32.8 (NR)	100 (Pregnant)	High school grad: NR College grad: NR	Employed: NR Single: 8.1 Other SES: SES: Low: 35.1% Moderate: 25.2% High: 39.7%	Black: 4.1 Latinx: NR Asian/AA: NR Native Am/AN: NR White: NR	Depressive disorder: 8.2% Anxiety disorder: 30.1% Antidepressants: 1.4%
Clark, 2022 ¹⁴¹	32.2 (18-65)	52	High school grad: 21 College grad: NR	Employed: 76 Single: NR Other SES: NR	Black: NR Latinx: NR Asian/AA: NR Native Am/AN: NR White: 88	MDD: 30%
Corpas, 2021 ¹⁴²	39.6 (18-65)	68.6	<high 23.8<br="" grad:="" school="">High school grad: 53.4 College grad: 22.9</high>	Employed: 40 Single: NR Other SES: NR	Black: NR Latinx: NR Asian/AA: NR Native Am/AN: NR White: NR	MDD: 81.9%
Fletcher, 2005 ¹⁴³	39 (16-70)	77	High school grad: NR College grad: 13	Employed: 80 Single: 17 Other SES: NR	Black: 0 Latinx: 0 Asian/AA: 0 Native Am/AN: 0 White: 100	NR
Gensichen, 2019 ¹⁴⁴	46.2 (NR)	74	High school grad: NR College grad: NR	Employed: 62.5 Single: NR Other SES: Edu (yrs, median): 10	Black: NR Latinx: NR Asian/AA: NR Native Am/AN: NR White: NR	Antidepressants: 54.6%
Graham, 2020 ¹⁴⁵	42.3 (18+)	82	High school grad: 9 College grad: 41	Employed: 73 Single: 29 Other SES: Household income (median): \$42K; Insurance: 75% private, 18% Medicaid, 13% Medicare	Black: 32 Latinx: 7 Asian/AA: 1 Native Am/AN: 1 White: 65	Screen positive on PHQ-9: 83.6% Screen positive on GAD-7: 89.7%

Author, Year	Mean Age (Range), years	% Women*	Education	Other SES	Race or Ethnicity	BL MH status
Kendrick, 2005 ¹⁴⁶	35 (18-64)	70	High school grad: NR College grad: NR	Employed: 70 Single: 32 Other SES: NR	Black: NR Latinx: NR Asian/AA: NR Native Am/AN: NR White: 96	Depressive disorder: 33.2% Mixed anxiety disorder and depressive disorder, SAD, PD, or agoraphobia: 42.1%
King, 2000 ¹⁴⁷	37.5 (18-79)	77.2	High school grad: NR College grad: NR	Employed: NR Single: NR Other SES: OPCS Social classes I to III- Non-manual: 70.8%; III-Manual to V: 29.2%	Black: NR Latinx: NR Asian/AA: NR Native Am/AN: NR White: 90.8	Depressive disorder: 62.3% Mixed depression and anxiety, PD, or SAD: 34.7% Antidepressants: 0%
Lam, 2010 ¹⁴⁸	72 (60+)	58.7	High school grad: NR College grad: NR	Employed: NR Single: NR Other SES: 28.9% professional or skilled, 71.1% semi- or un-skilled occupation	Black: NR Latinx: NR Asian/AA: NR Native Am/AN: NR White: NR	NR
Lang, 2006 ¹⁴⁹	46.6 (18+)	53.2	High school grad: NR College grad: NR	Employed: NR Single: 29 Other SES: Household income: ≤\$15,000: 45%; \$15,001- 30,000: 13%; \$30,001-45,000: 19%, >\$45,001: 23%	Black: 8 Latinx: 24 Asian/AA: NR Native Am/AN: NR White: 79	MDD: 67.7%
Linden, 2005 ¹⁵⁰	43.3 (18-65)	83.3	High school grad: NR College grad: NR	Employed: NR Single: NR Other SES: NR	Black: NR Latinx: NR Asian/AA: NR Native Am/AN: NR	Antidepressants: 0%

Author, Year	Mean Age (Range), years	% Women*	Education	Other SES	Race or Ethnicity	BL MH status
					White: NR	
Nordgren, 2014 ¹⁵¹	36.5 (19-68)	63	High school grad: 27 College grad: 41	Employed: 47 Single: 29 Other SES: NR	Black: NR Latinx: NR Asian/AA: NR Native Am/AN: NR White: NR	NR
O'Mahen, 2022 ¹⁵²	31.5 (18+)	100 (Pregnant)	High school grad: 11.4 College grad: 30.7	Employed: NR Single: 12.3 Other SES: NR	Black: 4.5 Latinx: 0 Asian/AA: 9.6 Native Am/AN: 0 White: 63.2	GAD-7 7+: 100%
Proudfoot, 2004 ¹⁵³	43.5 (18-75)	73.7	High school grad: 22.6 College grad: 22.3	Employed: 59.8 Single: 24.8 Other SES: NR	Black: 3.6 Latinx: NR Asian/AA: 1.1 Native Am/AN: NR White: 80.3	Diagnosis of depression: 85.4% Diagnosis of any anxiety disorder: 66.1%
Rollman, 2018 ¹⁵⁴	42.7 (18-75)	79.8	High school grad: NR College grad: 47.3	Employed: 69.9 Single: NR Other SES: NR	Black: 16.5 Latinx: NR Asian/AA: NR Native Am/AN: NR White: 81.8	MDD: 84.8% Depression or anxiety med in past year: 77.3%
Roy-Byrne, 2010 ¹⁵⁵	43.5 (18-75)	71.1	High school grad: 16.5 College grad: NR	Employed: NR Single: NR Other SES: NR	Black: 11.5 Latinx: 19.5 Asian/AA: NR Native Am/AN: NR White: 56.6	MDD: 64.5%
Schreuders, 2007 ¹⁵⁶	52.8 (18+)	70.8	High school grad: NR College grad: NR	Employed: NR Single: NR Other SES: Edu Level: Low: 22.3%; Medium: 30%; High: 40%	Black: NR Latinx: NR Asian/AA: NR Native Am/AN: NR White: NR	NR
Seekles, 2011 ¹⁵⁷	50.6 (18-65)	66.7	High school grad: NR College grad: NR	Employed: 57.4 Single: NR Other SES: NR	Black: NR Latinx: NR Asian/AA: NR	Depressive disorder: 56.5% Any anxiety disorder:

Author, Year	Mean Age (Range), years	% Women*	Education	Other SES	Race or Ethnicity	BL MH status
					Native Am/AN: NR White: NR	92.6%
Stanley, 2009 ¹⁵⁸	66.9 (60+)	78.4	High school grad: NR College grad: NR	Employed: 35.8 Single: 1.49 Other SES: Retired: 55.2%; Widowed: 13.4%	Black: 18.7 Latinx: 8.2 Asian/AA: 2.2 Native Am/AN: NR White: 70.2	Presence of coexistent diagnosis of any depression: 44.8% GAD with or without comorbid depression or other anxiety disorder: 100% Antidepressants: 31%
Stanley, 2014 ¹⁵⁹	66.9 (60+)	53.4	High school grad: NR College grad: NR	Employed: 35.4 Single: NR Other SES: Edu (yrs, mean): 15.5; Income: 60K: 26.9%	Black: 17.9 Latinx: 10.8 Asian/AA: 1.4 Native Am/AN: 0.4 White: 78.9	Depressive disorder: 38.6% GAD with or without comorbid depression or other anxiety disorder: 100% Antidepressants: 54.7%
Suchan, 2022 ¹⁶⁰	30.8 (18+)	100 (Postpartum)	High school grad: 18 College grad: 33	Employed: 85 Single: 3 Other SES: Family annual income, USD (%): 10K-24,999: 2 25K-49K: 12 50K-74K: 12 75K-99K: 18 100K-149K: 33 150K+: 17	Black: 0 Latinx: 0 Asian/AA: 0 Native Am/AN: 8 White: 85	On psychological medication (NOS): 40%
Sundquist, 2015 ¹⁶¹	41.5 (20-64)	85.4	High school grad: NR College grad: NR	Employed: NR Single: 19.0 Other SES: NR	Black: NR Latinx: NR Asian/AA: NR Native Am/AN: NR White: NR	Antidepressants: 35%
Torres-	67.8 (60+)	72.1	High school grad: 37.7	Employed: NR	Black: NR	MDD: 54.1%

Author, Year	Mean Age (Range), years	% Women*	Education	Other SES	Race or Ethnicity	BL MH status
Platas, 2019 ¹⁶²			College grad: 33.3	Single: 50.8 Other SES: NR	Latinx: NR Asian/AA: NR Native Am/AN: NR White: 60.7	Anxiety disorder: 57.4% Antidepressants: 45.9% Alcohol consumption: 32.8%
Vera, 2021 ¹⁶³	40.8 (18-64)	86.7	<high 29.9<br="" grad:="" school="">High school grad: NR College grad: NR</high>	Employed: 41.1 Single: NR Other SES: NR	Black: NR Latinx: 100 Asian/AA: NR Native Am/AN: NR White: NR	NR

^{*}Gender was not reported in studies of perinatal patients so participants are counted as women, recognizing that there may be some individuals who do not identify as women; non-binary/gender non-conforming categories were not reported in any studies.

Abbreviations: AA = Asian American; AN = Alaska Native; BL = baseline; GAD = Generalized Anxiety Disorder assessment; MDD = major depressive disorder; MH = mental health; NR = not reported; OPCS = Office of Population Censuses and Surveys; PD = panic disorder; PHQ = Patient Health Questionnaire; SAD = social anxiety disorder; SES = socioeconomic status.

Author, Year	IG	Intervention detail	Adherence	Acceptability
Burger, 2020 ¹⁴⁰	IG1	The treatment protocol consisted of 10-14 individual sessions, of which 6-10 were intended to be delivered during pregnancy. Sessions were scheduled from 20 weeks' gestation up to 3 months postpartum; the exact timing of the sessions was planned on the basis of shared decision making with the participant. The treatment encompassed several optional modules, with evidence-based CBT interventions focusing on the treatment of anxiety disorders (exposure, response prevention and cognitive-challenging work), depressive disorders (additional behavioral activation), or trauma and PTSD (exposure, imagery, and rescripting). In addition, the overall focus was on identifying and changing dysfunctional cognitions and beliefs. Each session also addressed pregnancy-related cognitions and attitudes, and selected evidence-based CBT interventions for specific anxiety and depressive disorders and PTSD were offered. All sessions were structured, explaining the rationale and giving and discussing homework assignments. A treatment manual is available on request.	NR	NR
Clark, 2022 ¹⁴¹	IG1	The protocol allowed up to 14 weekly (90-min) face-to-face therapy sessions and 3 booster sessions in the first 3 months of followup. Several procedures (therapist manual & video illustrations available at www.oxcadatresources.com) were used to reverse maintaining factors identified in Clark and Wells model of social phobia. These include: (a) an individualized version of Clark and Wells model; (b) experiential exercises to demonstrate the adverse effects of self-focused attention and safety behaviors; (c) systematic training in externally focused attention; (d) video feedback for restructuring distorted self-imagery; (e) surveys of other peoples' attitudes to issues (such as blushing) that concern patients; (f) behavioral experiments in which patients test pre-specified negative predictions while dropping their safety behaviors and focusing externally; (g) decatastrophizing exercises; and (h) techniques (discrimination training and memory rescripting) for reducing the impact of early socially traumatic memories. Therapists frequently conducted behavioral experiments in therapy sessions, some of which were outside of the office.	Patients attended 12.8 (SD = 2.1) weekly treatment sessions (18.4 therapist hours) and 2.3 (SD = 0.9) booster sessions (2.8 therapist hours). Total number of within-session behavioral experiments was 13.5 (SD = 6.1)	NR

Author, Year	IG	Intervention detail	Adherence	Acceptability
Clark, 2022 ¹⁴¹	IG2	In iCT-SAD, all the CT-SAD procedures were delivered within an internet program. The program comprises 8 core modules that patients complete in the first two weeks. Thereafter treatment is personalized with 16 additional modules on specific fearful beliefs or problems being available, depending on patients' concerns. iCT-SAD includes secure video conferencing with recording functionality to support conducting the self-focused attention and safety behavior experiment and video feedback, as well as practicing giving presentations to a virtual audience. Within module video clips illustrate how to set up and conduct behavioral experiments for particular fearful concerns. Patients were encouraged to do several behavioral experiments each week. Therapists scheduled short weekly phone calls with patients to review progress, assign new modules, deepen learning, and plan behavioral experiments. Summaries of calls were sent via the iCT-SAD secure messaging system, which was also used to provide encouragement and suggestions as appropriate. Reminders for behavioral experiments and questionnaire completion could be sent by within program SMS. The core modules were released to all patients.	On average 8.6 (range, 0 to 12) additional modules were released. 81% of released modules were completed. Patients logged into the program for a total of 43.9 hrs (SD = 24.2) and recorded 21.7 (SD = 18.6) completed behavioral experiments. Prior to the 14-week assessment, therapists had a mean of 12.4 (SD, 3.2) short weekly phone calls with their patients (2.8 h in total) and a mean of 2.5 (SD, 1.4) video calls (1.3 h in total), giving a total of 4.1 h of live therapist-patient contact. They sent an average of 38.2 (SD, 22.1) secure messages and 10.7 (SD, 12.2) SMS texts. Total estimated time spent supporting patients was 6.8 h up to week 14, with an additional 1 h during the booster period.	NR
Corpas, 2021 ¹⁴²	IG1	Brief Group Transdiagnostic Psychotherapy: Experimental treatment that consisted of one session of 1 hour per week for 8 weeks delivered by clinical psychologists in Primary Care centers of Cordoba (Spain). The groups were formed of 8-12 patients per group (10 on average) who were	With the objective of ensuring adherence to the psychological treatment, participants	NR

Author, Year	IG	Intervention detail	Adherence	Acceptability
		randomly assigned and statistically homogeneous in variables of sociodemographic characteristics. This intervention was designed according to a brief adaptation of the UP for the transdiagnostic approach of emotional disorders (EDs), in which every session corresponds to a different module of the UP. We compressed and selected the more relevant aspects of those modules that originally had more than one session. The UP was developed with the intention that it could be delivered in both individual and group formats, but most of the research conducted to date is focused on an individual format. However, we followed the instructions of previous studies to design our intervention in a group format.	were only allowed to absent themselves to one of the therapeutic sessions to be finally included in the study.	
Fletcher, 2005 ¹⁴³	IG1	Patients on a waiting list for psychological therapy services were given a pocket-sized self-help manual called "A Handy Guide to Managing Depression and Anxiety: What Should I Do? (Kennedy and Lovell, 2002). Part 1 gives general advice about lifestyle, professional help and treatments available for anxiety and depression. Part 2 uses cognitive behavioral techniques to help the reader identify and change the thoughts and behaviors that lead to negative emotional states. This second part helps the reader to recognize thoughts, physical symptoms, and behavior, and also to identify problems and set goals. The second part also teaches self-help interventions such as behavioral activation, relaxation, problem solving, exposure and cognitive therapy. The patients were given a brief description of the book and advised to read it at their own pace.	Most participants reported that they had read most of the book.	All parts of the book being rated as useful or highly useful by over 50% of the patients (except for "evaluating your progress" for which several patients gave feedback that 12 weeks was too soon to evaluate progress).
Gensichen, 2019 ¹⁴⁴	IG1	Intervention group patients received a therapy companion book, providing information about psychoeducation and how to perform the exercises, as well as exposure log sheets. Four structured GP visits were scheduled in a 23-week period; during the first 3 visits, an introduction into the CBT elements was given. Starting from the second GP visit, patients were encouraged to independently perform anxiety exposure exercises at least twice a week. To ensure current symptoms of anxiety are monitored at regular intervals and to enhance treatment adherence, checklist-based telephone monitoring was carried out by a nurse of the GP practice. In case of suboptimal monitoring results, the general practitioners could arrange for additional patient contacts and/or adaptions to be made to the	65% of participants received all 4 sessions, 76% received at least the first 3 sessions, 84% received at least the first 2 sessions, and 9% received 0 sessions.	NR

Author, Year	IG	Intervention detail	Adherence	Acceptability
		exercise plan.		
Graham, 2020 ¹⁴⁵	IG1	The intervention was delivered over 8 weeks using the coach-supported IntelliCare platform. IntelliCare is a suite of mobile apps available on iPhone and Android operating systems. The Hub app organized the user experience by supporting access to clinically focused IntelliCare apps, providing a library of psychoeducational material, and administering a weekly symptom assessment. In this study, participants received access to 5 clinically focused apps. The apps included: (a) Daily Feats: focuses on goal-setting; (b) Day-to-Day: focuses on positive psychology lessons via psychoeducation and prompts; (c) MyMantra: focuses on self-affirmations and personal values; (d) Thought Challenger: focuses on cognitive restructuring/reframing; I WorryKnot: focuses on emotion regulation and anxiety exposure. Each week, a coach recommended a new app to download and try, based on the participant's preferences and a recommendation protocol. Participants were encouraged to try the newly recommended app but could download any app at any time and use or discontinue apps as preferred. Coaching involved an initial 30- to 45-minute engagement phone call to establish goals for mood and anxiety management, ensure the participant can download the Hub app, introduce the suite of available mobile phone apps, build rapport, and set expectations for the coach-participant relationship. Thereafter, participants were to receive 1-2 texts per week from their coach to provide support, offer encouragement, reinforce app use, and check in on progress or challenges. Coaches also responded to all participant-initiated texts within 1 working business day. A 10-minute phone call at week 4 was offered to participants to check in on their experiences with utilization of the program and any relevant concerns with the coaching.	NR	Overall
Kendrick, 2005 ¹⁴⁶	IG1	Problem solving is a brief structured treatment that helps patients to resolve problems through seven stages: 1. explanation of the treatment and its rationale 2. clarification and definition of the problems 3. choice of achievable goals 4. generation of alternative solutions 5. selection of a preferred solution 6. clarification of the necessary steps to implement the solution 7. evaluation of progress. Treatment comprised an initial 1-hour session and five followup sessions of 30-45 minutes. Ongoing group supervision of the nurses was carried out by clinical nurse therapists experienced in problem solving.	62% of participants received at least 4 sessions (mean number of sessions completed = 4).	Overall satisfaction score 37.6 (5.8) vs. 31.6 (7.6) in CG. When differences were found between groups with patient satisfaction, these

Author, Year	IG	Intervention detail	Adherence	Acceptability
				were between the
				GP and both
				CMHN
				treatments, with
				few differences
				found between
				the two nurse
				groups. Patients
				in the CMHN
				groups were
				significantly more
				likely to agree that
				they found the
				treatment helpful
				and would
				recommend it to a
				friend. Patients in
				the CMHN groups
				were significantly
				more likely to
				disagree with the
				statement that
				they did not
				receive the best
				treatment
				possible. Patients
				in the CMHN
				groups were
				significantly more
				likely to agree that
				their problems
				had been
				identified and they
				had help in
				dealing with them.
				Patients in both

Author, Year	IG	Intervention detail	Adherence	Acceptability
				CMHN groups were significantly more likely to agree they had help planning what to do between appointments; however, slightly more in the PST group reported this.
Kendrick, 2005 ¹⁴⁶	IG2	Nurses in the generic CMHN treatment arm were asked to help patients become well as quickly as possible using whatever treatments they were experienced in giving, which could include counseling and support. They were asked to offer patients the same number of therapy sessions as the problem-solving CMHNs. The CMHNs in this arm did not receive any supervision over and above the supervision that they usually received in their trust post. Treatment sessions were offered at a place convenient to the patient. This could be their home, GP surgery, or other NHS location, for instance the CMHN base.	Patients attended an average of 4.4 sessions, 73% received 4+ sessions	(See above).
King, 2000 ¹⁴⁷	IG1	Cognitive behavior therapy was provided by clinical psychologists who were qualified for accreditation by the British Association for Behavioral and Cognitive Psychotherapies. Treatment was to be provided over an average of 6 sessions per patient, with a maximum of 12 sessions, typically lasting 50 minutes. Sessions were offered, as far as possible, on a weekly basis at the general practice. Longer intervals were used on occasion with the agreement of the patient. Psychologist training: Psychologists were accredited by the British Association for Behavioral and Cognitive Psychotherapies (BABCP) and were eligible for registration with the United Kingdom Council for Psychotherapy. The requirements include core professional training in therapeutic and interpersonal issues, additional training in CBT, and a period of closely supervised clinical practice. Because CBT is a more structured treatment, the therapists were given detailed manuals (for both therapist and patient) that described a problem-formulation and staged-intervention approach. Psychologists in	30% of participants received at least 7 sessions, 51% received 2-6 sessions, 5% received 1 session, and 14 received 0 sessions.	Scoring 1-5, high scores better: at 4 mo: IG1=3.71, IG2=3.93, CG=3.27 (F=12.46, df = 2, p = 0.001 [post hoc Scheffe test, CG <ig1&2]) at<br="">12 mo: IG1=3.75, IG2=3.79, CG=3.40 (F=3.66, df = 2, p = 0.03 [post hoc Scheffe test, CG <ig2]).< td=""></ig2]).<></ig1&2])>

Author, Year	IG	Intervention detail	Adherence	Acceptability
		Salford also received a brief training session from a psychologist employed at Manchester University (Dr. Adrian Wells) to further assist in standardizing their clinical methods.		
King, 2000 ¹⁴⁷	IG2	Non-directive counseling was provided by counselors who were qualified for accreditation by the British Association for Counselling. Treatment was to be provided over an average of 6 sessions per patient, with a maximum of 12 sessions. Most sessions were 50 min, but some were scheduled 30-min sessions. Sessions were offered, as far as possible, on a weekly basis at the general practice. Longer intervals were used on occasion with the agreement of the patient. Psychologist training: All the counselors involved in the trial had the necessary qualifications and experience to be accredited by the British Association for Counselling (BAC). The counsellors complied with a non-directive approach, which was outlined in a brief manual provided by the research team. All the counselors received an explanation of the study in full, with special attention paid to the need to avoid providing treatment that could be confused with CBT. Although it was agreed that CBT techniques might be used very occasionally (e.g., if they were required to overcome a therapeutic impasse), it was stressed that the treatment must be predominantly nondirective in nature.	The vast majority of appointments lasted 50 minutes. 10.4% attended 0 sessions, 4.5% attended just 1 session, 37.3% attended 2-6 sessions, 47.8% attended 7 or more.	Scoring 1-5, high scores better: at 4 mo (n=44): 3.93 (F=12.46, df = 2, p = 0.001 [post hoc Scheffe test, GP < NDC and CBT]) at 12 mo (n=36): 3.79 (F=3.66, df = 2, p = 0.03 [post hoc Scheffe test, GP < NDC]). Satisfaction differed significantly between the three groups at 4- and 12-month followups.
Lam, 2010 ¹⁴⁸	IG1	Each subject in the PST-PC group returned to the clinic to see a Family Medicine trainee who was not involved in the usual care of the patient for three problem-solving treatment in primary care (PSTPC) sessions at week 1, 3, and 5 from time of screening. The PST-PC was modified from that used by Mynors-Wallis et al. Session one lasted 30-45 min during which the doctor completed the three core tasks of PST-PC: (1) establishment of a positive therapeutic relationship, (2) developing a shared understanding of the problem, and (3) promoting change in behavior, thoughts and emotions. Sessions two and three each lasted for 20-30 min during which the doctor assessed the patient's progress, answered questions, and reinforced the patient's coping behaviors and positive thinking. A semi-structured record form incorporating the seven steps of PST-PC was used to monitor treatment process during each	73% of participants received all 3 sessions; 89% received at least 1 session.	Only a minority of subjects thought the PST-PC improved their general health (33%) or psychological health (39%).

Author, Year	IG	Intervention detail	Adherence	Acceptability
		session.		
Lang, 2006 ¹⁴⁹	IG1	"Play Your Cards Right" (Cards) is a brief psychotherapy for primary care patients, which follows the basic structure of problem-solving therapy. The intervention is composed of four 30- to 60-min one-on-one meetings. The first meeting takes place in person; the remainder may be held by telephone if the patient elects that option. In the first session of Cards, patients are presented with a bell-shaped curve meant to represent the way that they are functioning. The left tail is labeled "Under Performing"; the center, "Optimum Zone"; and the right tail, "Maxed Out." Patients are given three cards (the origin of the title of the intervention) on which the words "People," "Commitments," and "Health" are printed. Patients are asked to place the cards on the figure in order to assess how they are functioning in each area. The goal of the intervention is to move all of the cards to the "Optimum Zone." Patients select a card on which to focus and identify a problem that they believe is contributing to the position of the target card. Next, they are asked to identify possible strategies for addressing the problem and to complete worksheets to evaluate the usefulness of these strategies. If they are able to generate a potentially useful strategy in this way, patients set a goal to implement that strategy in the next week using a worksheet for good goal setting (e.g., make a specific and attainable goal, plan a reward). If they are not able to generate a strategy on their own, they are asked to review a list of possible techniques in a "Client Guide" and to select one to try. The Client Guide also contains an introductory section that explains the problemsolving strategy; patients are asked to review that material before the next session. A "Self Card," a laminated index card that lists each of the steps of the problem-solving process, also is provided to prompt patients begin by evaluating the outcome of the strategy they selected in the previous meeting. Next, they practice the process of positioning cards, reviewing p	72% of participants received all 4 sessions.	After the first session, patients (n = 27) generally found Cards to be logical (M = 7.4, SD = 0.8, range = 6-8), were confident it would be helpful (M = 6.6, SD = 1.3, range = 4-9), felt it would help them solve problems (M = 6.3, SD = 1.3, range = 4-8), and would recommend it to a friend (M = 6.7, SD = 1.4, range = 3-8). At the end of the intervention, patients who completed (n = 23) were generally satisfied with the results of the program (on a scale of 1-5, M = 4.3, SD = 0.9, range = 2-5) and would recommend it to a friend (M = 4.5, SD = 0.8, range = 2-5).

Author, Year	IG	Intervention detail	Adherence	Acceptability
		solution-focused brief therapy. The decision as to whether the next meeting will be in person or by telephone is made by the patient at the end of the preceding session. Of the 28 people who entered treatment, 11 chose to focus on the health card, 10 on the people card, and 7 on the commitments card. The most commonly referenced supplementary techniques presented in Sessions 2-4 were cognitive restructuring (presented to 66% of patients), relaxation skills (64%), and communication		
		skills (60%). All other supplementary skills were presented to 30% or fewer of the patients.		
Linden, 2005 ¹⁵⁰	IG1	25 CBT tx sessions were planned, each session 50 min.	Mean number of sessions completed = 22.	NR
Nordgren, 2014 ¹⁵¹	IG1	The ICBT treatment was a form of text-based guided self-help treatment with therapist support via the internet that consisted of 7-10 treatment modules, or chapters, per participant covering a period of 10 weeks. The modules have been shown to be effective previously when used on specific diagnosed samples (i.e., panic disorder), social phobia, generalized anxiety disorder, and depression and were adapted to be able to be presented together in the tailored format by being slightly rewritten (e.g., words relating to specific conditions were removed). Tailoring included both the order of treatment modules, the amount of text presented to the participant and how many modules to include in the 10-week treatment protocol. The same seven MSc students who conducted the SCID interviews served as Internet therapists. The therapists had access to supervision by a licensed clinical psychologist both regarding the format and client-specific questions throughout the study period. All communication between participants and therapists was made through the internet, using a messenger system within the treatment platform similar to e-mail, and the main nature of the feedback was to answer any questions regarding the module and homework assignments. Each module consisted of text and illustrations presenting a specific symptom and exercises and were to be completed by 3-8 essay questions to be worked through during a period of 1 week. Some of the modules (i.e., relaxation and mindfulness) had audio files attached to them for the participants to listen to. The homework questions were intended to encourage learning and to help the Internet therapist assess whether the participants had assimilated the	32% of participants completed all modules (mean number of modules completed = 53%).	NR

Author, Year	IG	Intervention detail	Adherence	Acceptability
O'Mahen, 2022 ¹⁵²	IG1	material or not. Participants were asked to answer the questions and provide worksheets and report on outcomes of different exercises to their therapist once a week. Following submission of the report, they were given individual feedback, most often within 24 hours. When the therapist received a homework assignment showing that the participant has assimilated the material, the next module was made accessible through an encrypted message exchange system. The therapists were instructed not to spend more than 15 min per participant per week in reading and communicating feedback. Prescribed modules were available for download in PDF format, and participants were advised to print out or to download the self-help material to have the material readily available. The first module (introduction) and the last (relapse prevention) were fixed, which gave the possibility to tailor the treatment by adding any of the following: cognitive restructuring (2 modules), social anxiety (2 modules), generalized anxiety (3 modules), panic disorder (2 modules), agoraphobia, behavioral activation (2 modules), applied relaxation, mindfulness, assertiveness, problem solving, stress management, and sleep. All modules, except for cognitive restructuring, applied relaxation, assertiveness, problem solving, and stress management, were disorder specific in that they targeted core symptoms of each of the diagnoses. The ACORN intervention comprised a manualized group intervention, delivered as three 90-min group sessions, led by a midwife and psychological provider (e.g., trainee clinical psychologist) who attended a 3-day training in the intervention by HOM. Sessions were audiotaped and	In total, 44/57 (77%) of participants allocated to the intervention program and 26/44 (60%) of	NR
		reviewed for fidelity at group supervision sessions, led by HOM. Treatment sessions were held at 3-week intervals, with the aim of maintaining participant engagement, balancing participant attendance in group sessions with their medical appointments, whilst also providing participants with time to try out practical strategies in between sessions. The three group sessions covered key themes determined in collaboration with the research literature and our PPI group. Sessions focused on perinatal adapted strategies to managing worry. The primary strategies were centered on problem-solving and managing uncertainty. Managing uncertainty strategies were adapted from Dugas ⁶⁸ and also included mindfulness-based approaches that were acceptance and compassion-focused (i.e., loving-kindness towards the fetus). Given the importance of	partners attended at least one of the three intervention sessions. Consistent with England's IAPT service definition of adherence as two or more sessions, 51%.	

Author, Year	IG	Intervention detail	Adherence	Acceptability
		social support during the perinatal period, sessions also included content on communicating about problem-solving with important others. Participants were asked to schedule soothing, self-care related activities each session. See Table 1 for details about the content of each session. All participants in the intervention arm continued to receive their usual care during pregnancy and had access to the usually available range of interventions for prenatal anxiety and other physical and mental health		
Proudfoot, 2004 ¹⁵³	IG1	Interactive, multimedia computerized cognitive—behavioral therapy package consisting of a 15-min introductory videotape, followed by eight therapy sessions. Each weekly session lasts about 50 min, with "homework" projects between the sessions. Modules include: Automatic thoughts, Thinking errors and distraction, Challenging unhelpful thinking, Core beliefs, Attributional style, and Action planning.	NR	Average satisfaction in the computerized therapy group was 1.68 (95% CI 0.82–2.54) points higher than in the treatment-asusual group.
Rollman, 2018 ¹⁵⁴	IG1	Intervention involved a computerized CBT program and up to 13 15- to 30-minute phone contacts with a care manager. The computerized cognitive behavioral therapy (CCBT) program (Beating the Blues) consists of a 10-minute introductory video followed by eight 50-minute interactive sessions that our care managers encouraged patients to complete every 1 to 2 weeks. Each session used easily understood text, audiovisual clips, and "homework" assignments to impart basic CBT techniques, and patients completed the GAD-7 and PHQ-9 at the start of each CCBT session to self-track their symptoms. Care managers emailed their assigned patients a web link to the CCBT program and requested a time to schedule an introductory telephone call to review the program and establish rapport. Later, they logged into the CCBT program's clinical helper portal to monitor their patients' progress (e.g., sessions completed, self-reported symptoms, and problems they chose to address), sent personalized feedback and encouragement via email, and contacted patients via telephone who either had not improved or failed to log in regularly. Depending on a patient's symptoms and level of engagement, the care manager emailed or telephoned biweekly for approximately 2 months, and these contacts lasted approximately 15 to 30 minutes. Afterwards, the	37% of participant received all 8 sessions; 84% received at least 1 session (mean number of sessions completed =5).	NR

Author, Year	IG	Intervention detail	Adherence	Acceptability
		patient transitioned to the continuation phase of care, during which the		
		care manager contacted the patient approximately monthly until the end of our 6-month intervention.		
Rollman,	IG2	Intervention involved an internet support group (ISG), computerized CBT	Overall, 228 of 302	NR
2018 ¹⁵⁴	.02	program, and up to 13 15- to 30-minute phone contacts with a care	patients (75.5%) in the	
		manager. The ISG included discussion boards created by the care	CCBT+ISG arm logged	
		manager moderator and study patients, the ISG curated links to external	into the ISG at least	
		resources, including local \$4 generic pharmacy programs, "find-a-	once, of whom 141	
		therapist" and various crisis hotlines, and brief YouTube videos on	(61.8%) made at least 1	
		insomnia, nutrition, exercise, and other topics, and embedded links to its	online comment or post	
		EMR's patient portal to integrate its use into routine care. To enhance	(mean, 10.5; median, 3;	
		patient engagement, the ISG featured (1) status indicators on members' profiles and comments (e.g., stars and "likes"), (2) email notifications of	range, 1-306).	
		new ISG activities, (3) automated highlighting of recent comments on		
		members' home pages personalized to their ISG profile and past activities,		
		(4) invited member-guest moderators, and (5) various contests to		
		encourage logins and comments. The computerized cognitive behavioral		
		therapy (CCBT) program (Beating the Blues) consists of a 10-minute		
		introductory video followed by eight 50-minute interactive sessions that		
		care managers encouraged patients to complete every 1 to 2 weeks. Each		
		session used easily understood text, audiovisual clips, and "homework"		
		assignments to impart basic CBT techniques, and patients completed the		
		GAD-7 and PHQ-9 at the start of each CCBT session to self-track their		
		symptoms. Care managers emailed their assigned patients a web link to the CCBT program and, if applicable, the ISG and requested a time to		
		schedule an introductory telephone call to review the program(s) and		
		establish rapport. Later, they logged into the CCBT program's clinical		
		helper portal to monitor their patients' progress (e.g., sessions completed,		
		self-reported symptoms, and problems they chose to address), sent		
		personalized feedback and encouragement via email, and contacted		
		patients via telephone who either had not improved or failed to log in		
		regularly. Depending on a patient's symptoms and level of engagement,		
		the care manager emailed or telephoned biweekly for approximately 2		
		months, and these contacts lasted approximately 15 to 30 minutes.		
		Afterwards, the patient transitioned to the continuation phase of care,		
		during which the care manager contacted the patient approximately		

Author, Year	IG	Intervention detail	Adherence	Acceptability
		monthly until the end of the 6-month intervention.		-
Schreuders, 2007 ¹⁵⁶	IG1	The treatment is brief (less than 4 hours) and focuses on practical skill building. It consists of a maximum of six sessions, each of which contains seven steps of problem solving: (1) Explanation and rationale, (2) problem definition, (3) establishing achievable goals, (4) generating solutions, (5) selecting preferred solution, (6) implementing solution, (7) evaluation of progress. Steps are applied in a systematic manner to achieve problem resolutions for everyday problems, such as not being able to do all the housework in one day, or not being able to do activities they like. Four to six sessions, first session maximum of 60 min, next sessions maximum of 30 min.	NR	NR
Seekles, 2011 ¹⁵⁷	IG1	Stepped care: The stepped care program consists of four evidence-based interventions: (1) Watchful waiting for 4 weeks, (2) 5-week guided Problem Solving Treatment self-help program, (3) a phobia-specific self-help intervention for those with phobias, and (4) Medication and/or specialized mental health care, which occurred after the final assessment reported in Seekles 2011. The patients were monitored after each step and depending on the outcome, the care manager decided whether or not the patient should "step-up." GPs were asked to refrain from offering any treatment to patients who were included in the stepped care group (treatment group). Benzodiazepines were allowed in both study groups. Patients in the stepped care group were only allowed to receive antidepressants in later phase of the treatment protocol. All patients start with the same tx; however, patients with more severe disorders were referred to specialized MH care for face-to-face psychotherapy and/or pharmacotherapy directly (skipping the self-help intervention and the PST). The severity of the disorders was based on questions about daily functioning on the Work and Social Adjustment Scale (WSAS); when the patient experienced extreme dysfunctioning (a score of 8 or higher) on at least three of the four domains (household tasks, work, social relations and social activities) he or she was directed to specialized mental health care. Patients received no treatment for 4 weeks (watchful waiting). After 4 weeks, the patients in the stepped care program commenced (guided) self-help, starting with one 30-minute face-to-face session with a psychiatric nurse. This session enabled the psychiatric nurse to check for exclusion criteria (e.g., severe psychopathology), to give psychoeducation (e.g., advice on lifestyle) and	62% of participants received the problem-solving therapy intervention; 16% received the phobia intervention. Mean number of lessons completed online = 1 (out of 6 lessons). 15% were referred for medication and/or specialized mental health care after the last study assessment. None of the participants contacted the coach for feedback.	Of those patients who received PST, about half preferred the book (n= 18) while the other half (n= 16) preferred the Internet version.

Author, Year	IG	Intervention detail	Adherence	Acceptability
		to explain the self-help interventions. Self-help interventions: (1) Generic intervention based on Problem Solving Treatment via book or internet; takes 5 weeks to complete: Offered a 6-step procedure which assists them in solving their worries and problems; participants could choose to follow this course via the internet or by using a book and they could opt to receive feedback on assignments. If they applied for feedback, they were supported by email (the Internet group) or by telephone (the book group). The feedback was given by junior psychologists and was not therapeutic in nature. (2) The second self-help intervention is aimed specifically at patients with phobias and is based on exposure therapy. Participants first have to make a list of all the situations that provoke anxiety and rank these in order of intensity. Next, they make a plan to practice exposure to these situations based on this anxiety hierarchy. This course takes 6 weeks to complete and is only available as a book. Feedback is therefore provided by telephone. During the first session, the psychiatric nurse decides together with the patient, and based on the symptoms, which self-help course is most suitable.		
Stanley, 2009 ¹⁵⁸	IG1	Five experienced therapists provided CBT in up to 10 individual sessions over 12 weeks. Cognitive behavior therapy included education and awareness, motivational interviewing, relaxation training, cognitive therapy, exposure, problem-solving skills training, and behavioral sleep management. Brief telephone booster sessions were offered at 4, 7, 10, and 13 months.	Mean number of sessions completed = 7. Mean ratings of adherence = 8; mean ratings of competence = 7 (on a 0-8 scale with higher scores signifying greater adherence/competence).	NR
Stanley, 2014 ¹⁵⁹	IG1	CBT occurred over 6 months. During the first 3 months, patients received up to 10 skill-based sessions, including core (education, awareness training, and motivational interviewing; deep breathing; coping self-statements) and elective skills (behavioral activation, exposure, sleep management, problem solving, progressive muscle relaxation, thought stopping and cognitive restructuring) skills. Providers recommended skill modules based on an algorithm. However, in an effort to mirror real-world care and person-centered approaches where patients make choices about which treatment recommendations to follow, after discussion of recommended skills, patient preference determined which modules to	Mean number of sessions completed = 8. Mean ratings of adherence = 8; mean ratings of competence = 7 (on a 0-8 scale with higher scores signifying greater adherence/competence).	NR

Author, Year	IG	Intervention detail	Adherence	Acceptability
		include. Sessions 1 and 2 were in person. Subsequent sessions occurred		
		either in person or by telephone, depending on patient preference.		
		Workbook pages with information summaries and practice exercises were		
		provided during in-person sessions or via mail before telephone meetings.		
		Clinicians contacted patients to review skills and answer questions 2–3		
		days after each skill-training session. During the second 3 months,		
		patients were called weekly for 4 weeks and then biweekly for 8 weeks to		
		review skills and provide support for continued practice and skills use.		
Suchan,	IG1	The Wellbeing Course for New Moms is a transdiagnostic course based	75% (21/28) of the	Tx satisfaction:
2022 ¹⁶⁰		on the principles of CBT. It was adapted from the Wellbeing Course to	participants completed	Would
		reflect the common concerns faced by new mothers. Clients accessed the	at least four of the five	recommend the
		course through the Online Therapy Unit web platform. Clients completed 5	lessons, and 50%	course to a friend:
		web-based lessons spanning over the course of 8 weeks, with weekly	(14/28) of the	100%.
		support from a therapist. Online lessons: The lessons resemble a	participants completed	The course was
		Microsoft PowerPoint presentation, which participants can read through	all 5 lessons. Number of	worth their time:
		independently and move through at their own pace. Lesson 1 (1 week)	log-ins, mean: 22.25	100%.
		provides psychoeducation about anxiety and depression in general and in	Messages sent to the	Satisfied or very
		postpartum populations; description of symptoms; and explanation of the	therapist, mean: 5.32	satisfied with the
		relationship between unhelpful thoughts, physical symptoms, and	Messages received from	treatment: 95%
		unhelpful behaviors. Lesson 2 (2 weeks) provides information on unhelpful	therapist, mean: 9.8	Satisfied or very
		thoughts in relation to the CBT model and strategies for monitoring and		satisfied with
		challenging thoughts. Lesson 3 (1 week) comprises psychoeducation on		course materials
		physical symptoms in relation to the CBT model and strategies for		91%
		managing both under- and overarousal (e.g., controlled breathing). Lesson		Increased or
		4 (2 weeks) focuses on information related to unhelpful behaviors in		greatly increased
		relation to the CBT model and guidelines about behavioral activation and		confidence in
		graded exposure. The fifth and final lesson (2 weeks) includes information		managing
		about relapse prevention, normalization, and creation of relapse		symptoms: 95%
		prevention plans. Each lesson includes case stories and do-it-yourself		Increased or
		guides that were modified to be relevant to new mothers to promote the		greatly increased
		practice of strategies from the course, as well as additional resources that		motivation to seek
		could be accessed at any point throughout the course (i.e., assertiveness,		additional
		managing beliefs, communication, mental skills, managing panic attacks,		treatment if
		managing posttraumatic stress disorder, sleep hygiene, problem-solving		needed in the
		and worry time, and balancing new motherhood). A new resource (i.e.,		future: 77%
		balancing new motherhood) was created for the purpose of this study to		

Author, Year	IG	Intervention detail	Adherence	Acceptability
		specifically provide information about PPD and PPA, as well as common struggles that new mothers face (e.g., limited sleep, new roles, isolation, and low self-esteem). Therapist support: All clients assigned to ICBT received weekly therapist support from a master-level, registered social worker trained in the provision of ICBT. The therapist contacted clients on the same day each week throughout the 8-week course using secure emails on the Online Therapy Unit's platform. In this way, communication between the client and therapist was asynchronous, meaning that the sender's message may not be read until several days later by the receiver. Each therapist message was personalized but included several important elements: warmth and concern, feedback on symptom measures, highlighting key skills, answering client questions about the lessons, acknowledging any stated areas of difficulty, providing encouragement reinforcing progress, managing risk, and reminding clients about course instructions. Phone calls were made to clients in specific cases (i.e., heightened risk of suicide, significant increase in symptoms of anxiety or depression, or to clarify client concerns). The clients also received automated messages as reminders of new lessons or questionnaires to complete. Clients received an average of 9.89 (SD, 1.03) messages and 1.93 (SD, 1.96) phone calls from their therapists and sent an average of 4.32 (SD, 5.23) messages.		
Sundquist, 2015 ¹⁶¹	IG1	The mindfulness-based group therapy (MGT) lasted 8 weeks and was given in 2-hour sessions, once a week. Sessions included structured and controlled meditative exercises. The participants were also instructed to practice mindfulness at home for 20 min/day and were given a compact disc, a training manual, and a diary for this purpose. On average, the participants undertook 102 individual-based mindfulness sessions (sd = 44, range 0–219). Two mindfulness instructors were present at each group session and each group consisted of a maximum of 10 participants. Participants were asked to wear comfortable clothes and to bring a mat or blanket for some of the exercises. All participants received pharmacological treatment, if deemed necessary, and followup by the doctor at the general practice.	62% received 6-8 sessions; 11% of participants received 1-5 sessions.	NR
Torres-Platas, 2019 ¹⁶²	IG1	Weekly 2-hour group sessions for 8 weeks, based on the MBCT manualized protocol. Participants were encouraged to try different mindfulness techniques during sessions (e.g., silent meditation, body	NR	23 participants in intervention arm reported positive

Appendix F Table 7. Detailed Intervention Characteristics for Primary Research Studies of Psychological Treatment of Anxiety in Primary Care Populations

Author, Year	IG	Intervention detail	Adherence	Acceptability
		scans, 3-minute breathing space, gentle arm movements, chair yoga		effects about the
		postures, guided meditations, and compassion meditations). Group		intervention and
		discussions focused on reinforcing the guiding principles of mindfulness:		the
		awareness, non-judgment, and acceptance. At the end of each weekly		interventionists.
		session, participants received a sheet with specific instructions on how to		
		complete daily home mindfulness practices, learned during the MBCT		
		group. Home practice consisted of roughly at least 15 minutes of seated		
		meditation and 10 minutes of informal mindfulness (e.g., mindful: walking,		
		brushing their teeth, eating) daily. In addition, participants received		
		electronic reminders about their homework and a summary of home		
		practice, with meditation CDs/online versions as support material.		
Vera, 2021 ¹⁶³	IG1	CBT for GAD consisted of 15 individual sessions of 1.5 hours. Sessions	Tx completed (15	NR
		were delivered weekly, except for a separation of 2 weeks before the final	sessions or more) by	
		session. The intervention followed a manualized CBT intervention for	42.3% in the CBT group.	
		GAD. The manual was translated to Spanish and culturally adapted to	The average number of	
		include language, idioms, and examples relevant to Latino culture. Special	sessions attended was 9	
		emphasis was placed on the attainment of conceptual and cultural	for CBT.	
		equivalence, while maintaining fidelity to the active core elements in the		
		English CBT manual. The intervention is based on four main components:		
		self-monitoring, applied relaxation training, cognitive therapy, and the		
		rehearsal of learned coping responses. Participants were encouraged to		
		use applied relaxation techniques learned during treatment to cope with		
		anxiety and worry. Targeted muscle relaxation exercises aimed to		
		increase participants' ability to rapidly produce relaxation to interrupt		
		emerging anxiety and worry spirals. The accuracy of cognitions was		
		examined through the evaluation of their logic, probability, and past		
		evidence, using strategies such as, decatastrophizing, worry outcome		
		diary, and the Socratic method. The practice and implementation of newly		
		learned relaxation and cognitive coping responses was emphasized		
		throughout treatment to facilitate replacing habitual perspectives of		
		worrisome activity with more adaptive ones.		

Abbreviations: CBT = cognitive behavioral therapy; CCBT = computerized cognitive behavioral therapy; CG = control group; CMHN = community mental health nurse; GAD = Generalized Anxiety Disorder assessment; GP = general practitioner; ICBT = Internet-delivered cognitive behavior therapy; IG = intervention group; MBCT = mindfulness-based cognitive therapy; NDC = non-directive counseling; NHS = National Health Service; PHQ = Patient Health Questionnaire; PST-PC = problem solving therapy – primary care; PTSD = post-traumatic stress disorder; SCID = Structured Clinical Interview for DSM-5; SD = standard deviation.

Author, Year	Population Criteria	Intervention Criteria	Control Criteria	Setting Criteria	Outcome Notes
Cuijpers, 2016 ¹⁶⁴	RCTs in adults with MDD, GAD, PAD, or SAD. Only trials in which recruited subjects met diagnostic criteria for the disorder according to a structured diagnostic interview, such as the Structured Clinical Interview for DSM (SCID), the Composite International Diagnostic Interview (CIDI), or the Mini International Neuropsychiatric Interview (MINI); comorbid mental or somatic disorders were not used as an exclusion criterion.	Any therapy in which cognitive restructuring was one of the core components; also included purely behavioral therapies (i.e., trials of behavioral activation for depression and exposure for anxiety disorders); therapies that used individual, group, and guided self-help formats, but excluded self-guided therapies without any professional support, because their effects have been found to be considerably smaller than other formats.	Only studies using waiting list, care-as-usual, or pill placebo control groups. Care-as-usual was defined broadly as anything patients would normally receive, as long as it was not a structured type of psychotherapy.	NR	Used all measures examining depressive symptoms, such as the Beck Depression Inventory (BDI-28 or BDI- II-29) and the Hamilton Rating Scale for Depression, or anxiety symptoms, such as the Beck Anxiety Inventory, the Penn State Worry Questionnaire, the Fear Questionnaire, and the Liebowitz Social Anxiety Scale.
Cuijpers, 2016 ⁹	Adults with PD (with or without agoraphobia), generalized anxiety disorder (GAD), social anxiety disorder (SAD), or major depressive disorder (MDD).	RCTs with a cognitive or behavioral treatment.	Compared to a control group (waiting list, care as usual, placebo or other).	NR	Focused only on depressive symptoms as measured with BDI, the BDI-II, and HAMD-17.
Gould, 2012 ¹⁶⁵	Participants were age 55 years and older (studies examining older and younger people were included if age-specific analyses were reported); participants had a diagnosis of PD, GAD, agoraphobia, phobia,	One of the treatment arms comprised CBT that lasted longer than two sessions.	Active control (defined as other treatment, such as pharmacotherapy, or a social support or attention placebo, such as supportive psychotherapy or counseling, psychoeducation, discussion group, or	Community outpatient clinics	Evidence-based anxiety outcome measures were used to assess the effectiveness of CBT. Depression outcome measures were also included given the prevalence of comorbid anxiety and mood

Author, Year	Population Criteria	Intervention Criteria	Control Criteria	Setting Criteria	Outcome Notes
	PTSD, OCD, or anxiety disorder not otherwise specified (ADNOS); the number of participants in each condition was five or more at any time.		enhanced treatment as usual involving support every week or every other week) or a nonactive control (defined as no social support or attention placebo or other treatment, e.g., minimal contact treatment-as-usual or waiting list).		disorders.
Hofmann, 2014 ¹⁶⁶	Studies included a sample diagnosed with one or more anxiety disorders; they included a sample of adults age ≥18 years.	Studies included at least one cognitive behavioral intervention, and if this was the primary treatment (i.e., not an adjunct to a primarily pharmacological intervention); they included at least one measure of QOL at pre- and post-intervention.	NR	NR	At least one measure of QOL at pre- and post-intervention.
Li, 2022 ⁸⁴	Women who 1) were pregnant or postpartum (i.e., within 12 months post-delivery) and 2) had risk factors for perinatal depression, anxiety and/or stress at baseline.	Only trials of interventions explicitly stating the use of CBT alone or CBT with a co-intervention (CBT-CI).	Control groups include no- intervention control, treatment as usual (TAU), enhanced TAU, waitlist, attention controls (e.g., standard parenting education), informational booklet about TAU, or active controls.	No restrictions	Short-term efficacy was defined as mean score changes in depression, or anxiety symptoms from baseline (i.e., preintervention assessment) to immediately postintervention. Long-term efficacy was defined as mean score changes from baseline to the end of followup (~12 months).

Author, Year	Population Criteria	Intervention Criteria	Control Criteria	Setting Criteria	Outcome Notes
Ponting, 2020 ⁸⁹			NR	NR	Studies also had to measure depression and anxiety symptoms as an outcome using standardized depression and anxiety instruments (e.g., EPDS).
van Dis, 2020 ¹⁶⁷	Studies were included if they tested adult patients (or samples consisting mostly of adults but also some adolescents age ≥16 years) who received a diagnosis of GAD, PD, SAD, specific phobia, PTSD, or OCD based on results of a structured diagnostic interview.	RCTs that examined effects of CBT (i.e., any therapy with cognitive restructuring and/or a behavioral therapy, such as exposure, as core component), including thirdgeneration CBTs (i.e., acceptance and commitment therapy and metacognitive therapy), at least 1 month after treatment completion, in an individual, group, or internet treatment format.	Comparison groups included care as usual (i.e., anything patients would normally receive as long as it was not a structured type of psychotherapy, such as primary care at medical centers or case management with educational groups), relaxation, psychoeducation, pill placebo, supportive therapy, or waiting list.	Excluded studies if they tested inpatients.	NR

Author, Year	Population Criteria	Intervention Criteria	Control Criteria	Setting Criteria	Outcome Notes
Weaver, 2017 ⁹³	Adults older than age 18 years; rural or remote population.	(a) The sample or intervention delivery site was identified as rural or remote; (b) the intervention was a CBT-based program and included at least one core treatment element (e.g., behavioral activation, cognitive restructuring, exposure); (c) the primary aim of the intervention study was to reduce the symptoms or incidence of depression and/or anxiety disorders, and the primary outcome measure was symptoms or diagnosis of the targeted disorder; (d) study participants were adults; and (e) the study was published in a peerreviewed, English-language journal.	No requirement.	NR	Clinical diagnosis, symptom measures, or clinical judgment.

Abbreviations: BDI = Beck Depression Inventory; CBT = cognitive behavioral therapy; EPDS = Edinburgh Postnatal Depression Scale; GAD = generalized anxiety disorder; HAM-D = Hamilton Rating Scale for Depression; MDD = major depressive disorder; NR = not reported; OCD = obsessive compulsive disorder; PAD = panic disorder; PTSD = post-traumatic stress disorder; QOL = quality of life; RCT = randomized controlled trial; SAD = social anxiety disorder.

Author, Year (Pop)*	Measure	Scale range	Higher=	Analyzed	IG	FUP, wks	IG n	CG n	IG BL Mean (SD)	CG BL Mean (SD)	IG Chg Mean (SD)	CG Chg Mean (SD)	Diff in Chg (CI)	p- value	Adj
Corpas, 2021 (G)(A or D) ¹⁴²	GAD-7	0-21	Worse	All	IG1	8	53	52	10.9 (4.6)	11.6 (4.1)	-3.7 (4.4)	-1.4 (4)	-2.3 (-3.9 to -0.7)	0.007	NR
Corpas, 2021 (G)(A or D) ¹⁴²	PHQ-PD	0-15	Worse	All	IG1	8	53	52	7.8 (4.7)	7.9 (4.5)	-4.1 (4.1)	-0.2 (4.7)	-3.9 (-5.5 to -2.2)	<0.00 1	NR
Gensichen, 2019 ¹⁴⁴ (G)(A)	BAI	0-63	Worse	All	IG1	26	230	189	28.3 (14.7)	28.2 (13.3)	-8.5 (13.2)	-5.3 (13.9)	-3 (-5.8 to -0.2)	0.033	No
Gensichen, 2019 ¹⁴⁴ (G)(A)	BAI	0-63	Worse	All	IG1	52	230	189	28.3 (14.7)	28.2 (13.3)	-10.2 (14.5)	-6.1 (14.1)	-4 (-6.9 to -1.2)	0.006	No
Nordgren, 2014 ¹⁵¹ (G)(A)	BAI	0-63	Worse	All	IG1	10	50	50	21.2 (9.7)	21.3 (9.7)	-9.4 (8.9)	-5 (8.9)	-4.3 (-7.8 to -0.9)	<0.05	NR
Proudfoot, 2004 ¹⁵³ (G)(A or D)	BAI	0-63	Worse	All	IG1	8	99	98	18.3 (10.2)	19.4 (9.3)	-7.4 (9.4)	-5 (9.7)	-2.4 (-5.1 to 0.3)	0.17	Yes
Proudfoot, 2004 ¹⁵³ (G)(A or D)	BAI	0-63	Worse	All	IG1	13	93	85	18.3 (10.2)	19.4 (9.3)	-8 (9.5)	-7 (9.7)	-1 (-3.8 to 1.8)	0.17	Yes
Proudfoot, 2004 ¹⁵³ (G)(A or D)	BAI	0-63	Worse	All	IG1	21	84	80	18.3 (10.2)	19.4 (9.3)	-8.7 (9.7)	-9 (8.7)	0.3 (-2.5 to 3.1)	0.17	Yes
Proudfoot, 2004 ¹⁵³ (G)(A or D)	BAI	0-63	Worse	All	IG1	34	91	91	18.3 (10.2)	19.4 (9.3)	-9.4 (9.4)	-8.5 (9.2)	-0.9 (-3.6 to 1.8)	0.17	Yes
Roy-Byrne, 2010 ¹⁵⁵ (G)(A)	BSI-12	NR	Worse	All	IG1	26	503	501	16.4 (9.8)	16.2 (9)	-7.2 (8.5)	-4.6 (8.9)	-2.6 (-3.7 to -1.6)	<0.00	No
Roy-Byrne, 2010 ¹⁵⁵ (G)(A)	BSI-12	NR	Worse	All	IG1	52	503	501	16.4 (9.8)	16.2 (9)	-8.2 (8.6)	-5.4 (8.9)	-2.8 (-3.9 to -1.7)	<0.00 1	No

Author, Year (Pop)*	Measure	Scale range	Higher=	Analyzed	IG	FUP, wks	IG n	CG n	IG BL Mean (SD)	CG BL Mean (SD)	IG Chg Mean (SD)	CG Chg Mean (SD)	Diff in Chg (CI)	p- value	Adj
Roy-Byrne, 2010 ¹⁵⁵ (G)(A)	BSI-12	NR	Worse	All	IG1	78	503	501	16.4 (9.8)	16.2 (9)	-8.2 (9.6)	-6.4 (9)	-1.8 (-2.9 to -0.6)	0.05	No
Roy-Byrne, 2010 ¹⁵⁵ (G)(A)	BSI-12	NR	Worse	GAD	IG1	26	390	366	16.2 (NR)	16.3 (NR)	-7 (NR)	-4.6 (NR)	-2.5 (-3.8 to -1.3)	0.002	No
Roy-Byrne, 2010 ¹⁵⁵ (G)(A)	BSI-12	NR	Worse	GAD	IG1	52	390	366	16.2 (NR)	16.3 (NR)	-8.1 (NR)	-5.5 (NR)	-2.7 (-3.9 to -1.5)	<0.00 1	No
Roy-Byrne, 2010 ¹⁵⁵ (G)(A)	BSI-12	NR	Worse	GAD	IG1	78	390	366	16.2 (NR)	16.3 (NR)	-8 (NR)	-6.4 (NR)	-1.7 (-2.9 to -0.5)	0.05	No
Roy-Byrne, 2010 ¹⁵⁵ (G)(A)	BSI-12	NR	Worse	PD	IG1	26	235	240	19.2 (NR)	19 (NR)	-8.5 (NR)	-5.6 (NR)	-2.7 (-4.4 to -1)	0.02	No
Roy-Byrne, 2010 ¹⁵⁵ (G)(A)	BSI-12	NR	Worse	PD	IG1	52	235	240	19.2 (NR)	19 (NR)	-10.2 (NR)	-6.9 (NR)	-3.2 (-4.9 to -1.4)	0.004	No
Roy-Byrne, 2010 ¹⁵⁵ (G)(A)	BSI-12	NR	Worse	PD	IG1	78	235	240	19.2 (NR)	19 (NR)	-10.1 (NR)	-8.3 (NR)	-1.7 (-3.5 to 0.1)	0.35	No
Roy-Byrne, 2010 ¹⁵⁵ (G)(A)	BSI-12	NR	Worse	SAnD	IG1	26	210	195	16.8 (NR)	17.1 (NR)	-6.6 (NR)	-4 (NR)	-3 (-4.9 to 1.1)	0.02	No
Roy-Byrne, 2010 ¹⁵⁵ (G)(A)	BSI-12	NR	Worse	SAnD	IG1	52	210	195	16.8 (NR)	17.1 (NR)	-8.1 (NR)	-5.1 (NR)	-3.3 (-5.2 to -1.5)	0.005	No
Roy-Byrne, 2010 ¹⁵⁵ (G)(A)	BSI-12	NR	Worse	SAnD	IG1	78	210	195	16.8 (NR)	17.1 (NR)	-8.3 (NR)	-6.3 (NR)	-2.3 (-4.2 to -0.6)	0.09	No
Lang, 2006 ¹⁴⁹ (G)(A or D)	BSI-A	0-72	Worse	All	IG1	4	25	27	66 (9.2)	65.7 (8.8)	-8.3 (10.3)	-2.2 (10.1)	-6.1 (-11.7 to -0.5)	NR	NR

Author, Year (Pop)*	Measure	Scale range	Higher=	Analyzed	IG	FUP, wks	IG n	CG n	IG BL Mean (SD)	CG BL Mean (SD)	IG Chg Mean (SD)	CG Chg Mean (SD)	Diff in Chg (CI)	p- value	Adj
Lang,	BSI-A	0-72	Worse	All	IG1	16	22	25	66	65.7	-7.6	-2.3	-5.3	NR	NR
2006 ¹⁴⁹									(9.2)	(8.8)	(9.5)	(9.3)	(-10.7 to		
(G)(A or D)													0.1)		
Lang, 2006 ¹⁴⁹	BSI-A	0-72	Worse	All	IG1	30	21	25	66	65.7	-5.4	-1.5 (0.7)	-3.9	0.021	NR
(G)(A or D)									(9.2)	(8.8)	(10.1)	(8.7)	(-9.3 to 1.5)		
Clark,	GAD-7	0-21	Worse	All	IG1	13	34	33	8.4	9.5	-5.3	-0.4	5.4 (3.6	<0.00	Yes
2022141									(5.4)	(5.2)	(4.7)	(5.5)	to 7.1)	1	
(G)(A)											, ,	, ,	,		
Clark,	GAD-7	0-21	Worse	All	IG1	52	34	34	8.4	9.5	-6.3	0 (5.2)	6.8 (5.1	<0.00	Yes
2022 ¹⁴¹									(5.4)	(5.2)	(4.7)		to 8.5)	1	
(G)(A)															
Clark,	GAD-7	0-21	Worse	All	IG2	13	34	33	9.8	9.5	-4.4	-0.4	3.8 (2.1	<0.00	Yes
2022 ¹⁴¹ (G)(A)									(5.3)	(5.2)	(4.7)	(5.5)	to 5.6)	1	
Clark,	GAD-7	0-21	Worse	All	IG2	52	34	34	9.8	9.5	-6.1	0 (5.2)	5.9 (4.2	<0.00	Yes
2022 ¹⁴¹	OAD I	0 21	VVOISC	All	102	32	04	04	(5.3)	(5.2)	(4.6)	0 (3.2)	to 7.6)	1	103
(G)(A)									(0.0)	(0.2)	()		10 110)	·	
Corpas,	GAD-7	0-21	Worse	All	IG1	8	53	52	10.9	11.6	-3.7	-1.4 (4)	-2.3	0.007	NR
2021 ¹⁴²									(4.6)	(4.1)	(4.4)		(-3.9 to		
(G)(A or D)													-0.7)		
Graham,	GAD-7	0-21	Worse	All	IG1	4	74	72	11.6	11.2	-3.2	-0.5	2.5 (1 to	NR	No
2020 ¹⁴⁵									(39.6)	(39.9)	(39.6)	(42.2)	4)		
(G)(A or D) Graham,	GAD-7	0-21	Worse	All	IG1	8	74	72	11.6	11.2	-4.8	-1.4	3.3 (1.8	NR	No
2020 ¹⁴⁵	GAD-1	0-21	vvoise	All	IGI	0	74	12	(39.6)	(39.9)	(41.9)	(43.7)	to 4.8)	INIX	INO
(G)(A or D)									(55.0)	(55.5)	(41.5)	(40.7)	10 4.0)		
O'Mahen,	GAD-7	0-21	Worse	All	IG1	10	57	57	10.3	9.5	-3.9	-1.9	-1.9	p<0.1	NR
2022 ¹⁵²									(4.4)	(4.5)	(4.1)	(4.6)	(-3.5 to	•	
(Pr)(A)													-0.3)		
O'Mahen,	GAD-7	0-21	Worse	All	IG1	18	57	57	10.3	9.5	-4.3	-2.9 (5)	-1.4	NR	NR
2022									(4.4)	(4.5)	(4.4)		(-3.1 to		
(Pr)(A)													0.3)		

Author, Year (Pop)*	Measure	Scale range	Higher=	Analyzed	IG	FUP, wks	IG n	CG n	IG BL Mean (SD)	CG BL Mean (SD)	IG Chg Mean (SD)	CG Chg Mean (SD)	Diff in Chg (CI)	p- value	Adj
O'Mahen, 2022 (Pr)(A)	GAD-7	0-21	Worse	All	IG1	34 (34)	57	57	10.3 (4.4)	9.5 (4.5)	-5.1 (4.3)	-3.8 (4.7)	-1.3 (-2.9 to 0.4)	NR	NR
Suchan, 2022 ¹⁶⁰ (PP)(A or D)	GAD-7	0-21	Worse	All	IG1	8	25	29	13.4 (5)	11.7 (5.5)	-6.8 (4.8)	-2.1 (5.2)	-4.7 (-7.4 to -2.1)	NR	NR
Suchan, 2022 (PP)(A or D)	GAD-7	0-21	Worse	All	IG1	13 (NR)	24	30	13.4 (5)	11.7 (5.5)	-7.6 (4.6)	-3.4 (5.4)	-4.1 (-6.8 to -1.4)	NR	NR
Torres- Platas, 2019 ¹⁶² (O)(A or D)	GAD-7	0-21	Worse	All	IG1	8	27	26	11.4 (3.8)	12.6 (5.1)	-6.4 (5)	-2 (3.8)	-4.4 (-6.8 to -2)	0.001	No
Roy-Byrne, 2010 ¹⁵⁵ (G)(A)	GADSS	0-24	Worse	GAD	IG1	26	NR	NR	13.4 (NR)	13.7 (NR)	-4.5 (NR)	-3.3 (NR)	-1.6 (-2.4 to -0.8)	<0.00 1	Yes
Roy-Byrne, 2010 ¹⁵⁵ (G)(A)	GADSS	0-24	Worse	GAD	IG1	52	NR	NR	13.4 (NR)	13.7 (NR)	-5.7 (NR)	-3.7 (NR)	-2.3 (-3.2 to -1.5)	<0.00 1	Yes
Roy-Byrne, 2010 ¹⁵⁵ (G)(A)	GADSS	0-24	Worse	GAD	IG1	78	NR	NR	13.4 (NR)	13.7 (NR)	-6.1 (NR)	-4.1 (NR)	-2.4 (-3.2 to -1.5)	<0.00 1	Yes
Stanley, 2009 ¹⁵⁸ (O)(A)	GADSS	0-24	Worse	All	IG1	13	65	50	11.4 (3.6)	11.3 (3.4)	-2.8 (3.6)	-1.4 (4.1)	-1.4 (-2.8 to 0)	0.19	Yes
Stanley, 2009 (O)(A)	GADSS	0-24	Worse	All	IG1	26	53	42	11.4 (3.6)	11.3 (3.4)	-2.8 (3.8)	-1.6 (4.2)	-1.2 (-2.8 to 0.4)	0.97	Yes
Stanley, 2009 ¹⁵⁸ (O)(A)	GADSS	0-24	Worse	All	IG1	39	54	42	11.4 (3.6)	11.3 (3.4)	-2.8 (4)	-1.7 (4.5)	-1.1 (-2.8 to 0.6)	0.97	Yes
Stanley, 2009 ¹⁵⁸ (O)(A)	GADSS	0-24	Worse	All	IG1	52	51	41	11.4 (3.6)	11.3 (3.4)	-2.9 (3.7)	-2.1 (4.2)	-0.8 (-2.4 to 0.8)	0.97	Yes

Author, Year (Pop)*	Measure	Scale range	Higher=	Analyzed	IG	FUP, wks	IG n	CG n	IG BL Mean (SD)	CG BL Mean (SD)	IG Chg Mean (SD)	CG Chg Mean (SD)	Diff in Chg (CI)	p- value	Adj
Stanley, 2009 ¹⁵⁸ (O)(A)	GADSS	0-24	Worse	All	IG1	61	52	42	11.4 (3.6)	11.3 (3.4)	-2.7 (4.3)	-1.8 (4.1)	-0.9 (-2.6 to 0.8)	0.97	Yes
Stanley, 2014 ¹⁵⁹ (O)(A)	GADSS	0-24	Worse	All	IG1	26	60	68	11.7 (3.9)	11.9 (4.4)	-2.9 (4)	-0.7 (4.5)	-2.2 (-3.7 to -0.7)	0.003	Yes
Fletcher, 2005 ¹⁴³ (G)(A or D)	HADS-A	0-21	Worse	All	IG1	12	15	15	9.9 (2.2)	10.3 (2.2)	-1.8 (2.8)	-1.8 (2.9)	0.1 (-2 to 2.1)	0.779	NR
Kendrick, 2005 ¹⁴⁶ (G)(A or D)	HADS-A	0-21	Worse	All	IG1	8	90	78	NR	NR	FU=9. 6 (4.2)	FU=9.2 (4)	0.1 (-1.3 to 1.4)	0.925	Yes
Kendrick, 2005 ¹⁴⁶ (G)(A or D)	HADS-A	0-21	Worse	All	IG1	26	90	78	NR	NR	FU=8. 7 (4.5)	FU=7.6 (4.3)	1.6 (0 to 3.2)	0.053	Yes
Kendrick, 2005 ¹⁴⁶ (G)(A or D)	HADS-A	0-21	Worse	All	IG2	8	79	78	NR	NR	FU=9. 8 (3.7)	FU=9.2 (4)	0.7 (-0.8 to 2.1)	0.351	Yes
Kendrick, 2005 ¹⁴⁶ (G)(A or D)	HADS-A	0-21	Worse	All	IG2	26	79	78	NR	NR	FU=8. 2 (3.8)	FU=7.6 (4.3)	0.9 (-0.7 to 2.6)	0.269	Yes
Lam, 2010 ¹⁴⁸ (O)(A or D)	HADS-A	0-21	Worse	All	IG1	6	149	150	5 (3.7)	4.7 (2.8)	-1 (3.4)	-1.4 (2.9)	0.4 (-0.1 to 1)	0.146	Yes
Lam, 2010 ¹⁴⁸ (O)(A or D)	HADS-A	0-21	Worse	All	IG1	12	149	150	5 (3.7)	4.7 (2.8)	-1.1 (3.8)	-1.5 (3)	0.4 (-0.1 to 1)	0.146	Yes
Lam, 2010 ¹⁴⁸ (O)(A or D)	HADS-A	0-21	Worse	All	IG1	26	149	150	5 (3.7)	4.7 (2.8)	-1.3 (3.8)	-1.7 (3)	0.4 (-0.1 to 1)	0.146	Yes
Lam, 2010 ¹⁴⁸ (O)(A or D)	HADS-A	0-21	Worse	All	IG1	52	149	150	5 (3.7)	4.7 (2.8)	-1.2 (4.1)	-1.6 (3.2)	0.4 (-0.1 to 1)	0.146	Yes

Author, Year (Pop)*	Measure	Scale range	Higher=	Analyzed	IG	FUP, wks	IG n	CG n	IG BL Mean (SD)	CG BL Mean (SD)	IG Chg Mean (SD)	CG Chg Mean (SD)	Diff in Chg (CI)	p- value	Adj
Schreuders, 2007 ¹⁵⁶	HADS-A	0-21	Worse	All	IG1	13	61	69	8.2 (3.9)	9 (4.1)	-1.5 (3.7)	-1.4 (3.4)	0 (-1.3 to 1.2)	0.558	Yes
(G)(A or D)									(0.0)		(0.7)	(0.1)	10 1.2)		
Seekles, 2011 ¹⁵⁷ (G)(A or D)	HADS-A	0-21	Worse	All	IG1	8	55	53	9.7 (4.1)	9.8 (4)	-1 (2.7)	-0.5 (2.9)	-0.5 (-1.5 to 0.5)	0.31	No
Sundquist, 2015 ¹⁶¹	HADS-A	0-21	Worse	All	IG1	8	83	86	12 (3.7)	13 (3.2)	NR	NR	0.2 (-0.9 to 1.4)	0.69	No
(G)(A or D) Linden, 2005 ¹⁵⁰ (G)(A)	HAM-A	0-56	Worse	All	IG1	14.5	31	32	26.8 (8.3)	24 (8.3)	-9.5 (9.6)	-1.5 (8.6)	-8 (-12.5 to -3.5)	NR	NR
Roy-Byrne, 2010 ¹⁵⁵ (G)(A)	PDSS-SR	0-28	Worse	PD	IG1	26	NR	NR	13.8 (NR)	13.8 (NR)	-7.8 (NR)	-5.7 (NR)	-2 (-3.5 to -0.4)	0.04	Yes
Roy-Byrne, 2010 ¹⁵⁵ (G)(A)	PDSS-SR	0-28	Worse	PD	IG1	52	NR	NR	13.8 (NR)	13.8 (NR)	-8.2 (NR)	-5.4 (NR)	-2.7 (-4.3 to -1.1)	0.003	Yes
Roy-Byrne, 2010 ¹⁵⁵ (G)(A)	PDSS-SR	0-28	Worse	PD	IG1	78	NR	NR	13.8 (NR)	13.8 (NR)	-7.7 (NR)	-6.4 (NR)	-1.2 (-3 to 0.5)	0.32	Yes
Rollman, 2018 ¹⁵⁴ (G)(A)	PROMIS- Anxiety	36.3- 82.7	Worse	<15 on GAD-7 at BL	IG1	26	187	60	NR	NR	NR	NR	NR	<0.05	Yes
Rollman, 2018 ¹⁵⁴ (G)(A)	PROMIS- Anxiety	36.3- 82.7	Worse	<15 on PHQ-9 at BL	IG1	26	182	60	NR	NR	NR	NR	NR	NR, NSD	Yes
Rollman, 2018 ¹⁵⁴ (G)(A)	PROMIS- Anxiety	36.3- 82.7	Worse	<4 year college	IG1	26	164	49	NR	NR	NR	NR	NR	<0.05	Yes
Rollman, 2018 ¹⁵⁴ (G)(A)	PROMIS- Anxiety	36.3- 82.7	Worse	≥15 on GAD-7 at BL	IG1	26	114	41	NR	NR	NR	NR	NR	NR, NSD	Yes

Author, Year (Pop)*	Measure	Scale range	Higher=	Analyzed	IG	FUP, wks	IG n	CG n	IG BL Mean (SD)	CG BL Mean (SD)	IG Chg Mean (SD)	CG Chg Mean (SD)	Diff in Chg (CI)	p- value	Adj
Rollman, 2018 ¹⁵⁴ (G)(A)	PROMIS- Anxiety	36.3- 82.7	Worse	≥15 on PHQ-9 at BL	IG1	26	119	40	NR	NR	NR	NR	NR	NR, NSD	Yes
Rollman, 2018 ¹⁵⁴ (G)(A)	PROMIS- Anxiety	36.3- 82.7	Worse	≥4 year college	IG1	26	137	52	NR	NR	NR	NR	NR	NR, NSD	Yes
Rollman, 2018 ¹⁵⁴ (G)(A)	PROMIS- Anxiety	36.3- 82.7	Worse	Age 18- 34 years	IG1	26	108	37	NR	NR	NR	NR	NR	NR, NSD	Yes
Rollman, 2018 ¹⁵⁴ (G)(A)	PROMIS- Anxiety	36.3- 82.7	Worse	Age 35- 59 years	IG1	26	149	51	NR	NR	NR	NR	NR	<0.05	Yes
Rollman, 2018 ¹⁵⁴ (G)(A)	PROMIS- Anxiety	36.3- 82.7	Worse	Age 60- 75 years	IG1	26	44	13	NR	NR	NR	NR	NR	NR, NSD	Yes
Rollman, 2018 ¹⁵⁴ (G)(A)	PROMIS- Anxiety	36.3- 82.7	Worse	All	IG1	13	301	101	65.7 (14.6)	65.1 (8.7)	-6.8 (12.7)	-5.4 (8.7)	-1.4 (-4.1 to 1.3)	NR, NSD	Yes
Rollman, 2018 ¹⁵⁴ (G)(A)	PROMIS- Anxiety	36.3- 82.7	Worse	All	IG1	26	301	101	65.7 (14.6)	65.1 (8.7)	-9 (13)	-6.6 (8.7)	-2.4 (-5.1 to 0.3)	0.02	Yes
Rollman, 2018 ¹⁵⁴ (G)(A)	PROMIS- Anxiety	36.3- 82.7	Worse	All	IG1	52	301	101	65.7 (14.6)	65.1 (8.7)	-9 (13.1)	-7.8 (8.8)	-1.2 (-3.9 to 1.5)	NR, NSD	Yes
Rollman, 2018 ¹⁵⁴ (G)(A)	PROMIS- Anxiety	36.3- 82.7	Worse	All	IG2	13	302	101	65.6 (13.7)	65.1 (8.7)	-6.4 (12.4)	-5.4 (8.7)	-1 (-3.6 to 1.6)	NR	NR
Rollman, 2018 ¹⁵⁴ (G)(A)	PROMIS- Anxiety	36.3- 82.7	Worse	All	IG2	26	302	101	65.6 (13.7)	65.1 (8.7)	-8.9 (12.2)	-6.6 (8.7)	-2.3 (-4.9 to 0.3)	NR	NR
Rollman, 2018 ¹⁵⁴ (G)(A)	PROMIS- Anxiety	36.3- 82.7	Worse	All	IG2	52	302	101	65.6 (13.7)	65.1 (8.7)	-9.6 (11.9)	-7.8 (8.8)	-1.8 (-4.3 to 0.7)	NR	NR

Author, Year (Pop)*	Measure	Scale range	Higher=	Analyzed	IG	FUP, wks	IG n	CG n	IG BL Mean (SD)	CG BL Mean (SD)	IG Chg Mean (SD)	CG Chg Mean (SD)	Diff in Chg (CI)	p- value	Adj
Rollman, 2018 ¹⁵⁴ (G)(A)	PROMIS- Anxiety	36.3- 82.7	Worse	Female	IG1	26	235	82	NR	NR	NR	NR	NR	<0.05	Yes
Rollman, 2018 ¹⁵⁴ (G)(A)	PROMIS- Anxiety	36.3- 82.7	Worse	Male	IG1	26	66	19	NR	NR	NR	NR	NR	NR, NSD	Yes
Rollman, 2018 ¹⁵⁴ (G)(A)	PROMIS- Anxiety	36.3- 82.7	Worse	nonWhite (NOS)	IG1	26	44	24	NR	NR	NR	NR	NR	<0.05	Yes
Rollman, 2018 ¹⁵⁴ (G)(A)	PROMIS- Anxiety	36.3- 82.7	Worse	White	IG1	26	257	77	NR	NR	NR	NR	NR	NR, NSD	Yes
Clark, 2022 ¹⁴¹ (G)(A)	SAD composite	NR	Worse	All	IG1	13	34	33	0.7 (0.9)	0.7 (0.7)	-1.5 (1.1)	0.1 (0.8)	-1.6 (-2 to -1.2)	<0.00	Yes
Clark, 2022 ¹⁴¹ (G)(A)	SAD composite	NR	Worse	All	IG1	52	34	34	0.7 (0.9)	0.7 (0.7)	-2.4 (1)	-0.1 (0.8)	-2.3 (-2.7 to -1.9)	<0.00 1	Yes
Clark, 2022 ¹⁴¹ (G)(A)	SAD composite	NR	Worse	All	IG2	13	34	33	0.8 (0.6)	0.7 (0.7)	-1.2 (0.7)	0.1 (0.8)	-1.2 (-1.6 to -0.8)	<0.00	Yes
Clark, 2022 ¹⁴¹ (G)(A)	SAD composite	NR	Worse	All	IG2	52	34	34	0.8 (0.6)	0.7 (0.7)	-2.1 (0.7)	-0.1 (0.8)	-2 (-2.4 to -1.6)	<0.00 1	Yes
Sundquist, 2015 ¹⁶¹ (G)(A or D)	SCL- ASS8	NR	Worse	All	IG1	8	84	89	1.3 (NR)	1.4 (NR)	-0.5 (0.6)	-0.5 (0.7)	0 (-0.2 to 0.2)	NR	NR
Stanley, 2009 ¹⁵⁸ (O)(A)	SIGH-A	0-56	Worse	All	IG1	13	65	50	19.4 (7.7)	19.1 (7.9)	-4.3 (7.6)	-3 (7.7)	-1.3 (-4.1 to 1.5)	0.23	Yes
Stanley, 2009 ¹⁵⁸ (O)(A)	SIGH-A	0-56	Worse	All	IG1	26	53	42	19.4 (7.7)	19.1 (7.9)	-4.9 (7.7)	-2.9 (8.3)	-2 (-5.2 to 1.2)	0.55	Yes

Author, Year (Pop)*	Measure	Scale range	Higher=	Analyzed	IG	FUP, wks	IG n	CG n	IG BL Mean (SD)	CG BL Mean (SD)	IG Chg Mean (SD)	CG Chg Mean (SD)	Diff in Chg (CI)	p- value	Adj
Stanley, 2009 ¹⁵⁸ (O)(A)	SIGH-A	0-56	Worse	All	IG1	39	54	42	19.4 (7.7)	19.1 (7.9)	-5.8 (7.9)	-3.2 (8.4)	-2.6 (-5.9 to 0.7)	0.55	Yes
Stanley, 2009 ¹⁵⁸ (O)(A)	SIGH-A	0-56	Worse	All	IG1	52	51	41	19.4 (7.7)	19.1 (7.9)	-6.2 (7.2)	-3.4 (7.9)	-2.8 (-5.9 to 0.3)	0.55	Yes
Stanley, 2009 ¹⁵⁸ (O)(A)	SIGH-A	0-56	Worse	All	IG1	61	52	42	19.4 (7.7)	19.1 (7.9)	-5.5 (8)	-4 (8)	-1.5 (-4.7 to 1.7)	0.55	Yes
Stanley, 2014 ¹⁵⁹ (O)(A)	SIGH-A	0-56	Worse	All	IG1	26	60	68	19.8 (8.5)	21 (9.7)	-4.5 (9.3)	-1 (10.1)	-3.5 (-6.9 to -0.1)	0.015	Yes
Roy-Byrne, 2010 ¹⁵⁵ (G)(A)	SPIN	0-68	Worse	SAnD	IG1	26	NR	NR	40.9 (NR)	41.8 (NR)	-13.5 (NR)	-7.4 (NR)	-7.1 (-12.1 to -2)	0.03	Yes
Roy-Byrne, 2010 ¹⁵⁵ (G)(A)	SPIN	0-68	Worse	SAnD	IG1	52	NR	NR	40.9 (NR)	41.8 (NR)	-15.6 (NR)	-10.8 (NR)	-5.7 (-10.7 to -0.7)	0.08	Yes
Roy-Byrne, 2010 ¹⁵⁵ (G)(A)	SPIN	0-68	Worse	SAnD	IG1	78	NR	NR	40.9 (NR)	41.8 (NR)	-16.7 (NR)	-13.1 (NR)	-4.5 (-9.7 to 0.8)	0.19	Yes
Burger, 2020 ¹⁴⁰ (Pr)(A or D)	STAI	20-80	Worse	All	IG1	g24	115	120	48.6 (8.7)	48.5 (8.4)	-0.9 (10.4)	-5.3 (9.9)	4.5 (2 to 7)	<0.00	Yes
Burger, 2020 ¹⁴⁰ (Pr)(A or D)	STAI	20-80	Worse	All	IG1	g36	98	108	48.6 (8.7)	48.5 (8.4)	-5.4 (9.8)	-7 (11.1)	1.5 (-1.2 to 4.2)	0.275	Yes
Burger, 2020 ¹⁴⁰ (Pr)(A or D)	STAI	20-80	Worse	All	IG1	p06	94	83	48.6 (8.7)	48.5 (8.4)	-7.7 (10.4)	-7.1 (11.8)	-1.4 (-4.4 to 1.5)	0.342	Yes
Burger, 2020 ¹⁴⁰ (Pr)(A or D)	STAI	20-80	Worse	All	IG1	p26 (56)	91	97	48.6 (8.7)	48.5 (8.4)	-6.5 (11.9)	-7.7 (10.4)	0.9 (-2.2 to 4.1)	0.560	Yes

Author, Year (Pop)*	Measure	Scale range	Higher=	Analyzed	IG	FUP, wks	IG n	CG n	IG BL Mean (SD)	CG BL Mean (SD)	IG Chg Mean (SD)	CG Chg Mean (SD)	Diff in Chg (CI)	p- value	Adj
Linden, 2005 ¹⁵⁰ (G)(A)	STAI	20-80	Worse	All	IG1	14.5	31	32	52.2 (11.8)	52.1 (10.5)	-7.6 (12.8)	-1.4 (11.8)	-6.2 (-12.3 to -0.1)	NR	NR
Stanley, 2014 ¹⁵⁹ (O)(A)	STAI-T	20-80	Worse	All	IG1	26	60	68	46.7 (9.1)	47.5 (9.1)	-7 (9.7)	-2.1 (10.1)	-4.8 (-8.3 to -1.4)	0.004	Yes
Vera, 2021 (G)(A) ¹⁶³	DASS-21 Anx	0-28	Worse	All	IG1	20	22	27	26.7 (11.9)	18.3 (10.2)	-13.4 (11.8)	-5.7 (10.2)	-7.7 (-13.9 to -1.6)	0.013	Yes
	DASS-21 Anx	0-28	Worse	All	IG1	28	26	29	26.7 (11.9)	18.3 (10.2)	-12.5 (12.1)	-4.7 (10.2)	-7.8 (-13.7 to -1.9)	0.013	Yes

^{*(}G)-General adult population; (O)-Older adult population; (P) Perinatal population; (A) Study required anxiety; (A or D) Anxiety or Depression allowed.

Abbreviations: BAI = Beck Anxiety Inventory; BSI = Brief Symptom Inventory; CG = control group; CI = confidence interval; FUP = followup; GAD = Generalized Anxiety Disorder assessment; GADSS = Generalized Anxiety Disorder Severity Scale; HADS-A = Hospital Anxiety and Depression Scale - Anxiety; IG = intervention group; NOS = not otherwise specified; PD = panic disorder; PDSS-SR = Panic Disorder Severity Scale- Self Report; PROMIS-Anxiety = Patient-Reported Outcomes Measurement Information System - Anxiety; SAnD = social anxiety disorder; SCL-ASS8 = Symptom Checklist - Anxiety Symptom Scale; SD = standard deviation; SIGH-A = Structured Interview Guide for the Hamilton Anxiety Rating Scale; SPIN = Social Phobia Inventory; STAI = State Trait Anxiety Inventory.

Author, Year (Pop)*	Outcome	Measure	IG	Analyzed	FUP, wks	OR (95% CI)	IG n/N (%)	CG n/N (%)	p- value	Adj
Gensichen,	Anxiety	BAI <11.1	IG1	All	26	2.12 (1.19	44/230	19/189	NR	No
2019 ¹⁴⁴ (G)(A)	remission					to 3.77)	(27.0)	(13.0)		
Gensichen,	Anxiety	BAI <11.1	IG1	All	52	2.21 (1.3	54/230	23/189	NR	No
2019 ¹⁴⁴ (G)(A)	remission					to 3.77)	(34.0)	(16.0)		
Gensichen,	Anxiety	No panic attacks	IG1	All	26	1.05 (0.7	84/230	67/189	0.019	No
2019 ¹⁴⁴ (G)(A)	remission					to 1.56)	(48.6)	(41.9)		
Gensichen,	Anxiety	No panic attacks	IG1	All	52	1.27 (0.85	88/230	62/189	0.019	No
2019 ¹⁴⁴ (G)(A)	remission					to 1.9)	(53.3)	(42.2)		
Graham, 2020 ¹⁴⁵	Anxiety	Recovery from anxiety	IG1	All	8	2.24 (1.07	42/74	27/72	NR	Yes
(G)(A or D)	remission					to 4.68)	(56.9)	(37.9)		
Gensichen,	Anxiety	10.3-pt decrease in BAI	IG1	All	26	1.07 (0.69	59/230	46/189	NR	No
2019 ¹⁴⁴ (G)(A)	response					to 1.67)	(37.0)	(31.0)		
Gensichen,	Anxiety	10.3-pt decrease in BAI	IG1	All	52	1.29 (0.83	66/230	45/189	NR	No
2019 ¹⁴⁴ (G)(A)	response					to 2)	(42.0)	(32.0)		
Stanley, 2014 ¹⁵⁹	Anxiety	20% reduction in sx	IG1	All	26	2.22 (1.02	24/74	13/73	0.125	No
(O)(A)	response					to 4.8)	(32.4)	(17.8)		
Stanley, 2009 ¹⁵⁸	Anxiety	GADSS ≥ -2.0	IG1	All	13	1.26 (0.64	38/70	31/64	NR	NR
(O)(A)	response	(meaningful change				to 2.49)	(54.3)	(48.4)		
		score)								
Stanley, 2009 ¹⁵⁸	Anxiety	GADSS ≥ -2.0	IG1	All	61	1.18 (0.59	29/70	24/64	NR	NR
(O)(A)	response	(meaningful change				to 2.36)	(41.4)	(37.5)		
		score)								

^{*(}G)-General adult population; (O)-Older adult population; (P) Perinatal population; (A) Study required anxiety; (A or D) Anxiety or Depression allowed.

Abbreviations: BAI = Beck Anxiety Inventory; CI = confidence interval; CG = control group; FUP = followup; NR = not reported; GADSS = Generalized Anxiety Disorder Severity Scale; IG = intervention group; OR = odds ratio.

Appendix F Table 11. Results for Anxiety Symptoms Severity From ESRs of Psychological Treatment of Anxiety Compared to Controls (KQ4)

Author, Year	Population	Intervention	Control	Outcome	Followup	k	N analyzed	SMD (95% CI)	<i>f</i> ² (%)
Cuijpers,	GAD	CBT	Control,	Anxiety	Post-tx	31	NR	-0.80 (-0.93 to	33
2016 ¹⁶⁴			nonactive	Sx				-0.67)	
van Dis,	GAD	CBT	Any	Anxiety	FUP 52+	10	NR	-0.22 (-0.42 to	18
2019 ¹⁶⁷				Sx				-0.02)	
	GAD	CBT	Any	Anxiety	FUP 4-26	3	NR	-0.07 (-0.63 to	73
			_	Sx				0.50)	
	GAD	CBT	Any	Anxiety	FUP 26-	11	NR	-0.40 (-0.67 to	59
			_	Sx	52			-0.13)	
Cuijpers,	GAD (Adjusted for	CBT	Control,	Anxiety	Post-tx	42	NR	-0.59 (-0.75 to	62
2016 ¹⁶⁴	publication bias)		nonactive	Sx		<u> </u>		-0.44)	
	GAD (Low RoB only)	CBT	Control,	Anxiety	Post-tx	9	NR	-0.82 (-1.04 to	46
			nonactive	Sx		ļ		-0.60)	
	SAnD	CBT	Control,	Anxiety	Post-tx	48	NR	-0.88 (-1.03 to	64
		007	nonactive	Sx	EUD =0			-0.74)	
van Dis,	SAnD	CBT	Any	Anxiety	FUP 52+	3	NR	-0.42 (-0.79 to	0
2019 ¹⁶⁷	0.4 5	ODT		Sx	FUD 4 00	-	ND	-0.04)	
	SAnD	CBT	Any	Anxiety	FUP 4-26	4	NR	-0.60 (-0.85 to	0
	0.4 5	ODT		Sx	ELID OO	_	ND	-0.36)	
	SAnD	CBT	Any	Anxiety	FUP 26-	3	NR	-0.34 (-0.61 to	0
O!!	CARD (Law DaD ank)	ODT	Control	Sx	52		ND	-0.07)	74
Cuijpers, 2016 ¹⁶⁴	SAnD (Low RoB only)	CBT	Control,	Anxiety	Post-tx	8	NR	-0.76 (-1.06 to	71
	PD	CBT	nonactive	Sx	Doot tv	40	ND	-0.47)	77
Cuijpers, 2016 ¹⁶⁴	PD	CBI	Control, nonactive	Anxiety Sx	Post-tx	42	NR	-0.81 (-1.04 to -0.59)	' '
van Dis,	PD	CBT		Anxiety	FUP 52+	5	NR	-0.59)	0
2019 ¹⁶⁷	PD	CBI	Any	Sx	FUP 52+	3	INK	0.19)	0
2019	PD	CBT	Any	Anxiety	FUP 4-26	6	NR	-0.27 (-0.55 to	8
	FB	СВТ	Ally	Sx	FUF 4-20	0	INIX	0.01)	0
	PD	CBT	Any	Anxiety	FUP 26-	9	NR	-0.35 (-0.59 to	12
			Ally	Sx	52	3	INIX	-0.11)	12
Cuijpers,	PD (Low RoB only)	CBT	Control,	Anxiety	Post-tx	4	NR	-0.61 (-0.96 to	26
2016 ¹⁶⁴			nonactive	Sx				-0.27)	

Appendix F Table 11. Results for Anxiety Symptoms Severity From ESRs of Psychological Treatment of Anxiety Compared to Controls (KQ4)

Author, Year	Population	Intervention	Control	Outcome	Followup	k	N analyzed	SMD (95% CI)	<i>f</i> ² (%)
Gould, 2012 ¹⁶⁵	Older adults	CBT	Control, nonactive	Anxiety Sx	Post-tx	7	215	-0.66 (-0.94 to -0.38)	0.0
	Older adults	CBT	Control, active	Anxiety Sx	Post-tx	7	348	-0.20 (-0.42 to 0.01)	0.0
	Older adults	CBT	Control, active	Anxiety Sx	52	3	172	-0.21 (-0.76 to 0.35)	65.1
	Older adults	CBT	Control, active	Anxiety Sx	26	4	202	-0.29 (-0.57 to -0.01)	0.0
	Older adults	CBT	Control, active	Anxiety Sx	13	3	164	-0.40 (-0.91 to 0.12)	55.1
Li, 2022 ⁸⁴	Perinatal	CBT	Any	Anxiety Sx	Post-tx	13	919	-0.79 (-1.16 to -0.43)	85
	Perinatal	СВТ	Any	Anxiety Sx	Long-term (~12 months)	33	3063	-0.63 (-0.83 to -0.43)	84

Abbreviations: CBT = cognitive behavioral therapy; FUP = followup; GAD = generalized anxiety disorder; NR = not reported; PD = panic disorder; RoB = risk of bias; SAnD = social anxiety disorder SMD = standardized mean difference; Sx = symptoms; Tx = treatment.

Author, Year (Pop)*	Outcome	Measure	Scale range	Higher=	Analyzed	IG	FUP, wks	IG n	CG n	IG BL Mean (SD)	CG BL Mean (SD)	IG Chg Mean (SD)	CG Chg Mean (SD)	Diff in Chg (CI)	p- value	Adj
Corpas, 2021 (G)(A or D) ¹⁴²	Depression symptoms	PHQ-9	0-27	Worse	All	IG1	8	53	52	12.8 (3.8)	13.4 (3.5)	-3 (4.1)	-1.4 (3.3)	-1.6 (-3.1 to -0.2)	0.041	NR
King, 2000 ¹⁴⁷ (G)(A or D)	Depression symptoms	BDI	0-63	Worse	All	IG1	17	56	62	27.6 (8.4)	26.5 (8.9)	-14.9 (9)	-9.3 (10.7)	-5.6 (-9.2 to -2)	NR	NR
King, 2000 ¹⁴⁷ (G)(A or D)	Depression symptoms	BDI	0-63	Worse	All	IG1	52	50	57	27.6 (8.4)	26.5 (8.9)	-18.3 (8.6)	-16.3 (8.7)	-2 (-5.3 to 1.3)	NR	NR
King, 2000 ¹⁴⁷ (G)(A or D)	Depression symptoms	BDI	0-63	Worse	All	IG2	17	62	62	25.4 (8.6)	26.5 (8.9)	-13.9 (8.2)	-9.3 (10.7)	-4.6 (-8 to -1.2)	NR	NR
King, 2000 ¹⁴⁷ (G)(A or D)	Depression symptoms	BDI	0-63	Worse	All	IG2	52	58	57	25.4 (8.6)	26.5 (8.9)	-14.3 (9)	-16.3 (8.7)	2 (-1.2 to 5.2)	NR	NR
Proudfoot, 2004 ¹⁵³ (G)(A or D)	Depression symptoms	BDI	0-63	Worse	All	IG1	8	95	100	24.9 (10.8)	24.7 (9.2)	-12.8 (10.1)	-6.3 (10.2)	-6.5 (-9.3 to -3.7)	0.35	Yes
Proudfoot, 2004 ¹⁵³ (G)(A or D)	Depression symptoms	BDI	0-63	Worse	All	IG1	13	93	85	24.9 (10.8)	24.7 (9.2)	-12.8 (10.6)	-8.3 (10.2)	-4.5 (-7.6 to -1.4)	0.35	Yes
Proudfoot, 2004 ¹⁵³ (G)(A or D)	Depression symptoms	BDI	0-63	Worse	All	IG1	21	83	81	24.9 (10.8)	24.7 (9.2)	-15.3 (9.8)	-11.2 (9.8)	-4.1 (-7.1 to -1.1)	0.35	Yes
Proudfoot, 2004 ¹⁵³ (G)(A or D)	Depression symptoms	BDI	0-63	Worse	All	IG1	34	94	92	24.9 (10.8)	24.7 (9.2)	-15.6 (9.9)	-9.8 (10.4)	-5.8 (-8.7 to -2.9)	0.35	Yes
Stanley, 2009 ¹⁵⁸ (O)(A)	Depression symptoms	BDI-II	0-63	Worse	All	IG1	13	65	50	16.3 (8)	16.4 (9.5)	-6.1 (7.5)	-3.6 (9)	-2.5 (-5.5 to 0.5)	0.02	Yes
Stanley, 2009 ¹⁵⁸ (O)(A)	Depression symptoms	BDI-II	0-63	Worse	All	IG1	26	53	42	16.3 (8)	16.4 (9.5)	-7 (7.6)	-5.5 (9)	-1.5 (-4.8 to 1.8)	0.16	Yes
Stanley, 2009 ¹⁵⁸	Depression symptoms	BDI-II	0-63	Worse	All	IG1	39	54	42	16.3 (8)	16.4 (9.5)	-6.6 (7.6)	-6.1 (8.5)	-0.5 (-3.7 to	0.16	Yes

Author, Year (Pop)*	Outcome	Measure	Scale range	Higher=	Analyzed	IG	FUP, wks	IG n	CG n	IG BL Mean (SD)	CG BL Mean (SD)	IG Chg Mean (SD)	CG Chg Mean (SD)	Diff in Chg (CI)	p- value	Adj
(O)(A)														2.7)		
Stanley, 2009 ¹⁵⁸ (O)(A)	Depression symptoms	BDI-II	0-63	Worse	All	IG1	52	51	41	16.3 (8)	16.4 (9.5)	-7.8 (7.5)	-6.3 (8.5)	-1.5 (-4.8 to 1.8)	0.16	Yes
Stanley, 2009 ¹⁵⁸ (O)(A)	Depression symptoms	BDI-II	0-63	Worse	All	IG1	61	52	42	16.3 (8)	16.4 (9.5)	-8 (7.7)	-5 (8.6)	-3 (-6.3 to 0.3)	0.16	Yes
Lang, 2006 ¹⁴⁹ (G)(A or D)	Depression symptoms	BSI-D	0-72	Worse	All	IG1	4	25	27	69.9 (8.8)	68.7 (8.2)	-7.9 (10.2)	-1.5 (8.4)	-6.4 (-11.5 to -1.3)	NR	NR
Lang, 2006 ¹⁴⁹ (G)(A or D)	Depression symptoms	BSI-D	0-72	Worse	All	IG1	16	22	25	69.9 (8.8)	68.7 (8.2)	-7.6 (8.9)	-2 (8.4)	-5.6 (-10.5 to -0.7)	NR	NR
Lang, 2006 ¹⁴⁹ (G)(A or D)	Depression symptoms	BSI-D	0-72	Worse	All	IG1	30	21	25	69.9 (8.8)	68.7 (8.2)	-2.7 (9.1)	-3 (8.5)	0.3 (-4.8 to 5.4)	<0.001	NR
Burger, 2020 ¹⁴⁰ (Pr)(A or D)	Depression symptoms	EPDS	0-30	Worse	All	IG1	g24	120	120	9.8 (4.1)	9.7 (4.1)	0.6 (4.6)	-0.5 (4.4)	1.2 (0.2 to 2.1)	0.015	Yes
Burger, 2020 ¹⁴⁰ (Pr)(A or D)	Depression symptoms	EPDS	0-30	Worse	All	IG1	g36	97	104	9.8 (4.1)	9.7 (4.1)	-0.4 (4.4)	-1.4 (4.4)	0.8 (-0.2 to 1.8)	0.136	Yes
Burger, 2020 ¹⁴⁰ (Pr)(A or D)	Depression symptoms	EPDS	0-30	Worse	All	IG1	p06	90	88	9.8 (4.1)	9.7 (4.1)	-1.4 (4.4)	-1.3 (4.6)	-0.1 (-1.2 to 1)	0.844	Yes
Burger, 2020 ¹⁴⁰ (Pr)(A or D)	Depression symptoms	EPDS	0-30	Worse	All	IG1	p26 (56)	87	95	9.8 (4.1)	9.7 (4.1)	-1.8 (4.8)	-1.4 (4.8)	-0.3 (-1.6 to 1)	0.647	Yes
O'Mahen, 2022 (Pr)(A)	Depression symptoms	EPDS	0-30	Worse	All	IG1	10	45	51	13.6 (4.5)	11.4 (5.2)	-3.2 (4.4)	-0.9 (5.2)	-2.3 (-4.3 to -0.4)	<0.05	NR
O'Mahen, 2022 (Pr)(A)	Depression symptoms	EPDS	0-30	Worse	All	IG1	18	45	51	13.6 (4.5)	11.4 (5.2)	-4.2 (4.6)	-1.9 (5.2)	-2.3 (-4.3 to -0.3)	<0.05	NR

Author, Year (Pop)*	Outcome	Measure	Scale range	Higher=	Analyzed	IG	FUP, wks	IG n	CG n	IG BL Mean (SD)	CG BL Mean (SD)	IG Chg Mean (SD)	CG Chg Mean (SD)	Diff in Chg (CI)	p- value	Adj
O'Mahen, 2022 (Pr)(A)	Depression symptoms	EPDS	0-30	Worse	All	IG1	34 (34)	45	51	13.6 (4.5)	11.4 (5.2)	-5.7 (4.7)	-3 (5.1)	-2.7 (-4.7 to -0.8)	<0.01	NR
Suchan, 2022 (PP)(A or D)	Depression symptoms	EPDS	0-30	Worse	All	IG1	8	25	29	14.5 (4.3)	15.4 (4.8)	-4.9 (5.1)	-3.1 (4.9)	-1.8 (-4.5 to 0.8)	NR	NR
Suchan, 2022 (PP)(A or D)	Depression symptoms	EPDS	0-30	Worse	All	IG1	13 (NR)	24	30	14.5 (4.3)	15.4 (4.8)	-5.7 (4.3)	-3.9 (5.4)	-1.8 (-4.5 to 0.8)	NR	NR
Fletcher, 2005 ¹⁴³ (G)(A or D)	Depression symptoms	HADS-D	0-21	Worse	All	IG1	12	15	15	8.9 (2.2)	7.9 (3)	-1.4 (3.3)	-1.6 (3)	0.2 (-2.1 to 2.5)	0.349	NR
Lam, 2010 ¹⁴⁸ (O)(A or D)	Depression symptoms	HADS-D	0-21	Worse	All	IG1	6	149	150	4.9 (4.4)	3.9 (3.5)	0.4 (4)	0.8 (4.2)	0 (-0.7 to 0.7)	0.972	Yes
Lam, 2010 ¹⁴⁸ (O)(A or D)	Depression symptoms	HADS-D	0-21	Worse	All	IG1	12	149	150	4.9 (4.4)	3.9 (3.5)	0.6 (4.1)	0.9 (4.3)	0 (-0.7 to 0.7)	0.972	Yes
Lam, 2010 ¹⁴⁸ (O)(A or D)	Depression symptoms	HADS-D	0-21	Worse	All	IG1	26	149	150	4.9 (4.4)	3.9 (3.5)	0.7 (4.3)	0.9 (4.6)	0 (-0.7 to 0.7)	0.972	Yes
Lam, 2010 ¹⁴⁸ (O)(A or D)	Depression symptoms	HADS-D	0-21	Worse	All	IG1	52	149	150	4.9 (4.4)	3.9 (3.5)	1.1 (4.6)	1.4 (4.6)	0 (-0.7 to 0.7)	0.972	Yes
Schreuders, 2007 ¹⁵⁶ (G)(A or D)	Depression symptoms	HADS-D	0-21	Worse	All	IG1	13	61	69	7.1 (3.8)	7.7 (4)	-1.9 (3.8)	-1.3 (3.6)	-0.7 (-1.9 to 0.6)	0.123	Yes
Sundquist, 2015 ¹⁶¹ (G)(A or D)	Depression symptoms	HADS-D	0-21	Worse	All	IG1	8	83	86	8.5 (3.6)	9.3 (3.7)	NR	NR	0.3 (-0.9 to 1.5)	0.59	No
Seekles, 2011 ¹⁵⁷ (G)(A or D)	Depression symptoms	IDS	0-79	Worse	All	IG1	8	55	53	29.5 (11.3)	31.8 (10.3)	-4.2 (7.5)	-4.5 (7.5)	0.2 (-2.6 to 3.1)	0.30	No

Author, Year (Pop)*	Outcome	Measure	Scale range	Higher=	Analyzed	IG	FUP, wks	IG n	CG n	IG BL Mean (SD)	CG BL Mean (SD)	IG Chg Mean (SD)	CG Chg Mean (SD)	Diff in Chg (CI)	p- value	Adj
Nordgren, 2014 ¹⁵¹ (G)(A)	Depression symptoms	MADRS	0-60	Worse	All	IG1	10	50	50	19.6 (6.8)	17.8 (6.8)	-8.8 (7.1)	-1.9 (7.1)	-6.9 (-9.7 to -4.1)	<0.001	NR
Sundquist, 2015 ¹⁶¹ (G)(A or D)	Depression symptoms	MADRS	0-60	Worse	All	IG1	8	81	86	20 (7.7)	22 (6.9)	NR	NR	-0.7 (-3.2 to 1.8)	0.60	No
Roy-Byrne, 2010 ¹⁵⁵ (G)(A)	Depression symptoms	PHQ-8	NR	Worse	All	IG1	26	503	501	12.6 (6.8)	12.5 (6)	-5.1 (5.9)	-3.4 (6.2)	-1.7 (-2.4 to -1)	0.002	No
Roy-Byrne, 2010 ¹⁵⁵ (G)(A)	Depression symptoms	PHQ-8	NR	Worse	All	IG1	52	503	501	12.6 (6.8)	12.5 (6)	-6 (6.4)	-3.6 (6.4)	-2.4 (-3.2 to -1.6)	<0.001	No
Roy-Byrne, 2010 ¹⁵⁵ (G)(A)	Depression symptoms	PHQ-8	NR	Worse	All	IG1	78	503	501	12.6 (6.8)	12.5 (6)	-6.1 (6)	-4.6 (6.2)	-1.6 (-2.3 to -0.8)	0.006	No
Stanley, 2014 ¹⁵⁹ (O)(A)	Depression symptoms	PHQ-8	0-24	Worse	All	IG1	26	60	68	9.9 (5.7)	10 (5.4)	-3.7 (5.7)	-0.8 (5.8)	-2.9 (-4.9 to -0.9)	0.002	Yes
Clark, 2022 (G)(A)	Depression symptoms	PHQ-9	0-27	Worse	All	IG1	13	34	33	6.8 (5.1)	8.4 (5)	-4.4 (4.4)	0.3 (5.4)	5.8 (4 to 7.5)	<0.001	Yes
Clark, 2022 (G)(A)	Depression symptoms	PHQ-9	0-27	Worse	All	IG1	52	34	34	6.8 (5.1)	8.4 (5)	-5.4 (4.5)	-0.2 (5.2)	6.3 (4.5 to 8)		Yes
Clark, 2022 (G)(A)	Depression symptoms	PHQ-9	0-27	Worse	All	IG2	13	34	33	9.2 (5.8)	8.4 (5)	-3.7 (5.1)	0.3 (5.4)	3.5 (1.7 to 5.2)	<0.001	Yes
Clark, 2022 (G)(A)	Depression symptoms	PHQ-9	0-27	Worse	All	IG2	52	34	34	9.2 (5.8)	8.4 (5)	-5.4 (5)	-0.2 (5.2)	4.7 (2.9 to 6.4)		Yes
Corpas, 2021 (G)(A or D)	Depression symptoms	PHQ-9	0-27	Worse	All	IG1	8	53	52	12.8 (3.8)	13.4 (3.5)	-3 (4.1)	-1.4 (3.3)	-1.6 (-3.1 to -0.2)	0.041	NR
Gensichen, 2019 ¹⁴⁴ (G)(A)	Depression symptoms	PHQ-9	0-27	Worse	All	IG1	26	230	189	11.2 (5.8)	11.2 (5.6)	-3.8 (5.2)	-1.8 (5.6)	-2 (-3.1 to -0.9)	<0.001	No
Gensichen, 2019 ¹⁴⁴ (G)(A)	Depression symptoms	PHQ-9	0-27	Worse	All	IG1	52	230	189	11.2 (5.8)	11.2 (5.6)	-4.7 (5)	-2.3 (5.8)	-2.4 (-3.6 to -1.3)	<0.001	No

Author, Year (Pop)*	Outcome	Measure	Scale range	Higher=	Analyzed	IG	FUP, wks	IG n	CG n	IG BL Mean (SD)	CG BL Mean (SD)	IG Chg Mean (SD)	CG Chg Mean (SD)	Diff in Chg (CI)	p- value	Adj
Graham, 2020 ¹⁴⁵ (G)(A or D)	Depression symptoms	PHQ-9	0-27	Worse	All	IG1	4	74	72	14 (43)	13.6 (44.1)	-5 (43)	-1.7 (45.9)	2.9 (1.3 to 4.5)	NR	No
Graham, 2020 ¹⁴⁵ (G)(A or D)	Depression symptoms	PHQ-9	0-27	Worse	All	IG1	8	74	72	14 (43)	13.6 (44.1)	-6.8 (45.3)	-2.2 (51.1)	4.4 (2.7 to 6)	NR	No
Sundquist, 2015 ¹⁶¹ (G)(A or D)	Depression symptoms	PHQ-9	0-27	Worse	All	IG1	8	82	85	13 (6)	14 (5.2)	NR	NR	-0.2 (-2 to 1.6)	0.84	No
Torres- Platas, 2019 ¹⁶² (O)(A or D)	Depression symptoms	PHQ-9	0-27	Worse	All	IG1	8	27	26	14.8 (4.9)	15.7 (5.1)	-7.9 (4.4)	-4 (4.7)	-3.9 (-6.4 to -1.4)	0.002	No
Rollman, 2018 ¹⁵⁴ (G)(A)	Depression symptoms	PROMIS- Depression	37.1- 81.1	Worse	<15 on GAD-7 at BL	IG1	26	187	60	NR	NR	NR	NR	NR	<0.05	NR
Rollman, 2018 ¹⁵⁴ (G)(A)	Depression symptoms	PROMIS- Depression	37.1- 81.1	Worse	<15 on PHQ-9 at BL	IG1	26	182	60	NR	NR	NR	NR	NR	NR, NSD	NR
Rollman, 2018 ¹⁵⁴ (G)(A)	Depression symptoms	PROMIS- Depression	37.1- 81.1	Worse	<4 year college	IG1	26	164	49	NR	NR	NR	NR	NR	<0.05	NR
Rollman, 2018 ¹⁵⁴ (G)(A)	Depression symptoms	PROMIS- Depression	37.1- 81.1	Worse	≥15 on GAD-7 at BL	IG1	26	114	41	NR	NR	NR	NR	NR	NR, NSD	NR
Rollman, 2018 ¹⁵⁴ (G)(A)	Depression symptoms	PROMIS- Depression	37.1- 81.1	Worse	≥15 on PHQ-9 at BL	IG1	26	119	40	NR	NR	NR	NR	NR	<0.05	NR
Rollman, 2018 ¹⁵⁴ (G)(A)	Depression symptoms	PROMIS- Depression	37.1- 81.1	Worse	≥4 year college	IG1	26	137	52	NR	NR	NR	NR	NR	NR, NSD	NR
Rollman, 2018 ¹⁵⁴ (G)(A)	Depression symptoms	PROMIS- Depression	37.1- 81.1	Worse	Age 18-34 years	IG1	26	108	37	NR	NR	NR	NR	NR	NR, NSD	NR

Author, Year (Pop)*	Outcome	Measure	Scale range	Higher=	Analyzed	IG	FUP, wks	IG n	CG n	IG BL Mean (SD)	CG BL Mean (SD)	IG Chg Mean (SD)	CG Chg Mean (SD)	Diff in Chg (CI)	p- value	Adj
Rollman,	Depression	PROMIS-	37.1-	Worse	Age 35-59	IG1	26	149	51	NR	NR	NR	NR	NR	<0.05	NR
2018 ¹⁵⁴ (G)(A)	symptoms	Depression	81.1		years											
Rollman, 2018 ¹⁵⁴ (G)(A)	Depression symptoms	PROMIS- Depression	37.1- 81.1	Worse	Age 60-75 years	IG1	26	44	13	NR	NR	NR	NR	NR	NR, NSD	NR
Rollman, 2018 ¹⁵⁴ (G)(A)	Depression symptoms	PROMIS- Depression	37.1- 81.1	Worse	All	IG1	13	301	101	62.3 (16.8)	61.2 (7.2)	-6.7 (15.5)	-6 (8.1)	-0.7 (-3.9 to 2.5)	NR, NSD	Yes
Rollman, 2018 ¹⁵⁴ (G)(A)	Depression symptoms	PROMIS- Depression	37.1- 81.1	Worse	All	IG1	26	301	101	62.3 (16.8)	61.2 (7.2)	-8.9 (14.7)	-6.5 (8.1)	-2.4 (-5.4 to 0.6)	0.006	Yes
Rollman, 2018 ¹⁵⁴ (G)(A)	Depression symptoms	PROMIS- Depression	37.1- 81.1	Worse	All	IG1	52	301	101	62.3 (16.8)	61.2 (7.2)	-9 (14.8)	-7.5 (8.1)	-1.5 (-4.5 to 1.5)	NR, NSD	Yes
Rollman, 2018 ¹⁵⁴ (G)(A)	Depression symptoms	PROMIS- Depression	37.1- 81.1	Worse	All	IG2	13	302	101	61.8 (14.2)	61.2 (7.2)	-6.3 (14)	-6 (8.1)	-0.3 (-3.2 to 2.6)	NR	NR
Rollman, 2018 ¹⁵⁴ (G)(A)	Depression symptoms	PROMIS- Depression	37.1- 81.1	Worse	All	IG2	26	302	101	61.8 (14.2)	61.2 (7.2)	-8.8 (12.3)	-6.5 (8.1)	-2.3 (-4.9 to 0.3)	NR	NR
Rollman, 2018 ¹⁵⁴ (G)(A)	Depression symptoms	PROMIS- Depression	37.1- 81.1	Worse	All	IG2	52	302	101	61.8 (14.2)	61.2 (7.2)	-8.9 (12.5)	-7.5 (8.1)	-1.4 (-4 to 1.2)	NR	NR
Rollman, 2018 ¹⁵⁴ (G)(A)	Depression symptoms	PROMIS- Depression	37.1- 81.1	Worse	Female	IG1	26	235	82	NR	NR	NR	NR	NR	<0.05	Yes
Rollman, 2018 ¹⁵⁴ (G)(A)	Depression symptoms	PROMIS- Depression	37.1- 81.1	Worse	Male	IG1	26	66	19	NR	NR	NR	NR	NR	NR, NSD	Yes
Rollman, 2018 ¹⁵⁴ (G)(A)	Depression symptoms	PROMIS- Depression	37.1- 81.1	Worse	Non-White (NOS)	IG1	26	44	24	NR	NR	NR	NR	NR	<0.05	Yes
Rollman, 2018 ¹⁵⁴	Depression symptoms	PROMIS- Depression	37.1- 81.1	Worse	White	IG1	26	257	77	NR	NR	NR	NR	NR	NR, NSD	Yes

Author, Year (Pop)*	Outcome	Measure	Scale range	Higher=	Analyzed	IG	FUP, wks	IG n	CG n	IG BL Mean (SD)	CG BL Mean (SD)	IG Chg Mean (SD)	CG Chg Mean (SD)	Diff in Chg (CI)	p- value	Adj
(G)(A)																
Sundquist, 2015 ¹⁶¹	Depression symptoms	SCL-D6	NR	Worse	All	IG1	8	84	89	2.1 (NR)	2.3 (NR)	-0.9 (0.8)	-0.9 (0.8)	0.1 (-0.2 to 0.3)	NR	NR
Vera, 2021 (G)(A) ¹⁶³	Depression symptoms	DASS-21 Dep	0-28	Worse	All	IG1	20	22	27	24 (11.3)	17.2 (8.4)	-13.4 (10.7)	-4.4 (9.3)	-9 (-14.6 to -3.4)	NR	NR
	Depression symptoms	DASS-21 Dep	0-28	Worse	All	IG1	28	26	29	24 (11.3)	17.2 (8.4)	-10.9 (11.4)	-4.4 (9.1)	-6.4 (-11.8 to -1)	NR	NR
	Depression symptoms	PHQ-9	0-27	Worse	All	IG1	28	25	26	16.1 (4.7)	12.1 (5.2)	-6.2 (5.9)	-1 (5.5)	-5.2 (-8.3 to -2)	NR	NR
King, 2000 ¹⁴⁷ (G)(A or D)	Global mental health symptoms	BSI	0-4	Worse	All	IG1	17	51	56	NR	NR	NR	NR	NR	NR	NR
King, 2000 ¹⁴⁷ (G)(A or D)	Global mental health symptoms	BSI	0-4	Worse	All	IG1	52	46	53	NR	NR	NR	NR	NR	NR	NR
King, 2000 ¹⁴⁷ (G)(A or D)	Global mental health symptoms	BSI	0-4	Worse	All	IG2	17	62	56	NR	NR	NR	NR	NR	NR	NR
King, 2000 ¹⁴⁷ (G)(A or D)	Global mental health symptoms	BSI	0-4	Worse	All	IG2	52	56	53	NR	NR	NR	NR	NR	NR	NR
Kendrick, 2005 ¹⁴⁶ (G)(A or D)	Global mental health symptoms	CIS-R	0-57	Worse	All	IG1	8	90	78	NR	NR	FU=15 (11.4)	FU=13.8 (13.9)	-1.2 (-5.2 to 2.8)	0.551	Yes

Author, Year (Pop)*	Outcome	Measure	Scale range	Higher=	Analyzed	IG	FUP, wks	IG n	CG n	IG BL Mean (SD)	CG BL Mean (SD)	IG Chg Mean (SD)	CG Chg Mean (SD)	Diff in Chg (CI)	p- value	Adj
Kendrick, 2005 ¹⁴⁶ (G)(A or D)	Global mental health symptoms	CIS-R	0-57	Worse	All	IG1	26	90	78	NR	NR	FU=12.8 (12)	FU=10.1 (10.9)	-1.1 (-2.9 to 5.1)	0.579	Yes
Kendrick, 2005 ¹⁴⁶ (G)(A or D)	Global mental health symptoms	CIS-R	0-57	Worse	All	IG2	8	79	78	NR	NR	FU=16.9 (12.1)	FU=13.8 (13.9)	1.4 (-2.8 to 5.6)	0.509	Yes
Kendrick, 2005 ¹⁴⁶ (G)(A or D)	Global mental health symptoms	CIS-R	0-57	Worse	All	IG2	26	79	78	NR	NR	FU=10.4 (9.4)	FU=10.1 (10.9)	-1.4 (-5.5 to 2.8)	0.510	Yes
Kendrick, 2005 ¹⁴⁶ (G)(A or D)	Global mental health symptoms	CIS-R	0-57	Worse	Moderate or severe depressive episode	IG1	8	23	23	NR	NR	FU=23.6 (13.3)	FU=20.9 (15.7)	-2.4 (-15.3 to 10.4)	0.698	Yes
Kendrick, 2005 ¹⁴⁶ (G)(A or D)	Global mental health symptoms	CIS-R	0-57	Worse	Moderate or severe depressive episode	IG1	26	23	23	NR	NR	FU=21.9 (15.7)	FU=14.2 (13)	8.9 (-8.3 to 26)	0.295	Yes
Kendrick, 2005 ¹⁴⁶ (G)(A or D)	Global mental health symptoms	CIS-R	0-57	Worse	Moderate or severe depressive episode	IG2	8	31	23	NR	NR	FU=21.5 (12)	FU=20.9 (15.7)	-5.4 (-19 to 8.3)	0.425	Yes
Kendrick, 2005 ¹⁴⁶ (G)(A or D)	Global mental health symptoms	CIS-R	0-57	Worse	Moderate or severe depressive episode	IG2	26	31	23	NR	NR	FU=13.8 (11.3)	FU=14.2 (13)	-0.8 (-18.1 to 16.5)	0.928	Yes
Fletcher, 2005 ¹⁴³ (G)(A or D)	Global mental health symptoms	CORE	0-136	Worse	All	IG1	12	15	15	52.3 (16.8)	50.8 (17.3)	-14.8 (17.6)	-15.3 (18.6)	0.4 (-12.5 to 13.4)	0.783	NR
Nordgren, 2014 ¹⁵¹ (G)(A)	Global mental health	CORE-OM	0-40	Worse	All	IG1	10	50	50	18.4 (4.5)	17.6 (4.5)	-7.5 (4.9)	0 (4.5)	-7.5 (-9.3 to -5.6)	<0.001	NR

Author, Year (Pop)*	Outcome	Measure	Scale range	Higher=	Analyzed	IG	FUP, wks	IG n	CG n	IG BL Mean (SD)	CG BL Mean (SD)	IG Chg Mean (SD)	CG Chg Mean (SD)	Diff in Chg (CI)	p- value	Adj
	symptoms															
Kendrick,	Global	GHQ-12	0-100	Worse	All	IG1	8	90	78	NR	NR	FU=2.8	FU=3.5	-1.2	0.131	Yes
2005 ¹⁴⁶	mental											(4)	(4.3)	(-2.8		
(G)(A or D)	health													to 0.4)		
	symptoms															
Kendrick,	Global	GHQ-12	0-100	Worse	All	IG1	26	90	78	NR	NR	FU=2.3	FU=2.9	-0.8	0.243	Yes
2005 ¹⁴⁶	mental											(3.4)	(3.9)	(-2.2		
(G)(A or D)	health													to 0.6)		
	symptoms															
Kendrick,	Global	GHQ-12	0-100	Worse	All	IG2	8	79	78	NR	NR	FU=3.2	FU=3.5	-0.7	0.398	Yes
2005 ¹⁴⁶	mental											(4.4)	(4.3)	(-2.4		
(G)(A or D)	health													to 0.9)		
	symptoms															
Kendrick,	Global	GHQ-12	0-100	Worse	All	IG2	26	79	78	NR	NR	FU=1.8	FU=2.9	-1.1	0.167	Yes
2005 ¹⁴⁶	mental											(3)	(3.9)	(-2.6		
(G)(A or D)	health													to 0.4)		
	symptoms															
Sundquist,	Global	GSI	0-71	Worse	All	IG1	8	84	89	73	75	-6.4	-6.1	-0.3	0.76	NR
2015 ¹⁶¹	mental									(NR)	(NR)	(7.3)	(8.5)	(-2.7		
(G)(A or D)	health													to 2.1)		
*(0) 0 1	symptoms	(0) 011 1	1, 1	(; (D) D	1 1		G. 1			()	D) A : 1	D.	. 11 1			

^{*(}G)-General adult population; (O)-Older adult population; (P) Perinatal population; (A) Study required anxiety; (A or D) Anxiety or Depression allowed.

Abbreviations: Adj = adjusted; BDI = Beck Depression Inventory; BL = baseline; BSI–D = Brief Symptom Inventory–Depression; CG = control group; Chg = change; CI = confidence interval; CIS–R = Clinical Interview Schedule-Revised; CORE-OM = Clinical Outcomes in Routine Evaluation-Outcome Measure; DASS-21 = Depression, Anxiety and Stress Scale - 21 Items; Diff = difference; EPDS = Edinburgh Postnatal Depression Scale; FUP = followup; GAD = Generalized Anxiety Disorder scale; GHQ = General Health Questionnaire; GSI = Global Severity Index; HADS-D = Hospital Anxiety and Depression Scale—Depression; IDS = Inventory of Depressive Symptomatology; IG = intervention group; MADRS = Montgomery–Asberg Depression Rating Scale; NOS = not otherwise specified; NR = not reported; NSD = no significant difference; PHQ = Patient Health Questionnaire; PROMIS—Depression = Patient-Reported Outcomes Measurement Information System—Depression; SCL-D6 = Symptom Checklist—Core Depression; SD = standard deviation.

Author, Year (Pop)*	Measure	Scale range	Higher=	Analyzed	IG	FUP, wks	IG n	CG n	IG BL Mean (SD)	CG BL Mean (SD)	IG Chg Mean (SD)	CG Chg Mean (SD)	Diff in Chg (CI)	p- value	Adj
O'Mahen, 2022 (Pr)(A)	DAS	0-69	Better	All	IG1	10	45	51	119 (16.8)	120.3 (15.4)	-0.6 (20.8)	0.6 (18.1)	-1.2 (-9 to 6.6)	NR	NR
O'Mahen, 2022 (Pr)(A)	DAS	0-69	Better	All	IG1	18	45	51	119 (16.8)	120.3 (15.4)	-0.2 (20.8)	-1.6 (16.1)	1.4 (-6 to 8.8)	NR	NR
O'Mahen, 2022 (Pr)(A)	DAS	0-69	Better	All	IG1	34 (34)	45	51	119 (16.8)	120.3 (15.4)	-1.9 (18.8)	-4.4 (19.8)	2.5 (-5.2 to 10.3)	NR	NR
Suchan, 2022 (PP)(A or D)	DAS	0-36	Better	All	IG1	8	25	29	22 (3.7)	25.5 (5.2)	1.4 (3.8)	-0.5 (5.3)	1.9 (-0.6 to 4.4)	NR	NR
Suchan, 2022 (PP)(A or D)	DAS	0-36	Better	All	IG1	13 (NR)	24	30	22 (3.7)	25.5 (5.2)	0.9 (4)	0.2 (5.4)	0.6 (-2 to 3.2)	NR	NR
O'Mahen, 2022 (Pr)(A)	EQ-5D	0-25	Worse	All	IG1	10	45	51	7 (1.4)	6.6 (1.3)	0.2 (1.3)	0.3 (1.5)	-0.1 (-0.6 to 0.5)	NR	NR
O'Mahen, 2022 (Pr)(A)	EQ-5D	0-25	Worse	All	IG1	18	45	51	7 (1.4)	6.6 (1.3)	0.5 (1.5)	0.4 (1.7)	0.1 (-0.6 to 0.7)	NR	NR
O'Mahen, 2022 (Pr)(A)	EQ-5D	0-25	Worse	All	IG1	34 (34)	45	51	7 (1.4)	6.6 (1.3)	-0.6 (1.4)	-0.8 (1.2)	0.1 (-0.4 to 0.6)	NR	NR
Torres-Platas, 2019 ¹⁶² (O)(A or D)	EQ-5D	0-25	Worse	All	IG1	8	27	26	10.3 (3.2)	9.5 (3.2)	-0.6 (3.5)	0.4 (2)	-1 (-2.5 to 0.5)	0.048	No
King, 2000 ¹⁴⁷ (G)(A or D)	EuroQoL	1.0 to -0.594	Better	All	IG1	17	50	57	NR	NR	NR	NR	NR	NR	NR
King, 2000 ¹⁴⁷ (G)(A or D)	EuroQoL	1.0 to -0.594	Better	All	IG1	52	47	54	NR	NR	NR	NR	NR	NR	NR
King, 2000 ¹⁴⁷ (G)(A or D)	EuroQoL	1.0 to -0.594	Better	All	IG2	17	62	57	NR	NR	NR	NR	NR	NR	NR
King, 2000 ¹⁴⁷ (G)(A or D)	EuroQoL	1.0 to -0.594	Better	All	IG2	52	57	54	NR	NR	NR	NR	NR	NR	NR

Author, Year (Pop)*	Measure	Scale range	Higher=	Analyzed	IG	FUP, wks	IG n	CG n	IG BL Mean (SD)	CG BL Mean (SD)	IG Chg Mean (SD)	CG Chg Mean (SD)	Diff in Chg (CI)	p- value	Adj
Suchan, 2022 ¹⁶⁰ (PP)(A or D)	PBQ	0-125	Worse	All	IG1	8	25	29	17.2 (10.4)	18.7 (12.8)	-5.2 (9.2)	-4.4 (11.7)	-0.8 (-6.4 to 4.9)	NR	NR
Suchan, 2022 (PP)(A or D)	PBQ	0-125	Worse	All	IG1	13 (NR)	24	30	17.2 (10.4)	18.7 (12.8)	-6.7 (9)	-6.4 (11.5)	-0.3 (-5.9 to 5.3)	NR	NR
Nordgren, 2014 ¹⁵¹ (G)(A)	QOLI	NR	Better	All	IG1	10	50	50	0.4 (1.6)	0.9 (1.6)	0.9 (1.6)	0.2 (1.6)	0.7 (0.1 to 1.3)	<0.05	NR
Lang, 2006 ¹⁴⁹ (G)(A or D)	SF-12 MCS	0-100	Better	All	IG1	4	25	27	30.5 (10.9)	35.6 (10.9)	10.6 (11.4)	2.5 (10.6)	8.1 (2.1 to 14.1)		NR
Lang, 2006 ¹⁴⁹ (G)(A or D)	SF-12 MCS	0-100	Better	All	IG1	16	22	25	30.5 (10.9)	35.6 (10.9)	12.1 (11.1)	2.3 (10.3)	9.8 (3.7 to 15.9)		NR
Lang, 2006 ¹⁴⁹ (G)(A or D)	SF-12 MCS	0-100	Better	All	IG1	30	21	25	30.5 (10.9)	35.6 (10.9)	8.9 (13.1)	2.6 (10.6)	6.3 (-0.5 to 13.1)	0.001	NR
Rollman, 2018 ¹⁵⁴ (G)(A)	SF-12 MCS	0-100	Better	<15 on GAD-7 at BL	IG1	26	187	60	NR	NR	NR	NR	NR	NR, NSD	Yes
Rollman, 2018 ¹⁵⁴ (G)(A)	SF-12 MCS	0-100	Better	<15 on PHQ-9 at BL	IG1	26	182	61	NR	NR	NR	NR	NR	NR, NSD	Yes
Rollman, 2018 ¹⁵⁴ (G)(A)	SF-12 MCS	0-100	Better	<4 year college	IG1	26	164	49	NR	NR	NR	NR	NR	<0.05	Yes
Rollman, 2018 ¹⁵⁴ (G)(A)	SF-12 MCS	0-100	Better	≥15 on GAD-7 at BL	IG1	26	114	41	NR	NR	NR	NR	NR	NR, NSD	Yes
Rollman, 2018 ¹⁵⁴ (G)(A)	SF-12 MCS	0-100	Better	≥15 on PHQ-9 at BL	IG1	26	114	41	NR	NR	NR	NR	NR	NR, NSD	Yes
Rollman, 2018 ¹⁵⁴ (G)(A)	SF-12 MCS	0-100	Better	≥4 year college	IG1	26	137	52	NR	NR	NR	NR	NR	NR, NSD	Yes
Rollman, 2018 ¹⁵⁴ (G)(A)	SF-12 MCS	0-100	Better	Age 18- 34 years	IG1	13	108	37	30.5 (19.1)	28.5 (9.7)	6.1 (18)	11 (10)	-4.9 (-11 to	NR, NSD	Yes

Author, Year (Pop)*	Measure	Scale range	Higher=	Analyzed	IG	FUP, wks	IG n	CG n	IG BL Mean (SD)	CG BL Mean (SD)	IG Chg Mean (SD)	CG Chg Mean (SD)	Diff in Chg (CI)	p- value	Adj
													1.2)		
Rollman, 2018 ¹⁵⁴ (G)(A)	SF-12 MCS	0-100	Better	Age 18- 34 years	IG1	26	108	37	30.5 (19.1)	28.5 (9.7)	12 (17.9)	13.3 (10)	-1.3 (-7.4 to 4.8)	NR, NSD	Yes
Rollman, 2018 ¹⁵⁴ (G)(A)	SF-12 MCS	0-100	Better	Age 18- 34 years	IG1	52	108	37	30.5 (19.1)	28.5 (9.7)	11.8 (16.5)	15.7 (10.1)	-3.9 (-9.6 to 1.8)	NR, NSD	Yes
Rollman, 2018 ¹⁵⁴ (G)(A)	SF-12 MCS	0-100	Better	Age 18- 34 years	IG2	13	111	37	31.1 (21)	28.5 (9.7)	8.8 (18.9)	11 (10)	-2.2 (-8.6 to 4.2)	NR, NSD	Yes
Rollman, 2018 ¹⁵⁴ (G)(A)	SF-12 MCS	0-100	Better	Age 18- 34 years	IG2	26	111	37	31.1 (21)	28.5 (9.7)	12.6 (20.4)	13.3 (10)	-0.7 (-7.6 to 6.2)	NR, NSD	Yes
Rollman, 2018 ¹⁵⁴ (G)(A)	SF-12 MCS	0-100	Better	Age 18- 34 years	IG2	52	111	37	31.1 (21)	28.5 (9.7)	12.9 (18.6)	15.7 (10.1)	-2.8 (-9.1 to 3.5)	NR, NSD	Yes
Rollman, 2018 ¹⁵⁴ (G)(A)	SF-12 MCS	0-100	Better	Age 35- 59 years	IG1	13	149	51	30.9 (11.5)	31.6 (10)	10.4 (14.7)	8.9 (10)	1.5 (-2.8 to 5.8)	NR, NSD	Yes
Rollman, 2018 ¹⁵⁴ (G)(A)	SF-12 MCS	0-100	Better	Age 35- 59 years	IG1	26	149	51	30.9 (11.5)	31.6 (10)	14.5 (27.3)	8.5 (10.1)	6 (-1.7 to 13.7)		Yes
Rollman, 2018 ¹⁵⁴ (G)(A)	SF-12 MCS	0-100	Better	Age 35- 59 years	IG1	52	149	51	30.9 (11.5)	31.6 (10)	14.7 (24.1)	9.8 (10.1)	4.9 (- 1.9 to 11.7)	NR, NSD	Yes
Rollman, 2018 ¹⁵⁴ (G)(A)	SF-12 MCS	0-100	Better	Age 35- 59 years	IG2	13	143	51	30.5 (9.8)	31.6 (10)	9.1 (10.6)	8.9 (10)	0.2 (-3.1 to 3.5)	NR, NSD	Yes
Rollman, 2018 ¹⁵⁴ (G)(A)	SF-12 MCS	0-100	Better	Age 35- 59 years	IG2	26	143	51	30.5 (9.8)	31.6 (10)	12 (18.8)	8.5 (10.1)	3.5 (-1.9 to 8.9)	NR, NSD	Yes
Rollman, 2018 ¹⁵⁴ (G)(A)	SF-12 MCS	0-100	Better	Age 35- 59 years	IG2	52	143	51	30.5 (9.8)	31.6 (10)	12 (15.4)	9.8 (10.1)	2.2 (-2.3 to 6.7)	NR, NSD	Yes

Author, Year (Pop)*	Measure	Scale range	Higher=	Analyzed	IG	FUP, wks	IG n	CG n	IG BL Mean (SD)	CG BL Mean (SD)	IG Chg Mean (SD)	CG Chg Mean (SD)	Diff in Chg (CI)	p- value	Adj
Rollman, 2018 ¹⁵⁴ (G)(A)	SF-12 MCS	0-100	Better	Age 60- 75 years	IG1	13	37	13	34.1 (9)	35.9 (9.1)	6.8 (9.3)	9.7 (9.1)	-2.9 (-8.8 to 3)	NR, NSD	Yes
Rollman, 2018 ¹⁵⁴ (G)(A)	SF-12 MCS	0-100	Better	Age 60- 75 years	IG1	26	37	13	34.1 (9)	35.9 (9.1)	6 (9.2)	10.2 (9.3)	-4.2 (-10 to 1.6)	NR, NSD	Yes
Rollman, 2018 ¹⁵⁴ (G)(A)	SF-12 MCS	0-100	Better	Age 60- 75 years	IG1	52	37	13	34.1 (9)	35.9 (9.1)	8.7 (9.3)	14.1 (9.3)	-5.4 (-11.3 to 0.5)	NR, NSD	Yes
Rollman, 2018 ¹⁵⁴ (G)(A)	SF-12 MCS	0-100	Better	Age 60- 75 years	IG2	13	51	13	36.4 (10.1)	35.9 (9.1)	6.8 (10.4)	9.7 (9.1)	-2.9 (-9.1 to 3.3)	NR, NSD	Yes
Rollman, 2018 ¹⁵⁴ (G)(A)	SF-12 MCS	0-100	Better	Age 60- 75 years	IG2	26	51	13	36.4 (10.1)	35.9 (9.1)	11 (10.3)	10.1 (9.3)	0.9 (-5.3 to 7.1)	NR, NSD	Yes
Rollman, 2018 ¹⁵⁴ (G)(A)	SF-12 MCS	0-100	Better	Age 60- 75 years	IG2	52	51	13	36.4 (10.1)	35.9 (9.1)	11.5 (10.4)	14.1 (9.3)	-2.6 (-8.8 to 3.6)	NR, NSD	Yes
Rollman, 2018 ¹⁵⁴ (G)(A)	SF-12 MCS	0-100	Better	All	IG1	13	301	101	31.9 (15.5)	31.8 (10.8)	9.1 (14.5)	9.8 (10.9)	-0.7 (-3.8 to 2.4)	NR, NSD	Yes
Rollman, 2018 ¹⁵⁴ (G)(A)	SF-12 MCS	0-100	Better	All	IG1	26	301	101	31.9 (15.5)	31.8 (10.8)	12.3 (21.7)	10.4 (11.2)	1.9 (-2.5 to 6.3)	0.15	Yes
Rollman, 2018 ¹⁵⁴ (G)(A)	SF-12 MCS	0-100	Better	All	IG1	52	301	101	31.9 (15.5)	31.8 (10.8)	12.7 (17)	12.3 (11)	0.4 (-3.1 to 3.9)	NR, NSD	Yes
Rollman, 2018 ¹⁵⁴ (G)(A)	SF-12 MCS	0-100	Better	All	IG2	13	302	101	32.4 (17.7)	31.8 (10.8)	8.5 (16)	9.8 (10.9)	-1.3 (-4.7 to 2.1)	NR	NR
Rollman, 2018 ¹⁵⁴ (G)(A)	SF-12 MCS	0-100	Better	All	IG2	26	302	101	32.4 (17.7)	31.8 (10.8)	12 (22.8)	10.4 (11.2)	1.6 (-3 to 6.2)	NR	NR

Author, Year (Pop)*	Measure	Scale range	Higher=	Analyzed	IG	FUP, wks	IG n	CG n	IG BL Mean (SD)	CG BL Mean (SD)	IG Chg Mean (SD)	CG Chg Mean (SD)	Diff in Chg (CI)	p- value	Adj
Rollman, 2018 ¹⁵⁴ (G)(A)	SF-12 MCS	0-100	Better	All	IG2	52	302	101	32.4 (17.7)	31.8 (10.8)	12.3 (17.7)	12.3 (11)	0 (-3.7 to 3.7)	NR	NR
Rollman, 2018 ¹⁵⁴ (G)(A)	SF-12 MCS	0-100	Better	Female	IG1	26	235	82	NR	NR	NR	NR	NR	NR, NSD	Yes
Rollman, 2018 ¹⁵⁴ (G)(A)	SF-12 MCS	0-100	Better	Male	IG1	26	66	19	NR	NR	NR	NR	NR	NR, NSD	Yes
Rollman, 2018 ¹⁵⁴ (G)(A)	SF-12 MCS	0-100	Better	Non-White (NOS)	IG1	26	44	27	NR	NR	NR	NR	NR	NR, NSD	Yes
Rollman, 2018 ¹⁵⁴ (G)(A)	SF-12 MCS	0-100	Better	White	IG1	26	257	77	NR	NR	NR	NR	NR	NR, NSD	Yes
Roy-Byrne, 2010 ¹⁵⁵ (G)(A)	SF-12 MCS	0-100	Better	All	IG1	26	503	501	31.6 (7.6)	32.1 (10)	12.3 (31.7)	7.9 (11.2)	4.4 (1.5 to 7.4)	<0.001	No
Roy-Byrne, 2010 ¹⁵⁵ (G)(A)	SF-12 MCS	0-100	Better	All	IG1	52	503	501	31.6 (7.6)	32.1 (10)	14 (40.2)	8.2 (11.6)	5.8 (2.1 to 9.4)	<0.001	No
Roy-Byrne, 2010 ¹⁵⁵ (G)(A)	SF-12 MCS	0-100	Better	All	IG1	78	503	501	31.6 (7.6)	32.1 (10)	14 (31.5)	9.7 (11.4)	4.3 (1.4 to 7.2)	<0.001	No
Stanley, 2009 ¹⁵⁸ (O)(A)	SF-12 MCS	0-100	Better	All	IG1	13	65	50	42.4 (10)	41.7 (9.5)	7.2 (9.5)	3.6 (9.5)	3.6 (0.1 to 7.1)	0.008	Yes
Stanley, 2009 ¹⁵⁸ (O)(A)	SF-12 MCS	0-100	Better	All	IG1	26	53	42	42.4 (10)	41.7 (9.5)	8.8 (9.3)	5.7 (10)	3.1 (-0.8 to 7)	0.52	Yes
Stanley, 2009 ¹⁵⁸ (O)(A)	SF-12 MCS	0-100	Better	All	IG1	39	54	42	42.4 (10)	41.7 (9.5)	6 (9.7)	6.4 (9.9)	-0.4 (-4.3 to 3.5)	0.52	Yes
Stanley, 2009 ¹⁵⁸ (O)(A)	SF-12 MCS	0-100	Better	All	IG1	52	51	41	42.4 (10)	41.7 (9.5)	7.8 (9.2)	5.8 (9.9)	2 (-1.9 to 5.9)	0.52	Yes
Stanley, 2009 ¹⁵⁸ (O)(A)	SF-12 MCS	0-100	Better	All	IG1	61	52	42	42.4 (10)	41.7 (9.5)	7.9 (9.3)	5.3 (10.1)	2.6 (-1.3 to 6.5)	0.52	Yes
Stanley, 2014 ¹⁵⁹ (O)(A)	SF-12 MCS	0-100	Better	All	IG1	26	60	68	43.3 (10.4)	41.3 (9.9)	6.5 (10.3)	1.7 (10)	4.9 (1.3 to 8.4)	<0.001	Yes

Author, Year (Pop)*	Measure	Scale range	Higher=	Analyzed	IG	FUP, wks	IG n	CG n	IG BL Mean (SD)	CG BL Mean (SD)	IG Chg Mean (SD)	CG Chg Mean (SD)	Diff in Chg (CI)	p- value	Adj
Roy-Byrne, 2010 ¹⁵⁵ (G)(A)	SF-12 PCS	0-100	Better	All	IG1	26	503	501	49 (9.7)	49.3 (11.4)	-1.2 (13.2)	-2.1 (11.6)	0.9 (-0.7 to 2.4)	0.90	No
Roy-Byrne, 2010 ¹⁵⁵ (G)(A)	SF-12 PCS	0-100	Better	All	IG1	52	503	501	49 (9.7)	49.3 (11.4)	-1.3 (10.7)	-1.5 (11.7)	0.2 (-1.2 to 1.6)	0.90	No
Roy-Byrne, 2010 ¹⁵⁵ (G)(A)	SF-12 PCS	0-100	Better	All	IG1	78	503	501	49 (9.7)	49.3 (11.4)	-0.8 (14.7)	-2 (11.7)	1.2 (-0.5 to 2.8)	0.90	No
Stanley, 2009 ¹⁵⁸ (O)(A)	SF-12 PCS	0-100	Better	All	IG1	13	65	50	44 (8.5)	44.3 (8.2)	-2.4 (8.2)	-2.5 (9)	0.1 (-3.1 to 3.3)	0.87	Yes
Stanley, 2009 ¹⁵⁸ (O)(A)	SF-12 PCS	0-100	Better	All	IG1	26	53	42	44 (8.5)	44.3 (8.2)	-1.6 (8.1)	-3.8 (9.4)	2.2 (-1.3 to 5.7)	0.9	Yes
Stanley, 2009 ¹⁵⁸ (O)(A)	SF-12 PCS	0-100	Better	All	IG1	39	54	42	44 (8.5)	44.3 (8.2)	-1.3 (8.1)	-1.7 (8.4)	0.4 (-2.9 to 3.7)	0.9	Yes
Stanley, 2009 ¹⁵⁸ (O)(A)	SF-12 PCS	0-100	Better	All	IG1	52	51	41	44 (8.5)	44.3 (8.2)	-2.5 (7.8)	-2.6 (8.3)	0.1 (-3.2 to 3.4)	0.9	Yes
Stanley, 2009 ¹⁵⁸ (O)(A)	SF-12 PCS	0-100	Better	All	IG1	61	52	42	44 (8.5)	44.3 (8.2)	-1.9 (7.9)	-2.5 (8.1)	0.6 (-2.6 to 3.8)	0.9	Yes
Stanley, 2014 ¹⁵⁹ (O)(A)	SF-12 PCS	0-100	Better	All	IG1	26	60	68	41.1 (12.3)	40.9 (11.2)	0.5 (12.1)	0.1 (11.6)	0.5 (-3.6 to 4.6)	NR	NR
Lam, 2010 ¹⁴⁸ (O)(A or D)	SF-36 MCS	0-100	Better	All	IG1	6	149	150	49.2 (12.3)	51.7 (12.9)	2.6 (11.2)	0.6 (11.7)	-0.5 (-2.4 to 1.4)	0.592	Yes
Lam, 2010 ¹⁴⁸ (O)(A or D)	SF-36 MCS	0-100	Better	All	IG1	12	149	150	49.2 (12.3)	51.7 (12.9)	1.9 (11.8)	0.3 (11.7)	-0.5 (-2.4 to 1.4)	0.592	Yes

Appendix F Table 13. Quality of Life Outcome Results for Primary Research Studies of Psychological Treatment of Anxiety in Primary Care Populations (KQ4)

Author, Year (Pop)*	Measure	Scale range	Higher=	Analyzed	IG	FUP, wks	IG n	CG n	IG BL Mean (SD)	CG BL Mean (SD)	IG Chg Mean (SD)	CG Chg Mean (SD)	Diff in Chg (CI)	p- value	Adj
Lam, 2010 ¹⁴⁸ (O)(A or D)	SF-36 MCS	0-100	Better	All	IG1	26	149	150	49.2 (12.3)	51.7 (12.9)	-0.5 (13)	1.2 (12)	-0.5 (-2.4 to 1.2)	0.592	Yes
Lam, 2010 ¹⁴⁸ (O)(A or D)	SF-36 MCS	0-100	Better	All	IG1	52	149	150	49.2 (12.3)	51.7 (12.9)	0.7 (12.5)	1.1 (11.1)	-0.5 (-2.4 to 1.4)	0.592	Yes
Schreuders, 2007 ¹⁵⁶ (G)(A or D)	SF-36 MCS	0-100	Better	All	IG1	13	61	69	38.1 (10.3)	37.8 (11.1)	3.7 (10.6)	2.5 (11.8)	1.2 (-2.7 to 5.1)	0.391	Yes
Lam, 2010 ¹⁴⁸ (O)(A or D)	SF-36 PCS	0-100	Better	All	IG1	6	149	150	36.8 (13.6)	37.1 (13.2)	0.7 (10.6)	2.2 (9.4)	-1.5 (-3.2 to 0.3)	0.103	Yes
Lam, 2010 ¹⁴⁸ (O)(A or D)	SF-36 PCS	0-100	Better	All	IG1	12	149	150	36.8 (13.6)	37.1 (13.2)	-0.1 (11.6)	3.1 (9.9)	-1.5 (-3.2 to 0.3)	0.103	Yes
Lam, 2010 ¹⁴⁸ (O)(A or D)	SF-36 PCS	0-100	Better	All	IG1	26	149	150	36.8 (13.6)	37.1 (13.2)	-0.5 (10.6)	1.1 (11)	-1.5 (-3.2 to 0.3)	0.103	Yes
Lam, 2010 ¹⁴⁸ (O)(A or D)	SF-36 PCS	0-100	Better	All	IG1	52	149	150	36.8 (13.6)	37.1 (13.2)	-0.5 (10.2)	0.8 (11)	-1.5 (-3.2 to 0.3)	0.103	Yes
Schreuders, 2007 ¹⁵⁶ (G)(A or D)	SF-36 PCS	0-100	Better	All	IG1	13	61	69	46.5 (1.7)	41.2 (11.4)	2.8 (10.6)	2.3 (11.7)	0.6 (-3.3 to 4.4)	0.136	Yes

^{*(}G)-General adult population; (O)-Older adult population; (P) Perinatal population; (A) Study required anxiety; (A or D) Anxiety or Depression allowed.

Abbreviations: Adj = Adjusted; BL = baseline; CG = control group; Chg = change; CI = confidence interval; DAS = disability assessment score; Diff = difference; EQ-5D = EuroQol - 5D; FUP = followup; GAD = Generalized Anxiety Disorder assessment; IG = intervention group; MCS = Mental Component Score; NOS = not otherwise specified; NR = not reported; NSD = no significant difference; PBQ = Postpartum Bonding Questionnaire; PCS = physical component score; PHQ = Patient Health Questionnaire; QOLI = Quality of Life Inventory; SD = standard deviation; SF-12 = Short Form - 12-item Health Questionnaire.

Author, Year (Pop)*	Measure	Scale range	Higher=	Analyzed	IG	FUP, wks	IG n	CG n	IG BL Mean (SD)	CG BL Mean (SD)	IG Chg Mean (SD)	CG Chg Mean (SD)	Diff in Chg (CI)	p- value	Adj
Kendrick, 2005 ¹⁴⁶ (G)(A or D)	SAS	NR	Worse	All	IG1	8	90	78	NR	NR	FU=2.5 (0.4)	FU=2.5 (0.5)	0 (-0.1 to 0.1)	0.962	Yes
Kendrick, 2005 ¹⁴⁶ (G)(A or D)	SAS	NR	Worse	All	IG1	26	90	78	NR	NR	FU=2.4 (0.4)	FU=2.3 (0.4)	0.1 (0 to 0.3)	0.137	Yes
Kendrick, 2005 ¹⁴⁶ (G)(A or D)	SAS	NR	Worse	All	IG2	8	79	78	NR	NR	FU=2.5 (0.4)	FU=2.5 (0.5)	0 (-0.2 to 0.1)	0.784	Yes
Kendrick, 2005 ¹⁴⁶ (G)(A or D)	SAS	NR	Worse	All	IG2	26	79	78	NR	NR	FU=2.3 (0.4)	FU=2.3 (0.4)	0 (-0.2 to 0.1)	0.659	Yes
King, 2000 ¹⁴⁷ (G)(A or D)	SAS	1-5	Worse	All	IG1	17	49	54	2.6 (0.5)	2.5 (0.6)	-0.4 (0.5)	-0.3 (0.6)	-0.1 (-0.3 to 0.1)	NR	NR
King, 2000 ¹⁴⁷ (G)(A or D)	SAS	1-5	Worse	All	IG1	52	45	54	2.6 (0.5)	2.5 (0.6)	-0.7 (0.5)	-0.6 (0.6)	-0.1 (-0.3 to 0.1)	NR	NR
King, 2000 ¹⁴⁷ (G)(A or D)	SAS	1-5	Worse	All	IG2	17	61	54	2.5 (0.4)	2.5 (0.6)	-0.3 (0.4)	-0.3 (0.6)	0 (-0.2 to 0.2)	NR	NR
King, 2000 ¹⁴⁷ (G)(A or D)	SAS	1-5	Worse	All	IG2	52	55	54	2.5 (0.4)	2.5 (0.6)	-0.4 (0.5)	-0.6 (0.6)	0.2 (0 to 0.4)	NR	NR
Roy-Byrne, 2010 ¹⁵⁵ (G)(A)	SDS	0-30	Worse	All	IG1	26	503	501	16.8 (5.1)	17.1 (7.3)	-7.6 (5.5)	-5.5 (7.9)	-2.1 (-3 to -1.3)	<0.001	No
Roy-Byrne, 2010 ¹⁵⁵ (G)(A)	SDS	0-30	Worse	All	IG1	52	503	501	16.8 (5.1)	17.1 (7.3)	-8.5 (9.8)	-5.5 (8)	-3.1 (-4.2 to -2)	<0.001	No
Roy-Byrne, 2010 ¹⁵⁵ (G)(A)	SDS	0-30	Worse	All	IG1	78	503	501	16.8 (5.1)	17.1 (7.3)	-8.4 (5.5)	-6.3 (8.1)	-2.1 (-3 to -1.3)	<0.001	No
Proudfoot, 2004 ¹⁵³ (G)(A or D)	WSAS	0-40	Worse	All	IG1	8	105	103	18.4 (9.2)	19.1 (8.3)	-7.2 (8.5)	-4.5 (8.4)	-2.7 (-5 to -0.4)	0.88	Yes
Proudfoot, 2004 ¹⁵³ (G)(A	WSAS	0-40	Worse	All	IG1	13	99	86	18.4 (9.2)	19.1 (8.3)	-7.9 (8.9)	-5.1 (9)	-2.8 (-5.4 to	0.88	Yes

Author, Year (Pop)*	Measure	Scale range	Higher=	Analyzed	IG	FUP, wks	IG n	CG n	IG BL Mean (SD)	CG BL Mean (SD)	IG Chg Mean (SD)	CG Chg Mean (SD)	Diff in Chg (CI)	p- value	Adj
or D)													-0.2)		
Proudfoot, 2004 ¹⁵³ (G)(A or D)	WSAS	0-40	Worse	All	IG1	21	95	85	18.4 (9.2)	19.1 (8.3)	-9.3 (8.5)	-7.6 (8.4)	-1.7 (-4.2 to 0.7)	0.88	Yes
Proudfoot, 2004 ¹⁵³ (G)(A or D)	WSAS	0-40	Worse	All	IG1	34	103	94	18.4 (9.2)	19.1 (8.3)	-10.5 (8.6)	-7.3 (9.3)	-3.2 (-5.7 to -0.7)	0.88	Yes

^{*(}G)-General adult population; (O)-Older adult population; (P) Perinatal population; (A) Study required anxiety; (A or D) Anxiety or Depression allowed.

Abbreviations: Adj = adjusted; BL = baseline; CG = control group; Chg = change; CI = confidence interval; Diff = difference; FUP = followup; IG = intervention group; NR = not reported; SD = standard deviation; SAS = Zung Self-Rating Anxiety Scale; SDS = Sheehan Disability Scale; WSAS = Work and Social Adjustment Scale.

Author, Year (Pop)*	Measure	Scale range	Higher=	Analyzed	IG	FUP, wks	IG n	CG n	IG BL Mean (SD)	CG BL Mean (SD)	IG Chg Mean (SD)	CG Chg Mean (SD)	Diff in Chg (CI)	p- value	Adj
Burger, 2020 ¹⁴⁰ (Pr)(A or D)	APGAR	1-10	Better	All	IG1	p0	121	120	NR	NR	FU=9.5 (1)	FU=9.5 (1)	-0.1 (-0.3 to 0.2)	0.680	Yes
Burger, 2020 ¹⁴⁰ (Pr)(A or D)	Birth weight, g	NA	NA	All	IG1	p0	123	120	NR	NR	FU=3413 (647)	FU=3457 (561)	-53.5 (-196.3 to 89.2)	0.462	Yes
Burger, 2020 ¹⁴⁰ (Pr)(A or D)	Gestational age	NA	NA	All	IG1	p0	122	121	NR	NR	FU=38.5 (2.3)	FU=38.8 (1.8)	-0.3 (-0.8 to 0.2)	0.217	Yes
Rollman, 2018 ¹⁵⁴ (G)(A)	Emergency room visits	NA	NA	All	IG1	26	301	101	NR	NR	NR	NR	NR	NR, NSD	NR
Rollman, 2018 ¹⁵⁴ (G)(A)	Emergency room visits	NA	NA	All	IG2	26	302	101	NR	NR	NR	NR	NR	NR, NSD	NR
Rollman, 2018 ¹⁵⁴ (G)(A)	Hospitalizations	NA	NA	All	IG1	26	301	101	NR	NR	NR	NR	NR	NR, NSD	NR
Rollman, 2018 ¹⁵⁴ (G)(A)	Hospitalizations	NA	NA	All	IG2	26	302	101	NR	NR	NR	NR	NR	NR, NSD	NR

^{*(}G)-General adult population; (O)-Older adult population; (P) Perinatal population; (A) Study required anxiety; (A or D) Anxiety or Depression allowed.

Abbreviations: Adj = adjusted; BL = baseline; CG = control group; Chg = change; CI = confidence interval; Diff = difference; IG = intervention group; FU = followup; NA = not applicable; NR = not reported; NSD = no significant difference; SD = standard deviation.

Appendix F Table 16. Results for Other Outcomes From ESRs of Psychological Treatment of Anxiety Compared to Controls (KQ4)

Author, Year	Population	Intervention	Control	Outcome	Followup	k	N analyzed	SMD (95% CI)	P (%)
Hofmann, 2014 ¹⁶⁶	All participants	CBT	Any	QoL	Post-tx	21	NR	-0.56 (-0.80 to -0.32)	NR
Cuijpers, 2016 ¹⁶⁴	GAD	CBT	Any	Depression sx	Post-tx	21	NR	-0.68 (-0.82 to -0.53)	12
	GAD (Low RoB only)	CBT	Any	Depression sx	Post-tx	6	NR	-0.53 (-0.76 to -0.31)	25
	SAnD	CBT	Any	Depression sx	Post-tx	19	NR	-0.79 (-1.04 to -0.53)	71
	SAnD (Low RoB only)	СВТ	Any	Depression sx	Post-tx	4	NR	-0.59 (-0.98 to -0.20)	65
	PD	CBT	Any	Depression sx	Post-tx	28	NR	-0.47 (-0.73 to -0.21)	73
	PD (Low RoB only)	CBT	Any	Depression sx	Post-tx	2	NR	-0.85 (-1.40 to -0.30)	45

Abbreviations: CBT = cognitive behavioral therapy; GAD = generalized anxiety disorder; NR = not reported; PD = panic disorder; QoL = quality of life; RoB = risk of bias; SAnD = social anxiety disorder; SMD = standardized mean difference Sx = symptoms; tx = treatment.

Author, Year	Population Criteria	Intervention Criteria	Control Criteria	Setting Criteria	Outcome Notes
Balasubramaniam, 2019 ¹³⁰	Treatment studies, comprised exclusively of participants with a mean or median age of ≥60 years and focused on ≥1 anxiety disorders as the outcome of interest.	Tx studies that included antidepressants as the primary intervention and had a blinded RCT design.	NR	NR	NR
Bighelli, 2018 ¹¹	Participants age ≥18 years with a primary diagnosis of panic disorder, with or without agoraphobia, diagnosed according to any of the following criteria: Feighner criteria, Research Diagnostic Criteria, DSM-III, DSM-III- R, DSM-IV or ICD-10.	Any trial comparing antidepressants as monotherapy with placebo in the treatment of panic disorder, with or without agoraphobia; included only acute treatment studies treating participants for less than 6 months; studies in which irregular (i.e., not daily) use of benzodiazepines took place.	Placebo	NR	NR
Breilmann, 2019 ¹⁶⁸	People age ≥18 years and with diagnosis of panic disorder, with or without agoraphobia, diagnosed according to any of the following criteria: Feighner criteria, Research Diagnostic Criteria, DSM-III, DSM-III-R, DSM-IV, DSM-5, or ICD-10; and included participants with comorbid mental disorders.	Any trial comparing a benzodiazapine as monotherapy (alprazolam, bretazenil, bromazepam, chlordiazepoxide, cinolazepam, clonazepam, cloxazolam, clorazepate, diazepam, estazolam, fludiazepam, flunitrazepam, flurazepam, flutoprazepam, halazepam, ketazolam, loprazolam, lorazepam, medazepam, nimatazepam, nitrazepam, nodazepam, oxazepam, phenazepam, pinazepam, premazepam, quazepam, temazepam, tetrazepam, and triazolam) with placebo in the	Placebo	Included all types: inpatient, outpatient, and primary care	Primary outcomes: Rate of response (i.e., substantial improvement from baseline as defined by the original investigators); and total number of dropouts for any reason as a proxy measure of treatment acceptability

Author, Year	Population Criteria	Intervention Criteria	Control Criteria	Setting Criteria	Outcome Notes
		treatment of panic disorder, with or without agoraphobia; included acute treatment studies treating participants for less than 6 months.			
Chen, 2019 ¹⁶⁹	Trials of adult patients with a diagnosis of GAD (allowed for all comorbidities).	Eligible interventions for GAD were oral drugs, psychological interventions, and self-help interventions; all antidepressants—TCAs, SSRIs, SNRIs, norepinephrine—dopamine reuptake inhibitors (NDRIs), noradrenergic and specific serotonergic antidepressants (NaSSAs), agomelatine, vilazodone, and vortioxetine. The other pharmacological interventions were included mainly based on guidelines and evidence, but they were not necessarily licensed for GAD.	NR	NR	NR
Gupta, 2020 ¹⁷⁰	Study population of age ≥55 years with anxiety disorder.	Studies in which at least 1 of the tx arms received benzodiazepines; benzodiazepine efficacy studies to tx anxiety.	NR	NR	NR
Imai, 2014 ¹²	Adults (age ≥18 years) with a primary diagnosis of panic disorder with or without agoraphobia and diagnosed according to any of the following criteria: Feighner criteria, Research Diagnostic Criteria, DSM-III, DSM-III- R, DSM-IV, or ICD-10; included participants with comorbid mental	Monotherapy with azapirones (buspirone, gepirone,tandospirone, ipsapirone or lesopitron); acute treatment for ≤6 months.	Placebo	All trials were conducted in the outpatient setting; in the US.	Frequency of panic attacks was used in all the studies.

Author, Year	Population Criteria	Intervention Criteria	Control Criteria	Setting Criteria	Outcome Notes
	disorders				
Roest, 2015 ¹⁷¹	NR	Second-generation antidepressants for the treatment of GAD, PD, SAD, PTSD, and OCD. Nine drugs approved by the FDA for these indications.	Placebo	NR	Reporting bias was examined and classified as study publication bias, outcome reporting bias, or spin.
Slee, 2019 ¹⁰	Adult outpatients; generalized anxiety disorder diagnosed by DSM-IV, DSM IV-TR, DSM V, ICD-10, or CCMD-3; inclusion of at least 10 participants in each group.	Comparison of at least two commercially available pharmacological options or placebo.	Placebo and active control trials.	NR	Studies reporting change from baseline on a scale intended to measure anxiety.
Viswanathan, 2021 ¹⁰⁷	For tx: Studies in women who are pregnant or postpartum with new or preexisting diagnosis of anxiety, depression, bipolar disorder, or schizophrenia. For tx harms: Reproductiveaged women (age 15-44 years during preconception [≤12 weeks before pregnancy], pregnancy, and postpartum [through 1 year]) with any mental health disorder (new or preexisting).	All US FDA-approved drugs for mental health disorders and off-label drugs used for mental health disorders were eligible.	Placebo or no tx, or other pharmacologic interventions.	NR	NR

Author, Year	Population Criteria	Intervention Criteria	Control Criteria	Setting Criteria	Outcome Notes
Williams, 2017 ¹³	Adult participants diagnosed with SAnD irrespective of diagnostic criteria and measure, duration and severity of SAnD symptoms, age,	Any medication administered to treat SAnD: 5HT1A partial agonists (e.g., buspirone), anticonvulsants/gamma-amino butyric acids (GABAs, e.g., gabapentin and pregabalin), the	An active or non- active placebo	No restrictions	NR
	and sex.	anticonvulsant levetiracetam, antipsychotics (e.g., olanzapine), benzodiazepines (e.g., clonazepam and bromazepam), beta-blockers (e.g., atenolol), mono-amine oxidase inhibitors (MAOIs, e.g., brofaromine and moclobemide), noradrenaline reuptake inhibitors (NARIs, e.g., atomoxetine and mirtazepine), noradrenergic and specific serotonergic antidepressants (NaSSAs, e.g., mirtazepine), reversible inhibitors of monoamine oxidase A (RIMAs, e.g.,			
		phenelzine), serotonin antagonist and reuptake inhibitors (SARIs, e.g., nefazodone), serotonin and norepinephrine reuptake inhibitors (SNRIs, e.g., venlafaxine), selective serotonin reuptake inhibitors (SSRIs, e.g. paroxetine, fluvoxamine, sertraline, fluoxetine and citalopram), other medications (e.g. GW876008, GR205171 and LY686017).			

Abbreviations: CCMD-3 = Chinese Classification of Mental Disorders - Version 3; DSM = Diagnostic and Statistical Manual; FDA = Food and Drug Administration; GAD = generalized anxiety disorder; ICD = International Classification of Diseases; NR = not reported; OCD = obsessive compulsive disorder; PD = panic disorder; PTSD = post-traumatic stress disorder; RCT = randomized, controlled trials; SAD = social anxiety disorder; SNRI = serotonin and norepinephrine reuptake inhibitor; SSRI = selective serotonin reuptake inhibitor; TCA = tricyclic antidepressants; Tx = treatment; US = United States.

Author, Year (Agent)	Analyzed	Outcome	Measure	FUP, wks	IG n	CG n	IG mean chg (SD) or n/N (%)	CG mean chg (SD) or n/N (%)	Effect type	Between-group difference, p-value
Lenox- Smith, 2003 ¹⁷²	All	Anxiety remission	Recovery from anxiety	24	107	97	14/107 (13.1)	8/97 (8.2)	calc OR	1.67 (0.67 to 4.19), 0.11
(VenI)	All	Anxiety response	Response to treatment	24	107	97	56/107 (52.5)	47/97 (48.7)	calc OR	1.17 (0.67 to 2.02), 0.61
	All	Anxiety symptoms	HAM-A	24	122	122	NR	NR	MeanDiff	-2.10 (0.00 to -4.20), 0.05
	All	Depression symptoms	MADRS	8	122	122	NR	NR	MeanDiff	-1.50 (-3.10 to 0.10), 0.072
	All	Depression symptoms	MADRS	24	122	122	NR	NR	MeanDiff	-1.80 (-3.70 to 0.00), 0.053
	All	Global mental health symptoms	HADS	24	122	122	NR	NR	MeanDiff	-2.60 (-4.70 to -0.60), 0.013
	All	Global mental health symptoms	HADS	8	122	122	NR	NR	MeanDiff	-2.70 (-4.50 to -0.80), 0.005
	All	Quality of Life	SF36 - Mental health	24	122	122	FUP= 58.1 (22.3)	FUP= 48.7 (21.2)	LSMChange	8.30 (3.30 to 13.40), 0.001
	All	Quality of Life	SF36 - Mental health	8	122	122	FUP= 56.7 (21.7)	FUP= 46 (20.6)	LSMChange	9.50 (4.70 to 14.20), <0.001
Lenze, 2009 ¹⁷³ (Escit)	All	Anxiety response	Response to treatment	12	85	92	51/85 (60.0)	41/92 (45.0)	calc OR	1.87 (1.03 to 3.39), 0.048
,	All	Anxiety symptoms	HAM-A	12	84	91	NR	NR	CohensD	-0.23 (-0.49 to 0.02), 0.06
	All	Global mental health symptoms	CGI-I	12	84	91	NR	NR	CohensD	-0.93 (-0.50 to -1.36), <0.001

Abbreviations: calcOR = calculated odds ratio; CG = control group; CGI-I = Clinical Global Impression – Global Improvement; chg = change; FUP = followup; HADS = Hospital Anxiety and Depression Scale; HAM-A = Hamilton Rating Scale for Anxiety; IG = intervention group; LSMchange = least squares mean change; MADRS = Montgomery–Asberg Depression Rating Scale; MeanDiff = mean difference; NR = not reported; SD = standard deviation; SF = short form.

Appendix F Table 19. Results for Anxiety Symptoms Severity From ESRs of Pharmacologic Treatment of Anxiety Compared to Controls (KQ4)

Author, Year	Specific d/o	Intervention	Population	Control	Outcome	Followup	k	N analyzed	Effect	ES (95% CI)	P (%)
Chen, 2019 ¹⁶⁹	GAD	SSRI	All participants	Placebo	Main anxiety outcome	Post-tx	23	2142	SMD	-0.66 (-0.90 to -0.43)	NR
	GAD	SNRI	All participants	Placebo	Main anxiety outcome	Post-tx	13	1666	SMD	-0.54 (-0.79 to -0.30)	NR
	GAD	Serotonin modulator	All participants	Placebo	Main anxiety outcome	Post-tx	8	1801	SMD	-0.23 (-0.53 to 0.06)	NR
	GAD	Bupropion	All participants	Placebo	Main anxiety outcome	Post-tx	1	11	SMD	-1.84 (-3.05 to -0.62)	NR
	GAD	Mirtazapine	All participants	Placebo	Main anxiety outcome	Post-tx	2	69	SMD	-0.91 (-1.62 to -0.20)	NR
	GAD	Buspirone	All participants	Placebo	Main anxiety outcome	Post-tx	7	221	SMD	-0.58 (-0.98 to -0.17)	NR
	GAD	Benzodiazepine	All participants	Placebo	Main anxiety outcome	Post-tx	22	920	SMD	-0.40 (-0.65 to -0.15)	NR
	GAD	Agomelatine	All participants	Placebo	Main anxiety outcome	Post-tx	3	470	SMD	-0.68 (-1.15 to -0.21)	NR
Bighelli, 2018 ¹¹	PD	Antidepressants	All participants (Endpoint)	Placebo	Anxiety Sx	8-28	17	3168	SMD	-0.46 (-0.63 to -0.29)	71
	PD	Antidepressants	All participants (Mean change)	Placebo	Anxiety Sx	8-28	12	2477	SMD	-0.33 (-0.47 to -0.20)	57
	PD	Antidepressants	All participants (Endpoint)	Placebo	Panic symptoms	8-28	15	3699	SMD	-0.44 (-0.58 to -0.30)	68
	PD	Antidepressants	All	Placebo	Panic	8-28	10	2010	SMD	-0.53	73

Appendix F Table 19. Results for Anxiety Symptoms Severity From ESRs of Pharmacologic Treatment of Anxiety Compared to Controls (KQ4)

Author, Year	Specific d/o	Intervention	Population	Control	Outcome	Followup	k	N analyzed	Effect	ES (95% CI)	P (%)
			participants (Mean change)		symptoms					(-0.72 to -0.33)	
	PD	Antidepressants	All participants (Mean change)	Placebo	Panic attacks	8-28	8	2579	SMD	-0.43 (-0.72 to -0.14)	91
	PD	Antidepressants	All participants (Endpoint)	Placebo	Panic attacks	8-28	16	1671	SMD	-0.43 (-0.66 to -0.20)	78
	PD	Antidepressants	All participants (Mean change)	Placebo	Agoraphobia	8-28	7	1792	SMD	-0.68 (-1.19 to -0.17)	96
	PD	Antidepressants	All participants (Endpoint)	Placebo	Agoraphobia	8-28	13	2987	SMD	-0.69 (-0.99 to -0.39)	91
Imai, 2014 ¹²	PD	Buspirone	All participants	Placebo	Agoraphobia	8	1	52	SMD	-0.01 (-0.56 to 0.53)	NA
Breilmann, 2019 ¹⁶⁸	PD	Benzodiazepine	All participants (Mean change)	Placebo	Panic symptoms	3-15	4	719	SMD	-0.50 (-0.87 to -0.13)	79.61
	PD	Benzodiazepine	All participants (Endpoint)	Placebo	Panic symptoms	3-15	7	1489	SMD	-0.92 (-1.22 to -0.61)	77.4
	PD	Benzodiazepine	All participants	Placebo	Agoraphobia	3-15	13	2371	SMD	-0.35 (-0.50 to -0.20)	58.54

Abbreviations: CI = confidence interval; d/o = disorder; ES = effect size; ESR = existing systematic review; GAD = generalized anxiety disorder; NA = not applicable; NR = not reported; PD = panic disorder; SSRI = selective serotonin reuptake inhibitor; SNRI = serotonin and norepinephrine reuptake inhibitor; SMD = standardized mean difference; Sx = symptoms; Tx = treatment.

Appendix F Table 20. Results for Anxiety Remission From ESRs of Pharmacologic Treatment of Anxiety Compared to Controls (KQ4)

Author, Year	Specific d/o	Intervention	Outcome	Population	Control	Followup	k	N analyzed	IG n/N (%)	CG n/N (%)	Effect	ES (95% CI)	P (%)
Bighelli, 2018 ¹¹	PD	Antidepressants	Failure to remit	All participants	Placebo	8-28	24	6164	1875/3682 (50.9)	1477/2482 (59.5)	RR	0.83 (0.78 to 0.88)	40
Breilmann, 2019 ¹⁶⁸	PD	Benzodiazepine	Anxiety remission	All participants	Placebo	3-15	15	2907	1074/1702 (63.1)	487/1205 (40.4)	RR	1.61 (1.38 to 1.88)	61.77

Abbreviations: CG = control group; CI = confidence interval; d/o = disorder; ES = effect size; ESR = existing systematic review; IG = intervention group; PD = panic disorder; RR = relative risk.

Appendix F Table 21. Results for Anxiety Response to Treatment From ESRs of Pharmacologic Treatment of Anxiety Compared to Controls (KQ4)

Author, Year	Specific d/o	Outcome	Intervention	Population	Control	Followup	k	N analyzed	IG n/N (%)	CG n/N (%)	Effect	ES (95% CI)	f² (%)
Bighelli, 2018 ¹¹	PD	Failure to respond	Antidepressants	All participants (Excl industry-funded)	Placebo	8-28	12	1183	335/734 (45.6)	272/449 (60.6)	RR	0.78 (0.66 to 0.92)	62
	PD	Failure to respond	Antidepressants	All participants (Excl high risk of bias)	Placebo	8-28	18	3819	1039/2302 (45.1)	873/1517 (57.5)	RR	0.79 (0.72 to 0.87)	56
	PD	Failure to respond	Antidepressants	All participants	Placebo	8-28	31	6500	1608/4068 (39.5)	1352/2432 (55.6)	RR	0.72 (0.66 to 0.79)	67
Breilmann, 2019 ¹⁶⁸	PD	Anxiety response	Benzodiazepine	All participants (Excl high risk of bias)	Placebo	3-15	3	215	83/121 (68.6)	55/94 (58.5)	RR	1.80 (0.67 to 4.84)	62.4
	PD	Anxiety response	Benzodiazepine	All participants	Placebo	3-15	16	2476	999/1536 (65.0)	387/940 (41.2)	RR	1.65 (1.39 to 1.96)	67.01
	PD	Anxiety response	Benzodiazepine	All participants (Excl w comorbidities)	Placebo	3-15	11	1778	694/1110 (62.5)	261/668 (39.1)	RR	1.63 (1.38 to 1.94)	44.74
	PD	Anxiety response	Benzodiazepine	All participants (Excl >20% attrition)	Placebo	3-15	6	640	235/392 (59.9)	95/248 (38.3)	RR	1.78 (1.17 to 2.71)	68.32
Williams, 2017 ¹³	SAnD	Anxiety response	Pharmacologic	All participants (Trials exclude MDD)	Placebo	16+	34	6765	2002/3881 (47.3)	1003/2884 (27.2)	RR	1.51 (1.35 to 1.70)	66

Appendix F Table 21. Results for Anxiety Response to Treatment From ESRs of Pharmacologic Treatment of Anxiety Compared to Controls (KQ4)

Author, Year	Specific d/o	Outcome	Intervention	Population	Control	Followup	k	N analyzed	IG n/N (%)	CG n/N (%)	Effect	ES (95% CI)	f² (%)
	SAnD	Anxiety response	Pharmacologic	All participants (Industry-funded)	Placebo	16+	34	6643	2040/3782 (53.8)	957/2861 (31.7)	RR	1.60 (1.44 to 1.77)	59
	SAnD	Anxiety response	Pharmacologic	All participants (Trials include MDD)	Placebo	16+	20	2654	660/1396 (47.3)	342/1258 (27.2)	RR	1.77 (1.44 to 2.18)	70
	SAnD	Anxiety response	Pharmacologic	All participants (Excl Industry funded)	Placebo	16+	16	1780	374/904 (41.4)	223/876 (25.5)	RR	1.99 (1.43 to 2.77)	77
	SAnD	Anxiety response	SSRI	All participants	Placebo	20-24	4	806	308/405 (76.0)	232/401 (57.9)	RR	1.27 (1.07 to 1.51)	60
	SAnD	Anxiety response	SSRI	All participants	Placebo	16+	24	4984	1489/2767 (53.8)	703/2217 (31.7)	RR	1.65 (1.48 to 1.85)	50
	SAnD	Anxiety response	SNRI	All participants	Placebo	16+	4	1173	318/630 (50.5)	203/543 (37.4)	RR	1.30 (0.85 to 1.99)	89
	SAnD	Anxiety response	Mirtazapine	All participants	Placebo	16+	1	60	4/30 (13.3)	4/30 (13.3)	RR	1.0 (0.28 to 3.63)	NA
	SAnD	Anxiety response	Buspirone	All participants	Placebo	16+	1	30	1/15 (6.7)	1/15 (6.7)	RR	1.0 (0.07 to 14.55)	NA
	SAnD	Anxiety response	Benzodiazepine	All participants	Placebo	16+	2	132	54/67 (80.6)	13/65 (20.0)	RR	4.03 (2.45	0

Appendix F Table 21. Results for Anxiety Response to Treatment From ESRs of Pharmacologic Treatment of Anxiety Compared to Controls (KQ4)

Author, Year	Specific d/o	Outcome	Intervention	Population	Control	Followup	k	N analyzed	IG n/N (%)	CG n/N (%)	Effect	ES (95% CI)	<i>f</i> ² (%)
												to 6.65)	

Abbreviations: CG = control group; CI = confidence interval; d/o = disorder; ES = effect size; ESR = existing systematic review; Excl = excluded; IG = intervention group; MDD = major depressive disorder; NA = not applicable; PD = panic disorder; RR = relative risk; SAnD = social anxiety disorder; SNRI = serotonin and norepinephrine reuptake inhibitor; SSRI = selective serotonin reuptake inhibitor.

Appendix F Table 22. Results for Other Outcomes From ESRs of Pharmacologic Treatment of Anxiety Compared to Controls (KQ4)

Author, Year	Specific d/o	Intervention	Outcome	Population	Control	Followup	k	N analyzed	Effect	ES (95% CI)	f² (%)
Bighelli, 2018 ¹¹	PD	Antidepressants	Depression sx	All participants (Endpoint)	Placebo	8-28	12	1794	SMD	-0.41 (-0.57 to -0.25)	43
	PD	Antidepressants	Depression sx	All participants (Mean change)	Placebo	8-28	7	1052	SMD	-0.40 (-0.55 to -0.24)	28
	PD	Antidepressants	Poor QoL	All participants	Placebo	8-28	6	1675	SMD	-0.13 (-0.29 to 0.03)	59
	PD	Antidepressants	Social disability	All participants (Endpoint)	Placebo	8-28	9	1872	SMD	-0.29 (-0.40 to -0.18)	11
	PD	Antidepressants	Social disability	All participants (Mean change)	Placebo	8-28	7	1429	SMD	-0.29 (-0.42 to -0.16)	27
Imai, 2014 ¹²	PD	Buspirone	HAMD	All participants	Placebo	8	1	52	MD	-1.8 (-5.6 to 2.0)	NA
Breilmann, 2019 ¹⁶⁸	PD	Benzodiazepine	Depression sx	All participants (Endpoint)	Placebo	3-15	8	968	SMD	-0.70 (-1.08 to -0.32)	78.05
	PD	Benzodiazepine	Depression sx	All participants (Mean change)	Placebo	3-15	4	441	SMD	-0.22 (-0.48 to 0.04)	39.69
	PD	Benzodiazepine	Social disability	All participants (Endpoint)	Placebo	3-15	4	1146	SMD	-0.53 (-0.65 to -0.42)	0
	PD	Benzodiazepine	Social disability	All participants (Mean change)	Placebo	3-15	2	202	SMD	-0.32 (-0.88 to 0.24)	69.82

Appendix F Table 22. Results for Other Outcomes From ESRs of Pharmacologic Treatment of Anxiety Compared to Controls (KQ4)

Author, Year	Specific d/o	Intervention	Outcome	Population	Control	Followup	k	N analyzed	Effect	ES (95% CI)	f² (%)
Williams, 2017 ¹³	SAnD	SSRI	Depression sx	All participants	Placebo	≤16	6	960	SMD	-0.26 (-0.48 to -0.03)	55
	SAnD	SSRI	Social disability	All participants	Placebo	≤16	5	854	Mean difference	-0.9 (-1.3 to -0.5)	0
	SAnD	SSRI	Family fx disability	All participants	Placebo	≤16	5	854	Mean difference	-0.4 (-0.8 to -0.2)	0
	SAnD	SSRI	Work disability	All participants	Placebo	≤16	5	854	Mean difference	-0.8 (-1.2 to -0.4)	0
	SAnD	Nefazodone	HAMD	All participants	Placebo	≤16	1	102	Mean difference	0.8 (-2.1 to 3.7)	NA
	SAnD	Nefazodone	Social disability	All participants	Placebo	≤16	1	102	Mean difference	-1.0 (-2.0 to -0.03)	NA
	SAnD	Nefazodone	Family fx disability	All participants	Placebo	≤16	1	102	Mean difference	-0.2 (-1.1 to 0.7)	NA
	SAnD	Nefazodone	Work disability	All participants	Placebo	≤16	1	102	Mean difference	-0.9 (-1.9 to 0.1)	NA
	SAnD	Buspirone	HAMD	All participants	Placebo	≤16	1	30	Mean difference	-0.6 (-2.9 to 1.7)	NA
	SAnD	Benzodiazepine	HAMD	All participants	Placebo	≤16	1	75	Mean difference	-1.6 (-4.0 to 0.8)	NA
	SAnD	Benzodiazepine	Social disability	All participants	Placebo	≤16	2	135	Mean difference	-2.3 (-3.8 to -0.8)	93
	SAnD	Benzodiazepine	Family fx disability	All participants	Placebo	≤16	2	135	Mean difference	-2.0 (-4.3 to	93

Appendix F Table 22. Results for Other Outcomes From ESRs of Pharmacologic Treatment of Anxiety Compared to Controls (KQ4)

Author, Year	Specific d/o	Intervention	Outcome	Population	Control	Followup	k	N analyzed	Effect	ES (95% CI)	P (%)
										0.2)	
	SAnD	Benzodiazepine	Work disability	All participants	Placebo	≤16	2	135	Mean difference	-3.6 (-6.4 to -0.8)	93

Abbreviations: CI = confidence interval; d/o = disorder; ES = effect size; ESR = existing systematic review; fx = functioning; HAM-D = Hamilton Rating Scale for Depression; NA = not applicable; PD = panic disorder; QoL = quality of life; SAnD = social anxiety disorder; SMD = standardized mean difference; SSRI = selective serotonin reuptake inhibitor; sx = symptoms.

Appendix F Table 23. Results From Narrative Syntheses of Pharmacological Treatment of Anxiety (KQ4)

Author, Year	Specific d/o	Intervention	Control	Population	Outcome	Findings
Balasubramaniam, 2019 ¹³⁰	None	Antidepressants	Any	Older adults	Main anxiety outcome	In 7 placebo-controlled and 1 waitlist-controlled trials limited to older adults, most limited to GAD, antidepressants were associated with reduced anxiety symptoms after 8 to 15 weeks of treatment.
	None	Antidepressants	Any	Older adults	Tolerability	In 5 of 8 trials of escitalopram, citalopram, duloxetine, or venlafaxine compared with a control group, most reported increased side effects with medication; most common side effects were GI-related, fatigue/sedation, and sleep-related.
Roest, 2015 ¹⁷¹	None	2nd-generation antidepressants	Placebo	All participants	Main anxiety outcome	The findings of 41 of the 57 trials (72%) were positive according to the FDA, but 43 of the 45 published article conclusions (96%) were positive (P<.001). Trials that the FDA determined as positive were 5 times more likely to be published in agreement with that determination compared with trials determined as not positive (risk ratio, 5.20 [95% CI, 1.87 to 14.45]; P<.001). We found evidence for study publication bias (P<.001), outcome reporting bias (P=.02), and spin (P=.02). The pooled effect size based on the published literature (Hedges g, 0.38 [95% CI, 0.33 to 0.42]; P<.001) was 15% higher than the effect size based on the FDA data (Hedges g, 0.33 [95% CI, 0.29 to 0.38]; P<.001), but this difference was not statistically significant (β = 0.04; 95% CI, -0.02 to 0.10; P=.18).
Gupta, 2020 ¹⁷⁰	None	Benzodiazepine	Placebo	Older adults	Main anxiety outcome	In 3 of 4 placebo-controlled trials limited to older adults with GAD, PD, or anxiety disorders NOS, benzodiazepines were associated with decreased anxiety during

Appendix F Table 23. Results From Narrative Syntheses of Pharmacological Treatment of Anxiety (KQ4)

Author, Year	Specific d/o	Intervention	Control	Population	Outcome	Findings
						the 4 to 8-week study period (p<.05).
Viswanathan, 2021 ¹⁰⁷	None	Benzodiazepine	Placebo	Perinatal	Main anxiety outcome	No studies were found of pharmacologic treatment (benzodiazepines or other anxiolytics) for anxiety among perinatal women.
Gupta, 2020 ¹⁷⁰	None	Benzodiazepine	Placebo	Older adults	Tolerability	Limited tolerability data showed mild adverse effects such as drowsiness, faintness, and light-headedness were more common with benzodiazepines than placebo.
Bighelli, 2018 ¹¹	PD	Antidepressants	Placebo	All participants	Depression sx	TCA: -0.54, SSRI: -0.27; both stat sig
	PD	Antidepressants	Placebo	All participants	Depression sx	TCA: -0.58, SSRI: -0.36; both stat sig
	PD	Antidepressants	Placebo	All participants	Anxiety Sx	Range of SMDs for TCA, SSRI, SNRI: -0.62 to -0.26; SSRI & SNRI stat sig
	PD	Antidepressants	Placebo	All participants	Anxiety Sx	TCA: -0.35, SSRI: -0.42 (both p<.05)
	PD	Antidepressants	Placebo	All participants	Panic symptoms	Range of SMDs for TCA, SSRI, SNRI: -0.50 to -0.28; all stat sig
	PD	Antidepressants	Placebo	All participants	Panic symptoms	Range of SMDs for TCA, SSRI, SNRI: -2.09 to -0.41; all stat sig
	PD	Antidepressants	Placebo	All participants	Panic attacks	Range of SMDs for TCA, SSRI, SNRI: -0.87 to -0.08; SSRI & SNRI stat sig
	PD	Antidepressants	Placebo	All participants	Panic attacks	TCA: -0.83, SSRI: -0.17 (both p<.05)
	PD	Antidepressants	Placebo	All participants	Agoraphobia	TCA: -0.59 (NS), SSRI: -0.50 (p<.05)
	PD	Antidepressants	Placebo	All participants	Agoraphobia	Range of SMDs for TCA, SSRI, SNRI: -1.22 to -0.33; TCA & SNRI stat sig
	PD	Antidepressants	Placebo	All participants	Failure to respond	Range of effects for TCA, SSRI, SNRI: 0.61 to 0.75; all stat sig
	PD	Antidepressants	Placebo	All participants	Failure to remit	Range of effects for TCA, SSRI, SNRI: 0.82 to 0.84; all stat sig

Appendix F Table 23. Results From Narrative Syntheses of Pharmacological Treatment of Anxiety (KQ4)

Author, Year	Specific d/o	Intervention	Control	Population	Outcome	Findings
	PD	Antidepressants	Placebo	All	QoL	SSRI: -0.28 (p<.05), SNRI: 0.03 (NS)
				participants		
	PD	Antidepressants	Placebo	All	Social Fx	Range of SMDs for TCA, SSRI, SNRI: -0.40
				participants		to -0.10; TCA & SSRI stat sig
	PD	Antidepressants	Placebo	All	Social Fx	Range of SMDs for TCA, SSRI, SNRI: -0.43
				participants		to -0.15; TCA & SSRI stat sig
	PD	Antidepressants	Placebo	All	Any adverse	Range of effects for TCA, SSRI, SNRI: 1.09
				participants	events	to 1.22; all stat sig
	PD	Antidepressants	Placebo	All	Dropouts due	Range of effects for TCA, SSRI, SNRI: 1.45
				participants	to AE	to 1.97; all stat sig
	PD	Antidepressants	Placebo	All	Dropouts for	Range of effects for TCA, SSRI, SNRI: 0.74
				participants	any reason	to 0.99; only TCA stat sig
	PD	Antidepressants	Placebo	All	All outcomes	Antidepressants other than TCA, SSRI, and
				participants	included in	SNRI had only 0-1 studies and total n ≤75
					ESR	for almost all outcomes.
Williams, 2017 ¹³	SAnD	SSRI	Placebo	All	Anxiety	No difference in ES between studies that
				participants	response	did and did not include people with MDD
	SAnD	SSRI	Placebo	All	Anxiety	No difference in ES between industry
				participants	response	funded and non-industry funded

Abbreviations: AE = adverse effect; CI = confidence interval; d/o = disorder; ES = effect size; ESR = existing systematic review; FDA = Food and Drug Administration; Fx = functioning; GAD = generalized anxiety disorder; GI = gastrointestinal; MDD = major depressive disorder; NOS = not otherwise specified; NS = nonsignificant; PD = panic disorder; QoL = quality of life; SAnD = social anxiety disorder; SMD = standardized mean difference; SNRI = serotonin and norepinephrine reuptake inhibitor; SSRI = selective serotonin reuptake inhibitor; stat sig = statistically significant; sx = symptoms; TCA = tricyclic antidepressants.

Appendix F Table 24. Results for Adverse Events From Primary Studies of Pharmacologic Treatment of Anxiety Compared to Placebo (KQ5)

Author, Year (Pop)	Intervention	Outcome	Group	FUP, wks	OR (95% CI)	IG n/N (%)	CG n/N (%)	р	Non-serious
Lader, 1998 ¹⁷⁴	Buspirone	Adverse events (any)	All participants	4	1.53 (0.79 to 2.96)	31/82 (38.0)	23/81 (28.0)	NR	NR
(G)	Buspirone	Non-serious AEs >5%	All participants	4	See text	NR	NR	NR	Headache and Migraine: IG: 6.1%, CG: 1.2% Dizziness: IG: 6.1%, CG: 2.5% (p-values NR)
	Buspirone	Serious Adverse Events (any)	All participants	4	0.99 (0.02 to 50.38)	0/82 (0.0)	0/81 (0.0)	NR	NR
Lenze, 2009 ¹⁷³	Escitalopram	Adverse events (any)	All participants	12	1.82 (0.94 to 3.51)	65/85 (76.5)	59/92 (64.0)	0.10	NR
(O)	Escitalopram	Non-serious AEs >5%	All participants	12	See text	NR/85 (NR)	NR/92 (NR)	NR	Fatigue or somnolence (p≤.001, 41% vs 11%) GI upset (p=.73) Headache (p=.15) Sleep disturbance (p=.004, 14% vs 2%) Sweating (p=.11) Sexual (p=.07) Urinary symptoms (p=.002, 9% vs 0%) Increased anxiety or depression (p=.80) Light-headedness (p=.99) Tremor (p=.09) Aches (p=.05, 6% vs 15%) Rash or pruritus (p=.99)
	Escitalopram	Serious Adverse Events (any)	All participants	12	1.08 (0.02 to 55.13)	0/85 (0.0)	0/92 (0.0)	NR	NR
	Escitalopram	Withdrawal due to AE	All participants	12	0.8 (0.17 to 3.71)	3/85 (3.5)	4/92 (4.3)	0.99	NR

Appendix F Table 24. Results for Adverse Events From Primary Studies of Pharmacologic Treatment of Anxiety Compared to Placebo (KQ5)

Author, Year (Pop)	Intervention	Outcome	Group	FUP, wks	OR (95% CI)	IG n/N (%)	CG n/N (%)	р	Non-serious
Lenox- Smith,	Venlafaxine XL	Adverse events (any)	All participants	24	1.22 (0.51 to 2.94)	112/122 (92.0)	110/122 (90.0)	NR	NR
2003 ¹⁷² (G)	Venlafaxine XL	Serious Adverse Events (any)	All participants	24	0.79 (0.21 to 3.03)	4/122 (3.3)	5/122 (4.1)	NR	NR

Abbreviations: AE = adverse event; CG = control group; CI = confidence interval; FUP = followup; GI = gastrointestinal; IG = intervention group; NR = not reported; OR = odds ratio.

Appendix F Table 25. Results for Adverse Events From ESRs of Pharmacologic Treatment of Anxiety Compared to Placebo (KQ5)

Author, Year	Intervention	Outcome	Specific d/o	Population	Control	Followup	k	N analyzed	IG n/N (%)	CG n/N (%)	Effect	ES (95% CI)	<i>I</i> ² (%)
Bighelli, 2018 ¹¹	Antidepressants	Any adverse events	PD	All participants	Placebo	8-28	16	4246	2077/2708 (76.7)	1036/1538 (67.4)	RR	1.11 (1.07 to 1.15)	0.0
	Benzodiazepine	Any adverse events	PD	All participants	Placebo	3-15	4	658	286/336 (85.1)	227/322 (70.5)	RR	1.18 (1.02 to 1.37)	42.3
	Antidepressants	Dropout due to AE	PD	All participants	Placebo	8-28	33	7688	430/4718 (9.1)	170/2970 (5.7)	RR	1.49 (1.25 to 1.78)	0.0
Williams, 2017 ¹³	SSRI	Dropout due to AE	SAnD	All participants	Placebo	16+	24	5131	335/2802 (12.0)	94/2329 (4.0)	RR	2.59 (1.97 to 3.39)	19
	SNRI	Dropout due to AE	SAnD	All participants	Placebo	16+	4	1213	109/663 (16.4)	27/550 (4.9)	RR	3.23 (2.15 to 4.86)	0
	Mirtazapine	Dropout due to AE	SAnD	All participants	Placebo	16+	1	60	2/30 (6.7)	0/30 (0)	RR	5.0 (0.25 to 100.0)	NA
	Buspirone	Dropout due to AE	SAnD	All participants	Placebo	16+	1	30	1/15 (6.7)	0/15 (0)	RR	3.0 (0.13 to 68.26)	
Breilmann, 2019 ¹¹	Benzodiazepine	Dropout due to AE	PD	All participants	Placebo	3-15	14	3263	168/1942 (8.6)	54/1321 (4.1)	RR	1.58 (1.16 to 2.15)	0
Williams, 2017 ¹³	Benzodiazepine	Dropout due to AE	SAnD	All participants	Placebo	16+	2	96	2/47 (4.3)	1/49 (2.0)	RR	1.68 (0.21 to 13.13)	0.0
Bighelli, 2018 ¹¹	Antidepressants	Dropout for any reason	PD	All participants	Placebo	8-28	40	7850	1331/4806 (27.7)	971/3044 (31.9)	RR	0.88 (0.81 to 0.97)	30
Williams, 2017 ¹³	SSRI	Dropout for any reason	SAnD	All participants	Placebo	16+	26	5208	684/2915 (23.5)	565/2293 (24.6)	RR	1.01 (0.90 to 1.14)	22
Slee, 2019 ¹⁰	Citalopram	Dropout for any reason	GAD	All participants	Placebo	Post-tx	2	37	NR	NR	OR	3.62 (0.74 to 20.27)	NR
	Escitalopram	Dropout for	GAD	All	Placebo	Post-tx	13	1581	NR	NR	OR	0.96	NR

Appendix F Table 25. Results for Adverse Events From ESRs of Pharmacologic Treatment of Anxiety Compared to Placebo (KQ5)

Author, Year	Intervention	Outcome	Specific d/o	Population	Control	Followup	k	N analyzed	IG n/N (%)	CG n/N (%)	Effect	ES (95% CI)	P (%)
		any reason		participants								(0.76 to 1.16)	
	Fluoxetine	Dropout for any reason	GAD	All participants	Placebo	Post-tx	8	264	NR	NR	OR	1.36 (0.57 to 3.15)	NR
	Paroxetine	Dropout for any reason	GAD	All participants	Placebo	Post-tx	17	1862	NR	NR	OR	1.24 (1.03 to 1.50)	NR
	Sertraline	Dropout for any reason	GAD	All participants	Placebo	Post-tx	6	485	NR	NR	OR	0.94 (0.65 to 1.35)	NR
Williams, 2017 ¹³	SNRI	Dropout for any reason	SAnD	All participants	Placebo	16+	4	1224	229/663 (34.5)	186/561 (31.5)	RR	0.90 (0.76 to 1.07)	19
Slee, 2019 ¹⁰	Duloxetine	Dropout for any reason	GAD	All participants	Placebo	Post-tx	8	1355	NR	NR	OR	1.09 (0.89 to 1.32)	NR
	Venlafaxine	Dropout for any reason	GAD	All participants	Placebo	Post-tx	14	2275	NR	NR	OR	0.98 (0.83 to 1.16)	NR
	Vortioxetine	Dropout for any reason	GAD	All participants	Placebo	Post-tx	4	1074	NR	NR	OR	0.88 (0.67 to 1.15)	NR
	Vilazodone	Dropout for any reason	GAD	All participants	Placebo	Post-tx	3	866	NR	NR	OR	1.59 (1.20 to 2.13)	NR
Williams, 2017 ¹³	Nefazodone	Dropout for any reason	SAnD	All participants	Placebo	16+	1	105	15/52 (28.8)	7/53 (13.2)	RR	2.18 (0.97 to 4.92)	NA
Slee, 2019 ¹⁰	Bupropion	Dropout for any reason	GAD	All participants	Placebo	Post-tx	2	41	NR	NR	OR	0.96 (0.10 to 10.5)	NR
Williams, 2017 ¹³	Mirtazapine	Dropout for any reason	SAnD	All participants	Placebo	16+	1	60	2/30 (6.7)	1/30 (3.3)	RR	2.0 (0.19 to 20.9)	NA

Appendix F Table 25. Results for Adverse Events From ESRs of Pharmacologic Treatment of Anxiety Compared to Placebo (KQ5)

Author, Year	Intervention	Outcome	Specific d/o	Population	Control	Followup	k	N analyzed	IG n/N (%)	CG n/N (%)	Effect	ES (95% CI)	<i>P</i> (%)
Slee, 2019 ¹⁰	Mirtazapine	Dropout for any reason	GAD	All participants	Placebo	Post-tx	10	318	NR	NR	OR	3.36 (0.67 to 19.07)	NR
Imai, 2014 ¹²	Buspirone	Dropout for any reason (Excl industry funded)	PD	All participants (Excl industry funded)	Placebo	8	2	107	16/52 (30.8)	7/55 (12.7)	RR	2.40 (1.07 to 5.39)	0
Williams, 2017 ¹³	Buspirone	Dropout for any reason	SAnD	All participants	Placebo	16+	1	30	0/15 (0.0)	3/15 (20.0)	RR	0.14 (0.01 to 2.55)	NA
Imai, 2014 ¹²	Buspirone	Dropout for any reason	PD	All participants	Placebo	8	3	170	24/86 (27.9)	11/84 (13.1)	RR	2.13 (1.11 to 4.07)	0
Slee, 2019 ¹⁰	Buspirone	Dropout for any reason	GAD	All participants	Placebo	Post-tx	6	311	NR	NR	OR	0.76 (0.47 to 1.25)	NR
	Imipramine	Dropout for any reason	GAD	All participants	Placebo	Post-tx	1	26	NR	NR	OR	2.83 (0.74 to 12.10)	NA
	Maprotiline	Dropout for any reason	GAD	All participants	Placebo	Post-tx	1	30	NR	NR	OR	2.32 (0.21 to 26.74)	NA
Williams, 2017 ¹³	Benzodiazepine	Dropout for any reason	SAnD	All participants	Placebo	16+	3	171	13/86 (15.1)	17/85 (20.0)	MD	0.79 (0.41 to 1.52)	0
Slee, 2019 ¹⁰	Benzodiazepine	Dropout for any reason	GAD	All participants	Placebo	Post-tx	15	1019	NR	NR	OR	1.43 (1.12 to 1.86)	NR
Breilmann, 2019 ¹⁶⁸	Benzodiazepine	Dropout for any reason	PD	All participants	Placebo	3-15	21	3558	394/2102 (18.7)	504/1456 (34.6)	RR	0.50 (0.39 to 0.64)	62.91

Abbreviations: AE = adverse event; CG = control group; CI = confidence interval; d/o = disorder; Excl = excluded; ES = effect size; ESR = existing systematic review; GAD = generalized anxiety disorder; IG = intervention group; MD = mean difference; NA = not applicable; NR = not reported; OR = odds ratio; PD =

Appendix F Table 25. Results for Adverse Events From ESRs of Pharmacologic Treatment of Anxiety Compared to Placebo (KQ5)
panic disorder; RR = relative risk; SAnD = social anxiety disorder; SNRI = serotonin and norepinephrine reuptake inhibitor; SSRI = selective serotonin reuptake inhibitor; tx = treatment.

Appendix F Table 26. Results of Narrative Syntheses From ESRs of Pharmacologic Treatment of Anxiety (KQ5)

Author, Year	Intervention	Population	Outcome	Findings
Balasubramaniam,	Antidepressants	Older	Tolerability	In 5 of 8 trials of escitalopram, citalopram, duloxetine, or
2019 ¹³⁰		adults		venlafaxine compared with a control group, most reported
				increased side effects with medication; most common side
				effects were GI-related, fatigue/sedation, and sleep-related.
Viswanathan,	Benzodiazepine	Perinatal	Serious AEs	Evidence was low for an association with spontaneous abortion,
2021 ¹⁰⁷				NICU admission; evidence was insufficient for preeclampsia,
				perinatal death, birthweight, Apgar score, infant respiratory
				distress; evidence was missing for 19 other variables included in
				the review.
Gupta, 2020 ¹⁷⁰	Benzodiazepine	Older	Any	Limited tolerability data showed mild adverse effects such as
		adults	adverse	drowsiness, faintness, and light-headedness were more
			events	common with benzodiazepines than placebo. One study
				reported a serious adverse event (severe gastralgia) in one
				participant taking a placebo (at 15 days) (k=5 studies total).

Abbreviations: AE = adverse event; ESR = existing systematic review; GI = gastrointestinal; NICU = neonatal intensive care unit.

Appendix G Table 1. Intervention Description of Suicide Risk Screening Studies (KQ1)

Author, Year	IG	Intervention detail	Adherence	Acceptability
Crawford, 2011 ¹⁷⁵	IG1	A phone interview was conducted at baseline asking participants about suicidal ideation.	NR	NR
		In addition to suicidal ideation questions, the 2-item screening questionnaire for		
		depression was repeated; basic demographic data was collected, and participants'		
		mental health was assessed. When participants described thoughts that life was not		
		worth living the researcher made further assessment of suicide risk, encouraged the		
		person to make use of resources already available to them (such as discussing their		
		feelings with healthcare staff), and provided information about helplines and other		
		sources of help. In rare instances where participants reported suicidal plans, the		
		researcher asked for verbal consent to contact clinical staff on their behalf.		

Abbreviations: IG = intervention group; NR = not reported.

Appendix G Table 2. Test Accuracy of Screening Instruments to Identify Suicidal Ideation

Screening Test	Author, year	Cutoff	Screened group	Sensitivity (95% CI)	Specificity (95% CI)	PPV (95% CI)	NPV (95% CI)	AUC (95% CI)
GDS-15	Heisel,	≥2	Men	0.90	0.59	0.17	0.98	0.902
	2010 ¹⁷⁶			(0.70, 0.97*)	(0.52, 0.65*)	(0.11, 0.25*)	(0.94, 1.0*)	(0.810, 0.994)
			Women	0.88	0.54	0.21	0.97	0.814
				(0.76, 0.94*)	(0.49, 0.59*)	(0.16, 0.28*)	(0.93, 0.99*)	(0.752, 0.877)
			Total	0.88	0.56	0.20	0.98	0.844
				(0.79, 0.94*)	(0.52, 0.60*)	(0.16, 0.25*)	(0.95, 0.99*)	(0.793, 0.896)
		≥3	Men	0.90	0.75	0.25	0.99	0.902
				(0.70, 0.97*)	(0.69, 0.81*)	(0.17, 0.37*)	(0.96, 1.0*)	(0.810, 0.994)
			Women	0.76	0.70	0.27	0.95	0.814
				(0.62, 0.85*)	(0.65, 0.75*)	(0.20, 0.35*)	(0.92, 0.97*)	(0.752, 0.877)
			Total	0.80	0.72	0.26	0.97	0.844
				(0.69, 0.88*)	(0.68, 0.76*)	(0.21, 0.33*)	(0.94, 0.98*)	(0.793, 0.896)
		≥4	Men	0.85	0.83	0.32	0.98	0.902
				(0.64, 0.95*)	(0.78, 0.88*)	(0.21, 0.45*)	(0.95, 0.99*)	(0.810, 0.994)
			Women	0.57	0.85	0.36	0.93	0.814
				(0.43, 0.70*)	(0.81, 0.89*)	(0.26, 0.47*)	(0.90, 0.96*)	(0.752, 0.877)
			Total	0.75	0.82	0.34	0.96	0.844
				(0.64, 0.84*)	(0.78, 0.85*)	(0.27, 0.41*)	(0.94, 0.98*)	(0.793, 0.896)
		≥5	Men	0.85	0.92	0.49	0.99	0.902
				(0.64, 0.95*)	(0.87, 0.95*)	(0.33, 0.64*)	(0.96, 0.99*)	(0.810, 0.994)
			Women	0.57	0.85	0.36	0.93	0.814
				(0.43, 0.70*)	(0.81, 0.89*)	(0.26, 0.47*)	(0.90, 0.96*)	(0.752, 0.877)
			Total	0.65	0.88	0.40	0.95	0.844
				(0.53, 0.75*)	(0.85, 0.90*)	(0.31, 0.49*)	(0.93, 0.97*)	(0.793, 0.896)
		≥6	Men	0.65	0.94	0.50	0.97	0.902
				(0.43, 0.82*)	(0.90, 0.96*)	(0.32, 0.68*)	(0.93, 0.98*)	(0.810, 0.994)
			Women	0.51	0.89	0.40	0.93	0.814
				(0.37, 0.64*)	(0.85, 0.92*)	(0.29, 0.53*)	(0.89, 0.95*)	(0.752, 0.877)
			Total	0.55	0.91	0.43	0.94	0.844
				(0.43, 0.66*)	(0.88, 0.93*)	(0.33, 0.54*)	(0.92, 0.96*)	(0.793, 0.896)
GDS-SI	Heisel,	≥1	Men	0.80	0.81	0.28	0.98	0.857
	2010 ¹⁷⁶			(0.58, 0.92*)	(0.75, 0.86*)	(0.18, 0.41*)	(0.94, 0.99*)	(0.745, 0.969)
			Women	0.80	0.80	0.36	0.97	0.822
				(0.66, 0.89*)	(0.76, 0.84*)	(0.28, 0.46*)	(0.94, 0.98*)	(0.751, 0.893)
			Total	0.80	0.80	0.34	0.97	0.834
				(0.69, 0.88*)	(0.77, 0.84*)	(0.27, 0.41*)	(0.95, 0.98*)	(0.774, 0.894)

Appendix G Table 2. Test Accuracy of Screening Instruments to Identify Suicidal Ideation

Screening Test	Author, year	Cutoff	Screened group	Sensitivity (95% CI)	Specificity (95% CI)	PPV (95% CI)	NPV (95% CI)	AUC (95% CI)
		≥2	Men	0.65	0.95	0.54	0.97	0.857
				(0.43, 0.82*)	(0.91, 0.97*)	(0.35, 0.72*)	(0.93, 0.98*)	(0.745, 0.969)
			Women	0.51	0.92	0.46	0.93	0.822
				(0.37, 0.64*)	(0.88, 0.94)	(0.34, 0.59*)	(0.90, 0.95*)	(0.751, 0.893)
			Total	0.55	0.93	0.49	0.94	0.834
				(0.43, 0.66*)	(0.90, 0.95*)	(0.38, 0.60*)	(0.92, 0.96*)	(0.774, 0.894)
		≥3	Men	0.50	0.99	0.81	0.97	0.857
				(0.30, 0.70*)	(0.96, 1.0*)	(0.50, 0.92*)	(0.92, 0.98*)	(0.745, 0.969)
			Women	0.29	0.97	0.61	0.91	0.822
				(0.18, 0.42*)	(0.95, 0.99*)	(0.41, 0.78*)	(0.87, 0.93*)	(0.751, 0.893)
			Total	0.35	0.98	0.67	0.92	0.834
				(0.25, 0.47*)	(0.96, 0.99*)	(0.50, 0.80*)	(0.90, 0.94*)	(0.774, 0.894)
SDDS-PC -	Olfson,	Answered	Total	0.83	0.98	0.30	1.0	NR
Feeling suicidal	1996 ²²	affirmatively		(0.62, 1.0)	(0.97, 0.99)	(0.15, 0.46)	(0.99, 1.0)	
SDDS-PC -	Olfson,	Answered	Total	1.00	0.81	0.06	1.0	NR
Thoughts of death	1996 ²²	affirmatively		(0.76, 1.0*)	(0.78, 0.84)	(0.03, 0.09)	(1.0, 1.0*)	
SDDS-PC -	Olfson,	Answered	Total	0.92	0.93	0.14	1.0	NR
Wishing you were	1996 ²²	affirmatively		(0.76, 1.0)	(0.92, 0.95)	(0.06, 0.22)	(0.99, 1.0)	
dead								
Suicide Risk	Desjardins,	Moderate	ED	0.42	0.98	0.71	0.94	NR
Assessment Tool	2016 ²³	or High Risk		(0.19, 0.68)*	(0.94, 1.0)*	(0.36, 0.92)*	(0.88, 0.97)*	
		High Risk	ED	0.67	0.99	0.67	0.99	NR
***************************************				(0.21, 0.94)*	(0.95, 1.0)*	(0.21, 0.94)*	(0.95, 1.0)*	

^{*}Calculated.

Abbreviations: AUC = area under curve; CI = confidence interval; ED = emergency department; GDS = Geriatric Depression Scale; GDS-SI = Geriatric Depression Scale – Suicide Ideation; NPV = negative predictive value; NR = not reported; PPV = positive predictive value; SDDS-PC = Symptom Driven Diagnostic System for Primary Care; SE = standard error.

Author, Year	Mean Age (Range), years	% Women*	Education	Other SES	Race or Ethnicity	BL MH status
Borschmann, 2013 ¹⁷⁷	35.8 (≥18)	80.7	High school grad: NR College grad: NR	Employed: 11.4 Single: 85.2 Other SES: Permanently disabled: 47.7%	Black: 10.2 Latinx: NR Asian/AA: 1.1 Native Am/AN: NR White: 73.9	HADS, depression subscale >10: 65.9% AUDIT score >15: 39.8%
Bruce, 2004 ¹⁷⁸	NR (60-94)	71.57	High school grad: NR College grad: NR	Employed: NR Single: NR Other SES: Poverty status: 3.8%	Black: NR Latinx: NR Asian/AA: NR Native Am/AN: NR White: 71.6	MDD: 66.2%
Bush, 2017 ¹⁷⁹	47.6 (NR)	31.36	High school grad: 11 College grad: 42.37	Employed: NR Single: 38.8 Other SES: NR	Black: NR Latinx: 7.6 Asian/AA: NR Native Am/AN: NR White: 72	MDD: 83.0% Substance use disorder, past 6 mo: 16.1% Alcohol use disorder, past 6 mo: 22.9%
Carter, 2010 ¹⁸⁰	24.5 (18-65)	100	High school grad: 22.9 College grad: NR	Employed: 18.6 Single: 55.7 Other SES: Secondary educ. not completed: 34.3%	Black: NR Latinx: NR Asian/AA: NR Native Am/AN: NR White: NR	Any anxiety disorder: 88.6% Any substance use disorder dx: 68.6%
Davidson, 2006 ¹⁸¹	31.9 (18-57)	84.0	High school grad: 38.7 College grad: 6.6	Employed: 32.1 Single: 79.2 Other SES: Any benefits: 84.0%	Black: 0 Latinx: 0 Asian/AA: 0 Native Am/AN: 0 White: 100	NR
Franklin, 2016 ¹⁸²	24.5 (≥18)	NR	High school grad: NR College grad: NR	Employed: NR Single: NR Other SES: NR	Black: 1.8 Latinx: 6.1 Asian/AA: 4.9 Native Am/AN: 1.2 White: 82.2	Psychiatric medication: 42.9%

Author, Year	Mean Age (Range), years	% Women*	Education	Other SES	Race or Ethnicity	BL MH status
Goodman, 2016 ¹⁸³	38.3 (18-55)	33	High school grad: 68.1 College grad: 7.7	Employed: 25.3 Single: NR Other SES: Hollingshead-Redlich Social class: 2: 2.2%; 3: 17.6%; 4: 80.2%	Black: 31.9 Latinx: 45.1 Asian/AA: 1.1 Native Am/AN: 1.1 White: 14.3	MDD: 63.7%
Jobes, 2017 ¹⁸⁴	26.8 (18-48)	19.6	High school grad: 39 College grad: 7.5	Employed: NR Single: 26.0 Other SES: NR	Black: 24 Latinx: 3.6 Asian/AA: 11 Native Am/AN: NR White: 53	Depressive disorder: 62.6% Anxiety disorder excluding PTSD: 48.9% Drug abuse or dependence: 4.3% Alcohol abuse or dependence: 15.8%
Katz, 2022 ¹⁸⁵	42.8 (NR)	15.8	High school grad: 20.4 College grad: 26.4	Employed: NR Single: 62.0 Other SES: NR	Black: 16.0 Latinx: 14.8 Asian/AA: 2.3 Native Am/AN: 1.7 White: 72.6	MDD: 84.6% Alcohol abuse or dependence: 48.4% Other substance abuse or dependence: 36.4%
Kovac, 2002 ¹⁸⁶	23 (18-42)	72.7	High school grad: 100 College grad: 1.7	Employed: NR Single: 86 Other SES: Edu: All undergraduate college students	Black: 22.3 Latinx: NR Asian/AA: NR Native Am/AN: NR White: 74.4	Previous treatment for depression: 54%

Author, Year	Mean Age (Range), years	% Women*	Education	Other SES	Race or Ethnicity	BL MH status
Linehan, 2006 ¹⁸⁷	29.3 (18-45)	100	High school grad: 16.8 College grad: 23.8	Employed: NR Single: 87.2 Other SES: Annual income, \$:30-50K: 9.9%	Black: 4.0 Latinx: NR Asian/AA: 2.0 Native Am/AN: 1.0 White: 87.0	MDD: 72.3% Anxiety disorder: 55.4% Any substance use disorder dx: 29.7%
McMain, 2017 ¹⁸⁸	29.67 (18-60)	78.6	High school grad: 9.5 College grad: 50	Employed: 34.5 Single: NR Other SES: NR	Black: NR Latinx: NR Asian/AA: NR Native Am/AN: NR White: NR	MDD: 51.2% Anxiety disorder: 60.7% Any substance use disorder dx: 69.1%
Mühlmann, 2021 ¹⁸⁹	33.6 (18+)	70.9	High school grad: NR College grad: 19.6	NR	NR	MDD: 80%
Pigeon, 2019 ¹⁹⁰	54.8 (18-70)	20	High school grad: 38.0 College grad: 12.0	Employed: NR Single: 14.0 Other SES: NR	Black: NR Latinx: 4.0 Asian/AA: NR Native Am/AN: NR White: NR	NR
Pistorello, 2012 ¹⁹¹	20.86 (18-25)	81.0	High school grad: 100 College grad: NR	Employed: NR Single: NR Other SES: Edu: All college students	Black: 3.2 Latinx: 11.1 Asian/AA: 6.3 Native Am/AN: 4.8 White: 69.8	MDD: 81.0% Anxiety disorder: 79.4% Any substance use disorder: 36.5%
Pistorello, 2021 ¹⁹²	20 (18-25)	67.7	High school grad: NR College grad: NR	Employed: NR Single: NR Other SES: NR	Black: 3.2 Latinx: 8.1 Asian/AA: 16.1 Native Am/AN: NR White: 48.4	NR

Author, Year	Mean Age (Range), years	% Women*	Education	Other SES	Race or Ethnicity	BL MH status
Priebe, 2012 ¹⁹³	32.2 (16+)	87.5	High school grad: NR College grad: NR	Employed: 46.3 Single: NR Other SES: NR	Black: 15 Latinx: NR Asian/AA: 21.3 Native Am/AN: NR White: 57.5	NR
Riblet, 2022 ¹⁹⁴	51.5 (18+)	35	High school grad: NR College grad: NR	Employed: NR Single: 35 Other SES: NR	Black: 5 Latinx: 5 Asian/AA: NR Native Am/AN: NR White: 85	Depressive disorder: 70% Anxiety disorder: 45% Substance related and addictive disorders: 10%
Simon, 2022 ¹⁹⁵	NR (18+)	67.3	High school grad: NR College grad: NR	Employed: NR Single: NR Other SES: NR	Black: 4.0 Latinx: 8.4 Asian/AA: 3.4 Native Am/AN: 0.7 White: 74.7	Depression dx in past year (EHR): 65.2% Anxiety d/o dx in past year (EHR): 59.2% DUD in past year (EHR): 7.4% AUD in past year (EHR): 5.9%
Torok, 2022 ¹⁹⁶	21.5 (18-25)	84.6	High school grad: 24.0 College grad: 29.7	Employed: 63.1 Single: NR Other SES: NR	NR	NR
Van Orden, 2021 ¹⁹⁷	72 (>=60)	68	NR	NR	Black: 4.8 Latinx: NR Asian/AA: NR Native Am/AN: 1.6 White: 92	Current antidepressant prescriptions: 43.6%

Author, Year	Mean Age (Range), years	% Women*	Education	Other SES	Race or Ethnicity	BL MH status
van Spijker, 2014 ¹⁹⁸	40.9 (NR)	66.1	NR	Employed: 50.0 Single: NR Other SES: NR	NR	Depressive symptoms: 27.1% Anxiety symptoms: 10.4%
Ward-Ciesielski, 2017 ¹⁹⁹	40.2 (≥18)	37	High school grad: 14 College grad: 20	Employed: NR Single: 65 Other SES: Homeless (lifetime): 54%; Annual income: <\$10K: 43% \$10-24,999: 38% \$25-50K: 16% >\$50K: 3%	Black: 9 Latinx: NR Asian/AA: 1 Native Am/AN: 2 White: 84	Psychiatric medications: 16%

^{*}Gender was not reported in studies of perinatal patients so participants are counted as women, recognizing that there may be some individuals who do not identify as women; non-binary/gender non-conforming categories were not reported in any studies.

Abbreviations: AA = Asian American; AN = Alaska Native; AUDIT = Alcohol Use Disorders Identification Test; BL MH = baseline mental health; HADS = Hospital Anxiety and Depression Scale; MDD = major depressive disorder; Native Am= Native American; NR = not reported; PTSD = post-traumatic stress disorder; SES = socioeconomic status.

Author, Year	IG	Intervention detail	Adherence	Acceptability
Borschmann,	IG1	Participant met with their care coordinator	89.1% attended joint crisis plan meeting	16 (47.1%)
2013 ¹⁷⁷		to have a facilitated, informed discussion		reported that
		about the most appropriate information to		using their joint
		include in their joint crisis plan (JCP). A		crisis plan had
		list of topics to be considered in the		contributed to
		participant's JCP included "Positive things		having a greater
		I can do in a crisis," "Specific refusals		feeling of
		regarding treatment during a crisis,"		control over
		"Practical help in a crisis," and "Useful		their problems;
		telephone numbers." Other key workers,		47.1% reported
		advocates, friends, or family members		that joint crisis
		were also invited to the meeting at the		plan had
		discretion of the participant. Meeting		contributed to
		lasted approximately 60 min and the final		an improved
		information included in the JCP was of the		relationship with
		participant's choosing and was entered in		their mental
		the participant's own wording. Within 24		health team;
		hours of the meeting, a typed version of		and 29 (85.2%)
		the JCP was distributed to all individuals		stated that they
		specified by the participant. If the		would
		participant gave permission, a copy of the		recommend
		JCP was also attached to their electronic		using a joint
		medical records in order to maximize		crisis plan to
		dissemination of the plan within the local		other service
		mental health trust.		users
Bruce, 2004 ¹⁷⁸	IG1	Application of clinical algorithm for	30.9% dropped out of the intervention over	NR
		treating geriatric depression in a primary	12 months	
		care setting (recommends first-line		
		treatment of an SSRI); 2) Treatment		
		management by depression care		
		managers that collaborated with		
		physicians to help them recognize		
		depression, offer guideline-based		
		treatment recommendations, monitor		
		clinical status, and provide appropriate		
		followup. The depression care manager		

Author, Year	IG	Intervention detail	Adherence	Acceptability
		interacted with patients in person or by telephone at scheduled intervals, or when clinically necessary, to monitor depressive symptoms, medication adverse effects, and treatment adherence.		
Bush, 2017 ¹⁷⁹	IG1	Participants assigned to the VHB condition downloaded and used the Virtual Hope Box (VHB) app. The VHB contains six primary sections constructed to collectively provide support, comfort, distraction, or relaxation by using audio, video, pictures, games, mindfulness exercises, messages, inspirational quotes, coping statements, and other media content. A provider works with a patient to populate the sections to support the patient's individual needs. The patient then can use the VHB away from the clinic and modify the VHB content in response to changing needs. Length of intervention: 12 weeks.	NR	84% of intervention participants reported the study materials to be somewhat or very helpful, compared to 44% of control group participants.
Carter, 2010 ¹⁸⁰	IG1	Participants participated in dialectical behavior therapy (DBT), a team-based approach, including individual therapy, group-based skills training, and telephone access to an individual therapist. The relevant skills training group were supervised by a group therapist and met weekly with the modules running in the following order: Interpersonal Effectiveness, Emotion Regulation and Distress Tolerance. Each module ran for 8 weeks. Groups had a minimum of four members before commencement and a maximum of eight members. Entry to the skills group occurred only at the	NR	NR

Author, Year	IG	Intervention detail	Adherence	Acceptability
		commencement of the next skills module.		
Davidson,	IG1	CBT focuses on the patient's core beliefs	Offered on average 27 (standard deviation	NR
2006 ¹⁸¹		and overdeveloped behavioral patterns	[SD], 13) sessions of CBT to the patients	
		that impair adaptive functioning.	in the trial (median, 31; range, 1 to 49). An	
		Interventionists aimed to deliver up to	average of 16 (SD, 12) sessions was	
		thirty sessions of CBT over 1 year, each	attended (median, 15; range, 0 to 35). An	
		session lasting an hour. Providing that a	average of 8 (SD, 8) sessions was refused	
		patient was not immediately suicidal at	(median 5).	
		entry into the trial, therapists first		
		developed an agreed formulation of the		
		patient's problems, then, priority was		
		given to the goals agreed between		
		therapist and patient to improve adaptive		
		functioning. In CBT, patients develop		
		new, more adaptive beliefs about self and		
		others and work on developing		
		underdeveloped behavioral strategies to		
		promote improved levels of social and		
		emotional functioning. All trial participants		
		randomized to CBT also received the		
		treatment they would have received if the		
— 00.40102	10.4	trial had not been in place.		ND
Franklin, 2016 ¹⁸²	IG1	Brief (1-2 min), game-like app called	78.5% of participants accessing the TEC	NR
		Therapeutic Evaluative Conditioning	app at least once during the first month;	
		(TEC), designed to increase aversion to	36.0% accessed the app during the 2nd	
		SITBs and decrease aversion to the self.	month. (Results not retained beyond 4	
		Designed to be a brief, game-like	weeks because of high attrition)	
		treatment that could be accessed by any		
		device with an internet connection. It was		
		aimed for TEC to be accessed multiple		
		times a day at the convenience of the user. Several TEC characteristics		
		promoted this aim: It takes 1 to 2 min to		
		complete a single instance of TEC; TEC		
		becomes more challenging as the trials		
		progress; points are awarded for faster		
		progress, points are awarded for faster		

Author, Year	IG	Intervention detail	Adherence	Acceptability
Author, Year	IG	Intervention detail and more accurate performance; each instance of TEC is unique, increasing replay value; and although TEC was primarily intended as a mobile app, it includes a responsive design that allows it to automatically format itself for phones, tablets, laptops, and desktops. Included a version of TEC that targeted self-related words (e.g., me, myself, I, mine) and Self-injurious thoughts and behaviors (SIBT)-related stimuli that primarily depicted suicide/death stimuli, including: SITB stimuli related to pill overdose (n =4), hanging (n =2), jumping from heights (n =2), pointing a gun at one's own head (n =2), self-cutting (n 2), skulls/bones (n 2), and the words "death" and "suicide." All stimuli were either created by the group (words and self-cutting pictures), taken	Adherence	Acceptability
Goodman, 2016 ¹⁸³	IG1	from the IAPS, or Creative Commons Zero images from the Internet. Participants randomized to DBT received standard DBT treatment for 6 months, including weekly skills training group (90 min), weekly individual treatment (50-60 min), and telephone coaching as needed.	The mean (SD) duration in treatment was 17.9 (11.5) weeks	NR
Jobes, 2017 ¹⁸⁴	IG1	Soldiers were offered clinical care guided by the Collaborative Assessment and Management of Suicidality (CAMS) approach. CAMS is a suicide-specific therapeutic framework that employs the use of a multipurpose assessment, treatment-planning, tracking, and outcome tool called the Suicide Status Form (SSF). Central to CAMS is an empathic and collaborative assessment	93% of participants completed planned minimum 4 sessions. 44% received additional post-treatment sessions.	NR

Author, Year	IG	Intervention detail	Adherence	Acceptability
		and treatment-planning approach to		
		suicide risk throughout care. Starting at		
		the index session, CAMS uses the CAMS		
		Stabilization Plan to reduce access to		
		lethal means and increase coping		
		strategies; CAMS also targets and treats		
		patient-defined suicidal "drivers" using		
		appropriate clinical interventions (e.g.,		
		exposure treatment for a posttraumatic		
		stress disorder [PTSD]-related driver or		
		couples therapy for a marriage-related		
		driver). CAMS is concluded after three		
		consecutive sessions when suicidal		
		thoughts, feelings, and behaviors are		
		successfully managed per CAMS		
		resolution criteria.		
Katz, 2022 ¹⁸⁵	IG1	Receive extended-release lithium	Only 1074 of 2154 lithium concentrations	NR
		carbonate, in addition to usual VA	(49.9%) were 0.5 mEq/L or greater. Only	
		management beginning at a dose of 600	88 of 519 participants (17.0%) took 80% or	
		mg/d (300 mg/d if there were	more of their study medication (46 in the	
		contraindications to this dose) and titrated	lithium group) and were considered	
		upward or placebo (98% microcrystalline	substantially adherent.	
		cellulose). Lithium serum concentrations	Mean (SD) treatment exposure was 6.7	
		were determined by a central laboratory	(4.5) months for participants with major	
		after each dose adjustment until steady	depression and 5.6 (4.6) for participants	
		state with a lithium concentration between	with bipolar disorder.	
		0.6 and 0.8 mEq/L (to convert to	Overall, mean (SD) lithium levels,	
		millimoles per liter, multiply by 1). If	including titration, were mean 0.42 (0.29)	
		participants could not tolerate the dose	mEq/L, with means (SDs) at 3 months of	
		needed to achieve the target	0.54 (0.25) mEq/L for patients with bipolar	
		concentration, they were given the	disorder and 0.46 (0.30) mEq/L for	
		maximum tolerated dose, at least 300	patients with major depressive disorder (n	
		mg/d. Real or simulated lithium	= 255; P = .11).	
		concentrations, creatinine concentration,	Participants in both study assignment	
		estimated glomerular filtration rate, and	groups had a mean (SD) of 1.15 (0.23)	
		review of symptoms were used to guide	mental health service visits per month,	

Author, Year	IG	Intervention detail	Adherence	Acceptability
		dosing by study physicians at each site.	without differences in treatment group, and	
		Medications were dispensed in blister	10 to 12 study visits during the year.	
		cards that contained 1- or 2-week		
		supplies. After steady state was achieved,		
		lithium concentrations were determined		
		monthly for 6 months and then quarterly.		
		Lithium concentrations were measured		
		more frequently if there were interacting		
		medications or side effect concerns.		
		Usual VA MH care: Study medications		
		were added to usual VA mental health		
		care, including medications and		
		psychosocial treatment for mental health		
		conditions and a range of rehabilitation-		
		and recovery-oriented services.		
Kovac, 2002 ¹⁸⁶	IG1	Cognitive change group: Four 20-min	NR	Those in IG1
		writing sessions over 2 weeks. Writing		rated the value
		instructions were to describe a difficult		of the
		time(s) in their life (e.g., when a person		experiment
		felt most suicidal, depressed, or upset)		significantly
		and focus on interpreting thoughts and		higher than did
		feelings about difficult time; continuous		the controls
		reinterpretation of the event, thoughts and		(p=0.025)
		feelings (i.e., keep writing about their		
		thoughts and feelings for full time period		
		even if they feel they have completed all		
		they want to say).		
Linehan, 2006 ¹⁸⁷	IG1	Dialectical behavior therapy: CBT	Median sessions delivered: 42.5	NR
		program to treat suicidal clients meeting	(individual), 38.8 (group)	
		criteria for BPD; targets suicidal behavior,		
		behaviors that interfere with treatment		
		delivery and other dangerous, severe, or		
		destabilizing behaviors. Address five		
		functions: 1) increasing behavioral		
		capabilities; 2) improving motivation for		
		skillful behavior; 3) assuring		

Author, Year	IG	Intervention detail	Adherence	Acceptability
		generalization of gains to natural environment; 4) enhancing therapists' capabilities and motivation to treat patients effectively. Composed of weekly individual psychotherapy (1 hour); weekly group skills training (2.5 hours); telephone consultation as needed; and weekly		
McMain, 2017 ¹⁸⁸	IG1	therapist consultation team meetings. The DBT group skills training consisted of the manualized approach developed by Linehan, adapted to a 20-week curriculum in which groups meet for 2 hours weekly. The training uses a psycho-educational focus to enhance capabilities. The following five modules were covered: mindfulness, emotion regulation, distress tolerance, interpersonal effectiveness and dialectics. Prior to the first group meeting, participants attended a 90-min individual orientation session. Skills group leaders were not available to provide crisis coaching outside of skills group sessions. Participants were encouraged to have a therapist or another individual (e.g., family practitioner, spiritual counsellor, family member) who could provide crisis support. Additionally, participants were offered a list of resources for crisis support (e.g., crisis call lines, distress	71% completed the treatment. Treatment completers attended a mean of 17.9 sessions (SD, 1.6), while those who dropped out attended a mean of 5.6 (SD, 5.9).	NR
Mühlmann, 2021 ¹⁸⁹	IG1	centres). Self-help program "Living under control" (translated into Dutch): Accesses via website, primarily based on CBT. Consisted of 6 modules, an "acute help" page where psychiatric hospitals and suicide prevention clinics were listed, a	47/196 (24%) participants in the IG received a phone call due to inactivity	NR

Author, Year	IG	Intervention detail	Adherence	Acceptability
		"my profile" page, and a messaging		
		system. Each module contained a		
		theoretical introduction, several exercises,		
		and a FAQ section. Every week, a new		
		module was released to the participant.		
		Approximately 10 days into the program,		
		the participants received a message from		
		the research team, encouraging them to		
		write if they have any questions related to		
		the exercises. Responding to the		
		message was optional. The modules		
		remained available to participants also		
		after the 6-week study period.		
Pigeon, 2019 ¹⁹⁰	IG1	Brief cognitive behavioral therapy for	Mean (SD) sessions attended = 1.5 (1.6);	NR
		insomnia (bCBTi): All participants in the	70% received some mental health	
		bCBTi condition were encouraged to	treatment outside of the study, with no	
		begin or continue TAU except for	difference across groups	
		insomnia interventions. In addition,		
		participants received four individual		
		sessions of bCBTi. Behavioral health		
		providers with at least a master's degree		
		in mental health counseling, social work,		
		or psychology were trained to deliver		
		bCBTi. Sessions typically occurred		
		weekly for the first 3 weeks, with 2 weeks		
		between the third and fourth sessions.		
		bCBTi consisted of standard, structured,		
		multicomponent CBT-I intervention		
		containing sleep education, sleep		
		hygiene, sleep restriction, stimulus		
		control, and cognitive therapy.		
		Participants completed a daily sleep diary		
		for the week prior to treatment initiation		
		and throughout the intervention period.		
		Sleep efficiency (total sleep time divided		
		by total sleep opportunity) is calculated by		

Author, Year	IG	Intervention detail	Adherence	Acceptability
		the therapist each week and is used to		
		guide the sleep restriction portion of		
		bCBTi. Values are summed and averaged		
		over a 1-week period to guide bCBTi		
		treatment.		
Pistorello, 2012 ¹⁹¹	IG1	The DBT treatment provided as part of this study followed closely the standard outpatient DBT package (Linehan, 1993a, b): 1) weekly 50-minute individual psychotherapy (while student was in town); 2) weekly 90-minute group skills training; 3) skills coaching as needed (via telephone, email, or texting) between sessions to help patients generalize skills as solutions to their difficulties (Linehan,	35% dropped out before completing 7 months of therapy, 19% completed between 7 and 11 months, and 45% remained in treatment for the entire 12 months.	NR
		1993a); 4) weekly 90-minute group supervision/ consultation for therapists; and 5) as-needed family interventions (Fruzzetti, Santisteban, & Hoffman, 2007).		
Pistorello, 2021 ¹⁹²	IG1	Treatment lasted from 4-8 weeks, depending on clients' response to care. This treatment length was chosen because it is consistent with college counseling centers' (CCCs') average number of 5.61 sessions as well as CAMS data demonstrating that "acute resolvers" improve after about six sessions or fewer. The variability allowed for tailoring to client needs. The original Collaborative Assessment and Management of Suicidality (CAMS) treatment manual was primarily used, but more recent updates were also included. Each CAMS session started with the collaborative completion of an SSF by client/therapist, which varies in content	Most participants (66%) completed all eight sessions (M = 6.76, SD = 2.32). Overall average therapist adherence rating for the CAMS condition exceeded the required score of 3 (M = 4.32; SD = 1.54).	NR

Author, Year	IG	Intervention detail	Adherence	Acceptability
		depending on the stage of treatment (first		
		session vs. interim/tracking sessions vs.		
		final outcome/disposition session). In turn,		
		all CAMS sessions across care ended		
		with a reconsideration of the CAMS		
		Stabilization Plan and the driver-focused		
		treatment plan. The first four sessions		
		conducted by each study counselor (and		
		additional randomly selected sessions)		
		were rated for adherence using the CAMS		
		Rating Scale by reviewing digitally		
		recorded sessions. Study therapists were		
		seven current on-site staff members (four		
		licensed psychologists, two postdoctoral		
		fellows, and one social work intern)		
		interested in learning new treatment		
		approaches for suicidal clients. Study		
		therapists varied in theoretical orientation,		
		professional discipline, and stage of		
		training; none were familiar with CAMS		
		prior to this study. CAMS training for		
		therapists entailed reading the CAMS		
		manual, attending a two-day role-play		
		training, and weekly phone consultations		
		with the developer of CAMS.		
Priebe, 2012 ¹⁹³	IG1	Patients randomized to DBT received 12	Of the 18 patients allocated to DBT who	NR
		months of DBT delivered according to	started treatment but did not complete,	
		Linehan's treatment and skills training	seven ceased treatment in the first 3	
		manuals. DBT is based on the principles	months, three between 4 and 6 months,	
		of cognitive behavioral therapy with the	six between 7 and 9 months, and two in	
		inclusion of mindfulness, validation, and	the last 3 months of treatment. Their mean	
		supportive therapy techniques, and holds	length of stay in treatment was 5.7 months	
		as its core the key dialectic of the	(SD, 3.2).	
		acceptance of the individuals as they are		
		with the acknowledgement of the need for		
		change. It consists of weekly hour-long		

Author, Year	IG	Intervention detail	Adherence	Acceptability
		individual therapy sessions, a weekly 2-		
		hour skills training group, and out-of-		
		hours skills coaching over the telephone		
		as needed.		
Riblet, 2022 ¹⁹⁴	IG1	VA BIC is a manualized intervention that	NR	NR
		includes conversation guides to facilitate		
		the session. Program is 3 months,		
		adapted to help bring the program to		
		scale in a clinical setting. The patient was		
		contacted by the interventionist by phone		
		to briefly introduce them to VA BIC, and to		
		schedule the brief education visit. A		
		packet of printed educational materials		
		was mailed out to the patient in		
		anticipation of the visit. The patients then		
		received a 1-hour, one-on-one		
		educational intervention on suicide		
		prevention either over phone or video. As		
		part of this session, the interventionist		
		also introduced patients to safety		
		planning. Patients then received six		
		additional contacts with the interventionist		
		over the course of 3 months. These visits		
		occurred over phone or video. During		
		these sessions, the interventionist		
		checked on the patient's wellbeing,		
		encouraged self-monitoring of symptoms,		
		affirmed progress, reviewed the safety		
		plan, assessed adherence with treatment,		
		and continued to build the patient's sense		
		of self-efficacy and motivation for		
		treatment engagement. VA BIC aims to		
		educate patients about suicide		
		prevention, bolster self-efficacy, and		
		treatment engagement. A primary focus of		
		the intervention is to encourage and		

Author, Year	IG	Intervention detail	Adherence	Acceptability
		facilitate treatment engagement and		
		social connection. It incorporates aspects		
		of motivational interviewing. It can be		
		delivered by a trained mental health		
		provider such as a psychologist, social		
		worker, or mental health nurse. The role		
		of the interventionist can be best defined		
		as that of a coach whose goal is to help		
		patients stay connected to their treatment.		
		The sessions do not include mental health		
		interventions such medication		
		management or psychotherapy, rather it		
		uses a standardized approach to		
		encourage connection between the		
		patient and the primary treatment team.		
		Prior to the start of the study, the		
		interventionist, a clinical psychologist by		
		training, was formally trained in the		
		delivery of VA BIC through didactics and		
		video demonstrations.		
Simon, 2022 ¹⁹⁵	IG1	A structured care management program	Approximately 31% of those offered care	NR
		(delivered by online messaging and/or	management initially accepted the	
		telephone) included motivational	invitation, and approximately 17%	
		interventions to promote engagement in	remained engaged for over 9 months.	
		recommended treatment pathways and		
		coordination of care with responsible		
		providers. Intervals between outreach		
		contacts varied according to C-SSRS risk		
		level at last contact, ranging from 1 week		
		or less for participants reporting suicidal		
		intent with a specific plan to 2 months or		
		more for participants reporting no recent		
		suicidal ideation. Care managers'		
		followup messages included both		
		motivational enhancement and care		
		navigation to promote recommended		

Author, Year	IG	Intervention detail	Adherence	Acceptability
		outpatient care. Care managers regularly		
		communicated risk assessment results		
		and followup recommendations to treating		
		outpatient clinicians who were responsible		
		for all decisions regarding specific		
		treatments using provider-to-provider		
		messaging within the Epic EMR.		
		Messages were clearly labeled as		
		informational only ("FYI") or requests for		
		specific action. Direct telephone		
		communication was used for		
		communication of urgent needs. Care		
		managers also communicated directly		
		with primary care and mental health		
		nursing staff and reception/appointing		
		staff (using EMR-based messaging or		
		telephone) to facilitate recommended		
		followup care. The purpose of the		
		intervention is to prompt appropriate		
		followup treatment by responsible		
		outpatient providers. Care managers		
		served as treatment facilitators rather		
		than direct treatment providers. Study		
		care managers were master's degree-		
		level mental health clinicians who		
		received 14 hours of intervention-specific		
		training followed by twice-monthly		
		supervision teleconferences with		
		investigators. IG1 was supplemental to		
		usual care, and participants assigned to		
		either intervention group were free to		
		receive any non-study mental health or		
		general medical services normally		
		available.		

Author, Year	IG	Intervention detail	Adherence	Acceptability
Simon, 2022 ¹⁹⁵	IG2	The skills training program, drawing from	Of those offered skills training, 39%	NR
		skills training in traditional DBT, included	accepted the invitation, but only 2%	
		an interactive online program supported	remained engaged for over 9 months.	
		by a skills coach. The online program		
		included video instruction introducing and		
		demonstrating 4 specific DBT skills:		
		mindfulness, mindfulness of current		
		emotion, opposite action, and paced		
		breathing. Skills coaches did not provide		
		psychotherapy but sent EHR portal		
		messages to reinforce each visit to the		
		online program and encourage practice of		
		specific skills as well as outreach		
		messages to participants without recent		
		visits. Frequency of outreach depended		
		on each participant's level of involvement		
		but was at least monthly during the initial		
		6 months. All skills coaches had		
		completed mental health bachelor's		
		degree coursework and received 14 hours		
		of initial intervention-specific training		
		followed by twice-monthly supervision		
		teleconferences with investigators. Study		
		care managers were master's degree-		
		level mental health clinicians who		
		received 14 hours of intervention-specific		
		training followed by twice-monthly		
		supervision teleconferences with		
		investigators. Motivational Interventions -		
		Coaching protocols will include scripted		
		messages for motivational assessment		
		and motivational enhancement based on		
		those used successfully in our previous		
		outreach and coaching programs. These		
		messages will focus on specific		
		behavioral goals (initial enrollment in		

Author, Year	IG	Intervention detail	Adherence	Acceptability
		online program, completion of specific		
		online modules, practice of emotion		
		regulation skills). Messages will be		
		suitable for delivery either by telephone or		
		online messaging. Integration with usual		
		care: as described above, coaches will		
		communicate with treating mental health		
		and/or general medical providers		
		following each participant's enrollment in		
		the online program. These standardized		
		messages will briefly describe the		
		program content, invite treating clinicians		
		to reinforce use of programs skills, and		
		invite treating clinicians to contact the		
		care manager for additional information.		
		Because the coaching program does not		
		include specific recommendations		
		regarding followup treatment, messages		
		from coaches will not include		
		recommendations for providers. If,		
		however, coaching contacts discover		
		clear need for evaluation or intervention		
		by mental health or general medical		
		providers, coaches will communicate that		
		need to participants and providers and will		
		facilitate necessary followup care.		
		Management of clinical emergencies: the		
		coaching program does not include		
		specific assessment of suicidal ideation or		
		suicidal behavior. Nevertheless, it is		
		possible that coaching contacts may		
		discover need for urgent or emergent		
		intervention. For emergent needs, all		
		health systems have capacity for in-		
		person emergency department		
		assessment, 24-hour consultation with		

Author, Year	IG	Intervention detail	Adherence	Acceptability
		on-call mental health providers, and		
		mobile crisis teams. Coaching algorithms		
		will include specific recommendations for		
		use of these services. IG2 was		
		supplemental to usual care, and		
		participants assigned to either		
		intervention group were free to receive		
		any non-study mental health or general		
		medical services normally available.		
Torok, 2022 ¹⁹⁶	IG1	Brief, 7-module, self-guided DBT	96% of participants downloaded the app;	NR
		smartphone application ("LifeBuoy")	mean number of modules completed =	
		designed to improve emotional regulation	6.84, SD = 4.30; proportion who	
		and increase distress tolerance skills. The	completed 5 or more modules = 71.5%	
		frequency of the modules was flexible;		
		however, participants needed to complete		
		one module to unlock the next.		
		Participants were able to return to		
		modules as often as desired, with each		
		estimated to approximately 5 minutes to		
		complete. One DBT skill was introduced		
		and practiced per module, with brief		
		education content provided at the start of		
		each module to explain the skill, followed		
		by an interactive exercise or feature to		
		practice the skill, such as quizzes, a brief		
		animated breathing tool, and audio files		
		for guided mindfulness and self-soothing.		
		All interactive features were built into the		
		application for ease of access. Following		
		the exercise component of the module,		
		participants were presented with a brief		
		overview of the importance of that skill in		
		the context of managing suicidal thoughts		
		and tips as to the frequency with which		
		the skill should be practiced before exiting		
		the module. The skills taught were self-		

Author, Year	IG	Intervention detail	Adherence	Acceptability
		soothing, pros and cons, distress		
		tolerance, Activities, Contributing,		
		Comparisons, Emotions, Push away,		
		Thoughts, and Sensation (ACCEPTS),		
		and radical acceptance. The ACCEPTS		
		skill was delivered across 2 modules. The		
		final module focused on values and goal		
		setting, providing a behavioral activation		
		strategy to encourage participants to		
		engage in activities that enhance their		
		sense of purpose, pleasure, and provide a		
		sense of mastery of the skills taught in the		
		preceding modules. In this module,		
		participants were asked to identify the top		
		3 values important to them (out of a		
		predefined list of 10) and then set a goal		
		against each one to achieve over the		
		course of the 6 weeks. Weekly reminders		
		were sent to encourage participants to		
		achieve their goals. The application also		
		contained a toolbox function that provided		
		access to additional distress tolerance		
		activities (i.e., Temperature, Intense		
		exercise, Paced breathing, Paired muscle		
		relaxation [TIPP]) and built-in distraction		
		tools (e.g., a popping bubbles game or a		
		fun quiz) as well as a mood tracker. The		
		modules were presented as islands on a		
		map (S1 Fig), and progress was signaled		
		by the islands changing from being whited		
		out to technicolor. To support participant		
		safety during the trial, they built in a linked		
		directory of major Australian crisis		
		helplines (e.g., Lifeline and Suicide Call		
		Back Service) into each application, along		
		with a "help" button that, if pressed, sent		

Author, Year	IG	Intervention detail	Adherence	Acceptability
		an email to the research team that the		
		participant wanted to be contacted by the		
		clinical psychologist within the next 24		
		business hours. At each survey time		
		point, if participants exceeded cutoff		
		scores of 21 or greater on the Suicidal		
		Ideation Attributes Scale (SIDAS), the		
		research team was alerted via email. In		
		tandem, the participant was sent an alert		
		flagging their score and asking if they		
		wanted to be contacted by the team's		
		clinical psychologist. If the participant		
		returned a "yes" response, they were		
		contacted by phone within 72 hours.		
Van Orden,	IG1	"Social Engage" (S-ENG): involved up to	All participants completed at least one	Themes of
2021 ¹⁹⁷		10 in-home individual sessions over	session; over half (66%) completed 10;	feedback: 1)
		approximately 10 weeks.	most completed at least 6 (88%). Review	increased
			of therapist notes indicated that all action	insight into
		The manual was adapted from Engage for	plans addressed social engagement; the	the importance
		late-life depression by the lead author,	majority of participants (96%) successfully	of social
		with input from an Engage developer (co-	completed at least one planned social	connection; 2)
		author PA). Engage, as originally	activity, consistent with increases in social	value of using
		developed, coaches patients to re-engage	engagement. Therapists coached	action plans to
		with pleasant, physical, or social activities	participants to transform goals focused on	be proactive
		they may have stopped doing in the	pleasant/physical activities to "make them	and intentional
		context of depression. Subjects create	social" (e.g., attend an exercise class or	with social
		"action plans" that involve setting a goal,	walk with a friend). The majority (90%)	engagement
		brainstorming ways to achieve the goal,	focused at least one action plan on non-	(e.g., reaching
		and selecting specific actions to take	family connections and 25% focused at	out, joining
		before their next session. Therapists	least one on family relationships.	groups, utilizing
		follow up at subsequent sessions for each		supports such
		action plan, including whether it was		as
		completed (i.e., participants engaged in		transportation
		planned activities). Engage is a stepped,		assistance); 3)
		modular intervention that addresses		utility of "barrier
		barriers to action plan implementation and		strategies" to

Author, Year	IG	Intervention detail	Adherence	Acceptability
		challenges in processing positive outcomes when exposed to rewarding activities. Barriers addressed are negativity bias, affect regulation, and apathy. When barriers are identified, simple behavioral interventions to address barriers are added to action plans. Modifications for this study were minimal and involved adapting psychoeducational materials to address the importance of social connection, adding a values clarification exercise on aspects of connection most important to participants, and instructions to therapists to focus action plans on social engagement.		overcome negative self- talk, low self- esteem, and anxiety. Several (30%) noted the utility of accountability for social engagement and reported plans to start psychotherapy or support groups. Participants appreciated information on local opportunities for social engagement.
van Spijker, 2014 ¹⁹⁸	IG1	The main goal of this intervention is helping participants decrease the frequency and intensity of their suicidal thoughts. Content was developed with the help of an expert team consisting of clinical psychologists and psychiatrists experienced in the treatment of suicidal people. A focus on controlled thinking, rather than thought cessation, should lead to reduced suicidal thinking. It consists of six modules, focusing on 1) the repetitive character of suicidal thoughts, 2) regulating intense emotions, 3) identifying automatic thoughts, 4) thinking patterns,	22.4% never started the program, 21.6% completed 1 or 2 modules, 56% completed 3-6 modules. Reported average of 15 min/day spent on intervention.	NR

Author, Year	IG	Intervention detail	Adherence	Acceptability
		5) thought challenging, and 6) relapse		
		prevention. Each module contains a		
		theory section, a weekly assignment, a		
		few "core exercises" and several "optional		
		exercises." For example, the first module		
		explains that suicidal thoughts can		
		develop out of self-protection, as keeping		
		on living may seem worse than dying.		
		Similarities between worry and suicidal		
		thinking are also outlined. The weekly		
		assignment involves tallying suicide		
		related thoughts to obtain an idea of how		
		often these occur, while the core		
		exercises aim at learning to manage		
		these repetitions better by introducing		
		worry postponement. The optional		
		exercises contain other strategies for		
		managing suicidal thoughts, such as		
		positive worrying, attentive breathing and		
		seeking distraction. Participants follow		
		one module per week and can receive up		
		to six motivating automated e-mails.		
		There is a FAQ function on the website		
		via which questions can be asked.		
		Participants are encouraged to complete		
		one module per week and ideally spend		
		30 minutes per day on the program. A		
		paper version of the intervention was		
		given to five patients attending an		
		outpatient mental health treatment facility		
		in Amsterdam to obtain feedback, after		
		which final improvements were made and		
		the website was developed.		

Author, Year	IG	Intervention detail	Adherence	Acceptability
Ward-Ciesielski,	IG1	Initially, participants were asked to briefly	NR	NR
2017 ¹⁹⁹		describe the factors they believed to be		
		associated with their suicidal ideation and		
		any patterns they had noticed in the		
		occurrence of the ideation. At the end of		
		each session, participants were provided		
		an individualized list of mental health		
		resources (e.g., community mental health		
		centers, private practitioners), based		
		primarily on financial and geographic		
		considerations DBT Brief Suicide		
		Intervention (DBT-BSI): designed to last		
		45–60 min; presented participants with		
		five DBT skills: mindfulness, mindfulness		
		of current emotions, opposite-to-emotion		
		action, distraction, and changing your		
		body chemistry (by applying ice water to		
		the face, intensely exercising, pacing your		
		breathing, and progressively relaxing		
		muscles). Each of these strategies was		
		explained to the participant and, when		
		appropriate, practiced during the		
		appointment.		

Abbreviations: BPD = bipolar disorder; CBT = cognitive behavioral therapy; DBT = dialectical behavioral therapy; IG = intervention group; NR = not reported; SD = standard deviation; SSRI = selective serotonin reuptake inhibitor.

Appendix G Table 5. Results for Suicide Deaths, Suicide Attempts, and All-Cause Mortality Among Studies of Suicide Prevention Treatment (KQ4)

Author, Year (Pop)	Measure	IG	Analyzed	FUP, wks	OR (95% CI)	IG n/N (%)	CG n/N (%)	p-value	Adj
Bruce, 2004 ¹⁷⁸ (O)	All-cause mortality	IG1	All	260	0.94 (0.63 to 1.41)	60/320 (18.8)	55/279 (19.7)	<0.05	Yes
	Suicide death	IG1	All	104	2.62 (0.11 to 64.45)	1/320 (0.3)	0/278 (0.0)	NR	No
Katz, 2022 ¹⁸⁵ (G)	Suicide death	IG1	All	52	3.53 (0.14 to 87.19)	1/225 (0.4)	0/264 (0.0)	NR	NR
Linehan, 2006 ¹⁸⁷ (G)	Suicide death	IG1	All	52	0.94 (0.02 to 48.44)	0/52 (0.0)	0/49 (0.0)	NA	NR
	Suicide death	IG1	All	104	0.94 (0.02 to 48.44)	0/52 (0.0)	0/49 (0.0)	NA	NR
van Spijker, 2014 (G) ¹⁹⁸	Suicide death	IG1	All	6	1.03 (0.02 to 52.56)	0/116 (0.0)	0/120 (0.0)	NA	NR
Borschmann, 2013 ¹⁷⁷ (G)	Self-harm	IG1	All	26	1.86 (0.53 to 6.51)	25/36 (69.4)	20/36 (55.6)	0.33	Yes
Bruce, 2004 ¹⁷⁸ (O)	Suicide attempt	IG1	All	52	0.86 (0.05 to 13.9)	1/221 (0.4)	1/191 (0.5)	NR	No
	Suicide attempt	IG1	All	104	0.64 (0.11 to 3.88)	2/183 (1.1)	3/177 (1.7)	NR	No
Davidson, 2006 ¹⁸¹ (G)	Suicide attempt	IG1	All	52	0.77 (0.29 to 2.01)	18/48 (37.0)	21/53 (46.0)	0.59	Yes
	Suicide attempt	IG1	All	104	0.78 (0.3 to 1.98)	23/49 (43.0)	26/53 (54.0)	0.59	Yes
Goodman, 2016 ¹⁸³ (G)	Suicide attempt	IG1	All	26	0.56 (0.13 to 2.49)	3/46 (6.5)	5/45 (11.1)	0.487	No
Jobes, 2017 ¹⁸⁴ (G)	Suicide attempt	IG1	All	52	2.18 (0.63 to 7.6)	8/73 (11.1)	4/75 (5.3)	NR, NSD	NR
Katz, 2022 ¹⁸⁵ (G)	Suicide attempt	IG1	All	52	1.31 (0.54 to 3.13)	11/225 (4.3)	10/264 (3.8)	NR	No
Katz, 2022 ¹⁸⁵ (G)	Composite suicide behavior[FN]	IG1	All	52	1.32 (0.88 to 1.98)	65/225 (25.5)	62/264 (23.5)	0.61	Yes
Linehan, 2006 ¹⁸⁷ (G)	Suicide attempt	IG1	All	104	0.34 (0.14 to 0.8)	12/52 (23.1)	23/49 (46.7)	0.005	NR
Mühlmann, 2021 (G) ¹⁸⁹	Suicide attempt	IG1	All	6	1.34 (0.61 to 2.94)	15/196 (7.6)	12/206 (5.8)	NR	NR

Appendix G Table 5. Results for Suicide Deaths, Suicide Attempts, and All-Cause Mortality Among Studies of Suicide Prevention Treatment (KQ4)

Author, Year (Pop)	Measure	IG	Analyzed	FUP, wks	OR (95% CI)	IG n/N (%)	CG n/N (%)	p-value	Adj
	Suicide attempt	IG1	All	32	1.06 (0.57 to 1.98)	22/196 (11.2)	22/206 (10.7)	NR	NR
Pistorello, 2012 ¹⁹¹ (G)	Suicide attempt	IG1	All	13	4.59 (0.48 to 43.63)	4/31 (11.5)	1/32 (3.2)	NR	NR
	Suicide attempt	IG1	All	26	1.03 (0.06 to 17.28)	1/31 (4.5)	1/32 (4.0)	NR	NR
	Suicide attempt	IG1	All	39	1.03 (0.02 to 53.61)	0/31 (0.0)	0/32 (0.0)	NR	NR
	Suicide attempt	IG1	All	52	1.03 (0.02 to 53.61)	0/31 (0.0)	0/32 (0.0)	NR	NR
	Suicide attempt	IG1	All	78	0.5 (0.04 to 5.81)	1/31 (4.3)	2/32 (7.1)	NR	NR
Riblet, 2022 ¹⁹⁴ (G)	Suicide attempt	IG1	All	13	1 (0.02 to 55.27)	0/10 (0.0)	0/10 (0.0)	NR	NR
Simon, 2022 ¹⁹⁵ (G)	Self-harm	IG1	All	78	1.06 (0.85 to 1.31)	172/6230 (3.3)	162/6187 (3.1)	0.52	NR
	Self-harm	IG2	All	78	1.27 (1.03 to 1.57)	206/6227 (3.9)	162/6187 (3.1)	0.015	NR
	Self-harm, severe	IG1	All	78	(to)	NR/6230 (NR)	NR/6187 (NR)	0.84	NR
	Self-harm, severe	IG2	All	78	(to)	NR/6227 (NR)	NR/6187 (NR)	0.07	NR
van Spijker, 2014 (G) ¹⁹⁸	Suicide attempt	IG1	All	6	0.58 (0.16 to 2.02)	4/116 (3.4)	7/120 (5.8)	0.351	NR
Ward-Ciesielski, 2017 ¹⁹⁹ (G)	Suicide attempt	IG1	All	12	1.02 (0.2 to 5.35)	3/46 (6.5)	3/47 (6.4)	NR, NSD	NR

[FN] Suicide-related events: Nonfatal suicide attempt, interrupted attempt, death by suicide, or hospitalization to prevent suicide.

Abbreviations: Adj = adjusted; CG = control group; CI = confidence interval; FUP = followup; IG = intervention group; NA = not applicable; NR = not reported; NSD = no significant difference; OR = odds ratio.

Author, Year (Pop)	Measure	Scale range	Higher=	Analyzed	IG	FUP, wks	IG n	CG n	IG BL Mean (SD)	CG BL Mean (SD)	IG Chg Mean (SD)	CG Chg Mean (SD)	Diff in Chg (CI)	p-value	Adj
Kovac, 2002 ¹⁸⁶ (G)	ASIQ	0-150	Worse	All	IG1	2	25	24	28.9 (20.5)	28 (16.6)	-4.2 (19.3)	-1.6 (16.1)	-2.5 (-12.5 to 7.4)	NSD	NR
	ASIQ	0-150	Worse	All	IG1	6	25	24	28.9 (20.5)	28 (16.6)	-0.7 (20.8)	-4.4 (15.8)	3.6 (-6.7 to	NSD	NR
Mühlmann, 2021 ¹⁸⁹ (G)	BHS	0-20	Worse	All	IG1	6	196	206	15.1 (3.9)	15.1 (4.2)	-3.6 (5.3)	-1.5 (5.1)	-2 (-3 to -1)	<0.0001	Yes
	BHS	0-20	Worse	All	IG1	32	196	206	15.1 (3.9)	15.1 (4.2)	-5.5 (5.7)	-3.8 (5.5)	-1.3 (-3.7 to -0.1)	0.0277	Yes
Pistorello, 2021 ¹⁹² (G)	BHS	0-20	Worse	All	IG1	13	29	22	12.8 (4.8)	13 (5)	-6 (5.2)	-5.4 (5.2)	-0.6 (-3.5 to 2.3)	0.79	
Riblet, 2022 ¹⁹⁴ (G)	BHS	0-20	Worse	All	IG1	4	10	10	6.6 (9.8)	6.5 (5.6)	-3.5 (12.3)	-2.8 (7.1)	-0.7 (-9.5 to 8.1)	NSD	NR
	BHS	0-20	Worse	All	IG1	13	10	10	6.6 (9.8)	6.5 (5.6)	-4.3 (12.4)	-1.8 (7.1)	-2.5 (-11.3 to 6.3)	NSD	NR
van Spijker, 2014 ¹⁹⁸ (G)	BHS	0-20	Worse	All	IG1	6	116	120	14.7 (3.5)	14.1 (3.9)	-1.9 (4.9)	-0.7 (3.6)	-1.2 (-2.3 to -0.1)	0.029	NR
Bush, 2017 ¹⁷⁹ (G)	BSS	0-10	Worse	All	IG1	3	58	60	3.3 (2.6)	3.6 (2.8)	0.1 (2.6)	-0.2 (2.8)	0.4 (-0.6 to 1.3)	NSD	Yes
Bush, 2017 ¹⁷⁹ (G)	BSS	0-10	Worse	All	IG1	6	58	60	3.3 (2.6)	3.6 (2.8)	-0.4 (2.6)	-0.6 (2.8)	0.2 (-0.8 to 1.2)	NSD	Yes
Bush, 2017 ¹⁷⁹ (G)	BSS	0-10	Worse	All	IG1	12	58	60	3.3 (2.6)	3.6 (2.8)	-0.1 (2.7)	-0.4 (2.8)	0.2 (-0.7 to 1.2)	NSD	Yes
Goodman, 2016 ¹⁸³ (G)	BSS	0-38	Worse	All	IG1	13	46	45	12 (9.6)	12.6 (9.2)	-2.2 (NR)	-0.6 (NR)	NR	NR	Yes

Author, Year (Pop)	Measure	Scale range	Higher=	Analyzed	IG	FUP, wks	IG n	CG n	IG BL Mean (SD)	CG BL Mean (SD)	IG Chg Mean (SD)	CG Chg Mean (SD)	Diff in Chg (CI)	p-value	Adj
	BSS	0-38	Worse	All	IG1	26	46	45	12 (9.6)	12.6 (9.2)	-1.8 (NR)	-3.2 (NR)	NR	NR	Yes
Mühlmann, 2021 (G) ¹⁸⁹	BSS	0-38	Worse	All	IG1	6	196	206	19.1 (6.6)	18.7	-8.5 (8.6)	-5.8 (8.2)	-2.9 (-4.5 to -1.3)	0.0005	Yes
	BSS	0-38	Worse	All	IG1	32	196	206	19.1 (6.6)	18.7 (6)	-9.6 (8.3)	-8 (8.3)		0.0295	Yes
Riblet, 2022 ¹⁹⁴ (G)	BSS	0-38	Worse	All	IG1	4	10	10	4.6 (11.7)	3.3 (6.7)	-3.4 (15.7)	-1.3 (9.1)	-2.1 (-13.3 to 9.1)	NSD	NR
	BSS	0-38	Worse	All	IG1	13	10	10	4.6 (11.7)	3.3 (6.7)	-3.9 (15.7)	0.2 (9.1)	-4.1 (-15.4 to 7.2)	NSD	NR
van Spijker, 2014 (G) ¹⁹⁸	BSS	0-38	Worse	All	IG1	6	116	120	15.2 (6.8)	14.5 (7.3)	-4.5 (8.7)	-2.3 (6.6)	-2.2 (-4.1 to -0.2)	0.036	NR
Pigeon, 2019 ¹⁹⁰ (G)	C-SSRS	0-25	Worse	All	IG1	6	24	26	13 (3.6)	12 (2.6)	-6.9 (5.9)	-4.2 (5.5)	-2.7 (-5.9 to 0.4)	NR	Yes
Franklin, 2016 ¹⁸² (G)	Days w/ suicidal ideation	NA	Worse	All	IG1	4	51	58	11.7 (13.9)	9.1 (12.9)	-6.1 (12.2)	-4.3 (11.3)	-1.8 (-6.2 to 2.6)	NR, NSD	No
Van Orden, 2021 (O) ¹⁹⁷	GSIS	NR	Worse	All	IG1	3	30	27	7.8 (3.3)	7.8 (3.1)	NR	NR	-0.6 (-1.6 to 0.4)	0.257	Yes
	GSIS	NR	Worse	All	IG1	6	30	27	7.8 (3.3)	7.8 (3.1)	NR	NR	-0.3 (-1.3 to 0.7)	0.609	Yes
	GSIS	NR	Worse	All	IG1	10	30	27	7.8 (3.3)	7.8 (3.1)	NR	NR	-0.3 (-1.4 to 0.7)	0.511	Yes
Linehan, 2006 ¹⁸⁷ (G)	SBQ	3-18	Worse	All	IG1	52	52	49	51.7 (20.3)	59.9 (21.6)	-21.9 (22.7)	-27.1 (24.3)	5.2 (-4 to 14.4)	0.31	NR

Author, Year (Pop)	Measure	Scale range	Higher=	Analyzed	IG	FUP, wks	IG n	CG n	IG BL Mean (SD)	CG BL Mean (SD)	IG Chg Mean (SD)	CG Chg Mean (SD)	Diff in Chg (CI)	p-value	Adj
	SBQ	3-18	Worse	All	IG1	104	52	49	51.7 (20.3)	59.9 (21.6)	-27.6 (20.1)	-28 (24.6)	0.4 (-8.4 to 9.1)	0.31	NR
Pistorello, 2012 ¹⁹¹ (G)	SBQ	0-88	Worse	All	IG1	13	31	32	31.4 (14.6)	32.9 (18.3)	-6.1 (17.4)	-5.3 (18.6)	-0.7 (-9.6 to 8.2)	NR, NSD	No
	SBQ	0-88	Worse	All	IG1	26	31	32	31.4 (14.6)	32.9 (18.3)	-8.1 (16.9)	-9 (18)	1 (-7.7 to 9.6)	NR, NSD	No
	SBQ	0-88	Worse	All	IG1	39	31	32	31.4 (14.6)	32.9 (18.3)	-14.2 (14.7)	-5.5 (20.7)	-8.7 (-17.6 to 0.2)	NR, NSD	No
	SBQ	0-88	Worse	All	IG1	52	31	32	31.4 (14.6)	32.9 (18.3)	-17.8 (13.6)	-8 (19.3)	-9.8 (-18.1 to -1.5)	<0.05	No
	SBQ	0-88	Worse	All	IG1	78	31	32	31.4 (14.6)	32.9 (18.3)	-20.8 (13)	-9 (20.9)	-11.8 (-20.4 to -3.1)	<0.05	No
Torok, 2022 ¹⁹⁶ (G)	SIDAS	0-50	Worse	All	IG1	6	228	227	22.9 (7.9)	22.4 (8.5)	-7.9 (9.4)	-3.1 (8.8)	-4.9 (-7.6 to -2.2)	<0.001	No
Pistorello, 2021 ¹⁹² (G)	SSI	0-38	Worse	All	IG1	13	29	22	13.8 (5.1)	13.7 (7.1)	-8.1 (5.9)	-6.4 (6.8)	-1.8 (-5.2 to 1.7)	0.83	NR
Ward- Ciesielski, 2017 ¹⁹⁹ (G)	SSI	0-38	Worse	All	IG1	1	34	37	19.8 (5.2)	18.6 (5.4)	-7 (6.5)	-6.6 (7.6)	-0.4 (-3.8 to 2.9)	NR, NSD	NR
, ,	SSI	0-38	Worse	All	IG1	4	35	35	19.8 (5.2)	18.6 (5.4)	-8.4 (6.9)	-7.7 (7.6)	-0.7 (-4.1 to 2.7)	NR, NSD	NR
	SSI	0-38	Worse	All	IG1	12	39	30	19.8 (5.2)	18.6 (5.4)	-9.2 (7.7)	-10.2 (7.7)	1 (-2.7 to 4.7)	NR, NSD	NR
Priebe, 2012 ¹⁹³ (G)	Days w/ self- harm	0-30	Worse	All	IG1	8	38	36	14.7 (20.3)	13 (16.3)	-2.4 (NR)	-3.7 (NR)	NR	<0.001	No

Author, Year (Pop)	Measure	Scale range	Higher=	Analyzed	IG	FUP, wks	IG n	CG n	IG BL Mean (SD)	CG BL Mean (SD)	IG Chg Mean (SD)	CG Chg Mean (SD)	Diff in Chg (CI)	p-value	Adj
	Days w/ self- harm	0-30	Worse	All	IG1	17	38	36	14.7 (20.3)	13 (16.3)	-9.6 (NR)	-0.1 (NR)	NR	<0.001	No
	Days w/ self- harm	0-30	Worse	All	IG1	26	38	36	14.7 (20.3)	13 (16.3)	-10.6 (NR)	-6.1 (NR)	NR	<0.001	No
	Days w/ self- harm	0-30	Worse	All	IG1	35	38	36	14.7 (20.3)	13 (16.3)	-10.5 (NR)	-2.4 (NR)	NR	<0.001	No
	Days w/ self- harm	0-30	Worse	All	IG1	43	38	36	14.7 (20.3)	13 (16.3)	-7 (NR)	-1.3 (NR)	NR	<0.001	No
	Days w/ self- harm	0-30	Worse	All	IG1	52	38	36	14.7 (20.3)	13 (16.3)	-9.9 (NR)	0.5 (NR)	NR	<0.001	No
Carter, 2010 ¹⁸⁰ (G)	Self- harm episodes	NA	NA	All	IG1	13	18	23	22 (28.6)	18.1 (40.7)	-16.3 (24.9)	-11.9 (36.3)	-4.3 (-24 to 15.3)	NR	NR
Carter, 2010 ¹⁸⁰ (G)	Self- harm episodes	NA	NA	All	IG1	26	18	23	22 (28.6)	18.1 (40.7)	-16.7 (25.6)	-8.9 (36.9)	-7.9 (-27.9 to 12.1)	NR	NR
Davidson, 2006 ¹⁸¹ (G)	Self- harm episodes	NA	Worse	All	IG1	52	52	47	NR	NR	FU=35 (91)	FU=27 (64)	9 (-18 to 36)	0.51	Yes
	Self- harm episodes	NA	Worse	All	IG1	104	53	48	NR	NR	FU=50 (136)	FU=38 (89)	16 (-24 to 56)	0.44	Yes
McMain, 2017 ¹⁸⁸ (G)	Suicide attempts and self- injury episodes	NA	NA	All	IG1	10	42	42	9.1 (8.3)	8.3 (7.6)	-4 (7.2)	-2.6 (6.7)	-1.4 (-4.4 to 1.5)	NR	NR
	Suicide attempts	NA	NA	All	IG1	20	42	42	9.1 (8.3)	8.3 (7.6)	-6.2 (7.4)	-4.4 (6.6)	-1.9 (-4.9 to	0.30	NR

Author, Year (Pop)	Measure	Scale range	Higher=	Analyzed	IG	FUP, wks	IG n	CG n	IG BL Mean (SD)	CG BL Mean (SD)	IG Chg Mean (SD)	CG Chg Mean (SD)	Diff in Chg (CI)	p-value	Adj
	and self- injury episodes												1.2)		
	Suicide attempts and self- injury episodes	NA	NA	All	IG1	32	42	42	9.1 (8.3)	8.3 (7.6)	-7.7 (7.7)	-5.8 (6.7)	-1.9 (-5 to 1.2)	0.04	NR

Abbreviations: Adj = adjusted; ASIQ = Adult Suicidal Ideation Questionnaire; BL = baseline; BHS = Beck Hopelessness Scale; BSS = Beck Scale for Suicide Ideation; CG = control group; Chg = change; CI = confidence interval; C-SSRS = Columbia-Suicide Severity Rating Scale; Diff = difference; FUP = followup; GSIS = Geriatric Suicide Ideation Scale; IG = intervention group; NA = not applicable; NSD = no significant difference; NR = not reported; SBQ = Suicide Behaviors Questionnaire; SD = standard deviation; SIDAS = Suicidal Ideation Attributes Scale; SSI = suicidal ideation.

Appendix G Table 7. Results for Depression Measures Among Studies of Suicide Prevention Treatment (KQ4)

Author, Year (Pop)	Measure	Scale range	Higher=	Analyzed	IG	FUP, wks	IG n	CG n	IG BL Mean (SD)	CG BL Mean (SD)	IG Chg Mean (SD)	CG Chg Mean (SD)	Diff in Chg (CI)	p- value	Adj
Goodman, 2016 ¹⁸³ (G)	BDI	0-63	Worse	All	IG1	13	46	45	26.1 (10.9)	31.4 (10.7)	-1.7 (NR)	-4 (NR)	NR	NR	Yes
	BDI	0-63	Worse	All	IG1	26	46	45	26.1 (10.9)	31.4 (10.7)	-4.6 (NR)	-10 (NR)	NR	NR	Yes
Davidson, 2006 ¹⁸¹ (G)	BDI-II	0-63	Worse	All	IG1	52	52	47	NR	NR	FU=29.6 (14.8)	FU=31.3 (16.6)	-1.9 (-7.8 to 4.1)	0.54	Yes
	BDI-II	0-63	Worse	All	IG1	104	53	48	NR	NR	FU=26.5 (15.3)	FU=28.8 (15.7)	-3.2 (-9.8 to 3.4)	0.34	Yes
McMain, 2017 ¹⁸⁸ (G)	BDI-II	0-63	Worse	All	IG1	10	42	42	32.7 (10.9)	36.7 (11.5)	-5 (10.3)	-3.5 (11.2)	-1.5 (-6.1 to 3.1)	NR	Yes
	BDI-II	0-63	Worse	All	IG1	20	42	42	32.7 (10.9)	36.7 (11.5)	-9.9 (11.8)	-7 (12.6)	-2.9 (-8.2 to 2.3)	0.08	Yes
	BDI-II	0-63	Worse	All	IG1	32	42	42	32.7 (10.9)	36.7 (11.5)	-4.7 (14.2)	-7.2 (14.1)	2.5 (-3.6 to 8.5)	0.62	Yes
Pistorello, 2012 ¹⁹¹ (G)	BDI-II	0-63	Worse	All	IG1	13	31	32	34.7 (8.7)	30.6 (11.4)	-15.8 (11)	-10.3 (11.9)	-5.5 (-11.2 to 0.1)	NR, NSD	No
	BDI-II	0-63	Worse	All	IG1	26	31	32	34.7 (8.7)	30.6 (11.4)	-15.8 (8.9)	-9.9 (14)	-5.9 (-11.7 to -0.1)	NR, NSD	No
	BDI-II	0-63	Worse	All	IG1	39	31	32	34.7 (8.7)	30.6 (11.4)	-21.7 (9.6)	-8.9 (14.9)	-12.8 (-19 to -6.6)	<0.05	No
	BDI-II	0-63	Worse	All	IG1	52	31	32	34.7 (8.7)	30.6 (11.4)	-25.9 (8.6)	-13.9 (12.2)	-12 (-17.2 to -6.7)	<0.01	No
	BDI-II	0-63	Worse	All	IG1	78	31	32	34.7 (8.7)	30.6 (11.4)	-27.1 (8.3)	-15.2 (13.3)	-12 (-17.4 to -6.5)	<0.01	No

Appendix G Table 7. Results for Depression Measures Among Studies of Suicide Prevention Treatment (KQ4)

Author, Year (Pop)	Measure	Scale range	Higher=	Analyzed	IG	FUP, wks	IG n	CG n	IG BL Mean (SD)	CG BL Mean (SD)	IG Chg Mean (SD)	CG Chg Mean (SD)	Diff in Chg (CI)	p- value	Adj
van Spijker, 2014 (G) ¹⁹⁸	BDI-II	0-63	Worse	All	IG1	6	116	120	27.6 (9.3)	26.5 (9)	-3.9 (10.1)	-1.8 (8.8)	-2.1 (-4.5 to 0.3)	0.086	NR
Borschmann, 2013 ¹⁷⁷ (G)	HADS-D	0-21	Worse	All	IG1	26	35	34	11.8 (5)	11.8 (4.3)	-1.6 (5)	-1.3 (4)	-0.3 (-2.4 to	NR	NR
Bruce, 2004 ¹⁷⁸ (O)	HAM-D	0-52	Worse	All	IG1	17	320	278	18.6 (6.1)	17.5 (5.8)	-7.4 (6.9)	-3.9 (7.5)	-3.5 (-4.7 to -2.3)	<0.001	Yes
	HAM-D	0-52	Worse	All	IG1	35	320	278	18.6 (6.1)	17.5 (5.8)	-8.2 (6.8)	-6.2 (6.8)	-2.1 (-3.4 to -0.9)	<0.001	Yes
	HAM-D	0-52	Worse	All	IG1	52	320	278	18.6 (6.1)	17.5 (5.8)	-8.8 (6.8)	-7.2 (6.3)	-1.8 (-3.1 to -0.5)	0.006	Yes
	HAM-D	0-52	Worse	All	IG1	78	320	278	18.6 (6.1)	17.5 (5.8)	-8.9 (7.2)	-7.8 (6.4)	-1.3 (-2.6 to 0)	0.06	Yes
	HAM-D	0-52	Worse	All	IG1	104	320	278	18.6 (6.1)	17.5 (5.8)	-9.8 (6.9)	-8.3 (6.2)	-1.9 (-3.2 to -0.5)	0.007	Yes
Linehan, 2006 ¹⁸⁷ (G)	HAM-D	0-52	Worse	All	IG1	52	52	49	20.2 (5.9)	21.7 (7.3)	-6.2 (6.7)	-4.7 (7.8)	-1.5 (-4.3 to 1.3)	0.43	NR
	HAM-D	0-52	Worse	All	IG1	104	52	49	20.2 (5.9)	21.7 (7.3)	-7.6 (6.4)	-7.3 (8.3)	-0.3 (-3.2 to 2.6)	0.43	NR
Mühlmann, 2021 (G) ¹⁸⁹	HAM-D	0-52	Worse	All	IG1	6	196	206	13.6 (4.1)	12.7 (4.3)	-4.4 (5.3)	-2.7 (5.3)	-1.3 (-2.3 to 0)	0.054	Yes
	HAM-D	0-52	Worse	All	IG1	32	196	206	13.6 (4.1)	12.7 (4.3)	-5.2 (5.1)	-4.3 (5.3)	-0.1 (-1.3 to 1.2)	0.3985	Yes

Appendix G Table 7. Results for Depression Measures Among Studies of Suicide Prevention Treatment (KQ4)

Author, Year (Pop)	Measure	Scale range	Higher=	Analyzed	IG	FUP, wks	IG n	CG n	IG BL Mean (SD)	CG BL Mean (SD)	IG Chg Mean (SD)	CG Chg Mean (SD)	Diff in Chg (CI)	p- value	Adj
Pigeon, 2019 ¹⁹⁰ (G)	PHQ-9	0-27	Worse	All	IG1	6	24	26	15.6 (5.1)	16.3 (5.5)	-9 (4.9)	-3.9 (5.3)	-5.1 (-8 to -2.3)	NR	Yes
Torok, 2022 ¹⁹⁶ (G)	PHQ-9	0-27	Worse	All	IG1	6	228	227	17.1 (5.6)	17.2 (5.7)	-4.1 (6.1)	-3.1 (6.1)	-0.9 (-2.2 to 0.3)	0.135	No
Ward- Ciesielski,	PHQ-9	0-27	Worse	All	IG1	1	41	39	16.4 (6.2)	17.3 (5.7)	-3 (6.8)	-2.9 (6.1)	-0.1 (-3 to 2.7)	NR, NSD	NR
2017 ¹⁹⁹ (G)	PHQ-9	0-27	Worse	All	IG1	4	36	38	16.4 (6.2)	17.3 (5.7)	-3.2 (6.2)	-3.8 (6.3)	0.6 (-2.3 to 3.4)	NR, NSD	NR
	PHQ-9	0-27	Worse	All	IG1	12	39	31	16.4 (6.2)	17.3 (5.7)	-3.7 (6.5)	-4.2 (6.5)	0.5 (-2.6 to 3.5)	NR, NSD	NR
Van Orden, 2021 (O) ¹⁹⁷	QIDS	0-27	Worse	Older adults	IG1	3	30	27	8.4 (4.3)	7.4 (5.3)	NR	NR	-3.2 (-4.9 to -1.4)	0.000	Yes
	QIDS	0-27	Worse	Older adults	IG1	6	30	27	8.4 (4.3)	7.4 (5.3)	NR	NR	-2.2 (-3.9 to -0.5)	0.012	Yes
	QIDS	0-27	Worse	Older adults	IG1	10	30	27	8.4 (4.3)	7.4 (5.3)	NR	NR	-2.5 (-4.1 to -0.8)	0.014	Yes
Kovac, 2002 ¹⁸⁶ (G)	ZSDS	20-80	Worse	All	IG1	2	25	24	44.1 (9.3)	42.5 (8.7)	-1.1 (9.9)	-1.1 (8.1)	0 (-5.1 to 5)	NSD	NR
Abbroviotions	ZSDS	20-80	Worse	All	IG1	6	25	24	44.1 (9.3)	42.5 (8.7)	-2.9 (10.2)	-1.2 (8.9)	-1.8 (-7.1 to 3.6)	NSD	NR

Abbreviations: Adj = adjusted; BDI = Beck Depression Inventory; BL = baseline; CG = control group; Chg = change; CI = confidence interval; Diff = difference; FUP = followup; HADS-D = Hospital Anxiety and Depression Scale – Depression; HAM-D = Hamilton Depression Rating Scale; IG = intervention group; NR = not reported; NSD = no significant difference; PHQ = Patient Health Questionnaire; QIDS = Quick Inventory of Depressive Symptoms; SD = standard deviation; ZSDS = Zung Self-Rating Depression Scale.

Author, Year (Pop)	Outcome	Measure	Scale range	Higher=	Analyzed	IG	FUP, wks	IG n	CG n	IG BL Mean (SD)	CG BL Mean (SD)	IG Chg Mean (SD)	CG Chg Mean (SD)	Diff in Chg (CI)	p- value	Adj
Goodman, 2016 ¹⁸³ (G)	Anxiety symptoms	BAI	0-63	Worse	All	IG1	13	46	45	24.9 (13.4)	27 (13.3)	-3.8 (NR)	-1.7 (NR)	NR	NR	Yes
	Anxiety symptoms	BAI	0-63	Worse	All	IG1	26	46	45	24.9 (13.4)	27 (13.3)	-8.4 (NR)	-6.2 (NR)	NR	NR	Yes
Ward- Ciesielski,	Anxiety symptoms	BAI	0-63	Worse	All	IG1	1	41	39	12.8 (10.1)	14.3 (9.5)	-5.5 (9.2)	-6.1 (9.2)	0.7 (-3.4 to 4.7)	NR, NSD	NR
2017 ¹⁹⁹ (G)	Anxiety symptoms	BAI	0-63	Worse	All	IG1	4	36	38	12.8 (10.1)	14.3 (9.5)	-4.6 (9.5)	-5.8 (9.3)	1.2 (-3.1 to 5.5)	NR, NSD	NR
	Anxiety symptoms	BAI	0-63	Worse	All	IG1	12	39	31	12.8 (10.1)	14.3 (9.5)	-5.6 (9.2)	-5.8 (9.5)	0.2 (-4.2 to 4.6)	NR, NSD	NR
Torok, 2022 ¹⁹⁶ (G)	Anxiety symptoms	GAD-7	0-21	Worse	All	IG1	6	22 8	22 7	12.6 (5)	12 (5.2)	-2.8 (4.9)	-1.5 (5.3)	-0.9 (-1.9 to 0.1)		No
Borschman n, 2013 ¹⁷⁷ (G)	Anxiety symptoms	HADS-A	0-21	Worse	All	IG1	26	37	36	14.5 (4.1)	14.5 (5.6)	0.1 (4)	-1.5 (5.1)	1.6 (-0.4 to 3.7)	NR	NR
van Spijker, 2014 (G) ¹⁹⁸	Anxiety symptoms	HADS-A	0-21	Worse	All	IG1	6	11 6	12 0	10.6 (3.5)	10.1 (3.9)	-1 (3.9)	-0.5 (3.3)	-0.5 (-1.4 to 0.4)	0.270	10.6 (3.5)
Davidson, 2006 ¹⁸¹ (G)	Anxiety symptoms	STAI-S	20- 80	Worse	All	IG1	52	52	47	NR	NR	FU=49.2 (14.8)	FU=49.7 (15.5)	-2.7 (-8.5 to 3.2)	0.36	Yes
	Anxiety symptoms	STAI-S	20- 80	Worse	All	IG1	104	53	48	NR	NR	FU=48.2 (14.4)	FU=50.9 (15.7)	8 (-14.2 to 1.7)	0.013	Yes
	Anxiety symptoms	STAI-T	20- 80	Worse	All	IG1	52	52	47	NR	NR	FU=59.7 (10.3)	FU=60 (11.2)	-1.7 (-6.2 to 2.7)		Yes
	Anxiety symptoms	STAI-T	20- 80	Worse	All	IG1	104	52	47	NR	NR	FU=56.4 (11.9)	FU=58 (10.9)	-4.1 (-8.8 to 0.6)		Yes
Priebe, 2012 ¹⁹³ (G)	Global mental health symptoms	BPRS	24- 168	Worse	All	IG1	52	40	34	50 (5.6)	52.8 (9.9)	-2 (10.1)	-1.8 (10.4)	-0.2 (-4.9 to 4.5)		NR
	Global mental health symptoms	BSI	0- 212	Worse	All	IG1	52	29	31	122 (41.2)	134 (39.3)	-21.4 (51)	-18 (47.2)	-3.4 (- 28.2 to 21.4)	0.77	NR

Author, Year (Pop)	Outcome	Measure	Scale range	Higher=	Analyzed	IG	FUP, wks	IG n	CG n	IG BL Mean (SD)	CG BL Mean (SD)	IG Chg Mean (SD)	CG Chg Mean (SD)	Diff in Chg (CI)	p- value	Adj
Davidson, 2006 ¹⁸¹ (G)	Global mental health symptoms	BSI-GSI	33- 81	Worse	All	IG1	52	52	47	NR	NR	FU=2 (0.9)	FU=2 (0.9)	-0.3 (-0.6 to 0.1)	0.11	Yes
	Global mental health symptoms	BSI-GSI	33- 81	Worse	All	IG1	104	52	47	NR	NR	FU=1.8 (1)	FU=1.9 (1)	-0.3 (-0.7 to 0.1)	0.10	Yes
Jobes, 2017 ¹⁸⁴ (G)	Global mental health symptoms	OQ-45	0- 180	Worse	All	IG1	4	71	71	96.1 (19)	99 (23.4)	-15.7 (23.8)	-15.7 (29.3)	0 (-8.8 to 8.8)	NR, NSD	NR
	Global mental health symptoms	OQ-45	0- 180	Worse	All	IG1	13	67	67	96.1 (19)	99 (23.4)	-23.2 (20.9)	-18.8 (29.7)	-4.4 (-13.1 to 4.3)	NR, NSD	NR
	Global mental health symptoms	OQ-45	0- 180	Worse	All	IG1	26	62	64	96.1 (19)	99 (23.4)	-23.7 (25)	-22.7 (30.3)	-1 (-10.7 to 8.7)	NR, NSD	NR
	Global mental health symptoms	OQ-45	0- 180	Worse	All	IG1	52	57	58	96.1 (19)	99 (23.4)	-26.1 (32.2)	-26.8 (31.2)	0.7 (-10.9 to 12.3)	NR, NSD	NR
McMain, 2017 ¹⁸⁸ (G)	Global mental health symptoms	SCL- 90R	NR	Worse	All	IG1	10	42	42	2 (0.6)	2.1 (0.7)	-0.3 (0.6)	-0.1 (0.7)	-0.2 (-0.5 to 0.1)	NR	Yes
	Global mental health symptoms	SCL- 90R	NR	Worse	All	IG1	20	42	42	2 (0.6)	2.1 (0.7)	-0.7 (0.6)	-0.3 (0.7)	-0.4 (-0.7 to -0.1)	0.005	Yes
	Global mental	SCL- 90R	NR	Worse	All	IG1	32	42	42	2 (0.6)	2.1 (0.7)	-0.5 (0.7)	-0.4 (0.8)	-0.1 (-0.4 to 0.2)	0.50	Yes

Author, Year (Pop)	Outcome	Measure	Scale range	Higher=	Analyzed	IG	FUP, wks	IG n	CG n	IG BL Mean (SD)	CG BL Mean (SD)	IG Chg Mean (SD)	CG Chg Mean (SD)	Diff in Chg (CI)	p- value	Adj
	health symptoms															
Borschman n, 2013 ¹⁷⁷ (G)	Global mental health symptoms	WEMWBS	14- 70	Better	All	IG1	26	36	35	29.6 (11.1)	31.7 (10.1)	4.7 (11.2)	3.5 (10.2)	1.2 (-3.8 to 6.2)	NR	NR
McMain, 2017 ¹⁸⁸ (G)	Other mental health	BIS-II	NR	Worse	All	IG1	10	42	42	57.8 (9)	55.8 (10)	-2.5 (8.4)	0.2 (9)	-2.7 (-6.4 to 1)	NR	Yes
	Other mental health	BIS-II	NR	Worse	All	IG1	20	42	42	57.8 (9)	55.8 (10)	-5 (9.4)	0.4 (9.3)	-5.4 (-9.4 to -1.4)	0.52	Yes
	Other mental health	BIS-II	NR	Worse	All	IG1	32	42	42	57.8 (9)	55.8 (10)	-4.5 (10.4)	-0.7 (9.6)	-3.8 (-8.1 to 0.4)	0.90	Yes
	Other mental health	BSL	NR	Worse	All	IG1	10	42	42	56.3 (16.5)	58.8 (19.6)	-11.3 (15.3)	-5.1 (18.7)	-6.2 (-13.5 to 1.1)	NR	Yes
	Other mental health	BSL	NR	Worse	All	IG1	20	42	42	56.3 (16.5)	58.8 (19.6)	-22.6 (17.7)	-10.3 (21)	-12.4 (-20.7 to -4)	0.01	Yes
	Other mental health	BSL	NR	Worse	All	IG1	32	42	42	56.3 (16.5)	58.8 (19.6)	-15.3 (20.1)	-12.8 (23.7)	-2.5 (-11.9 to 6.9)	0.77	Yes
	Other mental health	DERS	36- 180	Worse	All	IG1	10	42	42	131.4 (17.8)	132.8 (16.8)	-12.4 (16.8)	-3.1 (16.3)	-9.4 (-16.5 to -2.3)	NR	Yes
	Other mental health	DERS	36- 180	Worse	All	IG1	20	42	42	131.4 (17.8)	132.8 (16.8)	-24.9 (19.1)	-6.1 (17.9)	-18.8 (-26.7 to -10.9)	0.001	Yes
	Other mental health	DERS	36- 180	Worse	All	IG1	32	42	42	131.4 (17.8)	132.8 (16.8)	-20.8 (23.7)	-4.7 (19.2)	-16.1 (-25.3 to -6.8)	0.01	Yes

Author, Year (Pop)	Outcome	Measure	Scale range	Higher=	Analyzed	IG	FUP, wks	IG n	CG n	IG BL Mean (SD)	CG BL Mean (SD)	IG Chg Mean (SD)	CG Chg Mean (SD)	Diff in Chg (CI)	p- value	Adj
McMain, 2017 ¹⁸⁸ continued	Other mental health	DTS	NR	Worse	All	IG1	10	42	42	5.1 (2.5)	4.4 (2.3)	1.3 (2.3)	0.5 (2.1)	0.8 (-0.1 to 1.8)	NR	Yes
(G)	Other mental health	DTS	NR	Worse	All	IG1	20	42	42	5.1 (2.5)	4.4 (2.3)	2.7 (2.7)	1 (2.4)	1.7 (0.6 to 2.8)	0.005	Yes
	Other mental health	DTS	NR	Worse	All	IG1	32	42	42	5.1 (2.5)	4.4 (2.3)	2.7 (3.2)	0.8 (2.6)	1.9 (0.6 to 3.1)	0.005	Yes
	Other mental health	STAXI	NR	Worse	All	IG1	10	42	42	38.7 (9.9)	45.2 (9.5)	-4.5 (9.3)	-2 (9.1)	-2.5 (-6.4 to 1.5)	NR	Yes
	Other mental health	STAXI	NR	Worse	All	IG1	20	42	42	38.7 (9.9)	45.2 (9.5)	-9 (9.6)	-4 (10.2)	-5 (-9.2 to -0.7)	0.001	Yes
	Other mental health	STAXI	NR	Worse	All	IG1	32	42	42	38.7 (9.9)	45.2 (9.5)	-8.4 (10.5)	-4.8 (11.1)	-3.6 (-8.3 to 1)	0.001	Yes

Abbreviations: Adj = adjusted; BAI = Beck Anxiety Inventory; BIS = Barratt Impulsiveness Scale; BL = baseline; BSI = Brief Symptom Inventory; BSL = Borderline Symptoms checklist; BPRS = Brief Psychiatric Rating Scale; Chg = change; CI = confidence interval; CG = control group; DERS = Difficulties in Emotion Regulation Scale; Diff = difference; DTS = Distress Tolerance Scale; FUP = followup; GAD = Generalized Anxiety Disorder scale; GSI = Global Severity Index; HADS-A = Hospital Anxiety and Depression Scale – Anxiety; IG = intervention group; NR = not reported; OQ-45 = Outcome Questionnaire 45; SCL-90R = Symptom Checklist 90 – Revised; SD = standard deviation; STAI-S = State-Trait Anxiety Inventory – State; STAI-T = State-Trait Anxiety Inventory – Trait; STAXI = State-Trait Anger Expression Inventory; WEMWBS = Warwick-Edinburgh Mental Wellbeing Scale.

Author, Year (Pop)	Outcome	Measure	Scale range	Higher=	Analyzed	IG	FUP, wks	IG n	CG n	IG BL Mean (SD)	CG BL Mean (SD)	IG Chg Mean (SD)	CG Chg Mean (SD)	Diff in Chg (CI)	p- value	Adj
McMain, 2017 ¹⁸⁸ (G)	Functioning	SAS-SR	NR	Worse	All	IG1	10	42	42	2.8 (0.5)	2.8 (0.5)	-0.2 (0.4)	0.1 (0.5)	-0.2 (-0.5 to 0)	NR	Yes
	Functioning	SAS-SR	NR	Worse	All	IG1	20	42	42	2.8 (0.5)	2.8 (0.5)	-0.3 (0.5)	0 (0.6)	-0.4 (-0.6 to -0.1)	0.02	Yes
	Functioning	SAS-SR	NR	Worse	All	IG1	32	42	42	2.8 (0.5)	2.8 (0.5)	-0.2 (0.6)	0 (0.6)	-0.3 (-0.5 to 0)	0.19	Yes
Davidson, 2006 ¹⁸¹ (G)	Functioning	SFQ	0-24	Worse	All	IG1	52	52	47	NR	NR	FU=13.1 (4.4)	FU=13.1 (4.6)	-0.4 (-2.2 to 142)	0.67	Yes
	Functioning	SFQ	0-24	Worse	All	IG1	104	52	47	NR	NR	FU=13 (5)	FU=12.3 (5.3)	0.1 (-1.9 to 2.1)	0.94	Yes
Borschmann, 2013 ¹⁷⁷ (G)	Functioning		0-40	Worse	All	IG1	26	36		(6.5)	27 (7.4)	-1.2 (8)	-0.9 (7.7)	-0.3 (-3.9 to 3.3)		NR
Jobes, 2017 ¹⁸⁴ (G)	Quality of Life	SF-36 MCS	0-100	Better	All	IG1	4	71	71	26 (7.8)	26.1 (8.6)	8.2 (8.4)	9.6 (10.6)	-1.4 (-4.5 to 1.7)	NSD	NR
	Quality of Life	SF-36 MCS	0-100	Better	All	IG1	13	67	67	26 (7.8)	26.1 (8.6)	14.2 (17.1)	10.8 (10.6)	3.4 (-1.4 to 8.2)	NSD	NR
	Quality of Life	SF-36 MCS	0-100	Better	All	IG1	26	62	64	26 (7.8)	26.1 (8.6)	14 (12.7)	13.5 (11.3)	0.5 (-3.7 to 4.7)	NR, NSD	NR
	Quality of Life	SF-36 MCS	0-100	Better	All	IG1	52	57	58	26 (7.8)	26.1 (8.6)	14.6 (11.6)	13.3 (10.2)	1.3 (-2.7 to 5.3)	NR, NSD	NR
Torok, 2022 ¹⁹⁶ (G)	Quality of Life	SWEMWBS	7-35	Better	All	IG1	6	228	227	17.1 (2.8)	17.2 (2.3)	1.4 (3)	1.1 (2.8)	0.3 (-0.3 to 0.9)	0.395	No
Van Orden, 2021 ¹⁹⁷ (O)	Quality of Life	WHOQoL- BREF	0-100	Better	Older adults	IG1	10	30	27	NR	NR	NR	NR	5.8 (1.1 to 10.5)	0.015	Yes
Carter, 2010 ¹⁸⁰ (G)	Quality of Life	WHOQoL- BREF, physical domain	0-100	Better	All	IG1	13	20	31	41.6 (16.1)	40.7 (22.4)	11.2 (18)	5.6 (21.8)	5.6 (-5.8 to 17.1)	<0.05	NR
	Quality of Life	WHOQoL- BREF, physical domain	0-100	Better	All	IG1	26	20	31	41.6 (16.1)	40.7 (22.4)	14.6 (16.9)	1.7 (21.9)	13 (1.6 to 24.3)	<0.05	NR
	Quality of Life	WHOQoL- BREF, psychological domain	0-100	Better	All	IG1	13	20	31	16.2 (14.3)	19.4 (14)	14.8 (18.8)	10.3 (19.9)	4.5 (-6.5 to 15.4)	<0.01	NR

Author, Year (Pop)	Outcome	Measure	Scale range	Higher=	Analyzed	IG	FUP, wks	IG n	CG n	IG BL Mean (SD)	CG BL Mean (SD)	IG Chg Mean (SD)	CG Chg Mean (SD)	Diff in Chg (CI)	p- value	Adj
	Quality of Life	WHOQoL- BREF, psychological domain	0-100	Better	All	IG1	26	20	31	16.2 (14.3)	19.4 (14)	26.5 (16.7)	10.8 (17.5)	15.6 (5.9 to 25.3)	<0.01	NR
Van Orden, 2021 (O) ¹⁹⁷	Quality of Life	WHOQoL- BREF, psychological domain	0-100	Better	All	IG1	10	30	27	NR	NR	NR	NR	5.8 (1.1 to 10.5)	0.015	Yes
Davidson, 2006 ¹⁸¹ (G)	Health status	EuroQoL	0-100	Better	All	IG1	52	52	47	NR	NR	FU=0.5 (0.4)	FU=0.6 (0.3)	-0.1 (-0.2 to 0.1)	0.31	Yes
	Health status	EuroQoL	0-100	Better	All	IG1	104	52	47	NR	NR	FU=0.6 (0.4)	FU=0.7 (0.3)	0 (-0.2 to 0.1)	0.79	Yes
van Spijker, 2014 (G) ¹⁹⁸	Health status	EuroQoL	0-100	Better	All	IG1	6	116	120	60 (17.8)	62.5 (18.2)	2 (19.7)	-3 (18.3)	5 (0.1 to 9.8)	0.045	NR
Borschmann, 2013 ¹⁷⁷ (G)	ED or inpt utilization	A and E attendances	NA	NA	All	IG1	26	37	36	NR	NR	FU=2.1 (5.9)	FU=1.3 (3)	NR	NR	NR
	ED or inpt utilization	Hospitalizations	NA	NA	All	IG1	26	37	36	NR	NR	FU=0.3 (1)	FU=0.2 (0.9)	NR	NR	NR
	ED or inpt utilization	Hospitalizations	NA	NA	All	IG1	26	37	36	NR	NR	FU=6.1 (12.2)	FU=4.3 (17.2)	NR	NR	NR
Carter, 2010 ¹⁸⁰ (G)	ED or inpt utilization	Hospitalizations	NA	NA	All	IG1	26	38	35	NR	NR	FU=0.5 (1.5)	FU=1.4 (4.5)	NR	NR	NR
	ED or inpt utilization	Hospitalizations	NA	NA	All	IG1	26	38	35	NR	NR	FU=0.6 (2.2)	FU=0.9 (2.6)	NR	NR	NR

Abbreviations: Adj = adjusted; BL = baseline; CG = control group; Chg = change; CI = confidence interval; Diff = difference; ED = emergency department; FUP = followup; IG = intervention group; inpt = inpatient; NA = not applicable; NR = not reported; SD = standard deviation; SAS-SR = Social Adjustment Scale–Self-Report; SF-36 MCS = Short Form 36 Mental Component Scale; SFQ = Social Functioning Questionnaire; SWEMWBS = Short Warwick Edinburgh Mental Well-Being Scale; WHOQoL-BREF = World Health Organization Quality of Life – Abbreviated; WSAS = Work and Social Adjustment Scale.

As Alves-Bradford and colleagues have declared, reducing mental health disparities, and ultimately achieving mental health equity, requires understanding the wide range of factors that influence health outcomes at multiple levels.²⁰⁰ In this appendix, we have explored disparities across racial and ethnic groups in the US in screening, diagnosis, and treatment of mental health conditions, and also sought to identify potential mechanisms contributing to these disparities.

Racial and Ethnic Differences in Etiology/Risk Factors

Structural inequities that disadvantage families of color are numerous. Examples include housing policies (e.g., redlining, home loan financing), drug and criminal justice policies (e.g., treatment of crack versus powder cocaine), employment policies (e.g., exclusion of agricultural and domestic workers from unemployment and retirement benefits) and disinvestment in communities with a high proportion of Black, Hispanic, and Native American residents. ²⁰¹ In addition to separating children from their parents, mass incarceration due to drug and criminal justice policies directly affect families' mental health by increasing the risk of poverty and adverse childhood experiences. ²⁰² These factors have all contributed to wealth inequity wherein White Americans had almost 10 times the net worth of Black Americans ²⁰³ in 2016. These policies are also reflected in the healthcare system; a recent study examining capital assets of 4,476 Medicare-participating found that hospitals serving people of color had lower capital assets (-\$215,121/bed, P < .0001) and recent purchases (-\$83,608/bed, P < .0001). They were also less likely to offer 19 of 27 specific capital-intensive services, ²⁰⁴ based on data from 2013-2017.

The challenges posed by these and other structural challenges, as well as the resulting income inequality, has a damaging impact on mental health in disadvantaged communities. Income inequality is correlated with depression prevalence, ^{205, 206} risk of death from drug overdose, ²⁰⁷ and child well-being. ²⁰⁸ The estimated number of deaths attributable to six social factors (low education, racial segregation, low social support, individual-level poverty, income inequality, area-level poverty) in the United States is comparable to the number of deaths attributed to pathophysiological and behavioral causes. ²⁰⁹ While increasing awareness has led to commitments by many organizations and municipalities to mitigate inequities, the recent COVID-19 pandemic is likely to exacerbate existing inequities, ²¹⁰ at least in the short term.

Although some research indicates that a strong sense of ethnic identity and job security may be protective factors among Black and Latinx Americans, ²¹¹ the interpersonal experience of racism and discrimination has a deleterious impact on mental as well as physical health. In fact, an overview of reviews found that association between discrimination and mental health to be stronger than the association with physical health. ²¹² In this review, discrimination was associated with higher levels of depression, anxiety symptoms, and psychological distress as well as with meeting criteria for mental health disorders. This review also found that discrimination increased the risk of health behaviors that impact mental health, including unhealthy use of alcohol and sleep disturbance.

Further, persons reporting experiences of racial discrimination were less trusting of health care workers and systems, had lower satisfaction with care, had lower ratings of patient-provider communication and relationships, lower adherence to medical recommendations, and delays in

seeking health care. For example, 32% of Black people, 20% of Latinx people, and 23% of Indigenous people report avoiding medical care because of experiences of personal discrimination due to their race or ethnicity in health care settings. Similarly, a large population-based survey of older California residents found that Latinx and Asian or Pacific Islander respondents were more likely to endorse feeling uncomfortable talking to clinicians as a reason for not seeking treatment for mental health issues than White respondents.

Racial and Ethnic Differences in Prevalence and Burden of Mental Health Diagnoses

According to 2008-2012 NSDUH data, multiracial adults had the highest prevalence of having a mental health condition (24.9%), followed by Native American/Alaska Native (22.7%), White (19.0%), Black (16.8%), Latinx (15.3%), and Asian/Asian-American (13.4%) adults. However, some have noted that presentation of depression can differ between Black and White Americans. 211 For example, studies have identified differences in expression of somatic and sleep symptoms, physical functioning, and psychosocial distress, ²¹⁵ differences in core symptom presentation (sadness/depression vs. irritability/agitation), and differences in verbal descriptions of their mood between Black and White Americans. Thus, slightly lower prevalence could reflect some level of underdiagnosis among Black Americans. Cross-sectional NSDUH data from 2015-2019 showed that although Black, Latino, and Asian adults had lower lifetime and past-year rates of major depressive episodes (MDE) than White adults (lifetime 8.9 %, 10.2%, and 8.3% vs. 15.6%; past-year 5.4%, 5.7%, and 8.3 vs. 7.8%), Black and Latino adults had higher rates of persistence (experiencing lifetime and past-year MDE) and severity (experiencing past-year MDE with very severe impairment) compared with White adults (persistence 60.5% and 56.2% vs. 50.1%; severity 23.9% and 19.4% vs. 18.9%). Thus, commonly used interview tools may not fully capture the burden of depressive disorders equally among different race and ethnic groups.

Racial and Ethnic Differences in Rates of Screening for Mental Health Conditions

We found very limited information on real-world mental health screening rates in different racial and ethnic groups. One study within an urban New England healthcare system found that, over the years 2010-2012, Latinx patients were more likely to be screened for depression (60-66% were screened) than White patients (55-59% screened), who were in turn more likely to be screened than patients who were Black (53% screened) or of Asian descent²¹⁷ (52-55% screened). A smaller but more recent study examined screening rates in a nationally representative group of 1,852 patients who had completed both the Preventive Care Self-Administered Questionnaire (PSAQ) and the MEPS Self-Administered Questionnaire in 2014-2015. This study found that the percent who were assessed for depression varied by race and ethnicity, with lower rates among Hispanic (31.3% assessed), Non-Hispanic Black (38.1%), and Asian American (27.7%) respondents than among Non-Hispanic White respondents (54.4%, p<.05 for all males and females in all 3 race and ethnic groups).

What Is Known About the Validity of the Most Commonly Used or Recommended Instruments to Screen for Depression, Anxiety, and Suicide Risk in U.S. Racial/Ethnic Minority Patients? (Contextual Question 5)

One potential factor contributing to misdiagnosis could be the screening instruments themselves. Of particular interest for screening instruments is whether they are equally valid for all racial and ethnic groups in the United States, and therefore appropriate for population-based screening. A recent publication²¹⁹ examined the factor structure and measurement invariance of the PHQ-9 using a representative sample of over 30,000 US adults. The authors organized participants into six major groups: non-Hispanic White, non-Hispanic Black, Mexican American, other Hispanic, non-Hispanic Asian, and other/multi-racial. A two-factor structure was identified, with a cognitive/affective factor and a somatic factor. The authors further determined that the factors had the same meaning for the six major racial/ethnic groups and using the PHQ-9 to compare depression symptoms among these racial/ethnic groups was appropriate. An additional study compared the validity of the PHQ-9 among American Indian and Caucasian American patients.²²⁰ They also determined a two-factor model was more appropriate than a single factor, and concluded it was acceptable to compare PHQ-9 scores among Caucasian American and American Indian population groups.

A smaller, older study also examined the validity of the PHQ-9 among different racial and ethnic primary care patients (n=5,053): non-Hispanic White, African American, Chinese American, and Latino. They identified a single factor structure and similar mean scores for the four racial/ethnic groups. There were some minor differences between groups in the pattern of symptom endorsement. Relative to Non-Hispanic White Americans, Chinese Americans were more likely to endorse sleep changes and psychomotor symptoms and less likely to have appetite concerns. Latino participants were relatively more likely to endorse anhedonia and less likely to endorse sleep changes, appetite changes, and guilt. Item loading was very similar between Non-Hispanic White and Black participants. Despite the minor differences in symptom endorsement, the authors concluded that among the four racial/ethnic groups, the PHQ-9 measured a common concept of depression.

With respect to the other depression screening instruments, a meta-analysis of 28 studies determined that the original four-factor structure of the CES-D was not the best fit for all five racial/ethnic groups examined: African American, American Indian, Asian, White, and Hispanic.²²² This suggests that the CES-D is not measuring the same symptoms among these racial/ethnic groups. In a study looking at predictors of future MDD diagnosis, the presence of depressive symptoms based on the CES-D was a strong predictor for White participants.²²³ For Black participants, however, a single-item self-rated mental health measure was a strong predictor of future MDD while CES-D score was not associated with future MDD. These associations controlled for demographic and socioeconomic variables and suggest that the CES-D may not be as accurate at capturing important aspects of depression in Black participants.

One of our included studies⁴⁸ (n=492) examined the impact of race on the measurement properties of the GDS-15 and found no difference between racial/ethnic groups (non-Hispanic

White, non-Hispanic Black, and Hispanic). However, a meta-analysis²²⁴ with 26 studies determined that the factor structure differed when it was administered in languages other than English (Chinese, Greek, Hindi, Iranian, Italian, Japanese, Korean, Portuguese, and Turkish). A 2017 study²²⁵ (n=2,687) also determined that while race/ethnicity (Black, Hispanic-Latina, Asian, White) did not impact the psychometric properties of the EPDS, socioeconomic status did and suggested that differences others have identified between ethnic and racial groups might be due to socioeconomic status disparities.

A study²²⁶ from 2015 examined the cultural biases of the GAD-7 among 950 participants in the US and Canada. Participants were categorized into four racial/ethnic groups: White Americans, Hispanic, Black/African American, and White Canadians. The total score for the GAD-7 was significantly different for Black/African Americans when compared to the three other groups, but no differences were seen between the other racial and ethnic groups. Further, the original single factor structure was only a good fit for the White American group; when covariance was allowed for three items, the fit improved for all racial/ethnic groups. Further, individuals identifying as Black/African American with high GAD symptoms did not endorse three items as strongly as other racial and ethnic participants with a similar level of GAD symptoms, indicating a possible measurement bias for Black Americans. The items were Item 1 (feeling nervous, anxious, or on edge), 5 (being so restless that it is hard to sit still), and 6 (becoming easily annoyed or irritable). This same study reported a lower prevalence of GAD among Black/African American participants but suggested that it was due to a bias in the instrument rather than a true difference in GAD between racial/ethnic groups. This could mean a lower cutoff of the GAD-7 is necessary to accurately identify Black persons with anxiety symptomatology.

Racial and Ethnic Differences in Diagnosis of Mental Health Conditions

Evidence indicates that the risk of misdiagnosis is elevated for Black and Latinx Americans. Data from 1995-2005 indicated that African American and Hispanic primary care patients were less likely to be diagnosed with depression or anxiety when compared with White patients. ²²⁷ It is difficult to determine the reason for this difference in prevalence. Evidence from the 1999 National Health Interview Survey indicated that requiring a clinically significant impairment in order to receive a diagnosis of MDD led to an underestimate of depression for Black respondents. ²²⁸ However we found very limited evidence exploring reasons for lower prevalence of depression in Black patients or those in other race and ethnic groups, compared with White patients.

Examples of differences in depression presentation were described above, which may lead to underdiagnosis with a presentation considered "atypical" in that it does not present primarily with sadness or depressed mood. A study with Black and White actors simulating different depression presentations examined how licensed social workers and marriage and family therapists approached diagnosing depression. This study found that diagnostic accuracy was high for both Black and White actors with a "typical" depression presentation (92-97% accuracy), but identification was lower for the "atypical" presentation (55-63% accuracy), regardless of whether the actor was Black or White. However, one study examining differential

item functioning for 20 items on the National Comorbidity Survey found that the removal of items with differential functioning between Black, Latinx, and White participants did not change the pattern of prevalence differences between the groups.²²⁹

Black adults have a higher rate of being diagnosed with schizophrenia, ²³⁰ a phenomena that has been documented across approximately 30 years. One group of researchers have found evidence to support a pattern of under-recognition of mood-related symptoms and over-emphasis of psychotic-spectrum symptoms, suggesting racial bias in the diagnosis of schizophrenia spectrum disorders that might also contribute to underdiagnosis of mood disorders. ^{231, 232} For example, in a comparison of clinical and structured interview assessments, mood symptoms identified in the structured interviews were more commonly omitted in the clinical assessments of Black patients, compared with the assessments of White patients. ²³² In a separate study, Black patients were more likely to be diagnosed as having schizophrenia spectrum disorders by unblinded assessors who used structured interviews than by expert diagnosticians who used transcripts of the same interviews but who were blind to patients' race and ethnicity (i.e., race and ethnic cues were eliminated from transcripts). ²³¹

In a separate line of research, data from the 1990s indicated that clinicians' perception of the patient's honesty proved to be a significant predictor of racial disparities in schizophrenia diagnoses. ²³³ While this harmful bias may be expected to have changed over the intervening decades, unfortunately clinician bias appears to be a continuing issue. In a 2021 publication of implicit bias, medical students and psychiatrists were more likely to pair faces of Black individuals with words related to psychotic disorders (as opposed to mood disorders), noncompliance (as opposed to compliance), and antipsychotic medications (as opposed to antidepressant medications). White race and higher level of training were the strongest predictors of associating faces of Black individuals with psychotic disorders, even after adjusting for the clinician's age. ²³⁴

Although diagnosis of children is beyond the scope of this review, another area of documented misdiagnosis is ADHD. In contrast to overdiagnosis of schizophrenia, ADHD in Black and Latinx children appear to be underdiagnosed.²³⁵ Compared with White children and controlling for ADHD symptoms and numerous sociodemographic variables, Black children had a 60% lower odds (OR, 0.60; 95% CI, 0.27 to 0.59) and Latinx children had a 63% lower odd (OR, 0.57; 95 % CI, 0.22 to 0.60) of having received an ADHD diagnosis than White children.

Racial and Ethnic Differences in Mental Health Referral and Service Use

According to 2008-2012 NSDUH data, the rates of mental health service use are higher for US residents who are White (16.6%), multiracial (17.1%), and Native American or Alaska Native (15.6%) than people who are Black (8.6%), Latinx (7.3%) and Asian American (4.9%). There is a similar pattern across race/ethnic groups for any use of outpatient mental health services and psychotherapeutic medications. This pattern also held for men and women and across age groups and poverty status.²³⁶

Similarly, among persons meeting criteria for anxiety, depression, alcohol or substance use disorder, or PTSD, the Collaborative Psychiatric Epidemiologic Studies (CPES) found that White persons had the highest rates of having at least one mental health visit (35.4%), followed by Latinx (30.6%), Black (28.8%), and Asian Americans (22.9%).²³⁷ Even controlling for the sociodemographic variables and insurance status, Asian and Black Americans had lower odds of having at least one visit compared to White Americans (OR, 0.56 [95% CI: 0.39, 0.82] and 0.74 [95% CI: 0.60, 0.92], respectively). Hispanic participants did not differ from White Americans. Asian and Black Americans had similar rates of visits to mental health practitioners in non-medical and spiritual settings that other race and ethnic groups, however.

In a group of not-for-profit healthcare systems, Asian, Black, Hispanic, Native Hawaiian or other Pacific Islander, Native American or Alaskan Native, and multiracial patients were less likely to be diagnosed with an anxiety disorder than White patients, and all of these groups except Native American or Alaskan Native patients were less likely to be diagnosed with depression. Among those with a mental health diagnosis, 77.8% of Non-Hispanic white patients received psychotropic medication, which was higher than other racial and ethnic groups (range 61.5% to 74.0%).²³⁸ On the other hand, several racial and ethnic groups other were more likely to received psychotherapy (e.g., 33.4% among White patients, 35.7% among Black patients, 39.5% among Native American or Alaskan Native patients).

Unfortunately, the disparity in mental health treatment among people from different race and ethnic groups widened between the years 2004 and 2012. Using data from a large nationally representative sample based on the Medical Expenditure Panel Surveys, the disparity widened between White respondents and Black, Latinx, and Asian American respondents in the proportion receiving any mental health care (from 8.2% to 10.8% difference between groups) and any psychotropic medication (from 7.6% to 10.0% difference). We were unable to find more recent data to determine whether this trend has continued.

Across all race and ethnic groups, cost or lack of insurance were listed as the main reason for not using mental health services, among those with a need for services. ²³⁶ Cost is an important barrier for psychiatric care because the percentage of psychiatrists who accepted Medicare is historically lower than other physicians (e.g., 54.8% vs 86.1% in 2009-2010). ²⁴⁰ The impact of cost hits families of color particularly hard, given the numerous federal policies that have disadvantaged Black and other people of color with respect to accumulation of wealth within and across generations. Cost and lack of insurance was followed by structural barriers for most race and ethnic groups (e.g., lacking transportation, not knowing where or how to access care). Few persons in any race and ethnic group reported low confidence that mental health services would help, but this reason was endorsed most by Asian (12.9%) and White (9.7%) respondents, followed by multiracial (7.2%), Latinx (6.5%), Black (5.3%), and Native American/Alaska Native (4.4%) respondents. ²³⁶

Racial and Ethnic Differences in Treatment Effectiveness

Determining factors that promote success in specific populations is important. A study using the Collaborative Psychiatric Epidemiology Surveys found that Black, Latinx, and Asian American patients who were seen by a mental health specialist (vs a primary care provider) and were

prescribed medication (vs therapy alone) were more likely to remain in treatment.²⁴¹ This study found that having a mental health specialist (vs a primary care provider) resulted in the greatest impact on treatment retention. One study hints that online interventions may also help narrow gaps in treatment benefits between White and Black patients with anxiety or depression. A recent study of 2,884 patients with elevated mood and/or anxiety symptoms found the intervention to have a larger benefit for Black participants than White participants.²⁴² This intervention used Internet-delivered interactive sessions and "homework" assignments to complete between weekly sessions, and was supported by bachelor-level care coaches.

An overview of reviews on the effectiveness of culturally-adapted mental health interventions found that effect sizes in 12 included reviews ranged from 0.23 to 0.75, with the majority reporting moderate to large effect sizes. ²⁴³ In this review, adaptations were related to language, context, concepts, family, communication, content, cultural norms and practices, context and delivery, therapeutic alliance, and treatment goals. The reviewers noted some important limitation to this evidence, however, including a "lack of standardized frameworks for cultural adaptation of interventions that have been universally accepted, evaluated, and applied routinely in research and practice."

A recent review covering a wide range of mental health conditions identified 57 RCTs reporting an effect on symptom reduction when adapted interventions were compared to non-adapted active treatments (K = 30, Hedge's g = -0.43 [95% CI: -0.61, -0.25], p < .001).²⁴⁴ In this review, organization-specific adaptations had even larger effects than therapist- or content-specific adaptations in meta-regression (p=.02); organization-specific adaptations included the format used to provide treatment (e.g., face-to-face, digital), the location of treatment (home, community, non-healthcare), the contact time and length of treatment, and method of access (accelerated access, access via alternative to standard routes).

Mitigating Inequities in Mental Health Among Race and Ethnic Groups

While increased access to care for race and ethnic minority populations is important, straightforward expansion of services as they currently exist are unlikely to eliminate inequities in mental health. A recent review proposed the following strategies (and rationales for each) to help achieve mental health equity: payment reform and increasing population-based care; delivery system reform, increasing community-based health care services; addressing the social determinants of health; engaging local communities; enhancing the pipeline of clinicians from diverse backgrounds; and supporting a diverse, structurally competent workforce. Specific strategies for improving the healthcare delivery system include reducing barriers to access to care (e.g., increased availability of mental health services in geographic areas that are underserved, ease of referral from primary care settings), and increasing the use of (and training in the use of) integrated care settings. Engaging affected communities would enable the development of services that respond to patients' needs and preferences and promote flexibility in evidence-based practice. Associated to a service of the properties of the proper

The American Psychological Association issued the following recommendations to help eliminate inequities in mental health status and mental health care through the use of

psychological and behavioral research and services that are culturally and linguistically competent:²⁴⁶

- Facilitate partnerships among physicians, mental and behavioral health providers, educators, community leaders, government agencies, and families to ensure development and implementation of culturally and linguistically competent and evidence-based prevention, early intervention, and treatment.
- Increase the availability of culturally and linguistically competent mental and behavioral health services accessible to racial and ethnic minorities.
- Increase research examining the complexities and intersections of multiple statuses/identities (e.g., socioeconomic status, disability, and immigrant status) and how these may contribute to psychological health.
- Foster positive relationships and programs within racial and ethnic minority communities
 to increase awareness of mental health issues and prevent environmental factors that may
 place individuals at risk.
- Increase funding for training mental and behavioral health professionals and to train these professionals to become culturally and linguistically competent.
- Develop and implement policy and programs based on psychological and behavioral research ensuring that racial and ethnic minorities are empowered through culturally and linguistically informed and evidence-based strategies.
- Advocate for local, State and national funding agencies to incorporate culturally and linguistically competent guidelines into proposals for programs for racial and ethnic minority children, youth, and families.
- Increase collaboration across federal funding organizations involved in racial and ethnic minority resiliency research.

Appendix I. Additional Details on Contextual Question 2: Diagnosis, Referral, and Treatment Outcomes Reported by Studies of Depression, Anxiety, or Suicide Risk Screening Studies

Author, year (Study name) Quality	Group	Pop	Outcome	Notes	FUP	IG n	CG n	IG BL	CG BL	IG mean chg (SD) or n/N (%)	CG mean chg (SD) or n/N (%)	Effect type	Between- group difference, p-value
Whooley, 2000 ⁴⁰ Fair	All	Older adults	Provider dx depression	Depression diagnosed by a physician	104	162	169	NR (NR)	NR (NR)	56/162 (35.0)	58/169 (34.0)	OR	1.00 (0.60 to 1.60), 0.96
Callahan, 1994 ²⁹ Fair	All	Older adults	Provider dx depression	Depression diagnosis in medical record	26	76	60	NR (NR)	NR (NR)	25/76 (32.3)	7/60 (12.1)	calc OR	3.41 (1.25 to 9.36), 0.002
Leung, 2011 ³³ Good	All	Perinatal	Provider dx depression	Probable depression recognized	p26	231	231	NR (NR)	NR (NR)	67/231 (29.0)	14/231 (6.0)	calc OR	6.33 (3.44 to 11.66), ≤0.05
Williams, 1999 ⁴² Fair	Depression dx at BL	General adults	Provider dx depression	Diagnosed by physician	13	77	38	NR (NR)	NR (NR)	30/77 (39.0)	11/38 (29.0)	calc OR	1.57 (0.68 to 3.62), NSD
	MDD dx at BL	General adults	Provider dx depression	Diagnosed by physician	13	49	20	NR (NR)	NR (NR)	22/49 (45.0)	5/20 (24.0)	calc OR	2.44 (0.77 to 7.78), <0.02
Yawn, 2012 ⁴³ Fair	EPDS ≥10 at BL	Perinatal	Provider dx depression	According to PHQ-9 scores and clinician assessment (Clinician NS)	p52	322	233	NR (NR)	NR (NR)	194/322 (66.0)	78/233 (41.0)	calc OR	3.01 (2.12 to 4.28), 0.0001
Bergus, 2005 ²⁷ Fair	All	General adults	Advised counseling	-	10	24	27	NR (NR)	NR (NR)	5/24 (22.0)	3/27 (12.0)	calc OR	2.11 (0.45 to 9.95), 0.32
	PHQ-9 ≥10 at BL	General adults	Advised counseling	-	10	10	11	NR (NR)	NR (NR)	1/10 (10.0)	0/11 (0.0)	calc OR	3.63 (0.13 to 99.85), 0.28
	PHQ-9 ≥10 at BL	General adults	Advised counseling	-	10	14	16	NR (NR)	NR (NR)	4/14 (29.0)	3/16 (20.0)	calc OR	1.73 (0.31 to 9.57), 0.59
Wickberg, 2005 ⁴¹ Fair	EPDS≥12 at BL	Perinatal	Referral to mental health	Study used cut-off level of 11/12 for EPDS	p10	34	31	NR (NR)	NR (NR)	13/34 (38.2)	5/31 (16.1)	calc OR	3.22 (0.99 to 10.49), NSD

Author, year (Study name) Quality	Group	Рор	Outcome	Notes	FUP	IG n	CG n	IG BL	CG BL	IG mean chg (SD) or n/N (%)	CG mean chg (SD) or n/N (%)	Effect type	Between- group difference, p-value
Rost, 2001 ³⁶ Good	In treatment at BL	General adults	Referral to mental health	Referral for psychotherapy	26			NR (NR)	NR (NR)	NR (51.8)	NR (45.0)	OR	1.31 (NR), 0.32
	New treatment episode	General adults	Referral to mental health	Referral for psychotherapy	26	97	92	NR (NR)	NR (NR)	22/97 (22.7)	13/92 (14.1)	OR	1.83 (NR), 0.21
Leung, 2011 ³³ Good	All	Perinatal	Tx: counseling	Received counseling session	p26	231	231	NR (NR)	NR (NR)	55/231 (23.8)	11/231 (4.8)	calc OR	6.25 (3.18 to 12.30), ≤0.05
Yawn, 2012 ⁴³ Fair	EPDS ≥10 at BL	Perinatal	Tx: counseling	Tx of women with postpartum depression diagnosis	p52	322	233	NR (NR)	NR (NR)	54/322 (20.0)	20/233 (11.0)	calc OR	2.15 (1.25 to 3.70), 0.02
Wells, 2000 ³⁹ Fair	All	General adults	Any specialty counseling	-	26	770	386	NR (NR)	NR (NR)	294/770 (38.2)	99/386 (25.6)	calc OR	1.79 (1.37 to 2.35), <0.001
	All	General adults	Any specialty counseling	-	52	752	374	NR (NR)	NR (NR)	205/752 (27.3)	78/374 (20.9)	calc OR	1.42 (1.06 to 1.91), 0.03
Whooley, 2000 ⁴⁰ Fair	All	Older adults	Prescription for anti- depressants	-	104	162	169	NR (NR)	NR (NR)	59/162 (36.0)	72/169 (43.0)	OR	0.80 (0.50 to 1.20), 0.3
	GDS ≥11 at BL	Older adults	Prescription for anti- depressants	-	104	24	36	NR (NR)	NR (NR)	12/24 (50.0)	17/36 (47.0)	OR	1.10 (0.40 to 3.10), 0.8
Morrell, 2009 ³⁵ Fair	All	Perinatal	Antidepressant prescriptions	-	p26	1237	495	NR (NR)	NR (NR)	FUP= 0(NR)	FUP= .1(NR)	MeanDiff	-0.10 (-0.10 to 0.00), NR
	EPDS ≥12 at p06	Perinatal	Antidepressant prescriptions	-	p26	195	78	NR (NR)	NR (NR)	FUP= .3(NR)	FUP= .5(NR)	MeanDiff	-0.20 (-0.50 to 0.10), NSD
Bergus, 2005 ²⁷ Fair	All	General adults	Tx: medication	Newly prescribed AD	10	24	27	NR (NR)	NR (NR)	10/24 (42.0)	8/27 (30.0)	calc OR	1.70 (0.53 to 5.40), 0.34
	PHQ-9 ≥10 at BL	General adults	Tx: medication	Newly prescribed AD	10	14	16	NR (NR)	NR (NR)	6/14 (43.0)	7/16 (44.0)	calc OR	0.96 (0.23 to 4.10),

Author, year (Study name) Quality	Group	Рор	Outcome	Notes	FUP	IG n	CG n	IG BL	CG BL	IG mean chg (SD) or n/N (%)	CG mean chg (SD) or n/N (%)	Effect type	Between- group difference, p-value
													0.96
	PHQ-9 ≥10 at BL	General adults	Tx: medication	Newly prescribed AD	10	10	11	NR (NR)	NR (NR)	4/10 (40.0)	1/11 (9.0)	calc OR	6.67 (0.60 to 74.51), 0.10
Callahan, 1994 ²⁹ Fair	All	Older adults	Tx: medication	Newly prescribed AD	26	76	60	NR (NR)	NR (NR)	20/76 (26.0)	5/60 (8.0)	calc OR	3.91 (1.21 to 12.62), 0.01
Wells, 2000 ³⁹ Fair	All	General adults	Any appropriate antidepressant meds	-	26	771	380	NR (NR)	NR (NR)	268/771 (34.7)	95/380 (25.1)	calc OR	1.60 (1.21 to 2.11), 0.001
	All	General adults	Any appropriate antidepressant meds	-	52	753	371	NR (NR)	NR (NR)	233/753 (31.0)	89/371 (24.0)	calc OR	1.42 (1.07 to 1.89), 0.01
Jarjoura, 2004 ³¹ Fair	All	General adults	Tx: medication	-	52	33	28	NR (NR)	NR (NR)	21/33 (64.0)	4/28 (15.0)	calc OR	10.50 (2.94 to 37.54), ≤0.05
Yawn, 2012 ⁴³ Fair	EPDS ≥10 at BL	Perinatal	Tx: medication	Tx of women with postpartum depression diagnosis	p52	322	233	NR (NR)	NR (NR)	169/322 (56.0)	67/233 (35.0)	calc OR	2.74 (1.91 to 3.92), <0.0001
Rost, 2001 ³⁶ Good	In treatment at BL	General adults	Tx: medication	Received any pharmacotherapy	26			NR (NR)	NR (NR)	NR (NR)	NR (NR)		NR, NSD
	New treatment episode	General adults	Tx: medication	Received any pharmacotherapy	26	97	92	NR (NR)	NR (NR)	67/97 (69.1)	26/92 (28.3)	calc OR	5.67 (3.03 to 10.60), NSD
Jarjoura, 2004 ³¹ Fair	All	General adults	Tx: medication or counseling	-	52	33	28	NR (NR)	NR (NR)	23/33 (70.0)	4/28 (15.0)	calc OR	13.80 (3.79 to 50.28), ≤0.05
Williams, 1999 ⁴² Fair	MDD dx at BL	General adults	Tx: medication or counseling	-	13	49	20	NR (NR)	NR (NR)	27/49 (55.0)	6/20 (28.0)	calc OR	2.86 (0.94 to 8.69), 0.005

Author, year (Study name) Quality	Group	Pop	Outcome	Notes	FUP	IG n	CG n	IG BL	CG BL	IG mean chg (SD) or n/N (%)	CG mean chg (SD) or n/N (%)	Effect type	Between- group difference, p-value
Yawn, 2012 ⁴³ Fair	EPDS ≥10 at BL	Perinatal	Tx: medication plus counseling	Tx of women with postpartum depression diagnosis	p52	322	233	NR (NR)	NR (NR)	176/322 (60.0)	(37.0)	calc OR	2.81 (1.97 to 4.01), <0.0001
Bergus, 2005 ²⁷ Fair	All	General adults	Tx: newly prescribed ADs or advised couns	-	10	24	27	NR (NR)	NR (NR)	11/24 (46.0)	9/27 (33.0)	calc OR	1.69 (0.54 to 5.26), 0.36
	PHQ-9 ≥10 at BL	General adults	Tx: newly prescribed ADs or advised couns	-	10	14	16	NR (NR)	NR (NR)	7/14 (50.0)	8/16 (50.0)	calc OR	1.00 (0.24 to 4.20), 1.0
	PHQ-9 ≥10 at BL	General adults	Tx: newly prescribed ADs or advised couns	-	10	10	11	NR (NR)	NR (NR)	4/10 (40.0)	1/11 (9.0)	calc OR	6.67 (0.60 to 74.51), 0.10
Wells, 2000 ³⁹ Fair	All	General adults	Overall appropriate care	-	26	772	380	NR (NR)	NR (NR)	393/772 (50.9)	151/380 (39.7)	calc OR	1.57 (1.23 to 2.02), <0.001
	All	General adults	Overall appropriate care	-	52	720	305	NR (NR)	NR (NR)	426/720 (59.2)	153/305 (50.1)	calc OR	1.44 (1.10 to 1.88), 0.006
Callahan, 1994 ²⁹ Fair	All	Older adults	Adequate treatment course	Remained on antidepressant for 6 mo	26	76	60	NR (NR)	NR (NR)	25/76 (33.0)	11/60 (19.0)	calc OR	2.11 (0.86 to 5.20), 0.04
Rost, 2001 ³⁶ Good	In treatment at BL	General adults	Adequate treatment-psychotherapy	≥8 session MH specialty care visits over 6 mo	26			NR (NR)	NR (NR)	NR (31.3)	NR (19.1)	OR	1.93 (NR), 0.05
	New treatment episode	General adults	Adequate treatment-psychotherapy	≥8 session MH specialty care visits over 6 mo	26	97	92	NR (NR)	NR (NR)	3/97 (3.1)	1/92 (1.1)	OR	3.48 (NR), 0.33
	In treatment at BL	General adults	Adequate treatment- pharma- cotherapy	Guideline concordant pharmacotherapy (≥3 mo at ≥minimum dose)	26			NR (NR)	NR (NR)	NR (NR)	NR (NR)		NR, NSD

Author, year (Study name) Quality	Group	Рор	Outcome	Notes	FUP	IG n		IG BL	CG BL	IG mean chg (SD) or n/N (%)	CG mean chg (SD) or n/N (%)	Effect type	Between- group difference, p-value
	New treatment episode	General adults	Adequate treatment- pharma- cotherapy	Guideline concordant pharmacotherapy (≥3 mo at ≥minimum dose)	26	97	92	NR (NR)	NR (NR)	35/97 (36.1)	9/92 (9.8)	OR	5.13 (NR), <0.001

Abbreviations: AD = antidepressant; BL = baseline; CG = control group; cal = calculated; chg = change; couns = counseling; dx = diagnosis; EPDS = Edinburgh Postnatal Depression Scale; FUP = followup; GDS = Geriatric Depression Scale; IG = intervention group; MDD = major depressive disorder; MeanDiff = mean difference; MH = mental health; NR = not reported; NS = not significant; NSD = no significant difference; OR = odds ratio; PHQ = Patient Health Questionnaire; SD = standard deviation Tx = treatment.

Appendix J Table 1. Ongoing Screening Trials for Depression, Anxiety, or High Suicide Risk

Condition	Trial	Trial number	Location	N	Duration (years)	Intervention	Relevant endpoints	Estimated completion date
Depression	General Practitioner (GP) education and screening feedback for improving depression outcomes among primary care patients	ACTRN12618001139268	Australia	1992	1 year	General Practitioner education and screening feedback vs. no education and screening feedback	Proportion of patients scoring 10 or more on the Patient Health Questionnaire (PHQ-9), delivery of mental health services, supply of prescribed psychotropic medications	Protocol published.
	GET.FEEDBACK.GP	NCT03988985	Germany	1074	6 months	Patient and GP-targeted feedback vs. GP-targeted feedback only vs. no feedback	Depression severity, depression treatment, quality- adjusted life years, anxiety	Sep 2022 Protocol published.
	The Efficacy of Automated Feedback After Internet-based Depression Screening (DISCOVER)	NCT04633096	Germany	1074	6 months	Tailored feedback vs. standardized feedback vs. no feedback	Depression severity, health-related quality of life, anxiety, depression diagnosis, AEs	Sep 2022 Protocol published.
	Depression Screening in Black Churches	NCT04524767	US	600	3 and 6 months	Screening, brief intervention, and referral to treatment vs. referral as	Changes in depression severity, depressive symptoms, and QoL	May 2025

Appendix J Table 1. Ongoing Screening Trials for Depression, Anxiety, or High Suicide Risk

Condition	Trial	Trial number	Location	N	Duration (years)	Intervention	Relevant endpoints	Estimated completion date
						usual or edu brochures		
Depression/Anxiety	Perinatal Identification, Referral and Integrated Management for Improving Depression: The PIRIMID Study	ACTRN12619001433190	Australia	1650	6 months	Integrated electronic screening and clinical decision support system vs. usual care	Treatment uptake, anxiety and stress symptoms, health-related quality of life	Oct 2021 No results available
	Improving mental health screening for Aboriginal and Torres Strait Islander pregnant women and mothers of young children	ACTRN12619000580178	Australia	1246	1 year	Screening with the Kimberley Mum's Mood Scale (KMMS) vs. reference standard assessment	Sensitivity of the KMMS for screening for perinatal anxiety and depression, health system responses to identified risk; pattern of change in KMMS risk	Nov 2021 Protocol Published
	New Moms Mood Tracking & Wellbeing	NCT05056454	US	200	26 weeks	Screening and Treatment of Anxiety and Depression (STAND) vs. TAU	Depression score reduction (EPDS-9), Sheehan disability scale results	June 2023
Suicide	A System of Safety (SOS)	NCT03104504	United States	31000	4.5 years	CQI initiative implementation vs. pre-initiative implementation	Standardized suicide risk screening, safety planning,	June 2023

Appendix J Table 1. Ongoing Screening Trials for Depression, Anxiety, or High Suicide Risk

Condition	Trial	Trial number	Location	N	Duration (years)	Intervention	Relevant endpoints	Estimated completion date
						(primary focus on ED, inpatient units; involvement of primary care at last phase of study)	means restriction counseling, suicide risk identification, suicide outcomes	
	Adaptive Implementation Intervention for VA Suicide Risk Identification Strategy	NCT04243330	United States	140	1 year	Audit and feedback vs. audit and feedback + external facilitation vs. implementation as usual	Columbia Suicide Severity Rating Scale Screener, comprehensive Suicide risk evaluation uptake, safety planning uptake	Apr 2023 Protocol published
	Effectiveness and Implementation of eScreening in Post 9/11 Transition Programs	NCT04506164	United States	45	NR	eScreening compared to screening as usual	Change in rate of referral to care; rate of screening completion; rate of comprehensive suicide risk evaluation	Dec 2023

Abbreviations: AE = adverse event; CQI = continuous quality improvement; ED = emergency department; edu = education; EPDS = Edinburgh Postnatal Depression Scale; GP = general practitioner; QoL = quality of life; TAU = treatment as usual.

- 1. National Institute for Health and Care Excellence. Falls in Older People: Assessing Risk and Prevention. United Kingdom: 2013.
- 2. Centers for Medicare & Medicaid Services. Medicaid Plan Finder. https://www.medicare.gov/plancompare/#/?lang=en&year=2022. Accessed: 1/17/2022.
- 3. O'Connor EA, Whitlock EP, Beil TL, et al. Screening for depression in adult patients in primary care settings: a systematic evidence review. Ann Intern Med. 2009;151(11):793-803. PMID: 19949145. https://doi.org/10.7326/0003-4819-151-11-200912010-00007
- 4. O'Connor E, Rossom RC, Henninger M, et al. Primary Care Screening for and Treatment of Depression in Pregnant and Postpartum Women: Evidence Report and Systematic Review for the US Preventive Services Task Force. JAMA. 2016;315(4):388-406. PMID: 26813212. https://dx.doi.org/10.1001/jama.2015.18948
- 5. Pocklington C, Gilbody S, Manea L, et al. The diagnostic accuracy of brief versions of the Geriatric Depression Scale: a systematic review and meta-analysis. Int J Geriatr Psychiatry. 2016;31(8):837-57. PMID: 26890937. https://dx.doi.org/10.1002/gps.4407
- 6. Plummer F, Manea L, Trepel D, et al. Screening for anxiety disorders with the GAD-7 and GAD-2: a systematic review and diagnostic metaanalysis. Gen Hosp Psychiatry. 2016/01/01 ed2016. p. 24-31. PMID: 26719105. https://dx.doi.org/10.1016/j.genhosppsych.2015.11.005
- 7. Sinesi A, Maxwell M, O'Carroll R, et al. Anxiety scales used in pregnancy: systematic review. BJPsych open. 2019;5(1):e5. PMID: 30762504. https://doi.org/10.1192/bjo.2018.75
- 8. Balsamo M, Cataldi F, Carlucci L, et al. Assessment of anxiety in older adults: a review of self-report measures. Clin Interv Aging. 2018;13:573-93. PMID: 29670342. https://doi.org/10.2147/CIA.S114100
- 9. Cuijpers P, Cristea IA, Weitz E, et al. The effects of cognitive and behavioural therapies for anxiety disorders on depression: a meta-analysis. Psychol Med. 2016;46(16):3451-62. PMID: 27659840. https://dx.doi.org/10.101https://dx.doi.org/7/S0033291716002348
- Slee A, Nazareth I, Bondaronek P, et al. Pharmacological treatments for generalised anxiety disorder: a systematic review and network meta-analysis. Lancet (London, England).
 2019;393(10173):768-77. PMID: 30712879. https://doi.org/10.1016/S0140-6736(18)31793-8
- 11. Bighelli I, Castellazzi M, Cipriani A, et al. Antidepressants versus placebo for panic disorder in adults. Cochrane Database Syst Rev. 2018;4:CD010676. PMID: 29620793. https://dx.doi.org/10.1002/14651858.CD010676.pub2
- 12. Imai H, Tajika A, Chen P, et al. Azapirones versus placebo for panic disorder in adults. Cochrane Database Syst Rev. 2014(9). PMID: CD010828. https://dx.doi.org/10.1002/14651858.CD010828.pub2
- 13. Williams T, Hattingh CJ, Kariuki CM, et al. Pharmacotherapy for social anxiety disorder (SAnD). Cochrane Database Syst Rev. 2017;10:CD001206. PMID: 29048739. https://dx.doi.org/10.1002/14651858.CD001206.pub3
- 14. O'Connor E, Gaynes B, Burda BU, et al. Screening for Suicide Risk in Primary Care: A Systematic Evidence Review for the U.S. Preventive Services Task Force. Rockville (MD): 2013.
- 15. Spitzer RL, Kroenke K, Williams JB. Validation and utility of a self-report version of PRIME-MD: the PHQ primary care study. Primary Care Evaluation of Mental Disorders. Patient Health Questionnaire. Jama. 1999/11/24 ed1999. p. 1737-44. PMID: 10568646. https://dx.doi.org/10.1001/jama.282.18.1737
- 16. Yesavage JA, Brink TL, Rose TL, et al. Development and validation of a geriatric depression screening scale: a preliminary report. J Psychiatr Res. 1982;17(1):37-49. PMID: 7183759. https://doi.org/10.1016/0022-3956(82)90033-4

- 17. Radloff L. The CES-D scale: A self report depression scale for research in the general population. Applied Psychological Measurements. 1977;1:385-401. https://doi.org/10.1177/014662167700100306
- 18. Whooley MA, Avins AL, Miranda J, et al. Case-finding instruments for depression: Two questions are as good as many. Journal of general internal medicine. 1997;12(7):439-45. http://doi.org/10.1046/j.1525-1497.1997.00076.x
- 19. Cox JL, Holden JM, Sagovsky R. Detection of postnatal depression. Development of the 10-item Edinburgh Postnatal Depression Scale. Br J Psychiatry. 1987;150:782-6. PMID: 3651732. https://doi.org/10.1192/bjp.150.6.782
- 20. Spitzer RL, Kroenke K, Williams JB, et al. A brief measure for assessing generalized anxiety disorder: the GAD-7. Arch Intern Med. 2006;166(10):1092-7. PMID: 16717171. https://doi.org/10.1001/archinte.166.10.1092
- 21. Segal DL, June A, Payne M, et al. Development and initial validation of a self-report assessment tool for anxiety among older adults: the Geriatric Anxiety Scale. J Anxiety Disord. 2010;24(7):709-14. PMID: 20558032. https://doi.org/https://doi.org/10.1016/j.janxdis.2010.05.002
- 22. Olfson M, Weissman MM, Leon AC, et al. Suicidal ideation in primary care. Journal of general internal medicine. 1996;11(8):447-53. PMID: 8872781. http://doi.org/10.1007/BF02599038
- 23. Desjardins I, Cats-Baril W, Maruti S, et al. Suicide Risk Assessment in Hospitals: An Expert System-Based Triage Tool. Journal of Clinical Psychiatry. 2016;77(7):e874-82. PMID: 27314465. https://dx.doi.org/10.4088/JCP.15m09881
- 24. Wells G, Shea B, O'Connell D, et al. The Newcastle–Ottawa Scale (NOS) for Assessing the Quality of Non-Randomized Studies in Meta-Analysis. 2000; Accessed 10/26/2021 from https://www.ohri.ca/programs/clinical_epidemiology/oxford.asp
- 25. U.S. Preventive Services Task Force. U.S. Preventive Services Task Force Procedure Manual. Rockville (MD): Agency for Healthcare Research and Quality (US); 2021.
- 26. Whiting PF, Rutjes AW, Westwood ME, et al. QUADAS-2: a revised tool for the quality assessment of diagnostic accuracy studies. Ann Intern Med. 2011;155(8):529-36. PMID: 22007046. https://doi.org/10.7326/0003-4819-155-8-201110180-00009
- 27. Bergus GR, Hartz AJ, Noyes R, Jr., et al. The limited effect of screening for depressive symptoms with the PHQ-9 in rural family practices. J Rural Health. 2005;21(4):303-9. PMID: 16294652. http://doi.org/10.1111/j.1748-0361.2005.tb00099.x
- 28. Bijl D, van Marwijk HWJ, Ader HJ, et al. A randomised controlled trial to improve the recognition, diagnosis and treatment of major depression in elderly people in general practice primary and secondary outcomes of the West Friesland Study. Diemen: College Voor Zortgverskeringen; 2003.
- 29. Callahan CM, Hendrie HC, Dittus RS, et al. Improving treatment of late life depression in primary care: a randomized clinical trial. J Am Geriatr Soc. 1994;42(8):839-46. PMID: 8046193. http://doi.org/10.1111/j.1532-5415.1994.tb06555.x
- 30. Glavin K, Smith L, Sorum R, et al. Redesigned community postpartum care to prevent and treat postpartum depression in women--a one-year follow-up study. J Clin Nurs. 2010;19(21-22):3051-62. PMID: 20726926. http://doi.org/10.1111/j.1365-2702.2010.03332.x
- 31. Jarjoura D, Polen A, Baum E, et al. Effectiveness of screening and treatment for depression in ambulatory indigent patients. Journal of general internal medicine. 2004;19(1):78-84. PMID: 14748864. http://doi.org/10.1111/j.1525-1497.2004.21249.x
- 32. Kroenke K, Talib TL, Stump TE, et al. Incorporating PROMIS Symptom Measures into Primary Care Practice-a Randomized Clinical Trial. Journal of general internal medicine. 2018;33(8):1245-52. PMID: 29623512. https://dx.doi.org/10.1007/s11606-018-4391-0

- 33. Leung SS, Leung C, Lam TH, et al. Outcome of a postnatal depression screening programme using the Edinburgh Postnatal Depression Scale: a randomized controlled trial. J Public Health (Oxf). 2011;33(2):292-301. PMID: 20884642. http://doi.org/10.1093/pubmed/fdq075
- 34. MacArthur C, Winter HR, Bick DE, et al. Effects of redesigned community postnatal care on womens' health 4 months after birth: a cluster randomised controlled trial. Lancet (London, England). 2002;359(9304):378-85. PMID: 11844507. http://doi.org/10.1016/s0140-6736(02)07596-7
- 35. Morrell CJ, Slade P, Warner R, et al. Clinical effectiveness of health visitor training in psychologically informed approaches for depression in postnatal women: pragmatic cluster randomised trial in primary care. BMJ (Clinical research ed). 2009;338:a3045. PMID: 19147636. http://doi.org/10.1136/bmj.a3045
- 36. Rost K, Nutting P, Smith J, et al. Improving depression outcomes in community primary care practice: a randomized trial of the quEST intervention. Quality Enhancement by Strategic Teaming. Journal of general internal medicine. 2001;16(3):143-9. PMID: 11318908. http://doi.org/10.1111/j.1525-1497.2001.00537.x
- 37. van der Weele GM, de Waal MW, van den Hout WB, et al. Effects of a stepped-care intervention programme among older subjects who screened positive for depressive symptoms in general practice: the PROMODE randomised controlled trial. Age Ageing. 2012;41(4):482-8. PMID: 22427507. http://doi.org/10.1093/ageing/afs027
- 38. van der Zee-van den Berg AI, Boere-Boonekamp MM, Groothuis-Oudshoorn CG, et al. Post-up study: Postpartum depression screening in well-child care and maternal outcomes. Pediatrics. 2017;140(4):1-8. PMID: 28882876. https://doi.org/10.1542/peds.2017-0110
- 39. Wells KB, Sherbourne C, Schoenbaum M, et al. Impact of disseminating quality improvement programs for depression in managed primary care: A randomized controlled trial. JAMA. 2000;283(2):212-20. PMID: 10634337. http://doi.org/10.1001/jama.283.2.212
- 40. Whooley M, Stone B. Randomized trial of case-finding for depression in elderly primary care patients. Journal of general internal medicine. 2000;15(5):293-300. PMID: 10840264. http://doi.org/10.1046/j.1525-1497.2000.04319.x
- 41. Wickberg B, Tjus T, Hwang P. Using the EPDS in routine antenatal care in Sweden: a naturalistic study. J Reprod Infant Psychol. 2005;23(1):33-41. https://doi.org/10.1080/02646830512331330956
- 42. Williams J, CD M, Kroenke K. Case-finding for depression in primary care: A randomized trial. The American journal of medicine. 1999;106(1):36-43. PMID: 10320115. http://doi.org/10.1016/s0002-9343(98)00371-4
- 43. Yawn BP, Dietrich AJ, Wollan P, et al. TRIPPD: a practice-based network effectiveness study of postpartum depression screening and management. Annals of family medicine. 2012;10(4):320-9. PMID: 22778120. https://doi.org/10.1370/afm.1418
- 44. van Marwijk HW, Wallace P, de Bock GH, et al. Evaluation of the feasibility, reliability and diagnostic value of shortened versions of the geriatric depression scale. The British journal of general practice: the journal of the Royal College of General Practitioners. 1995;45(393):195-9. PMID: 7612321.
- 45. Eriksen S, Bjorklof GH, Helvik AS, et al. The validity of the hospital anxiety and depression scale and the geriatric depression scale-5 in home-dwelling old adults in Norway. Journal of affective disorders. 2019;256:380-5. PMID: 31212233. https://dx.doi.org/10.1016/j.jad.2019.05.049
- 46. Izal M, Montorio I, Nuevo R, et al. Optimising the diagnostic performance of the Geriatric Depression Scale. Psychiatry Res. 2010;178(1):142-6. PMID: 20452060. https://doi.org/10.1016/j.psychres.2009.02.018

- 47. Broekman BF, Niti M, Nyunt MS, et al. Validation of a brief seven-item response bias-free geriatric depression scale. Am J Geriatr Psychiatry. 2011;19(6):589-96. PMID: 21606902. https://doi.org/10.1097/JGP.0b013e3181f61ec9
- 48. Marc LG, Raue PJ, Bruce ML. Screening performance of the 15-item geriatric depression scale in a diverse elderly home care population. Am J Geriatr Psychiatry. 2008;16(11):914-21. PMID: 18978252. https://doi.org/10.1097/JGP.0b013e318186bd67
- 49. Alves Apostolo JL, Bobrowicz-Campos EM, Carvalho dos Reis IA, et al. Exploring the screening capacity of the European Portuguese version of the 15-item Geriatric Depression Scale. Revista de Psicopatologia y Psicologia Clinica. 2018;23(2):99-107. http://dx.doi.org/10.5944/rppc.vol.23.num.2.2018.21050
- 50. Jung YE, Kim MD, Bahk WM, et al. Validation of the Korean Version of the Depression in Old Age Scale and Comparison with Other Depression Screening Questionnaires Used in Elderly Patients in Medical Settings. Clin. 2019;17(3):369-76. PMID: 31352703. https://dx.doi.org/10.9758/cpn.2019.17.3.369
- 51. Pellas J, Damberg M. Accuracy in detecting major depressive episodes in older adults using the Swedish versions of the GDS-15 and PHQ-9. Ups J Med Sci. 2021;126. PMID: 34754407. https://dx.doi.org/10.48101/ujms.v126.7848
- 52. Rait G, Burns A, Baldwin R, et al. Screening for depression in African-Caribbean elders. Fam Pract. 1999;16(6):591-5. PMID: 10625132. https://doi.org/10.1093/fampra/16.6.591
- 53. Davison TE, McCabe MP, Mellor D. An examination of the "gold standard" diagnosis of major depression in aged-care settings. Am J Geriatr Psychiatry. 2009;17(5):359-67. PMID: 19390293. https://doi.org/10.1097/JGP.0b013e318190b901
- 54. Licht-Strunk E, van der Kooij KG, van Schaik DJ, et al. Prevalence of depression in older patients consulting their general practitioner in The Netherlands. Int J Geriatr Psychiatry. 2005;20(11):1013-9. PMID: 16250082. https://doi.org/10.1002/gps.1391
- 55. Blank K, Gruman C, Robison JT. Case-finding for depression in elderly people: balancing ease of administration with validity in varied treatment settings. J Gerontol A Biol Sci Med Sci. 2004;59(4):378-84. PMID: 15071082. https://doi.org/10.1093/gerona/59.4.m378
- 56. Shin C, Park MH, Lee SH, et al. Usefulness of the 15-item geriatric depression scale (GDS-15) for classifying minor and major depressive disorders among community-dwelling elders. Journal of affective disorders. 2019;259:370-5. PMID: 31470180. https://dx.doi.org/10.1016/j.jad.2019.08.053
- 57. Stefan AM, Baban A. The Romanian version of the Geriatric Depression Scale: Reliability and validity. Cognition, Brain, Behavior: An Interdisciplinary Journal. 2017;21(3):175-87. http://dx.doi.org/10.24193/cbb.2017.21.10
- 58. Negeri ZF, Levis B, Sun Y, et al. Accuracy of the Patient Health Questionnaire-9 for screening to detect major depression: updated systematic review and individual participant data meta-analysis. BMJ (Clinical research ed). 2021;375:n2183. PMID: 34610915. https://dx.doi.org/10.1136/bmj.n2183
- 59. Wang L, Kroenke K, Stump TE, et al. Screening for perinatal depression with the Patient Health Questionnaire depression scale (PHQ-9): A systematic review and meta-analysis. General hospital psychiatry. 2021;68:74-82. PMID: 33360526. https://dx.doi.org/10.1016/j.genhosppsych.2020.12.007
- 60. He C, Levis B, Riehm KE, et al. The Accuracy of the Patient Health Questionnaire-9 Algorithm for Screening to Detect Major Depression: An Individual Participant Data Meta-Analysis. Psychother Psychosom. 2020;89(1):25-37. PMID: 31593971. https://dx.doi.org/10.1159/000502294

- 61. Wu Y, Levis B, Riehm KE, et al. Equivalency of the diagnostic accuracy of the PHQ-8 and PHQ-9: a systematic review and individual participant data meta-analysis. Psychol Med. 2019:1-13. PMID: 31298180. https://dx.doi.org/10.1017/S0033291719001314
- 62. Harel D, Levis B, Sun Y, et al. External validation of a shortened screening tool using individual participant data meta-analysis: A case study of the Patient Health Questionnaire-Dep-4. Methods. 2022;204:300-11. PMID: 34780986. https://dx.doi.org/10.1016/j.ymeth.2021.11.005
- 63. Levis B, Sun Y, He C, et al. Accuracy of the PHQ-2 Alone and in Combination With the PHQ-9 for Screening to Detect Major Depression: Systematic Review and Meta-analysis. JAMA. 2020;323(22):2290-300. PMID: 32515813. https://dx.doi.org/10.1001/jama.2020.6504
- 64. Bosanquet K, Bailey D, Gilbody S, et al. Diagnostic accuracy of the Whooley questions for the identification of depression: a diagnostic meta-analysis. BMJ Open. 2015;5(12):e008913. PMID: 26656018. https://dx.doi.org/10.1136/bmjopen-2015-008913
- 65. Smith RD, Shing JSY, Lin J, et al. Meta-analysis of diagnostic properties of the Whooley questions to identify depression in perinatal women. Journal of affective disorders. 2022;315:148-55. PMID: 35931230. https://dx.doi.org/10.1016/j.jad.2022.07.026
- 66. Vilagut G, Forero CG, Barbaglia G, et al. Screening for Depression in the General Population with the Center for Epidemiologic Studies Depression (CES-D): A Systematic Review with Meta-Analysis. PLoS ONE [Electronic Resource]. 2016;11(5):e0155431. PMID: 27182821. https://dx.doi.org/10.1371/journal.pone.0155431
- 67. Levis B, Negeri Z, Sun Y, et al. Accuracy of the Edinburgh Postnatal Depression Sscale (EPDS) for Screening to Detect Major Depression among Pregnant and Postpartum Women: Systematic Review and Meta-analysis of Individual Participant Data. BMJ (Clinical research ed). 2020;371:m4022. PMID: 33177069. https://doi.org/10.1136/bmj.m4022
- 68. Aherne D, Fitzgerald A, Aherne C, et al. Evidence for the treatment of moderate depression: a systematic review. Ir J Psychol Med. 2017;34(3):197-204. PMID: 30115148. https://dx.doi.org/10.1017/ipm.2017.10
- 69. Castro A, Gili M, Ricci-Cabello I, et al. Effectiveness and adherence of telephone-administered psychotherapy for depression: A systematic review and meta-analysis. Journal of affective disorders. 2020;260:514-26. PMID: 31539688. https://dx.doi.org/10.1016/j.jad.2019.09.023
- 70. Collado A, Lim AC, MacPherson L. A systematic review of depression psychotherapies among Latinos. Clin Psychol Rev. 2016;45:193-209. PMID: 27113679. https://dx.doi.org/10.1016/j.cpr.2016.04.001
- 71. Cuijpers P. Four decades of outcome research on psychotherapies for adult depression: An overview of a series of meta-analyses. Canadian Psychology/Psychologie canadienne. 2017;58(1):7-19. http://dx.doi.org/10.1037/cap0000096
- 72. Cuijpers P, Karyotaki E, Reijnders M, et al. Who benefits from psychotherapies for adult depression? A meta-analytic update of the evidence. Cognitive Behav Ther. 2018;47(2):91-106. PMID: 29345530. https://dx.doi.org/10.1080/16506073.2017.1420098
- 73. Cuijpers P, Karyotaki E, Reijnders M, et al. Was Eysenck right after all? A reassessment of the effects of psychotherapy for adult depression. Epidemiol Psychiatr Sci. 2019;28(1):21-30. PMID: 29486804. https://dx.doi.org/10.1017/s2045796018000057
- 74. Cuijpers P, Quero S, Papola D, et al. Care-as-usual control groups across different settings in randomized trials on psychotherapy for adult depression: a meta-analysis. Psychol Med. 2019:1-11. PMID: 31843031. https://dx.doi.org/10.1017/S0033291719003581
- 75. Cuijpers P, Karyotaki E, de Wit L, et al. The effects of fifteen evidence-supported therapies for adult depression: A meta-analytic review. Psychother. 2020;30(3):279-93. PMID: 31394976. https://dx.doi.org/10.1080/10503307.2019.1649732

- 76. Driessen E, Hollon SD, Bockting CL, et al. Does Publication Bias Inflate the Apparent Efficacy of Psychological Treatment for Major Depressive Disorder? A Systematic Review and Meta-Analysis of US National Institutes of Health-Funded Trials. PLoS ONE [Electronic Resource]. 2015;10(9):e0137864. PMID: 26422604. https://dx.doi.org/10.1371/journal.pone.0137864
- 77. Harerimana B, Forchuk C, O'Regan T. The use of technology for mental healthcare delivery among older adults with depressive symptoms: A systematic literature review. Int J Ment Health Nurs. 2019;28(3):657-70. PMID: 30666762. https://dx.doi.org/10.1111/inm.12571
- 78. Harper Shehadeh M, Heim E, Chowdhary N, et al. Cultural Adaptation of Minimally Guided Interventions for Common Mental Disorders: A Systematic Review and Meta-Analysis. JMIR Ment Health. 2016;3(3):e44. PMID: 27670598. https://dx.doi.org/10.2196/mental.5776
- 79. Holvast F, Massoudi B, Oude Voshaar RC, et al. Non-pharmacological treatment for depressed older patients in primary care: A systematic review and meta-analysis. PLoS ONE [Electronic Resource]. 2017;12(9):e0184666. PMID: 28938015. https://dx.doi.org/10.1371/journal.pone.0184666
- 80. Huang L, Zhao Y, Qiang C, et al. Is cognitive behavioral therapy a better choice for women with postnatal depression? A systematic review and meta-analysis. PLoS ONE [Electronic Resource]. 2018;13(10):e0205243. PMID: 30321198. https://dx.doi.org/10.1371/journal.pone.0205243
- 81. Karyotaki E, Riper H, Twisk J, et al. Efficacy of Self-guided Internet-Based Cognitive Behavioral Therapy in the Treatment of Depressive Symptoms: A Meta-analysis of Individual Participant Data. JAMA Psychiatry. 2017;74(4):351-9. PMID: 28241179. https://dx.doi.org/10.1001/jamapsychiatry.2017.0044
- 82. Karyotaki E, Ebert DD, Donkin L, et al. Do guided internet-based interventions result in clinically relevant changes for patients with depression? An individual participant data meta-analysis. Clin Psychol Rev. 2018;63:80-92. PMID: 29940401. https://dx.doi.org/10.1016/j.cpr.2018.06.007
- 83. Letourneau NL, Dennis CL, Cosic N, et al. The effect of perinatal depression treatment for mothers on parenting and child development: A systematic review. Depress Anxiety. 2017;34(10):928-66. PMID: 28962068. https://dx.doi.org/10.1002/da.22687
- 84. Li X, Laplante DP, Paquin V, et al. Effectiveness of cognitive behavioral therapy for perinatal maternal depression, anxiety and stress: A systematic review and meta-analysis of randomized controlled trials. Clin Psychol Rev. 2022;92:102129. PMID: 35123346. https://dx.doi.org/10.1016/j.cpr.2022.102129
- 85. Massoudi B, Holvast F, Bockting CLH, et al. The effectiveness and cost-effectiveness of e-health interventions for depression and anxiety in primary care: A systematic review and meta-analysis. Journal of affective disorders. 2019;245:728-43. PMID: 30447572. https://dx.doi.org/10.1016/j.jad.2018.11.050
- 86. Nair U, Armfield NR, Chatfield MD, et al. The effectiveness of telemedicine interventions to address maternal depression: A systematic review and meta-analysis. Journal of Telemedicine & Telecare. 2018;24(10):639-50. PMID: 30343660. https://dx.doi.org/10.1177/1357633X18794332
- 87. Nieuwenhuijsen K, Verbeek JH, Neumeyer-Gromen A, et al. Interventions to improve return to work in depressed people. Cochrane Database Syst Rev. 2020;10:CD006237. PMID: 33052607. https://doi.org/10.1002/14651858.CD006237.pub4
- 88. Pineros-Leano M, Liechty JM, Piedra LM. Latino immigrants, depressive symptoms, and cognitive behavioral therapy: A systematic review. Journal of affective disorders. 2017;208:567-76. PMID: 27810273. https://dx.doi.org/10.1016/j.jad.2016.10.025
- 89. Ponting C, Mahrer NE, Zelcer H, et al. Psychological interventions for depression and anxiety in pregnant Latina and Black women in the United States: A systematic review. Clinical Psychology & Psychotherapy. 2020;27(2):249-65. PMID: 31960525. https://dx.doi.org/10.1002/cpp.2424

- 90. Rojas-Garcia A, Ruiz-Perez I, Rodriguez-Barranco M, et al. Healthcare interventions for depression in low socioeconomic status populations: A systematic review and meta-analysis. Clin Psychol Rev. 2015;38:65-78. PMID: 25797906. https://dx.doi.org/10.1016/j.cpr.2015.03.001
- 91. Roman M, Constantin T, Bostan CM. The efficiency of online cognitive-behavioral therapy for postpartum depressive symptomatology: a systematic review and meta-analysis. Women Health. 2020;60(1):99-112. PMID: 31057080. https://dx.doi.org/10.1080/03630242.2019.1610824
- 92. Thomas WJ, Hauson AO, Lambert JE, et al. A meta-analysis of the effectiveness of cognitive-behavioural therapies for late-life depression. Canadian Journal of Counselling and Psychotherapy. 2018;52(1):78-117.
- 93. Weaver A, Himle JA. Cognitive-behavioral therapy for depression and anxiety disorders in rural settings: A review of the literature. Journal of Rural Mental Health. 2017;41(3):189-221. http://dx.doi.org/10.1037/rmh0000075
- 94. Weitz E, Kleiboer A, van Straten A, et al. The effects of psychotherapy for depression on anxiety symptoms: a meta-analysis. Psychol Med. 2018;48(13):2140-52. PMID: 29361995. https://dx.doi.org/10.1017/s0033291717003622
- 95. Xiang X, Wu S, Zuverink A, et al. Internet-delivered cognitive behavioral therapies for late-life depressive symptoms: a systematic review and meta-analysis. Aging Ment Health. 2019:1-11. PMID: 30913898. https://dx.doi.org/10.1080/13607863.2019.1590309
- 96. Zhang A, Franklin C, Jing S, et al. The effectiveness of four empirically supported psychotherapies for primary care depression and anxiety: A systematic review and meta-analysis. Journal of affective disorders. 2019;245:1168-86. PMID: 30699860. https://dx.doi.org/10.1016/j.jad.2018.12.008
- 97. Zhang A, Borhneimer LA, Weaver A, et al. Cognitive behavioral therapy for primary care depression and anxiety: a secondary meta-analytic review using robust variance estimation in meta-regression. J Behav Med. 2019;42(6):1117-41. PMID: 31004323. https://dx.doi.org/10.1007/s10865-019-00046-z
- 98. Jonsson U, Bertilsson G, Allard P, et al. Psychological Treatment of Depression in People Aged 65 Years and Over: A Systematic Review of Efficacy, Safety, and Cost-Effectiveness. PLoS ONE [Electronic Resource]. 2016;11(8):e0160859. PMID: 27537217. https://dx.doi.org/10.1371/journal.pone.0160859
- 99. Arroll B, Chin WY, Martis W, et al. Antidepressants for treatment of depression in primary care: a systematic review and meta-analysis. J Prim Health Care. 2016;8(4):325-34. PMID: 29530157. https://dx.doi.org/10.1071/HC16008
- 100. Baune BT, Brignone M, Larsen KG. A Network Meta-Analysis Comparing Effects of Various Antidepressant Classes on the Digit Symbol Substitution Test (DSST) as a Measure of Cognitive Dysfunction in Patients with Major Depressive Disorder. Int J Neuropsychopharmcol. 2018;21(2):97-107. PMID: 29053849. https://dx.doi.org/10.1093/ijnp/pyx070
- 101. Cipriani A, Furukawa TA, Salanti G, et al. Comparative efficacy and acceptability of 21 antidepressant drugs for the acute treatment of adults with major depressive disorder: a systematic review and network meta-analysis. Lancet (London, England). 2018;391(10128):1357-66. PMID: 29477251. https://dx.doi.org/10.1016/S0140-6736(17)32802-7
- 102. Cuijpers P, de Wit L, Weitz E, et al. The combination of psychotherapy and pharmacotherapy in the treatment of adult depression: A comprehensive meta-analysis. Journal of Evidence-Based Psychotherapies. 2015;15(2):147-68.
- 103. Krause M, Gutsmiedl K, Bighelli I, et al. Efficacy and tolerability of pharmacological and non-pharmacological interventions in older patients with major depressive disorder: A systematic review, pairwise and network meta-analysis. Eur Neuropsychopharmacol. 2019;29(9):1003-22. PMID: 31327506. https://dx.doi.org/10.1016/j.euroneuro.2019.07.130

- 104. Lee Y, Rosenblat JD, Lee J, et al. Efficacy of antidepressants on measures of workplace functioning in major depressive disorder: A systematic review. Journal of affective disorders. 2018;227:406-15. PMID: 29154157. https://dx.doi.org/10.1016/j.jad.2017.11.003
- 105. Lisinski A, Hieronymus F, Naslund J, et al. Item-based analysis of the effects of duloxetine in depression: A patient-level post hoc study. Neuropsychopharmacology. 2020;45(3):553-60. PMID: 31521062. http://dx.doi.org/10.1038/s41386-019-0523-4
- 106. Rabinowitz J, Werbeloff N, Mandel FS, et al. Initial depression severity and response to antidepressants v. placebo: patient-level data analysis from 34 randomised controlled trials. Br J Psychiatry. 2016;209(5):427-8. PMID: 27198482. http://doi.org/10.1192/bjp.bp.115.173906
- 107. Viswanathan M, Middleton JC, Stuebe AM, et al. Maternal, Fetal, and Child Outcomes of Mental Health Treatments in Women: A Meta-Analysis of Perinatal Pharmacotherapy. Psychiatric Research and Clinical Practice. 2021;3(3):123-40. https://doi.org/10.1176/appi.prcp.20210001
- 108. Naslund J, Hieronymus F, Lisinski A, et al. Effects of selective serotonin reuptake inhibitors on rating-scale-assessed suicidality in adults with depression. The British Journal of Psychiatry. 2018;212(3):148-54. http://dx.doi.org/10.1192/bjp.2017.24
- 109. Jakobsen JC, Katakam KK, Schou A, et al. Selective serotonin reuptake inhibitors versus placebo in patients with major depressive disorder. A systematic review with meta-analysis and Trial Sequential Analysis. BMC Psychiatry. 2017;17(1):58. PMID: 28178949. https://dx.doi.org/10.1186/s12888-016-1173-2
- 110. Hengartner MP, Amendola S, Kaminski JA, et al. Suicide risk with selective serotonin reuptake inhibitors and other new-generation antidepressants in adults: a systematic review and meta-analysis of observational studies. J Epidemiol Community Health. 2021. PMID: 33685964. https://dx.doi.org/10.1136/jech-2020-214611
- 111. Jacobsen PL. Antidepressant-associated sexual dysfunction in patients with depression: A metaanalysis of sexual functioning data collected via prospective questionnaires. Dissertation Abstracts International: Section B: The Sciences and Engineering. 2019;80(8-B(E)):No Pagination Specified.
- 112. Cuijpers P, Reijnders M, Karyotaki E, et al. Negative effects of psychotherapies for adult depression: A meta-analysis of deterioration rates. Journal of affective disorders. 2018;239:138-45. PMID: 30005327. https://dx.doi.org/10.1016/j.jad.2018.05.050
- 113. Ebert DD, Donkin L, Andersson G, et al. Does Internet-based guided-self-help for depression cause harm? An individual participant data meta-analysis on deterioration rates and its moderators in randomized controlled trials. Psychol Med. 2016;46(13):2679-93. PMID: 27649340. https://dx.doi.org/10.1017/S0033291716001562
- 114. Karyotaki E, Kemmeren L, Riper H, et al. Is self-guided internet-based cognitive behavioural therapy (iCBT) harmful? An individual participant data meta-analysis. Psychol Med. 2018;48(15):2456-66. PMID: 29540243. https://dx.doi.org/10.1017/s0033291718000648
- 115. Braun C, Bschor T, Franklin J, et al. Suicides and Suicide Attempts during Long-Term Treatment with Antidepressants: A Meta-Analysis of 29 Placebo-Controlled Studies Including 6,934 Patients with Major Depressive Disorder. Psychother Psychosom. 2016;85(3):171-9. PMID: 27043848. https://dx.doi.org/10.1159/000442293
- 116. Chan JYC, Yiu KKL, Kwok TCY, et al. Depression and Antidepressants as Potential Risk Factors in Dementia: A Systematic Review and Meta-analysis of 18 Longitudinal Studies. J Am Med Dir Assoc. 2019;20(3):279-86.e1. PMID: 30711460. https://dx.doi.org/10.1016/j.jamda.2018.12.004
- 117. Gibbons RD, Brown CH, Hur K, et al. Suicidal thoughts and behavior with antidepressant treatment: reanalysis of the randomized placebo-controlled studies of fluoxetine and venlafaxine. Archives of general psychiatry. 2012;69(6):580-7. PMID: 22309973. https://dx.doi.org/10.1001/archgenpsychiatry.2011.2048

- 118. Gumusoglu SB, Schickling BM, Vignato JA, et al. Selective serotonin reuptake inhibitors and preeclampsia: A quality assessment and meta-analysis. Pregnancy Hypertens. 2022;30:36-43. PMID: 35963154. https://dx.doi.org/10.1016/j.preghy.2022.08.001
- 119. Jensen MP, Ziff OJ, Banerjee G, et al. The impact of selective serotonin reuptake inhibitors on the risk of intracranial haemorrhage: A systematic review and meta-analysis. European Stroke Journal. 2019;4(2):144-52. PMID: 31259262. https://dx.doi.org/10.1177/2396987319827211
- 120. Kaminski JA, Bschor T. Antidepressants and suicidality: A re-analysis of the re-analysis. Journal of affective disorders. 2020;266:95-9. PMID: 32056952. https://dx.doi.org/10.1016/j.jad.2020.01.107
- 121. Khanassov V, Hu J, Reeves D, et al. Selective serotonin reuptake inhibitor and selective serotonin and norepinephrine reuptake inhibitor use and risk of fractures in adults: A systematic review and meta-analysis. Int J Geriatr Psychiatry. 2018;33(12):1688-708. PMID: 30247774. https://dx.doi.org/10.1002/gps.4974
- 122. KoKoAung E, Cavenett S, McArthur A, et al. The association between suicidality and treatment with selective serotonin reuptake inhibitors in older people with major depression: a systematic review. JBI Database System Rev Implement Rep. 2015;13(3):174-205. PMID: 26447056. https://dx.doi.org/10.11124/jbisrir-2015-2272
- 123. Kunutsor SK, Seidu S, Khunti K. Depression, antidepressant use, and risk of venous thromboembolism: systematic review and meta-analysis of published observational evidence. Ann Med. 2018;50(6):529-37. PMID: 30001640. https://dx.doi.org/10.1080/07853890.2018.1500703
- 124. Maslej MM, Bolker BM, Russell MJ, et al. The Mortality and Myocardial Effects of Antidepressants Are Moderated by Preexisting Cardiovascular Disease: A Meta-Analysis. Psychother Psychosom. 2017;86(5):268-82. PMID: 28903117. https://dx.doi.org/10.1159/000477940
- 125. Na KS, Jung HY, Cho SJ, et al. Can we recommend mirtazapine and bupropion for patients at risk for bleeding?: A systematic review and meta-analysis. Journal of affective disorders. 2018;225:221-6. PMID: 28841484. https://dx.doi.org/10.1016/j.jad.2017.08.002
- 126. Sobieraj DM, Martinez BK, Hernandez AV, et al. Adverse Effects of Pharmacologic Treatments of Major Depression in Older Adults. J Am Geriatr Soc. 2019;67(8):1571-81. PMID: 31140587. https://dx.doi.org/10.1111/jgs.15966
- 127. Trajkova S, d'Errico A, Soffietti R, et al. Use of Antidepressants and Risk of Incident Stroke: A Systematic Review and Meta-Analysis. Neuroepidemiology. 2019;53(3-4):142-51. PMID: 31216542. https://dx.doi.org/10.1159/000500686
- 128. Vlenterie R, van Gelder M, Anderson HR, et al. Associations Between Maternal Depression, Antidepressant Use During Pregnancy, and Adverse Pregnancy Outcomes: An Individual Participant Data Meta-analysis. Obstetrics and gynecology. 2021;138(4):633-46. PMID: 34623076. https://dx.doi.org/10.1097/AOG.0000000000004538
- 129. Wang YC, Tai PA, Poly TN, et al. Increased Risk of Dementia in Patients with Antidepressants: A Meta-Analysis of Observational Studies. Behav. 2018;2018:5315098. PMID: 30123386. https://dx.doi.org/10.1155/2018/5315098
- 130. Balasubramaniam M, Joshi P, Alag P, et al. Antidepressants for anxiety disorders in late-life: A systematic review. Ann Clin Psychiatry. 2019;31(4):277-91. PMID: 31369663.
- 131. Mathias SD, Fifer SK, Mazonson PD, et al. Necessary but not sufficient: the effect of screening and feedback on outcomes of primary care patients with untreated anxiety. Journal of general internal medicine. 1994;9(11):606-15. PMID: 7853069. http://doi.org/10.1007/BF02600303
- 132. Nath S, Ryan EG, Trevillion K, et al. Prevalence and identification of anxiety disorders in pregnancy: the diagnostic accuracy of the two-item Generalised Anxiety Disorder scale (GAD-2). BMJ Open. 2018;8(9):e023766. PMID: 30185582. https://dx.doi.org/10.1136/bmjopen-2018-023766

- 133. Ahn JK, Kim Y, Choi KH. The Psychometric Properties and Clinical Utility of the Korean Version of GAD-7 and GAD-2. Front Psychiatr. 2019;10:127. PMID: 30936840. https://dx.doi.org/10.3389/fpsyt.2019.00127
- 134. Kujanpaa T, Ylisaukko-Oja T, Jokelainen J, et al. Prevalence of anxiety disorders among Finnish primary care high utilizers and validation of Finnish translation of GAD-7 and GAD-2 screening tools. Scand J Prim Health Care. 2014;32(2):78-83. PMID: 24920316. https://dx.doi.org/10.3109/02813432.2014.920597
- 135. Austin MV, Mule V, Hadzi-Pavlovic D, et al. Screening for anxiety disorders in third trimester pregnancy: a comparison of four brief measures. Arch Women Ment Health. 2021;05:05. PMID: 34350480. https://dx.doi.org/10.1007/s00737-021-01166-9
- 136. Makulowich AA. Identification of patients with anxiety symptoms in an integrated community care clinic among a predominantly Latino patient population. Dissertation Abstracts International: Section B: The Sciences and Engineering. 2019;80(1-B(E)):No Pagination Specified.
- 137. Vasiliadis HM, Chudzinski V, Gontijo-Guerra S, et al. Screening instruments for a population of older adults: The 10-item Kessler Psychological Distress Scale (K10) and the 7-item Generalized Anxiety Disorder Scale (GAD-7). Psychiatry Res. 2015;228(1):89-94. PMID: 25956759. https://dx.doi.org/10.1016/j.psychres.2015.04.019
- 138. Gould CE, Segal DL, Yochim BP, et al. Measuring anxiety in late life: a psychometric examination of the geriatric anxiety inventory and geriatric anxiety scale. Journal of Anxiety Disorders. 2014;28(8):804-11. PMID: 25271176. https://dx.doi.org/10.1016/j.janxdis.2014.08.001
- 139. Matthey S, Valenti B, Souter K, et al. Comparison of four self-report measures and a generic mood question to screen for anxiety during pregnancy in English-speaking women. Journal of affective disorders. 2013;148(2-3):347-51. PMID: 23380518. https://doi.org/10.1016/j.jad.2012.12.022
- 140. Burger H, Verbeek T, Aris-Meijer JL, et al. Effects of psychological treatment of mental health problems in pregnant women to protect their offspring: randomised controlled trial. Br J Psychiatry. 2020;216(4):182-8. PMID: 31806071. https://dx.doi.org/10.1192/bjp.2019.260
- 141. Clark DM, Wild J, Warnock-Parkes E, et al. More than doubling the clinical benefit of each hour of therapist time: a randomised controlled trial of internet cognitive therapy for social anxiety disorder. Psychol Med. 2022:1-11. PMID: 35835726. https://dx.doi.org/10.1017/S0033291722002008
- 142. Corpas J, Moriana JA, Vencesla JF, et al. Effectiveness of brief group transdiagnostic therapy for emotional disorders in primary care: A randomized controlled trial identifying predictors of outcome. Psychother. 2021:1-14. PMID: 34269640. https://dx.doi.org/10.1080/10503307.2021.1952331
- 143. Fletcher J, Lovell K, Bower P, et al. Process and Outcome of a Non-Guided Self-Help Manual for Anxiety and Depression in Primary Care: A Pilot Study. Behav. 2005;33(3):319-31. https://dx.doi.org/10.1017/S1352465805002079
- 144. Gensichen J, Hiller TS, Breitbart J, et al. Panic Disorder in Primary Care. Dtsch. 2019;116(10):159-66. PMID: 30995952. https://dx.doi.org/10.3238/arztebl.2019.0159
- 145. Graham AK, Greene CJ, Kwasny MJ, et al. Coached Mobile App Platform for the Treatment of Depression and Anxiety Among Primary Care Patients: A Randomized Clinical Trial. JAMA Psychiatry. 2020;20:20. PMID: 32432695. https://dx.doi.org/10.1001/jamapsychiatry.2020.1011
- 146. Kendrick T, Simons L, Mynors-Wallis L, et al. A trial of problem-solving by community mental health nurses for anxiety, depression and life difficulties among general practice patients. The CPN-GP study. Health Technol Assess. 2005;9(37):1-104, iii. PMID: 16153354. https://dx.doi.org/10.3310/hta9370
- 147. King M, Sibbald B, Ward E, et al. Randomised controlled trial of non-directive counselling, cognitive-behaviour therapy and usual general practitioner care in the management of depression

- as well as mixed anxiety and depression in primary care. Health Technol Assess. 2000;4(19):1-83. PMID: 11086269.
- 148. Lam CLK, Fong DYT, Chin WY, et al. Brief problem-solving treatment in primary care (PST-PC) was not more effective than placebo for elderly patients screened positive of psychological problems. Int J Geriatr Psychiatry. 2010;25(10):968. https://dx.doi.org/10.1002/gps.2435
- 149. Lang AJ, Norman GJ, Casmar PV. A randomized trial of a brief mental health intervention for primary care patients. J Consult Clin Psychol. 2006;74(6):1173-9. PMID: 17154746. https://dx.doi.org/10.1037/0022-006x.74.6.1173
- 150. Linden M, Zubraegel D, Baer T, et al. Efficacy of cognitive behaviour therapy in generalized anxiety disorders. Results of a controlled clinical trial (Berlin CBT-GAD Study). Psychother Psychosom. 2005;74(1):36-42. PMID: 15627855. https://dx.doi.org/10.1159/000082025
- 151. Nordgren LB, Hedman E, Etienne J, et al. Effectiveness and cost-effectiveness of individually tailored Internet-delivered cognitive behavior therapy for anxiety disorders in a primary care population: a randomized controlled trial. Behav Res Ther. 2014;59:1-11. PMID: 24933451. https://dx.doi.org/10.1016/j.brat.2014.05.007
- 152. O'Mahen HA, Ramchandani PG, King DX, et al. Adapting and testing a brief intervention to reduce maternal anxiety during pregnancy (ACORN): report of a feasibility randomized controlled trial. BMC Psychiatry. 2022;22(1):129. PMID: 35177019. https://dx.doi.org/10.1186/s12888-022-03737-1
- 153. Proudfoot J, Ryden C, Everitt B, et al. Clinical efficacy of computerised cognitive-behavioural therapy for anxiety and depression in primary care: randomised controlled trial. Br J Psychiatry. 2004;185:46-54. PMID: 15231555. https://dx.doi.org/10.1192/bjp.185.1.46
- 154. Rollman BL, Herbeck Belnap B, Abebe KZ, et al. Effectiveness of Online Collaborative Care for Treating Mood and Anxiety Disorders in Primary Care: A Randomized Clinical Trial. JAMA Psychiatry. 2018;75(1):56-64. PMID: 29117275. https://dx.doi.org/10.1001/jamapsychiatry.2017.3379
- 155. Roy-Byrne P, Craske MG, Sullivan G, et al. Delivery of evidence-based treatment for multiple anxiety disorders in primary care: a randomized controlled trial. JAMA. 2010;303(19):1921-8. PMID: 20483968. https://doi.org/10.1001/jama.2010.608
- 156. Schreuders B, van Marwijk H, Smit J, et al. Primary care patients with mental health problems: outcome of a randomised clinical trial. British Journal of General Practice. 2007;57(544):886-91. PMID: 17976289. http://doi.org/10.3399/096016407782317829
- 157. Seekles W, van Straten A, Beekman A, et al. Effectiveness of guided self-help for depression and anxiety disorders in primary care: a pragmatic randomized controlled trial. Psychiatry Res. 2011;187(1-2):113-20. PMID: 21145112. https://dx.doi.org/10.1016/j.psychres.2010.11.015
- 158. Stanley MA, Wilson NL, Novy DM, et al. Cognitive behavior therapy for generalized anxiety disorder among older adults in primary care: a randomized clinical trial. Jama. 2009;301(14):1460-7. PMID: 19351943. https://dx.doi.org/10.1001/jama.2009.458
- 159. Stanley MA, Wilson NL, Amspoker AB, et al. Lay providers can deliver effective cognitive behavior therapy for older adults with generalized anxiety disorder: a randomized trial. Depress Anxiety. 2014;31(5):391-401. PMID: 24577847. https://dx.doi.org/10.1002/da.22239
- 160. Suchan V, Peynenburg V, Thiessen D, et al. Transdiagnostic Internet-Delivered Cognitive Behavioral Therapy for Symptoms of Postpartum Anxiety and Depression: Feasibility Randomized Controlled Trial. JMIR Form Res. 2022;6(9):e37216. PMID: 36066958. https://dx.doi.org/10.2196/37216
- 161. Sundquist J, Lilja Å, Palmér K, et al. Mindfulness group therapy in primary care patients with depression, anxiety and stress and adjustment disorders: randomised controlled trial. Br J Psychiatry. 2015;206(2):128-35. PMID: 25431430. https://dx.doi.org/10.1192/bjp.bp.114.150243

- 162. Torres-Platas SG, Escobar S, Belliveau C, et al. Mindfulness-Based Cognitive Therapy Intervention for the Treatment of Late-Life Depression and Anxiety Symptoms in Primary Care: A Randomized Controlled Trial. Psychother Psychosom. 2019;88(4):254-6. PMID: 31288245. https://dx.doi.org/10.1159/000501214
- 163. Vera M, Oben A, Juarbe D, et al. Randomized pilot trial of cognitive-behavioral therapy and acceptance-based behavioral therapy in the treatment of Spanish-speaking Latino primary care patients with generalized anxiety disorder. Journal of Behavioral and Cognitive Therapy. 2021;31(2):91-103. PMID: 35813157. http://dx.doi.org/10.1016/j.jbct.2020.11.007
- 164. Cuijpers P, Cristea IA, Karyotaki E, et al. How effective are cognitive behavior therapies for major depression and anxiety disorders? A meta-analytic update of the evidence. World psychiatry: official journal of the World Psychiatric Association (WPA). 2016;15(3):245-58. PMID: 27717254. https://dx.doi.org/10.1002/wps.20346
- 165. Gould RL, Coulson MC, Howard RJ. Efficacy of cognitive behavioral therapy for anxiety disorders in older people: a meta-analysis and meta-regression of randomized controlled trials. J Am Geriatr Soc. 2012;60(2):218-29. PMID: 22283717. https://dx.doi.org/10.1111/j.1532-5415.2011.03824.x
- 166. Hofmann SG, Wu JQ, Boettcher H. Effect of cognitive-behavioral therapy for anxiety disorders on quality of life: a meta-analysis. J Consult Clin Psychol. 2014;82(3):375-91. PMID: 24447006. https://dx.doi.org/10.1037/a0035491
- 167. van Dis EAM, van Veen SC, Hagenaars MA, et al. Long-term Outcomes of Cognitive Behavioral Therapy for Anxiety-Related Disorders: A Systematic Review and Meta-analysis. JAMA Psychiatry. 2020;77(3):265-73. PMID: 31758858. https://dx.doi.org/10.1001/jamapsychiatry.2019.3986
- 168. Breilmann J, Girlanda F, Guaiana G, et al. Benzodiazepines versus placebo for panic disorder in adults. Cochrane Database Syst Rev. 2019;3:CD010677. PMID: 30921478. https://dx.doi.org/10.1002/14651858.CD010677.pub2
- 169. Chen TR, Huang HC, Hsu JH, et al. Pharmacological and psychological interventions for generalized anxiety disorder in adults: A network meta-analysis. J Psychiatr Res. 2019;118:73-83. PMID: 31494377. https://dx.doi.org/10.1016/j.jpsychires.2019.08.014
- 170. Gupta A, Bhattacharya G, Farheen SA, et al. Systematic review of benzodiazepines for anxiety disorders in late life. Ann Clin Psychiatry. 2020;32(2):114-27. PMID: 32343283.
- 171. Roest AM, de Jonge P, Williams CD, et al. Reporting Bias in Clinical Trials Investigating the Efficacy of Second-Generation Antidepressants in the Treatment of Anxiety Disorders: A Report of 2 Meta-analyses. JAMA Psychiatry. 2015;72(5):500-10. PMID: 25806940. https://doi.org/10.1001/jamapsychiatry.2015.15 https://dx.doi.org/10.1001/jamapsychiatry.2015.15
- 172. Lenox-Smith AJ, Reynolds A. A double-blind, randomised, placebo controlled study of venlafaxine XL in patients with generalised anxiety disorder in primary care. Br J Gen Pract. 2003;53(495):772-7. PMID: 14601352.
- 173. Lenze EJ, Rollman BL, Shear MK, et al. Escitalopram for older adults with generalized anxiety disorder: a randomized controlled trial. Jama. 2009;301(3):295-303. PMID: 19155456. https://dx.doi.org/10.1001/jama.2008.977
- 174. Lader M, Scotto JC. A multicentre double-blind comparison of hydroxyzine, buspirone and placebo in patients with generalized anxiety disorder. Psychopharmacology (Berl). 1998;139(4):402-6. PMID: 9809861. https://dx.doi.org/10.1007/s002130050731
- 175. Crawford MJ, Thana L, Methuen C, et al. Impact of screening for risk of suicide: randomised controlled trial. Br J Psychiatry. 2011;198:379-84. PMID: 21525521. http://doi.org/10.1192/bjp.bp.110.083592

- 176. Heisel MJ, Duberstein PR, Lyness JM, et al. Screening for suicide ideation among older primary care patients. Journal of the American Board of Family Medicine: JABFM. 2010;23(2):260-9. PMID: 20207936. http://doi.org/10.3122/jabfm.2010.02.080163
- 177. Borschmann R, Barrett B, Hellier JM, et al. Joint crisis plans for people with borderline personality disorder: feasibility and outcomes in a randomised controlled trial. Br J Psychiatry. 2013;202(5):357-64. PMID: 23637110. https://dx.doi.org/10.1192/bjp.bp.112.117762
- 178. Bruce ML, Ten Have TR, Reynolds CF, III, et al. Reducing suicidal ideation and depressive symptoms in depressed older primary care patients: a randomized controlled trial. JAMA. 2004;291(9):1081-91. PMID: 14996777. http://doi.org/10.1001/jama.291.9.1081
- 179. Bush NE, Smolenski DJ, Denneson LM, et al. A Virtual Hope Box: Randomized Controlled Trial of a Smartphone App for Emotional Regulation and Coping With Distress. Psychiatr Serv. 2017;68(4):330-6. PMID: 27842473. https://dx.doi.org/10.1176/appi.ps.201600283
- 180. Carter GL, Willcox CH, Lewin TJ, et al. Hunter DBT project: randomized controlled trial of dialectical behaviour therapy in women with borderline personality disorder. Aust N Z J Psychiatry. 2010;44(2):162-73. PMID: 20113305. http://doi.org/10.3109/00048670903393621
- 181. Davidson K, Norrie J, Tyrer P, et al. The effectiveness of cognitive behavior therapy for borderline personality disorder: results from the borderline personality disorder study of cognitive therapy (BOSCOT) trial. J Pers Disord. 2006;20(5):450-65. PMID: 17032158. https://doi.org/10.1521/pedi.2006.20.5.450
- 182. Franklin JC, Fox KR, Franklin CR, et al. A brief mobile app reduces nonsuicidal and suicidal self-injury: Evidence from three randomized controlled trials. J Consult Clin Psychol. 2016;84(6):544-57. PMID: 27018530. https://dx.doi.org/10.1037/ccp0000093
- 183. Goodman M, Banthin D, Blair NJ, et al. A Randomized Trial of Dialectical Behavior Therapy in High-Risk Suicidal Veterans. Journal of Clinical Psychiatry. 2016;77(12):e1591-e600. PMID: 27780335. https://dx.doi.org/10.4088/JCP.15m10235
- 184. Jobes D, Comtois K, Gutierrez P, et al. A Randomized Controlled Trial of the Collaborative Assessment and Management of Suicidality versus Enhanced Care as Usual With Suicidal Soldiers. Psychiatry (new york). 2017;80(4):339-56. PMID: CN-01466006. https://dx.doi.org/10.1080/00332747.2017.1354607
- 185. Katz IR, Rogers MP, Lew R, et al. Lithium Treatment in the Prevention of Repeat Suicide-Related Outcomes in Veterans With Major Depression or Bipolar Disorder: A Randomized Clinical Trial. JAMA Psychiatry. 2022;79(1):24-32. PMID: 34787653. https://dx.doi.org/10.1001/jamapsychiatry.2021.3170
- 186. Kovac SH, Range LM. Does writing about suicidal thoughts and feelings reduce them? Suicide & life-threatening behavior. 2002;32(4):428-40. PMID: 12501967. http://doi.org/10.1521/suli.32.4.428.22335
- 187. Linehan MM, Comtois KA, Murray AM, et al. Two-year randomized controlled trial and follow-up of dialectical behavior therapy vs therapy by experts for suicidal behaviors and borderline personality disorder. Archives of general psychiatry. 2006;63(7):757-66. PMID: 16818865. http://doi.org/10.1001/archpsyc.63.7.757
- 188. McMain SF, Guimond T, Barnhart R, et al. A randomized trial of brief dialectical behaviour therapy skills training in suicidal patients suffering from borderline disorder. Acta Psychiatr Scand. 2017;135(2):138-48. PMID: 27858962. https://dx.doi.org/10.1111/acps.12664
- 189. Muhlmann C, Madsen T, Hjorthoj C, et al. Effectiveness of an Internet-Based Self-help Therapy Program for Suicidal Ideation With Follow-up at 6 Months: Results of a Randomized Controlled Trial. Journal of Clinical Psychiatry. 2021;82(5):31. PMID: 34464522. https://dx.doi.org/10.4088/JCP.20m13803

- 190. Pigeon WR, Funderburk JS, Cross W, et al. Brief CBT for insomnia delivered in primary care to patients endorsing suicidal ideation: a proof-of-concept randomized clinical trial. Transl Behav Med. 2019;9(6):1169-77. PMID: 31271210. https://dx.doi.org/10.1093/tbm/ibz108
- 191. Pistorello J, Fruzzetti AE, Maclane C, et al. Dialectical behavior therapy (DBT) applied to college students: a randomized clinical trial. J Consult Clin Psychol. 2012;80(6):982-94. PMID: 22730955. https://dx.doi.org/10.1037/a0029096
- 192. Pistorello J, Jobes DA, Gallop R, et al. A Randomized Controlled Trial of the Collaborative Assessment and Management of Suicidality (CAMS) Versus Treatment as Usual (TAU) for Suicidal College Students. Arch. 2021;25(4):765-89. PMID: 32275480. https://dx.doi.org/10.1080/13811118.2020.1749742
- 193. Priebe S, Bhatti N, Barnicot K, et al. Effectiveness and cost-effectiveness of dialectical behaviour therapy for self-harming patients with personality disorder: a pragmatic randomised controlled trial. Psychother Psychosom. 2012;81(6):356-65. PMID: 22964561. https://dx.doi.org/10.1159/000338897
- 194. Riblet NB, Kenneally L, Stevens S, et al. A virtual, pilot randomized trial of a brief intervention to prevent suicide in an integrated healthcare setting. General hospital psychiatry. 2022;75:68-74. PMID: 35202942. https://dx.doi.org/10.1016/j.genhosppsych.2022.02.002
- 195. Simon GE, Shortreed SM, Rossom RC, et al. Effect of Offering Care Management or Online Dialectical Behavior Therapy Skills Training vs Usual Care on Self-harm Among Adult Outpatients With Suicidal Ideation: A Randomized Clinical Trial. JAMA. 2022;327(7):630-8. PMID: 35166800. https://dx.doi.org/10.1001/jama.2022.0423
- 196. Torok M, Han J, McGillivray L, et al. The effect of a therapeutic smartphone application on suicidal ideation in young adults: Findings from a randomized controlled trial in Australia. PLoS Med. 2022;19(5):e1003978. PMID: 35639672. https://dx.doi.org/10.1371/journal.pmed.1003978
- 197. Van Orden KA, Arean PA, Conwell Y. A Pilot Randomized Trial of Engage Psychotherapy to Increase Social Connection and Reduce Suicide Risk in Later Life. Am J Geriatr Psychiatry. 2021;29(8):789-800. PMID: 33952416. https://dx.doi.org/10.1016/j.jagp.2021.03.009
- 198. van Spijker B, van Straten A, Kerkhof A. Effectiveness of online self-help for suicidal thoughts: results of a randomised controlled trial. PloS one. 2014;9(2):e90118. PMID: 24587233. https://dx.doi.org/10.1371/journal.pone.0090118
- 199. Ward-Ciesielski EF, Tidik JA, Edwards AJ, et al. Comparing brief interventions for suicidal individuals not engaged in treatment: A randomized clinical trial. Journal of affective disorders. 2017;222:153-61. PMID: 28709022. https://dx.doi.org/10.1016/j.jad.2017.07.011
- 200. Alves-Bradford JM, Trinh NH, Bath E, et al. Mental Health Equity in the Twenty-First Century: Setting the Stage. Psychiatr Clin North Am. 2020;43(3):415-28. PMID: 32773071 https://doi.org/10.1016/j.psc.2020.05.001
- 201. Bailey ZD, Krieger N, Agénor M, et al. Structural racism and health inequities in the USA: evidence and interventions. Lancet (London, England). 2017;389(10077):1453-63. PMID: 28402827 https://doi.org/10.1016/s0140-6736(17)30569-x
- 202. Wildeman C, Wang EA. Mass incarceration, public health, and widening inequality in the USA. Lancet (London, England). 2017;389(10077):1464-74. PMID: 28402828 https://doi.org/10.1016/s0140-6736(17)30259-3
- 203. McIntosh K, Moss E, Nunn R, et al. Examining the Black-white wealth gap. Up Front. WA, DC: The Brookings Institution; 2020.
- 204. Himmelstein G, Himmelstein KEW. Inequality Set in Concrete: Physical Resources Available for Care at Hospitals Serving People of Color and Other U.S. Hospitals. Int J Health Serv. 2020;50(4):363-70. PMID: 32611234 https://doi.org/10.1177/0020731420937632

- 205. Muramatsu N. County-level income inequality and depression among older Americans. Health Serv Res. 2003;38(6 Pt 2):1863-83. PMID: 14727801 https://doi.org/10.1111/j.1475-6773.2003.00206.x
- 206. Messias E, Eaton WW, Grooms AN. Economic grand rounds: Income inequality and depression prevalence across the United States: an ecological study. Psychiatr Serv. 2011;62(7):710-2. PMID: 21724781 https://doi.org/10.1176/ps.62.7.pss6207 0710
- 207. Nandi A, Galea S, Ahern J, et al. What explains the association between neighborhood-level income inequality and the risk of fatal overdose in New York City? Soc Sci Med. 2006;63(3):662-74. PMID: 16597478 https://doi.org/10.1016/j.socscimed.2006.02.001
- 208. Pickett KE, Wilkinson RG. Child wellbeing and income inequality in rich societies: ecological cross sectional study. BMJ (Clinical research ed). 2007;335(7629):1080. PMID: 18024483 https://doi.org/10.1136/bmj.39377.580162.55
- 209. Galea S, Tracy M, Hoggatt KJ, et al. Estimated deaths attributable to social factors in the United States. Am J Public Health. 2011;101(8):1456-65. PMID: 21680937 https://doi.org/10.2105/ajph.2010.300086
- 210. Purtle J. COVID-19 and mental health equity in the United States. Soc Psychiatry Psychiatr Epidemiol. 2020;55(8):969-71. PMID: 32556376 https://doi.org/10.1007/s00127-020-01896-8
- 211. Bailey RK, Mokonogho J, Kumar A. Racial and ethnic differences in depression: current perspectives. Neuropsychiatr Dis Treat. 2019/03/14 ed2019. p. 603-9. PMID: 30863081. 10.2147/ndt.S128584
- 212. Williams DR, Lawrence JA, Davis BA, et al. Understanding how discrimination can affect health. Health Serv Res. 2019;54 Suppl 2(Suppl 2):1374-88. PMID: 31663121 https://doi.org/10.1111/1475-6773.13222
- 213. National Public Radio, The Robert Wood Johnson Foundation, Harvard T.H. Chan School of Public Health. Discrimination in America: Final Summary. 2018.
- 214. Sorkin DH, Murphy M, Nguyen H, et al. Barriers to Mental Health Care for an Ethnically and Racially Diverse Sample of Older Adults. J Am Geriatr Soc. 2016;64(10):2138-43. PMID: 27565017 https://doi.org/10.1111/jgs.14420
- 215. Shepard Payne J. Influence of Race and Symptom Expression on Clinicians' Depressive Disorder Identification in African American Men. Journal of the Society for Social Work and Research. 2012;3(3):162-77. https://doi.org/10.5243/jsswr.2012.11
- 216. Flores MW, Moyer M, Rodgers CRR, et al. Major Depressive Episode Severity Among Adults from Marginalized Racial and Ethnic Backgrounds in the US. JAMA Psychiatry. 2021. PMID: 34495282. https://doi.org/10.1001/jamapsychiatry.2021.2485
- 217. Hahm HC, Cook BL, Ault-Brutus A, et al. Intersection of race-ethnicity and gender in depression care: screening, access, and minimally adequate treatment. Psychiatr Serv. 2015;66(3):258-64. PMID: 25727113. https://doi.org/10.1176/appi.ps.201400116
- 218. Kato E, Borsky AE, Zuvekas SH, et al. Missed Opportunities for Depression Screening and Treatment in the United States. Journal of the American Board of Family Medicine: JABFM. 2018;31(3):389-97. PMID: 29743222. https://doi.org/10.3122/jabfm.2018.03.170406
- 219. Patel JS, Oh Y, Rand KL, et al. Measurement invariance of the patient health questionnaire-9 (PHQ-9) depression screener in U.S. adults across sex, race/ethnicity, and education level: NHANES 2005-2016. Depress Anxiety. 2019;36(9):813-23. PMID: 31356710. https://dx.doi.org/10.1002/da.22940
- 220. Harry ML, Waring SC. The measurement invariance of the Patient Health Questionnaire-9 for American Indian adults. Journal of affective disorders. 2019;254:59-68. PMID: 31108281. https://dx.doi.org/10.1016/j.jad.2019.05.017

- 221. Huang FY, Chung H, Kroenke K, et al. Using the Patient Health Questionnaire-9 to measure depression among racially and ethnically diverse primary care patients. Journal of general internal medicine. 2006;21(6):547-52. PMID: 16808734. https://dx.doi.org/10.1111/j.1525-1497.2006.00409.x
- 222. Kim G, Decoster J, Huang CH, et al. Race/ethnicity and the factor structure of the Center for Epidemiologic Studies Depression Scale: a meta-analysis. Cultur Divers Ethnic Minor Psychol. 2011;17(4):381-96. PMID: 21988578. https://dx.doi.org/10.1037/a0025434
- 223. Moazen-Zadeh E, Assari S. Depressive Symptoms Predict Major Depressive Disorder after 15 Years among Whites but Not Blacks. Front Public Health. 2016;4:13. PMID: 26925396. https://dx.doi.org/10.3389/fpubh.2016.00013
- 224. Kim G, DeCoster J, Huang CH, et al. A meta-analysis of the factor structure of the Geriatric Depression Scale (GDS): the effects of language. Int Psychogeriatr. 2013;25(1):71-81. PMID: 22929164. https://doi.org/10.1017/s1041610212001421
- 225. Di Florio A, Putnam K, Altemus M, et al. The impact of education, country, race and ethnicity on the self-report of postpartum depression using the Edinburgh Postnatal Depression Scale. Psychol Med. 2017;47(5):787-99. PMID: 27866476. https://doi.org/10.1017/s0033291716002087
- 226. Parkerson HA, Thibodeau MA, Brandt CP, et al. Cultural-based biases of the GAD-7. Journal of Anxiety Disorders. 2015;31:38-42. http://dx.doi.org/10.1016/j.janxdis.2015.01.005
- 227. Stockdale SE, Lagomasino IT, Siddique J, et al. Racial and ethnic disparities in detection and treatment of depression and anxiety among psychiatric and primary health care visits, 1995-2005. Med Care. 2008;46(7):668-77. PMID: 18580385 https://dx.doi.org/10.1097/MLR.0b013e3181789496
- 228. Coyne JC, Marcus SC. Health disparities in care for depression possibly obscured by the clinical significance criterion. Am J Psychiatry. 2006;163(9):1577-9. PMID: 16946183. https://doi.org/10.1176/ajp.2006.163.9.1577
- 229. Breslau J, Javaras KN, Blacker D, et al. Differential item functioning between ethnic groups in the epidemiological assessment of depression. J Nerv Ment Dis. 2008;196(4):297-306. PMID: 18414124. https://doi.org/10.1097/NMD.0b013e31816a490e
- 230. Olbert CM, Nagendra A, Buck B. Meta-analysis of Black vs. White racial disparity in schizophrenia diagnosis in the United States: Do structured assessments attenuate racial disparities? J Abnorm Psychol. 2018;127(1):104-15. PMID: 29094963. https://dx.doi.org/10.1037/abn0000309
- 231. Strakowski SM, Keck PE, Jr., Arnold LM, et al. Ethnicity and diagnosis in patients with affective disorders. The Journal of clinical psychiatry. 2003;64(7):747-54. PMID: 12934973. https://dx.doi.org/10.4088/jcp.v64n0702
- 232. Strakowski SM, Hawkins JM, Keck PE, Jr., et al. The effects of race and information variance on disagreement between psychiatric emergency service and research diagnoses in first-episode psychosis. The Journal of clinical psychiatry. 1997;58(10):457-63; quiz 64-5. PMID: 9375599. https://dx.doi.org/10.4088/jcp.v58n1010a
- 233. Eack SM, Bahorik AL, Newhill CE, et al. Interviewer-perceived honesty as a mediator of racial disparities in the diagnosis of schizophrenia. Psychiatr Serv. 2012;63(9):875-80. PMID: 22751938. https://doi.org/10.1176/appi.ps.201100388
- 234. Londono Tobon A, Flores JM, Taylor JH, et al. Racial Implicit Associations in Psychiatric Diagnosis, Treatment, and Compliance Expectations. Acad Psychiatry. 2021;45(1):23-33. PMID: 33438155. https://doi.org/10.1007/s40596-020-01370-2
- 235. Coker TR, Elliott MN, Toomey SL, et al. Racial and Ethnic Disparities in ADHD Diagnosis and Treatment. Pediatrics. 2016;138(3). PMID: 27553219. https://doi.org/10.1542/peds.2016-0407
- 236. Substance Abuse and Mental Health Services Administration. Racial/Ethnic Differences in Mental Health Service Use among Adults. Rockville, MD: 2015.

- 237. Hines AL, Cooper LA, Shi L. Racial and ethnic differences in mental healthcare utilization consistent with potentially effective care: The role of patient preferences. General hospital psychiatry. 2017;46:14-9. PMID: 28622809. https://dx.doi.org/10.1016/j.genhosppsych.2017.02.002
- 238. Coleman KJ, Stewart C, Waitzfelder BE, et al. Racial-Ethnic Differences in Psychiatric Diagnoses and Treatment Across 11 Health Care Systems in the Mental Health Research Network. Psychiatr Serv. 2016;67(7):749-57. PMID: 27079987. https://dx.doi.org/10.1176/appi.ps.201500217
- 239. Cook BL, Trinh NH, Li Z, et al. Trends in Racial-Ethnic Disparities in Access to Mental Health Care, 2004-2012. Psychiatr Serv. 2017;68(1):9-16. PMID: 27476805. https://doi.org/10.1176/appi.ps.201500453
- 240. Bishop TF, Press MJ, Keyhani S, et al. Acceptance of insurance by psychiatrists and the implications for access to mental health care. JAMA Psychiatry. 2014;71(2):176-81. PMID: 24337499. https://doi.org/10.1001/jamapsychiatry.2013.2862
- 241. Fortuna LR, Alegria M, Gao S. Retention in depression treatment among ethnic and racial minority groups in the United States. Depress Anxiety. 2010;27(5):485-94. PMID: 20336808. https://doi.org/10.1002/da.20685
- 242. Jonassaint CR, Belnap BH, Huang Y, et al. Racial Differences in the Effectiveness of Internet-Delivered Mental Health Care. Journal of general internal medicine. 2020;35(2):490-7. PMID: 31745855. https://dx.doi.org/10.1007/s11606-019-05542-1
- 243. Rathod S, Gega L, Degnan A, et al. The current status of culturally adapted mental health interventions: a practice-focused review of meta-analyses. Neuropsychiatr Dis Treat. 2018;14:165-78. PMID: 29379289. https://doi.org/10.2147/ndt.S138430
- 244. Arundell L-L, Barnett P, Buckman JEJ, et al. The effectiveness of adapted psychological interventions for people from ethnic minority groups: A systematic review and conceptual typology. Clin Psychol Rev. 2021;88:102063. https://doi.org/10.1016/j.cpr.2021.102063
- 245. Alegría M, Alvarez K, Ishikawa RZ, et al. Removing Obstacles To Eliminating Racial And Ethnic Disparities In Behavioral Health Care. Health Aff (Millwood). 2016;35(6):991-9. PMID: 27269014. https://doi.org/10.1377/hlthaff.2016.0029
- 246. American Psychological Association. Health Care Reform: Disparities in Mental Health Status and Mental Health Care. WA, DC: American Psychological Association; 2021.