Evidence Synthesis

Number 172

Interventions to Prevent Perinatal Depression: A Systematic Evidence Review for the U.S. Preventive Services Task Force

Prepared for:

Agency for Healthcare Research and Quality U.S. Department of Health and Human Services 5600 Fishers Lane Rockville, MD 20857 www.ahrq.gov

Contract No. HHSA-290-2015-000017-I-EPC5, Task Order No. 3

Prepared by:

Kaiser Permanente Research Affiliates Evidence-based Practice Center Kaiser Permanente Center for Health Research Portland, OR

Investigators:

Elizabeth O'Connor, PhD Caitlyn A. Senger, MPH Michelle Henninger, PhD Bradley N. Gaynes, MD, MPH Erin Coppola, MPH Meghan Soulsby Weyrich, MPH

AHRQ Publication No. 18-05243-EF-1 February 2019

This report is based on research conducted by the Kaiser Permanente Research Affiliates Evidence-based Practice Center (EPC) under contract to the Agency for Healthcare Research and Quality (AHRQ), Rockville, MD (Contract No. HHSA-290-2015-000017-I-EPC5, Task Order No. 3). The findings and conclusions in this document are those of the authors, who are responsible for its contents, and do not necessarily represent the views of AHRQ. Therefore, no statement in this report should be construed as an official position of AHRQ or of the U.S. Department of Health and Human Services.

The information in this report is intended to help health care decisionmakers—patients and clinicians, health system leaders, and policymakers, among others—make well-informed decisions and thereby improve the quality of health care services. This report is not intended to be a substitute for the application of clinical judgment. Anyone who makes decisions concerning the provision of clinical care should consider this report in the same way as any medical reference and in conjunction with all other pertinent information (i.e., in the context of available resources and circumstances presented by individual patients).

This report may be used, in whole or in part, as the basis for development of clinical practice guidelines and other quality enhancement tools, or as a basis for reimbursement and coverage policies. AHRQ or U.S. Department of Health and Human Services endorsement of such derivative products may not be stated or implied.

None of the investigators have any affiliations or financial involvement that conflicts with the material presented in this report.

Acknowledgments

The authors gratefully acknowledge the following individuals for their contributions to this project: Elisabeth Kato, MD, and Justin Mills, MD, MPH, at AHRQ; current and former members of the U.S. Preventive Services Task Force who contributed to topic deliberations; Drs. Sherryl Goodman, Michael O'Hara, Barbara Yawn, and Susan Kornstein for their content expertise and review of the draft report; Brittany U. Carter, DSc, MPH, for her assistance with scoping; and Smyth Lai, MLS, and Katherine Essick, BS, at the Kaiser Permanente Center for Health Research for technical and editorial assistance.

Suggested Citation

O'Connor EA, Senger CA, Henninger M, Gaynes BN, Coppola E, Soulsby Weyrich M. Interventions to Prevent Perinatal Depression: A Systematic Evidence Review for the U.S. Preventive Services Task Force. Evidence Synthesis No. 172. AHRQ Publication No. 18-05243-EF-1. Rockville, MD: Agency for Healthcare Research and Quality; 2019.

Structured Abstract

Importance: Depression during pregnancy and postpartum is relatively common and can have negative effects on the child as well as the mother.

Objective: To systematically review the benefits and harms of primary care-relevant interventions to prevent perinatal depression (i.e., depression during pregnancy and postpartum depression) to inform the United States Preventive Services Task Force.

Data Sources: MEDLINE, PubMED (for publisher-supplied records only), PsycINFO, and the Cochrane Central Register of Controlled Trials; references of relevant publications, government Web sites.

Study Selection: English-language controlled trials of interventions to prevent perinatal depression in general populations of pregnant and postpartum individuals (up to 1 year) or in those at increased risk of perinatal depression. We included trials of behavior-based interventions, including those targeting a health system or providers, as well as those examining antidepressants and dietary supplements.

Data Extraction and Synthesis: Two investigators independently reviewed abstracts and full-text articles, then we extracted data from studies rated as fair- and good-quality, based on predetermined criteria. Random-effects meta-analysis was used to estimate the benefits of the interventions. Strength-of-evidence ratings were made based on consistency, precision, study quality, and evidence of reporting bias, taking into account the size of the evidence base and other noted limitations.

Results: We identified 50 trials (N=22,385) that met our inclusion criteria. Counseling interventions were the most widely studied interventions; they reduced the likelihood of the onset of perinatal depression by 39 percent (pooled risk ratio [RR]=0.61 [95% confidence interval (CI), 0.47 to 0.78], k=17, n=3094, I²=39%) and showed a 1.5-point greater reduction in depression symptom levels than control conditions (weight mean difference in change between groups (WMD)= -1.51 [95% CI -2.84 to -0.18], k=14, n=1367, $I^2=61\%$). The absolute reduction in the risk of perinatal depression was highly variable across studies (range 1.3% greater reduction in the control group to 31.8% greater reduction in the intervention group), due to both variability in population differences in outcome measures reported. Two specific counseling approaches were studied in four or more separate trials in the United States, targeting high-risk women and including a substantial proportion of Black and Latina participants: the "Mothers and Babies" course, based on cognitive-behavioral therapy, and an interpersonal therapy-based approach developed by Zlotnick and colleagues, "Reach Out, Stand Strong, Essentials for new mothers" (ROSE). Pooled effects for these interventions were even larger than the overall pooled results for counseling interventions, but with overlapping confidence intervals. Health system and physical activity interventions showed similar pooled effects to the counseling interventions, but the effects were not statistically significant. In addition, none of the three health system interventions were conducted in the United States and applicability of the interventions to the United States was limited. Some other types of behavior-based interventions showed promising results (e.g., physical activity, peer counseling); however, few showed statistically significant

group differences and even fewer have been replicated. None of the behavior-based interventions reported on harms directly, but the other reported outcomes did not suggest a risk of increased harm. In two studies of prophylactic use of antidepressants initiated immediately after childbirth, sertraline showed a statistically significant benefit at 20 weeks postpartum in one very small study (n analyzed=22), but with an increased risk of side effects to the mother. There was no benefit of nortriptyline use. Two trials each found that that debriefing interventions and omega-3 fatty acids (particularly docosahexaenoic acid [DHA]) are not effective in preventing perinatal depression.

Conclusion: Counseling interventions can be effective in preventing perinatal depression, although most evidence was limited to persons at increased risk for perinatal depression. A variety of other intervention approaches provided some evidence of effectiveness but lacked a robust evidence base and need further research.

Table of Contents

Chapter 1. Introduction	1
Condition Definition	1
Prevalence of Perinatal Depression	1
Burden of Perinatal Depression	2
Risk Factors and Etiology for Perinatal Depression	2
Interventions to Prevent Perinatal Depression	
Current Clinical Practice and USPSTF Recommendations	4
Chapter 2. Methods	5
Scope and Purpose	
Key Questions and Analytic Framework	
Data Sources and Searches	5
Study Selection	
Quality Assessment and Data Abstraction	
Data Synthesis and Analysis	
Grading the Strength of the Body of Evidence	
Expert Review and Public Comment	
USPSTF Involvement	10
Chapter 3. Results	11
Literature Search	
Summary of Results	
Key Question 1. Do Interventions to Prevent Perinatal Depression Improve Heal	th Outcomes
in Pregnant or Postpartum Women or Their Children?	
Key Question 1a. In Trials That Limit Enrollment to High-Risk Women, How A	
Identified as Being at High-Risk of Developing Perinatal Depression?	
Included Trials	
Overall Findings, Combining All Intervention Types	
Results by Intervention Type	
Key Question 2. What Harms Are Associated With Interventions to Prevent Peri	
Depression in Pregnant or Postpartum Women?	
Chapter 4. Discussion	
Summary of Evidence	
Comparison With Other Reviews	
Harms and Acceptability of Behavior-Based Interventions	
Effect of Intervention Timing	
Identification of Persons at Increased Risk of Perinatal Depression	
Interventions for Perinatal Depression	
Limitations of the Review	
Limitations of the Evidence and Future Research Needs	
Conclusion	
References	35

Figures

Figure 1. Forest Plot of Depression Incidence, Prevalence, or Exceeding a Symptom Cut-Off, Sorted by Followup Time

Figure 2. Summary of Pooled Effects by Intervention Type and for Subgroup and Sensitivity Analyses

Figure 3. Forest Plot of Depression Incidence, Prevalence, or Exceeding a Symptom Cut-Off for Counseling, Health System, and Physical Activity Interventions, Sorted by Followup Time

Figure 4. Forest Plot of Depression Incidence, Prevalence, or Exceeding a Symptom Cut-Off for Other Behavior-Based Interventions, Sorted by Followup Time

Figure 5. Forest Plot of Depression Incidence, Prevalence, or Exceeding a Symptom Cut-Off for Antidepressants and Supplements, Sorted by Followup Time

Figure 6. Forest Plot of Depression Symptom Scores, Grouped by Intervention Type

Figure 7. Funnel Plot for Dichotomous Depression Outcome (Any Incidence, Prevalence, and Exceeding Symptom Scale Cut-Off)

Figure 8. Forest Plot of Anxiety and Stress Scale Scores for Counseling Intervention Trials

Tables

Table 1. Characteristics of Included Studies, by Intervention Type

Table 2. Summary of Study Characteristics, by Intervention Type

Table 3. Summary of Intervention Characteristics, by Intervention Type

Table 4. Meta-Analysis Results Summary

Table 5. Strength of Evidence Among 50 Included Trials (N=22,385), by Intervention Type

Table 6. Number Needed to Treat to Avoid One Case of Perinatal Depression for Counseling Interventions, Across Three Levels of Risk

Appendixes

Appendix A. Detailed Methods

Appendix B. Antidepressant and FDA Pregnancy Categories

Appendix C. Included Studies

Appendix D. Excluded Studies

Appendix E. Additional Figures

Appendix F. Additional Evidence Tables

Appendix G. Depression Symptom Severity Scales

Appendix H. Accuracy of Screening Instruments to Predict Perinatal Depression

Appendix I. Ongoing Studies

Chapter 1. Introduction

Condition Definition

We define perinatal depression (PND) as the occurrence of a depressive disorder during pregnancy or following childbirth, consistent with the use of the "with peripartum onset" modifier for depressive disorders in the Diagnostic and Statistical Manual of Mental Disorders (DSM)-5 (onset during pregnancy or within 4 weeks after delivery), but expanding timeframe for postpartum onset up to one year. Depressive disorders include major depressive disorder and persistent depressive disorder (formerly called dysthymia), among others, and symptoms include loss of interest and energy, depressed mood, fluctuations in sleep or eating patterns, reduced ability to think or concentrate, feelings of worthlessness, and recurrent suicidal ideation. The symptoms of depressed mood or loss of interest are required and must be present for a minimum of 2 weeks to assign a diagnosis of major depressive disorder. PND should not be confused with the less severe "postpartum blues," which is a commonly experienced, transient mood disturbance consisting of crying, irritability, fatigue, and anxiety usually resolving within the 10 days following delivery.

Prevalence of Perinatal Depression

Depression, in general, is a common mental health disorder in the United States. In 2016, 6.7 percent of adults in the United States ages 18 years or older had experienced at least one major depressive episode in the previous year.^{5,6} The estimated prevalence of depression among pregnant and postpartum women was 9.1 and 10.2 percent, respectively, according to the 2004 to 2005 National Epidemiology Survey on Alcohol and Related Conditions. A 2015 literature review identified three relatively recent studies reporting prevalence of major depressive disorder in postpartum women in the United States; estimates ranged from 8.9 percent in the first month postpartum to 14.9 percent at any point in the first year postpartum.⁸ Further, a recent analysis of the 2012 Pregnancy Risk Assessment Monitoring System (PRAMS) survey found that 11.5 percent of new mothers self-reported postpartum depressive symptoms ("always" or "often" feeling down, depressed, or hopeless, or having little interest in doing things). The subgroups with the highest rates across a number of categories are: women who were aged 19 years or younger (18.3%, vs. 6.8% to 11.5% among age 20 and older), American Indian/Alaska Natives (17.5%, vs. 8.6% to 14.0% for other race/ethnic groups), those with less than 12 years of education (13.4%, vs. 8.0% with more than 12 years of education), unmarried women (12.7%, vs. 11.5% in married women), and those with six to 13 stressful life events in the previous 12 months (24.2%, vs. 8.0% to 14.4% with 0-5 events). A separate cohort study found that 42% of women who reported mood symptoms at 3 months postpartum had also experienced mood symptoms during pregnancy, suggesting that onset during pregnancy is fairly common, among those with postpartum symptoms.¹⁰

Burden of Perinatal Depression

It is well established that depression during the postpartum period can have negative effects on the mother and child. Although acts of harming oneself or others during PND remain rare, depression increases the risk of suicide and suicidal ideation among postpartum women, ¹¹ and depressed mothers have reported more thoughts of harming their infants than nondepressed mothers. 12 A 2000 meta-analysis of 46 observational studies found women with PND exhibited significantly higher levels of negative maternal behaviors (i.e., negative maternal affect and hostile/coercive behaviors) and disengagement from their infants than nondepressed mothers.¹³ They were also more likely to exhibit significantly lower levels of positive maternal behaviors (e.g., play, praise). ¹³ An earlier meta-analysis of 19 studies also found PND to have a statistically significant negative effect on maternal interactive behavior, infant interactive behavior and dyadic interactive behavior.¹⁴ In addition, depression during pregnancy increases the risk of preterm birth and small-for-gestational-age, and may also increase the risk of low birthweight. 15 A cohort study in Brazil that interviewed 4231 women during pregnancy and 3 months postpartum found that, at age six, their children were at increased risk of psychiatric disorders, both among those who reported symptoms of anxiety and depression during pregnancy (19.8% versus 11.1% for women without symptoms) and postpartum (21.7% versus 10.8%). ¹⁰ Results remained statistically significant even when controlling for mood symptoms during the other phase, suggesting depression during pregnancy and the postpartum phase each may be independently detrimental to the child's future mental health.

Postpartum depression can negatively affect children's health and development. Among 5,565 families enrolled in the Healthy Steps for Young Children, 17.8 percent of mothers reported depressive symptoms during the first 2 to 4 months of delivery. ¹⁶ Their infants received fewer preventive health services (e.g., vaccinations) than infants of nondepressed mothers. ¹⁶ Additionally, a recent analysis of the PRAMS survey found that women with postpartum depression are at risk for early breastfeeding cessation compared with mothers without depressive symptoms. ¹⁷ Depressed mothers are also more likely to engage in smoking and not place their children in car seats as frequently. ¹⁸

Risk Factors and Etiology for Perinatal Depression

There are a multitude of risk factors thought to be associated with the development of PND. These can include a past history of depression, ¹⁹⁻²² history of physical or sexual abuse, ²⁰ unplanned/unwanted pregnancy, ²³ stressful life events, ^{9, 20, 24} lack of social and financial support, ^{20, 21, 23} intimate partner violence, ^{25, 26} pregestational or gestational diabetes, ²⁷ and complications during pregnancy (e.g., hyperemesis, premature contractions). ²⁸ Additionally, low socioeconomic status, lack of social support, and bearing children during adolescence have been shown to increase women's risk of developing PND after delivery. ²⁹ Genetic factors are also suspected to contribute to women's risk of developing PND, a hypothesis that has been supported by recent epidemiological studies conducted within families, although more research is needed to make firm conclusions. ^{4, 30, 31}

The causes of PND are likely multifactorial and include social, psychological, biological, and

genetic factors. Genetic influence is supported by epidemiological studies conducted among families. ^{4,30} A 2006 study conducted in the United Kingdom evaluated 44 pairs of sisters who had a history of unipolar depression and found that among those pairs in which one sister had been diagnosed with PND according to DSM-IV, 42 percent of the other sisters developed PND as well. ³² For those who did not have a sister who experienced PND, the rate of PND diagnosis was only 15 percent (p=0.01). Additionally, a study of a subset of 328 women of childbearing age who were part of the Genetics of Recurrent Early-Onset Depression data set with at least one sibling who was also part of the data set showed similar results. They found that diagnosis of PND in one sibling was associated with a significantly increased risk of a diagnosis of PND in the other sibling (odds ratio [OR], 3.96 [95% confidence interval (CI), 1.51 to 10.42; p=0.005]). ³¹ These studies, however, have limitations in their design, including relying on retrospective oral report or chart review, failing to control for comorbid psychiatric illnesses, and a failure to evaluate possible confounding of environmental factors. ³⁰ This has highlighted the importance of assessing the role of well-defined genetic markers in the development of PND.

Because hormones have long been suspected of contributing to the onset of PND, research into genes involved in the regulation or uptake of hormones has substantially increased. Two types of genes—estrogen receptor genes and genes involved in the synthesis or metabolism of the brain monoamines dopamine and serotonin—have been of particular interest to researchers. ^{30, 33, 34} In addition, dysregulation in hormones during the peripartum period has long been suspected of contributing to the onset of PND. Oxytocin and the hormones involved in the regulation of the hypothalamic-pituitary-adrenal (HPA) axis, namely estrogen, progesterone, and corticotropin-releasing hormone, have garnered interest, ^{4, 29, 35, 36} but more research needs to be done to confirm this relationship.

Interventions to Prevent Perinatal Depression

A variety of counseling and pharmacologic interventions are available to treat PND,³⁷ and due to their effectiveness, some have been proposed and evaluated as a method to target the prevention of PND when applied during pregnancy or in the immediate postpartum period (within 12 weeks). Counseling interventions to prevent PND include professionally based home visitation to provide emotional support or counseling (and sometimes including practical house- and childcare support as well), ³⁸ peer support by women who have previously experienced PND, ³⁹ cognitive behavioral therapy (CBT), 40 interpersonal psychotherapy, 41, 42 nondirective counseling (focused on listening and support rather than giving advice), and debriefing (talking about the childbirth experience and its emotional/psychological impact on the women). 43, 44 Pharmacologic interventions include first- and second-generation antidepressants (Appendix B)^{45, 46} and hormonal therapy^{47, 48} administered during pregnancy or immediately after delivery; however, because of the potential harms of fetal, neonatal, or infant exposure to medications, studies on their use has been limited among pregnant and postpartum persons. Various complementary and alternative therapies have also been evaluated to prevent PND including hypnosis⁴⁹ and dietary supplements (e.g., omega-3 fatty acids, ^{50, 51}). Healthy lifestyle interventions such as increasing exercise during and after pregnancy have also been evaluated, as well as pre- and postnatal education classes to prepare mothers and fathers for parenthood. 52-55 The interventions may target specific subpopulations such as those who are at an increased risk for PND (e.g.,

adolescents, persons with a history of depression or PND)¹ and may vary by setting, intensity, format (e.g., group-based), delivery (e.g., web-based, telephone-based), and interventionist (e.g., midwife, psychologist).

Current Clinical Practice and USPSTF Recommendations

There are no current guidelines on how to prevent PND, and no prior U.S. Preventive Services Task Force (USPSTF) recommendation on this topic. In 2015, the USPSTF recommended screening for depression in the general adult population including pregnant and postpartum women, and said screening should be implemented with adequate systems in place to ensure accurate diagnosis, effective treatment, and appropriate followup (B recommendation). The USPSTF concluded with at least moderate certainty that there is a moderate net benefit to screening for depression in pregnant and postpartum women who receive care in clinical practices that have cognitive behavioral therapy or other evidence-based counseling available after screening. Other guidelines on the topic of PND similarly focus specifically on screening and treatment of PND, not primary prevention. We found no studies that provided information about what approaches are used in real-life clinical practice for preventing PND, and likely include some combination of close monitoring, referral to a counselor or social worker, and prophylactic use of antidepressants (particularly in individuals who stopped taking antidepressants during pregnancy but were experiencing symptoms), and likely varies substantially.

Chapter 2. Methods

Scope and Purpose

This report will be used by the USPSTF to support a new recommendation on "Interventions to Prevent Perinatal Depression."

Key Questions and Analytic Framework

In consultation with members of the USPSTF, we developed an analytic framework (**Appendix A Figure 1**) and two Key Questions (KQs) to guide our review.

- 1. Do interventions to prevent perinatal depression improve health outcomes in pregnant or postpartum women or their children?
 - a. In trials that limit enrollment to high-risk women, how are participants identified as being at high risk of developing perinatal depression?
- 2. What harms are associated with interventions to prevent perinatal depression in pregnant or postpartum women?

Data Sources and Searches

We identified two existing systematic reviews with fair to good search strategies and inclusion criteria that were at least as inclusive as ours. ^{59, 60} We evaluated all articles included in either of these reviews for inclusion in the current review. We developed a search strategy designed to capture studies of interventions to prevent PND published 12 months prior to the end of the search window for these reviews (**Appendix A**). We then searched the following databases for relevant English-language literature published between January 1, 2012, and February 6, 2018: MEDLINE, PubMED (for publisher-supplied records only), PsycINFO, and the Cochrane Central Register of Controlled Trials. A research librarian developed and executed the search, which was peer-reviewed by a second research librarian.

In addition, we examined the reference lists of other previously published reviews, meta-analyses, and primary studies to identify additional potential studies for inclusion. We supplemented our searches with suggestions from experts and articles identified through news and table-of-contents alerts. We also searched ClinicalTrials.gov (https://ClinicalTrials.gov/) for ongoing trials. We imported the literature from these sources directly into EndNote® X7 (Thomson Reuters, New York, NY).

Study Selection

We developed specific inclusion criteria to guide our study selection (**Appendix A Table 1**). For the key question addressing benefits of interventions (KQ1), we included English-language

randomized controlled trials (RCTs, including cluster randomized trials) and nonrandomized controlled trials that included a usual care, no intervention, minimal control, attention control comparison group, or placebo for medication trials, and followed participants for at least 6 weeks. For KQ2 (harms of interventions) we included RCTs, nonrandomized controlled clinical trials, systematic reviews, and large comparative cohort studies for harms of antidepressant use only; there was no minimum followup requirement for studies of harms. For harms of antidepressants, we only included harms of agents with evidence on efficacy (i.e., agents addressed in KQ1 trials). We excluded prospective and retrospective cohort studies, case control studies, time series studies, before-after studies with no comparison group, cross-sectional studies, case studies, case series, and editorials/commentaries.

For both key questions, we included studies conducted among pregnant individuals and mothers up to a maximum of 1 year postpartum. Studies may have targeted those with mental health symptoms or disorders; however, we excluded studies limited to perinatal persons currently experiencing or being treated for a depressive episode (since the focus of this review is on *prevention* of depression) and studies limited to those with psychotic or developmental disorders (e.g., schizophrenia, pervasive development disorder). In addition, we excluded studies limited to persons with a medical condition (e.g., HIV/AIDS), those limited to spouses or domestic partners, and those limited to persons in institutions (e.g., psychiatric inpatients, prison inmates) or long-term care or residential facilities. We included studies that contained mixed populations that may have included a subset of these types of participants; however, we required that the number not exceed 50 percent of the total population to be considered for inclusion.

We required that studies have a primary or secondary aim to prevent PND. We included the following interventions: counseling (e.g., CBT, interpersonal therapy [IPT], nondirective counseling, debriefing), psychoeducation, or other supportive interventions (e.g., peer mentoring, support group); care delivery models targeting improved mental health outcomes; prophylactic use of antidepressants (i.e., tricyclic antidepressants and monoamine oxidase inhibitors, selective serotonin reuptake inhibitors, selective norepinephrine reuptake inhibitors, dopamine reuptake inhibitors, 5-HT_{2A} receptor antagonists, serotonin reuptake inhibitors, tetracyclic antidepressants); widely available physical activity or complementary and alternative therapies (i.e., massage, acupuncture, hypnosis, light exposure, yoga); and hormonal therapy (e.g., estrogen, oxytocin, thyroxine). For pharmacotherapy harms, we planned to examine only harms of medications with any evidence to support their use for prevention of PND, and only during the phase (pregnancy or postpartum) in which the evidence lay. Sertraline use during the postpartum period was the only medication we identified with evidence of possible benefit. In addition, we excluded interventions comprised of general parenting education without a mental health component (e.g., prenatal or infant care classes).

Depression diagnosis or symptoms were a required outcome for included studies. Depression diagnosis is determined through a clinical interview, typically using standardized instruments such as the Composite International Diagnostic Interview. Depressive symptoms are measured using a wide variety of instruments which may be developed for general adult populations (e.g., the Center for Epidemiological Studies Depression Scale [CES-D]⁶²) or specifically for use in perinatal women (e.g., the Edinburgh Postnatal Depression Scale [EPDS]⁶³) We also abstracted other maternal health outcomes (e.g., suicide-related variables, health-related quality of life,

breastfeeding, functioning), infant/child outcomes (e.g., neglect or abuse; physical, social, emotional, and behavioral development; attachment), birth outcomes (preterm birth, low birth weight, preeclampsia), and harms (e.g., number of adverse events). . See **Appendix A Table 1** for a detailed list of outcomes that were abstracted. We included relevant outcomes reported at least 6 weeks after the baseline assessment or intervention initiation, although for harms we considered outcomes reported any time after the intervention was initiated.

We included interventions that were conducted in or recruited from primary care or a health care system or that could be implemented in or referred from primary care. This included intervention taking place in primary care clinics; prenatal clinics; obstetrics/gynecology clinics; pediatrics; family planning clinics; military health clinics; school-based health clinics; mental health clinics; and research clinics/offices, homes, or other community settings, including electronic or computer-based interventions. We excluded studies conducted in correctional facilities, school classrooms, worksites, and emergency departments. Trials had to be conducted in countries ranked as having "very high" human development according to the World Health Organization. 64

Two reviewers independently reviewed titles and abstracts for potential inclusion, then two reviewers reviewed the full-text articles. Discrepancies were resolved via discussion and third-party consultation as needed. Title, abstract, and full-text review were conducted in DistillerSR (Evidence Partners, Ottawa, Canada).

Quality Assessment and Data Abstraction

Two reviewers applied USPSTF design-specific criteria (**Appendix A Table 2**)⁶⁵ to assess the methodological quality of all eligible studies. We assigned each study a quality rating of "good," "fair," or "poor." Discordant quality ratings were resolved by discussion or by a third reviewer and adjudicated as needed. Studies rated as "poor" quality were excluded from the review.

Good-quality studies were those that met all or nearly all of the specified quality criteria (e.g., comparable groups were assembled initially and maintained throughout the study, followup was 90% or higher, assessment procedures were described and blinded if they involved direct interview, randomization methods were described, allocation was concealed), whereas fair-quality studies did not meet all these criteria but did not have serious threats to their internal validity related to the design, execution, or reporting of the study. Intervention studies rated as poor quality generally had several important limitations, including at least one of the following risks of bias: very high attrition (generally >40%), differential attrition between intervention arms (generally >20%); lack of baseline comparability between groups without adjustment; or problematic issues in trial conduct, analysis, or reporting of results (e.g., possible selective reporting; inappropriate exclusion of participants from analyses; questionable validity of allocation or assessment procedures).

For all of the included studies, one reviewer extracted key elements into standardized abstraction forms in DistillerSR (Evidence Partners, Ottawa, Canada), and a second reviewer checked the data for accuracy. For each study, we abstracted general characteristics of the study (e.g., author, year, study design), clinical and demographic characteristics of the sample and setting (e.g., age,

race/ethnicity, baseline clinical characteristics, setting, country), intervention characteristics, and results. For intervention characteristics of trials, we abstracted detailed information including setting, timing of the intervention (during pregnancy, postpartum period, or both), mode of delivery (i.e., in-person, telephone, electronic, or print); therapeutic or intervention approach (e.g., cognitive behavioral therapy, interpersonal therapy), duration, number, and length of sessions; providers and provider training; and adherence. We estimated the planned hours of contact based on the number and length of contacts.

Data Synthesis and Analysis

We created summary tables showing study, population, intervention characteristics, and outcomes for qualitative evidence synthesis. Studies were examined overall and grouped according to intervention type: counseling (teaching skills designed to improve mood or function or employing therapeutic elements through contact with a counselor or facilitator), health system, physical activity, education (without counseling, extensive skills practice, or other supportive interventions), support (without counseling or skill-building), infant sleep (promoting infant sleep through such interventions as regular nap and bedtimes, teaching infants to fall asleep independently, reducing night-time feedings), debriefing (exploring the events and emotions of the birth experience, with a counselor providing normalization and education), other behavior-based approaches, antidepressants, and supplements. We used these tables along with forest plots of results to examine data for consistency, precision, and the relationship of effect size with key potential modifiers such as intervention type, population selection, followup timepoint, and publication date.

The intervention categories were developed post hoc, and some trials were difficult to categorize and could possibly have fit into more than one category. We chose the one that appeared to have the best fit. For example, one trial involved home visitors in the United Kingdom with special training in systematic assessment of depressive symptoms; establishing warm, therapeutic relationships; and in one of two counseling approaches to treat those who develop postpartum depression. 66 This trial reported results separately for the women who had developed postpartum depression in the first six weeks postpartum (so should have received counseling from the home visitors) and those who did not. We only abstracted results for the subset who had not developed postpartum depression, therefore the intervention received by these women was really limited to the specialized training of the home visitors to have increased awareness, sensitivity to, and systematic screening of depression in their clients, which we felt was more akin to a system-level intervention than a counseling intervention. On the other hand, two other U.K.-based interventions also involved home visitors, one that trained home visitors to provide monthly "supportive listening visits" for a year⁶⁷ and another involving case management by lay pregnancy workers that included provision of support and advice. ⁶⁸ These latter interventions seemed to emphasize the direct supportive contact rather than screening and general training, so were categorized as supportive interventions.

Due to its clinical utility, we selected depression status as our primary outcome. Most trials reported a related dichotomous depression outcome: cumulative incidence of depression (cases accumulated over a period of time, based on a diagnostic interview), prevalence (cases at a

particular timepoint, based on a diagnostic interview), or the proportion scoring above a cutoff on a symptom severity scale. Since most trials excluded women with depression or high symptom levels at baseline, we assumed that most cases of depression identified after the start of the study would be new-onset cases, but not necessary first-onset, since many women had previous episodes of depression.

We ran random-effects models on both the main outcome (depression status, analyzing relative risks) and continuous measures of depression symptom severity (analyzing both standardized and unstandardized mean difference in change between groups), both overall and separately for counseling, health system, physical activity, antidepressant, and omega-3 fatty acid interventions. When studies reported more than one dichotomous outcome, we selected cumulative incidence for analysis if it was available, then prevalence if cumulative incidence was not available. When studies reported more than one continuous outcome, we preferentially selected the EPDS if it was available.

We used the DerSimonian and Laird (DL) model for pooling. In addition, because the DL method is prone to insufficient coverage of the full 95 percent confidence intervals when the number of studies is small or statistical heterogeneity is high, we also ran restricted maximum likelihood (REML) models with the Knapp-Hartung correction for small samples when pooling fewer than 10 trials and the DL model showed a statistically significant effect. For the full body of evidence, we generated a funnel plot and ran Egger's test to explore small study effects, which can be an related to publication bias.⁶⁹ Additionally, we conducted meta-regression and subgroup analyses to explore factors that were associated with effect size for the dichotomous depression status outcome. Meta-regressions were run for the full body of evidence (combining all intervention types) and dropping interventions with evidence of no effect (omega-3 fatty acids, debriefing). We used Stata version 15.1 (StataCorp LP, College Station, TX) for all analyses.

Grading the Strength of the Body of Evidence

We graded the strength of the overall body of evidence for each key question. We adapted the Evidence-based Practice Center approach, which is based on a system developed by the Grading of Recommendations Assessment, Development and Evaluation (GRADE) Working Group. Our method explicitly addresses four of the five Evidence-based Practice Center-required domains: consistency (similarity of effect direction and size), precision (degree of certainty around an estimate), reporting bias (potential for bias related to publication, selective outcome reporting, or selective analysis reporting), and study quality (i.e., study limitations). We did not address the fifth required domain—directness—as it is implied in the structure of the key questions (i.e., pertains to whether the evidence links the interventions directly to a health outcome).

Consistency was rated as reasonably consistent, inconsistent, or not applicable (e.g., single study). Precision was rated as reasonably precise, imprecise, or not applicable (e.g., no evidence). Reporting bias was rated as suspected, undetected, or not applicable (e.g., when there was insufficient evidence for a particular outcome). Study quality reflects the quality ratings of the individual trials and indicates the degree to which the included studies for a given outcome

have a high likelihood of adequate protection against bias. The body of evidence limitations field highlights important restrictions in answering the overall key question (e.g., lack of replication of interventions, nonreporting of outcomes important to patients).

We graded the overall strength of evidence as high, moderate, or low. "High" indicates high confidence that the evidence reflects the true effect and that further research is very unlikely to change our confidence in the estimate of effects. "Moderate" indicates moderate confidence that the evidence reflects the true effect and that further research may change our confidence in the estimate of effect and may change the estimate. "Low" indicates low confidence that the evidence reflects the true effect and that further research is likely to change our confidence in the estimate of effect and to change the estimate. A grade of "insufficient" indicates that evidence is either unavailable or does not permit estimate of an effect. At least two independent reviewers rated the overall strength of evidence for each intervention type. We resolved discrepancies through consensus discussion involving more reviewers.

Expert Review and Public Comment

A draft Research Plan for this review was available for public comment from May 19, 2016 to June 15, 2016. Comments from 33 individuals and organizations were received and resulted in updates to the proposed scope of the review. These updates included expanding the scope of the review to include prevention of depression during pregnancy and updating the terminology to be perinatal depression versus postpartum depression; the inclusion of studies with interventions that are initiated at any point during pregnancy or up to 1 year postpartum, with a minimum followup of 6 weeks or more post-baseline; and broadening the types of interventions that would be considered, as well as, the a priori subpopulations included in the review. The draft version of this report was reviewed by experts and USPSTF Federal Partners and posted for public comment on the USPSTF Web site from August 28, 2018 to September 25, 2018. Comments received during any period were reviewed, considered, and minor changes were made to the report based on these comments (e.g., clarifications, additional content, minor corrections) but no changes were made to the evidence or to our conclusions.

USPSTF Involvement

We worked with seven USPSTF members at key points throughout this review, particularly when determining the scope and methods for this review and developing the Analytic Framework and KQs. After revisions reflecting the public comment period, the USPSTF members approved the final analytic framework, KQs, and inclusion and exclusion criteria. The Agency for Healthcare Research and Quality (AHRQ) funded this review under a contract to support the work of the USPSTF. An AHRQ Medical Officer provided project oversight, reviewed the draft report, and assisted in the external review of the report.

Chapter 3. Results

Literature Search

We reviewed 1036 abstracts and 247 full-text articles (**Appendix A Figure 2**), and included 50 trials (8 good-quality, 42 fair-quality) that reported benefits or harms of an intervention to prevent PND, reported in 64 publications. The lists of included studies and excluded studies (with reasons for exclusion) are available in **Appendix C** and **Appendix D**, respectively.

Summary of Results

We identified 50 trials (N=22,385) that met our inclusion criteria (Table 1; Appendix F Table 1 for alphabetical listing; **Tables 2 and 3** for summary of study and intervention characteristics). Across all intervention types, the risk of PND was reduced by 27 percent (pooled RR=0.73 [95%] CI, 0.64 to 0.82], k=42, n=17,411, $I^2=49\%$, Figure 1 and Table 4), and by an even larger amount when debriefing and omega-3 fatty acid interventions, which had evidence that they were not effective, were excluded (pooled RR=0.69 [95% CI, 0.61 to 0.78], k=38, n=15,003, I²=38%, **Figure 2**). Counseling interventions were the most widely studied approach; they reduced the likelihood of PND by 39 percent (pooled RR=0.61 [95% CI, 0.47 to 0.78], k=17, n=3094, I²=39%, Figure 3, Appendix E Figure 1, Table 4). The absolute reduction in the risk of PND was highly variable across studies, due to both variability in population risk and the fact that some trials reported depression diagnosis while others reported the proportion with high symptom severity scale scores (which may or may not indicate depression diagnosis). Two approaches, the CBT-based "Mothers and Babies" program and an IPT-based ROSE program, were studied in four and five trials, respectively. All nine of these trials were conducted in the United States, targeting high-risk women (e.g., primarily low-income and with a history or of depression or current depression symptoms), including a substantial proportion of Black and Latina participants. Pooled effects for these CBT and IPT interventions were even larger than the overall results for counseling interventions (but with overlapping confidence intervals). Health system and physical activity interventions showed similar pooled effects to the counseling interventions, but pooled effects were not statistically significant when using a method appropriate for pooling small numbers of trials (Figure 3, Appendix E Figure 1, Table 4). In addition, none of the three health system interventions were conducted in the United States, so applicability to the United States may be limited. The three physical activity interventions were also conducted outside the United States and the total number of participants was small (combined n randomized=1200). A few other behavior-based interventions showed promising results; however, few showed statistically significant group differences and even fewer have been replicated (Figure 4 and Appendix E Figure 2). None of the behavior-based interventions reported on harms specifically, but there was no pattern of negative impact across a wide range of outcomes, based on group means. There was evidence that debriefing interventions and omega-3 fatty acids (particularly docosahexaenoic acid [DHA]) are not effective in preventing PND (Figure 5 and Appendix E Figure 3). In two studies of prophylactic use of antidepressants initiated immediately after childbirth, sertraline showed a statistically significant benefit at 20 weeks postpartum in one very small study (n analyzed=22), but with an increased risk of side

effects (e.g., dizziness, drowsiness). There was no benefit of nortriptyline use. Combining all intervention types, larger effects were associated with smaller studies, interventions that explicitly targeted depression, and studies that were limited to women with a history of depression and/or with symptoms of depression at baseline.

Key Question 1. Do Interventions to Prevent Perinatal
Depression Improve Health Outcomes in Pregnant or
Postpartum Women or Their Children?
Key Question 1a. In Trials That Limit Enrollment to High-Risk
Women, How Are Participants Identified as Being at HighRisk of Developing Perinatal Depression?

Included Trials

All 50 included trials (n=22,385 randomized) reported on the benefits of an intervention to prevent PND (i.e., key question 1). See Table 1 (and Appendix F Table 1) for individual study characteristics and Table 2 for summary statistics, overall and by intervention type. Of these, 40 percent (20/50) were conducted in the United States, and most recruited women from primary care or obstetrics and gynecology (OB-GYN) practices (33/50 [66%]) or from other clinical settings (13/50 [26%]) such as in the hospital postdelivery, through electronic medical records, or in clinic/hospital-based childbirth education classes. Eight of the trials were rated as goodquality, and the remaining 42 were fair-quality; 27 were excluded due to poor quality. Among those that were rated as poor quality, 12 were excluded primarily for high or differential attrition, two for lack of baseline comparability between groups, one primarily because study interventionists conducted the outcomes assessments (among other more minor issues), and the others had multiple issues leading to an overall lack of confidence in the results (e.g., relatively high attrition, lack of information on a number of important fields, moderate levels of noncomparability of group at baseline, nonblinded outcomes assessment). Several of the trials excluded for quality appeared to be pilot studies that were primarily targeted at determining the feasibility of the interventions. Of the trials that were rated as fair-quality, the most common concerns were high (>10%) attrition, differential attrition between groups, and lack of assurance that that groups were comparable at baseline. Several had generally good methods but were graded down for high attrition. ^{66, 72-78} High retention may be very difficult to achieve in the highrisk populations targeted by some of these studies, but nevertheless it does compromise the strength of the results.

Trials were roughly evenly divided between whether they targeted pregnant (26/50 [52%]) or postpartum (22/50 [44%]) women, and two trials recruited women who were pregnant as well as those up to 26 weeks postpartum.^{38, 79} Most trials (42/50 [84%]) were limited to women age 18 or older, but one⁴¹ targeted adolescents and seven included pregnant or postpartum women of any age (but did not report the proportion who were younger than 18).^{44, 53, 68, 73, 80-82} The weighted average age across all trials was 28.6 (range of average age at baseline across all studies was 16 to 34). Twenty-six of the trials (52%) selected women at increased risk for PND,

such as having a personal or family history of depression (or PND), elevated depressive symptoms, or socioeconomic (e.g., low income, single/without partner, young, recent intimate partner violence) or mental health (elevated anxiety symptoms, history or significant negative life events) risk factors. Although the majority of participants in the included trials were non-Hispanic White (69% of all participants in trials that reported race/ethnicity), two trials were limited to Latina women^{83, 84} and eight had majority Black and Latina samples. ^{38, 41, 42, 79, 85-88} All of the trials with majority Black and Latina samples were conducted in the United States, representing half (10/20) of the trials conducted in this country. In addition, 26 percent (13/50) of the trials were primarily or entirely composed of economically disadvantaged women. ^{38, 42, 67, 68, 72, 75, 79, 83, 84, 86-89} See **Appendix F Table 2** for detailed population characteristics of the included studies.

The trials assessed the impact of a wide range of intervention approaches, including counseling, health system-level interventions, physical activity, supportive interventions, education, infant sleep advice, birth-experience postpartum debriefing, expressive writing, yoga, omega-3 fatty acids, sertraline, and nortriptyline. Interventions are discussed in further detail under "Findings by Intervention Type." See **Table 3** for a summary of intervention characteristics, and **Appendix F Tables 3 and 4** for detailed intervention characteristics by study.

Overall Findings, Combining All Intervention Types

Depression Outcomes

Across all intervention approaches, most trials reported a dichotomous depression status outcome: depression incidence, depression prevalence, or the proportion of participants who scored above a prespecified cutoff on a continuous depression symptom severity scale such as the EPDS. Combining all three of these outcomes, the included interventions reduced the risk of PND by 27 percent (pooled RR=0.73 [95% CI, 0.65 to 0.82], k=42, n=17,411, I²=50%, **Figure 1**, Appendix F Table 5). Because there was a wide range of intervention approaches, separate effects were calculated for each intervention type. A summary of those results is shown in Figure 2 and Table 4, along with other subgroup and sensitivity analyses. The proportion with depression according to any of the dichotomous depression outcomes ranged from 0 to 40 percent in the intervention groups, compared with 1 to 69 percent in the control groups, with a median absolute risk difference of 4.8 percentage points (interquartile range [IQR] 13.1 to 0.4 percentage points favoring the intervention group). Across all possible timepoints, the proportion with depression among trials that reported major depressive disorder diagnosis based on a clinical interview ranged from 0 to 26 percent in the intervention groups versus 0 to 50 percent in the control groups (median absolute risk difference=8.5 [IQR 15.7 percentage points favoring the intervention group to 1.0 percentage points favoring the control group]). Continuous depression symptom severity outcomes were less likely to be reported and were also less likely to show statistically significant differences between groups (Figure 6, Appendix F Tables 6 and 7, see Appendix G for a list of depression symptom measurement instruments and their ranges and recommended cutoffs). Most studies that found statistically significant effects for depression symptoms also found between-group differences for depression status.

Exploration of Heterogeneity in Effects

Because it was our primary outcome and the most commonly reported outcome, we conducted most analyses exploring effect heterogeneity using the outcome of depression status. Combining all intervention approaches, we found evidence of a small studies effect using Egger's test (p=0.001, see **Figure 7** for funnel plot). We also conducted meta-regression to explore the association of a wide range of study and intervention characteristics with effect size for the dichotomous depression outcomes. Larger effect sizes were associated with interventions that specifically focused on depression, participant selection based on depression history or symptoms (with or without other risk criteria being considered), and more recent year of publication. Smaller trials were more likely to have depression-focused interventions and to have selected participants based on depression symptoms or history. Therefore, we suspect that these other characteristics may be in part responsible for the small studies effect.

We found no association between effect size and the following study characteristics: whether the study was conducted in the United States, study quality, percent followup, time to followup, number of weeks between end of the intervention and followup assessment, recruitment through self-selection requiring potential participants to contact researchers if they wanted to join (e.g., through media ads, flyers, posters), type of intervention (counseling, health system, education, support, etc.), duration of intervention, planned number of intervention sessions, estimated planned contact minutes with interventionists, parenting/attachment focus, CBT approach, IPT approach, whether group sessions were offered, whether individual sessions were offered, type of control group, whether the majority of patients were Hispanic and nonwhite participants (among trials conducted in the United States), whether adolescents were included in sample, and whether low-SES women were targeted. We did not have enough between-study variability to effectively explore the impact of targeting adolescents, having the intervention delivered in person (vs. other avenues), involvement of the primary care team, and exclusion of women with a depression diagnosis at baseline.

There was no evidence that results were exaggerated due to the inclusion of symptom cutoff scores with incidence and prevalence (see "Reported Outcome" section of **Figure 2 and Table 4**). Pooled effects were similar when all types of dichotomous depression status outcomes were combined and when only incidence was pooled and when only incidence and prevalence were pooled. This finding held up when we excluded from the analysis omega-3 fatty acids and debriefing interventions (which were not beneficial).

Other Outcomes

Other health outcomes (e.g., other mental health-related outcomes, functioning, quality of life, infant/child outcomes) were sparsely reported and were less likely to show beneficial effects than depression outcomes. They are discussed in more detail in the sections describing results for each intervention type.

Results by Intervention Type

Counseling Interventions

Study and Intervention Characteristics

We identified 20 trials (2 good-quality, 18 fair-quality) of counseling interventions (n=4107). Over half were conducted in the United States (12/20 [60%], most were limited to adults (17/20 [85%]), and most initiated the interventions during pregnancy (17/20 [85%]). Three-quarters of the trials were limited to women who were known to be at increased risk of PND, due to depression history or symptoms (6/20 [30%]), nondepression-related risk factors (3/20 [15%]), or either depression-related or other risk factors (6/20 [30%]). Almost two-thirds (13/20 [65%]) of the trials excluded women who met diagnostic criteria for current major depression or scored above a prespecified cutoff on a symptom severity scale. Generally, the trials that did not exclude women with a depression diagnosis or high symptom level used either unselected populations or selected participants based on nondepression-related criteria, so the proportion with depression was estimated or reported to be well below 50 percent. Eight of the counseling studies included primarily nonwhite participants.

Counseling interventions lasted a median of 8 weeks (IQR 5 to 20 weeks), included a median of eight sessions (IQR 5 to 11 sessions), and had an estimated median of 12 hours of contact (IQR 4 to 23.3 hours). Most of the interventions used CBT or IPT approaches. One CBT approach, used in four studies, 38, 79, 83, 84 was the "Mothers and Babies" program, which had both English- and Spanish-language versions. The program involved 6 to 12 weekly 1- to 2-hour group sessions during pregnancy and 2 to 5 postpartum booster sessions. It was designed for women who did not meet criteria for depression, was described as a "course" rather than group "therapy," and had a stated goal of helping participants create a healthy physical, social, and psychological environment for themselves and their infants. Two of the trials implemented this intervention in the context of a home-visiting program for low-income women; intervention participants were provided transportation to the group sessions, and both intervention and control participants received the home-visiting service. 38, 79 The "Mothers and Babies" program included modules on cognitive-behavioral theory of mood and health, physiological effects of stress, importance of pleasant and rewarding activities, cognitive distortions and automatic thoughts, social networks, positive mother-child attachment, and parenting strategies to promote child development and secure attachment in infants.

Another commonly used approach, studied in five trials, was the IPT-based ROSE program. 41, 42, 86-88 This program involved four or five 60- to 90-minute prenatal group sessions and one individual 50-minute postpartum session. Course content included psychoeducation on "baby blues" and postpartum depression; provision of a rationale for the interpersonal focus of the program; stress management; development of a social support system; identification of role transitions and changes associated with role transitions; discussion of types of interpersonal conflicts common around childbirth, techniques for resolving them, and role-playing exercises with feedback from other group members.

Across all interventions, it appeared that generally between half to three-quarters of all possible

sessions were attended, across all participants, although adherence information was not always available, and reporting was quite variable. Some studies reported low attendance, such as one United Kingdom-based CBT trial⁵³ reporting that only 46 percent of participants attended three or more of the eight sessions available, but several other studies reported adherence on the order of 80 percent or more of sessions attended on average across participants.^{38, 79, 81, 90}

Depression Outcomes

Counseling interventions were associated with a 39 percent reduction in the likelihood of PND when the outcomes of incidence, prevalence, and exceeding symptom cutoffs were combined (pooled RR=0.61 [95% CI, 0.47 to 0.78], k=17, n=3094, I²=39%, **Figure 3**) (see also **Appendix** E Figure 1 showing population selection and whether the intervention focused on depression). The proportion of participants with depression according to any of the dichotomous depression outcomes at the main timepoint of 26 weeks postpartum (or the closest to this timepoint) ranged from 0 to 34% in the intervention groups, compared with 6 to 50% in the control groups, with absolute reductions in risk ranging from 1.3% greater reduction in the control group to 31.8% greater reduction in the intervention group. Of these trials, 13/17 (76%) reported an outcome of major depressive disorder diagnosis based on a clinical interview. Seventeen of the of 20 included counseling studies reported this outcome; the three that did not^{72, 91, 92} all reported continuous measures of depressive symptoms, with one⁹¹ reporting a statistically significant difference between groups (mean difference in change between group was -0.7 points on 4-point scale) and another reported a 1.6-point difference on the EPDS at followup among the participants who scored 7 or lower on the EPDS at baseline (95% CI, 0.17 to 3.15, p=0.05), but did not find group differences overall. 72 Trials reported outcomes over a wide range of followup timepoints, ranging from 6 to 52 weeks postpartum.

Most of the counseling trials were limited to women at increased risk for PND, and analysis of the subgroup of trials targeting women at increased risk showed a clear beneficial effect with a 45% reduction in the likelihood of depression (pooled RR=0.55 [95% CI, 0.44 to 0.68], k=14, n=1411, I²=0%, data not shown). The pooled effect was not statistically significant among three trials with population that were not selected for increased risk (pooled RR=0.79 [95% CI, 0.48 to 1.30], k=3, n=1683, I²=66%, data not shown). Since most trials examined interventions that specifically targeted depression, we could not assess the impact of this factor in the counseling intervention trials. There was no clear pattern of larger or smaller effects at earlier or later followup. We also detected no association between effect size and the specific outcome reported (incidence, prevalence, exceeding a symptom cutoff), or amount of contact time. Attendance may have been associated with effect size. Of the five trials with the smallest effects (RR>0.80), three did not report session attendance 93-95 and two had lower-than-typical attendance: one reported that women attended only about half of the sessions on average 4 and the other reported approximately 60 percent attendance in a high-risk group of women who had recently experienced intimate partner violence. 88

The 13 trials that reported continuous symptom score measures showed a wide range of results, and group differences were statistically significant in five trials. ^{38, 79, 86, 89, 90} Counseling interventions were associated with a small beneficial effect, amounting to a pooled standardized effect size of 0.2, which would generally be considered a small effect, ⁹⁶ or a 1.5-point greater

reduction in depression symptom severity than control conditions when analyzed in the questionnaires' original metrics (standardized mean difference [SMD]= -0.21 [95% CI, -0.40 to -0.02 [data not shown], weighted mean difference in change between groups [WMD]= -1.51 [95% CI, -2.84 to -0.18], k=13, n=1367, I²=61%, **Figure 6**). This analysis combined a variety of instruments with 30- to 63-point ranges.

Examination of the subgroups of studies reporting the use of CBT approaches or IPT approaches separately showed that the effects were similar for these subsets of trials to the overall effect of counseling interventions (Figure 2, under "Counseling Approach"). Further, both the "Mothers and Babies" program and ROSE program subgroups of trials showed pooled reductions of 50 percent or more in the risk of PND, although confidence intervals overlapped with the overall effect of counseling interventions ("Mothers and Babies" RR=0.47 [95% CI, 0.26 to 0.84], k=4, n=325, I²=0%; ROSE program RR=0.50 [95% CI, 0.32 to 0.80], k=5, n=464, I²=12%). However, only the smallest and first published⁸⁶ of the ROSE program and related trials reported a statistically significant (or clinically important) reduction in continuous depression symptom scores; two others reported between-group differences in change of less than 0.3 points on the EPDS⁸⁸ and Beck Depression Inventory [BDI]⁸⁷ at 13 weeks postpartum, and two did not report symptom scale scores. 41, 42 All four of the "Mothers and Babies" studies also reported continuous symptom scale scores; two trials^{83, 84} showed no between-group differences and two showed greater reductions on the BDI by 6 or more points than the control groups. 38, 79 Some other counseling approaches also reported large and statistically significant effects comparable to the "Mothers and Babies" approach, such as a program incorporating CBT and mindfulness therapy (RR=0.36 [95% CI, 0.18 to 0.72] at 6 months postpartum), 90 an individually-based 8-session CBT phone counseling approach (RR=0.34 [95% CI, 0.14 to 0.78] at 12 weeks postpartum), 97 and an 8-session couples' co-parenting class, which focused on affirming the other parent's competence, acknowledging and respecting the other parent's contributions, and upholding their partner's parenting decisions and authority (β =-0.20 [SE 0.06], p<0.01 at 6 months postpartum).91

Other Outcomes

Most of the counseling trials also reported other maternal or child outcomes; however, there was a wide variety of outcome measures and little consistency across studies. Stress and anxiety were the most commonly reported outcomes, shown in **Figure 8**, for trials that reported sufficient data to plot. Four trials ^{89, 92, 97, 98} reported a measure of stress, such as the stress subscale of the Depression, Anxiety, and Stress Scale (DASS), the Perceived Stress Scale, or the number of stressful events over a specified time period. Most did not show statistically or clinically important differences between groups, but one ⁹⁷ trial showed a benefit, reporting a 5.7-point greater reduction (95% CI, -9.8 to -1.6) in intervention group participants than control group participants at 12 weeks postpartum on the 21-point stress subscale of the DASS. This trial examined an eight-session CBT phone intervention spanning both pregnancy and the early postpartum period, was conducted in Australia, and also showed improvements in depression outcomes. Four trials ^{81, 91, 92, 97} reported an anxiety measure, such as the anxiety subscale of the DASS, the Taylor Manifest Anxiety Scale, and the Anxiety subscale of the Symptom Checklist 90 (SCL-90). The same Australian trial finding a reduction in stress also found a 4.3-point greater reduction (95% CI, -6.6 to -2.0) in intervention than in control group women on the DAS

anxiety subscale, but other trials found no such differences. Other outcomes, generally reported by only one or two studies, included measures of functioning (general, 53, 87 maternal, 81 and family 81, 89, 94), quality of life, 94 social support, 38, 89 trauma symptoms, 88 mental health treatment, 42 breastfeeding, 87 child development, 95 child attachment, 95 birth weight 89, and preterm birth. 89 Of these, one trial showed statistically significant benefits on birthweight (between-group difference=283g, p=0.01) and incidence of preterm birth (RR=0.19 [95% CI, 0.06 to 0.65], 3/69 [4.4%] in the intervention group, 13/58 [22.4%] in the control group) in a European study of using psychosomatic humanist model of treatment. {Ortiz Collado, 2014 #264} Several other outcomes did trend in the direction of benefit, but many did not. Detailed results for all outcomes are shown in **Appendix F Tables 5-7**.

Health System Interventions

Study and Intervention Characteristics

Three^{66, 73, 74} fair-quality trials (n=5321 randomized) examined the effects of health system-level interventions. None limited their sample to women at increased risk of depression. One trial, however, reported results separately for women who screened positive and negative at the 6-week postpartum visit, early in the intervention process, so we abstracted only the data on women who screened negative (EPDS<12), since this was the PND prevention cohort.⁶⁶

One study (n=433) was conducted in The Netherlands and trained midwives in screening and management of maternal distress during pregnancy. Women were enrolled at 4 to 14 weeks gestation. The intervention included training midwives in specially developed clinical pathways, giving them maps of local caregivers available for referral, and providing formats for client meetings, consultations, and referrals. This intervention also included a web-based tool offered to pregnant women in the intervention practices that assessed their personal circumstances, stressors, and mood. Additionally, a printout was provided with personalized feedback based on the web-based assessment tool, covering areas such as advice for everyday life, positive ways of coping, resources for self-management, and information about local lay workers, support groups, and local health care providers for psychological help and support.

The other two trials were conducted in the United Kingdom. One (n=2064) focused on training midwives how to use specially developed guidelines on screening and management of depression and other mental health issues during postpartum care, along with providing enhanced, ongoing support for managing their clients' mental health needs. This trial also extended home visiting services to 10 to 12 weeks, compared with the typical 2- to 4-week window routinely offered to postpartum women in the United Kingdom. Home visitors are specialist community nurses who support infant care and establish a supportive relationship with the mothers but have only basic mental health training. The other trial conducted in the United Kingdom (n=2824) involved training home visitors in postpartum mental health assessment and in developing a warm, therapeutic relationship with their clients. In addition, health visitors were trained in two different manualized counseling programs for depression, one that used a CBT approach and one of nondirective person-centered counseling. Women who scored 12 or higher on the EPDS at 6 or 8 weeks postpartum were offered up to 8 weekly counseling sessions of either CBT or person-centered counseling. The results reported here are for women who screened *negative* at 6 weeks

postpartum, so only the few women who converted to a positive EPDS between weeks 6 and 8 were offered counseling in this subgroup. Thus, results reported here are primarily for the enhanced assessment and relationship-building by the health visitors, and only among those who had not developed a high level of depressive symptoms by 6 weeks postpartum.

Depression Outcomes

All three programs showed beneficial effects, with a pooled 40 percent reduction in the likelihood of scoring above an EPDS cutoff (RR=0.60 [95% CI, 0.43 to 0.83], k=3, n=4738, I²=66%, **Figure 3**, **Appendix E Figure 1**). However, a REML analysis, which better accounts for the small number of trials being pooled, did not find the pooled effect statistically significant (RR=0.58, 95% CI, 0.22 to 1.53, I^2 =66%). However, the RRs were 0.71 or lower and statistically significant in all three trials. The trial in The Netherlands addressing care of pregnant women⁷⁴ reported that 6.4 percent of women in the intervention group scored 10 or higher on the EPDS at approximately 37 weeks gestation, compared with 19.5 percent of women in the control group (RR=0.33 [95% CI, 0.19 to .0.55]). In the United Kingdom trial that provided enhanced training for midwives' care of postpartum women, 14.4 percent of the intervention group women scored 13 or higher on the EPDS at approximately 17 weeks postpartum, compared with 21.3 percent of the control group (study-reported OR=0.47 (95% CI, 0.31 to 0.76). The smallest effect was seen in the trial limited to women who did not meet their threshold for depression treatment at 6 weeks postpartum (RR=0.71 (95% CI, 0.53 to 0.95, ARD=-3.1%) All three trials also found statistically significant differences in continuous EPDS scores, ranging from a 3.3-point greater reduction in the intervention than the control group (95% CI -4.0 to -2.6)⁷⁴ to a mean difference in EPDS between groups of -0.5 (95% CI, -0.9 to -0.1) at 13 weeks postpartum.⁶⁶

Other Outcomes

Both of the United Kingdom trials^{66, 73} in postpartum women reported Short form (SF)-36 physical and mental component scores, but there were differences for only one trial,⁷³ and only for the mental components score; the intervention group scored 4.3 points higher (95% CI, 2.5 to 6.1) than the control group at 17 weeks postpartum. In addition, the Dutch trial in pregnant women also reported approximately 4.5-point greater reductions on two different anxiety instruments in the intervention over the control group.

Physical Activity Interventions

Study and Intervention Characteristics

We identified three trials (n=1200) of physical activity programs that had a specific aim of preventing PND, all in general risk (unselected) populations. The largest study (n=855) was conducted in Norway⁹⁹ and involved 12, 60-minute group exercise sessions for pregnant women with instructions for home exercise and dietary advice. Another study was conducted among pregnant women in Spain who began their intervention at 9 to 12 weeks' gestation; it involved three 60-minute group exercise sessions per week for 30 weeks and was the only one rated as good-quality. The final study (n=184), conducted in Australia, 101 consisted of eight 60-minute group exercise classes plus 30-minute health education sessions (n=161). None of the trials

reported adherence (e.g., number of sessions attended).

Depression Outcomes

Physical activity intervention resulted in a 46 percent reduction in the risk of scoring above a cutoff on the EPDS or CES-D (pooled RR=0.54 [95% CI, 0.33 to 0.87], k=3, n=1021, I²=0%, **Figure 3**, **Appendix E Figure 1**). However, a REML analysis, which better accounts for the small number of trials being pooled, did not find the pooled effect statistically significant analysis (RR=0.54 [95% CI, 0.18 to 1.57], I²=0%). The good-quality trial from Spain was the only one that reported a statistically significant effect, finding that 12.2 percent of those in the exercise intervention scores 16 or higher on the CES-D at approximately 39 weeks' gestation, compared with 24.7 percent in the control group (RR=0.48 [95% CI, 0.25 to 0.97]). Two of these trials also reported 3- to 4-point greater reductions in depressive symptom scores in intervention participants than those in control groups (pooled WMD=-3.45 [95% CI, -5.0 to -1.9), k=2, n=302, I²=0%, **Figure 6**).

Other Outcomes

The Australian trial in postpartum women reported 1.3-point (95% CI, 0.6 to 2.0) and 1.4-point (95% CI, 0.7 to 2.1) greater increases on a positive coping scale at 16 and 20 weeks postpartum, respectively. The other trials did not report other relevant outcomes.

Educational interventions

Study and Intervention Characteristics

Six trials (n=2949) tested the effects of an educational intervention without counseling or extensive supportive elements, 75, 76, 80, 102-104 using a variety of approaches. Generally, these trials targeted unselected populations. The only trial that targeted women at increased risk for PND involved a single mailing of PND information to first-time mothers in Hong Kong who had scored 10 or higher on the EPDS at 4 to 6 weeks postpartum (N=70). Four of the trials were rated as fair-quality; the other two were good-quality trials that explored the effects of general postpartum (n=400)⁸⁰ and prenatal (n=1193)¹⁰⁴ courses. The prenatal course included a module addressing postpartum depression in addition to typical content on labor and delivery, infant care, and the couples' transition to parenthood. Session attendance in this trial ranged from 72 to 85 percent of participants across the three sessions. The postpartum course, for couples up to 6 weeks postpartum, posited that day-to-day interactions among a new mother, her partner, and the infant can increase or decrease the risk of mental health issues, and targeted emotional and interpersonal functioning more generally. This intervention was delivered in a single 6-hour session. Two of the trials involved a brief session in the hospital postdelivery and a brief followup phone call 2 weeks later; these were the only educational intervention trials conducted in the United States (n=540 in each study). 75,76 In these, the intervention was successfully delivered to 97 percent of the participants. The final trial (n=206) involved a single PND education session with a midwife at 12 to 28 weeks' gestation. 103

Depression Outcomes

The only educational intervention that reported a statistically significant benefit at the main followup timepoint (the closest to 6 months postpartum) was the trial in Hong Kong, which found that 40 percent of the intervention group women scored 10 or higher on the CES-D at 13 weeks postpartum, compared with 68.6 percent in the control group (**Figure 4, Appendix E Figure 2**). One of the U.S.-based trials of two brief postpartum educational sessions found benefits of treatment at 3 weeks postpartum, but the effect attenuated and was no longer statistically significant at 13 weeks and beyond. However, among women who did not exhibit depressive symptoms at baseline in this study, the effect was maintained through 13 weeks, when 6.3 percent of the intervention women and 11.4 percent of the control women had scored 10 or higher on the EPDS (adjusted OR=0.45 [95% CI, 0.21 to 0.92]). The trial in Hong Kong also reported a 1.5-point greater reduction on the EPDS among those in the intervention group, but there was no difference in symptom scores in the good-quality trial of the prenatal education course.

Other Outcomes

Only one⁸⁰ trial reported other relevant outcomes. It found no group differences on measures of anxiety, fatigue, mother-infant attachment, breastfeeding, and unsettled infant behavior.

Supportive Interventions

Study and Intervention Characteristics

Seven trials (n=4569) tested the effects of some type of supportive intervention (but without formal counseling) 67, 68, 77, 82, 105-107 using a variety of approaches and a variety of population selection criteria. None of these trials were conducted in the United States. Two trials, both set in the United Kingdom, were rated as good-quality. ^{67, 68} One of them (n=1324) involved support by a lay case manager for women with social risk factors; ⁶⁸ the other (n=731) had two intervention arms: one of an enhanced referral process to community support organizations and one that enlisted a home visitor to provide up to 22 supportive listening visits.⁶⁷ Another U.K.-based trial (n=623) also involved a support worker visiting new mothers in their homes, in this case 10 3hour visits in the first 4 weeks postpartum to provide practical and emotional support. 82 Two trials in Canada had women who had previously experienced PND provide telephone-based peer support to women who had scored 10 or higher on the EPDS at 2 weeks (n=701)⁷⁷ or 8 to 12 weeks (n=42)¹⁰⁵ postpartum. The mean number of calls completed were 5.4¹⁰⁵ and 8.8.⁷⁷ The final two trials examined the effects of nondirective support groups, one for unselected pregnant British women (N=1004)¹⁰⁶ and one for Australian women scored as having increased risk of PND on a prenatal screening questionnaire (N=144). However only 18 percent of the women in the British trial 106 attended any group sessions, and the overall attendance rate was 31 percent of all sessions in the Australian trial. 107

Depression Outcomes

Three of the trials showed benefits of treatment, although effects were not large, 77 of marginal

statistical significance,⁶⁸ or based on a very small sample (**Figure 4**, **Appendix E Figure 2**).¹⁰⁵ The good-quality trial of supportive lay case managers found that 12 percent of the intervention women scored 13 or higher on the EPDS at 8 weeks postpartum, compared with 17 percent in the control group (unadjusted RR=0.74 [95% CI, 0.55 to 1.01, adjusted p=0.05).⁶⁸ In addition, both trials of peer phone support found improved outcomes in intervention women. The first, smaller trial found that 15 percent of the women in the intervention group scored 13 or higher on the EPDS at 18 weeks postpartum, compared with 52 percent in the control group (n analyzed=42).¹⁰⁵ The second trial did not report depression status but found a small statistically significant effect on depression symptom severity at 12 weeks postpartum: intervention group women scored 1 point lower on the EPDS than control group women (t-test p-value=0.02); however, the effect disappeared at 24 weeks postpartum.⁷⁷

Other Outcomes

The U.K.-based good-quality trial with two intervention arms (up to 22 in-person supportive listening home visits and referral to community support services) reported a large number of other outcomes, but found no beneficial impact of either intervention arm on any outcomes relevant to this review, including measures of social support, acute health care utilization (both mothers and infants), antidepressant use, other medication use, and breastfeeding.⁶⁷ Other trials similarly found no impact on acute health-care utilization, ¹⁰⁸ birth outcomes (birthweight, preterm birth, admission to neonatal intensive care unit (NICU), postpartum hemorrhage, perinatal mortality), ⁶⁸ social support, ⁷⁷, ¹⁰⁶, ¹⁰⁸ and anxiety. ⁷⁷ One trial did report increased rates of exclusive breastfeeding at 6 weeks postpartum, ⁶⁸ but another trial did not find an impact on breastfeeding. ⁸²

Other Behavior-Based Interventions

Study and Intervention Characteristics

Seven fair-quality trials (n=3932) tested the effects of other behavior-based interventions, using a wide variety of approaches and a variety of population selection criteria. 44, 78, 85, 109-112 Three trials targeted infant sleep: in unselected early postpartum women (n=770), 78 mothers of 6- to 12-month-old infants who reported infant sleep problems (n=156), 109 and pregnant women with elevated scores on a postpartum depression prediction index (n=54). 85 Two trials explored the effectiveness of a childbirth-experience debriefing program in the immediate postpartum period (1-3 days postpartum) in unselected women (n=1745) 111 and women who had an operative delivery (n=1041). 44 One trial assessed the benefits of eight 75-minute yoga classes (n=46) 110 in pregnant women scoring 10 or higher on the EPDS, and another examined the value of an expressive writing intervention in unselected women on day 3 postpartum (n=120). 112 The expressive writing task was to undertake two sessions of writing about the deep emotion connected with delivery and childbirth, versus describing daily events in behavioral terms in the control condition. The trial of yoga 110 and one of the sleep intervention trials were conducted in the United States.

Depression Outcomes

Of the infant sleep studies, the large trial in unselected early postpartum women found a 39 percent reduction in the likelihood of scoring 10 or higher on the EPDS at 6-month followup (study-reported adjusted OR=0.57 [95% CI, 0.34 to 0.94]), and the other two reported statistically significant or near-significant reductions in symptom severity scores at one (but not all) timepoints on one (but not all) depression instruments. No benefits were seen for yoga (difference in change in depression symptoms at post-test: 0.1 [95% CI, -.3.2 to 3.5]), debriefing (pooled RR=1.04 [95% CI, 0.88 to 1.22], k=2, n=2662 I²=27%), and expressive writing (RR=0.55 [95% CI, 0.20 to 1.53]). Debriefing was the only one of these examined in more than one study and was studied in over 2000 women. Results did not trend in the direction of benefit for either study.

Other Outcomes

The infant sleep trial initiated during pregnancy in women with elevated PND risk reported reduced anxiety scores at 6 and 16 weeks postpartum;⁸⁵ the other two infant sleep trials did not report other relevant outcomes. Yoga did not improve anxiety,¹¹⁰ and debriefing interventions did not lead to improvements in functioning⁴⁴ or reduce the likelihood of a post-traumatic stress disorder (PTSD) diagnosis.¹¹¹ The trial of expressive writing, however, reported a 2.1-point greater reduction (95% CI, -2.9, -1.3) on a PTSD symptom scale in intervention- than control-group women, and a reduced likelihood of scoring above 6 on the Perinatal PTSD Questionnaire (RR=0.35 [95% CI, 0.15 to 0.81]).

Pharmacotherapy and Dietary Supplements

Study and Intervention Characteristics

We identified four trials of chemoprevention of PND (n=307) that assessed the effects of nortriptyline (n=58),⁴⁶ sertraline (n=22),⁴⁵ and omega-3 fatty acids (n=227).^{50,51} All four trials were conducted in the United States. In the antidepressant trials (both fair-quality), women with a history of postpartum depression in the previous 5 years were randomized to receive either an antidepressant (75 milligrams [mg]/day of nortriptyline⁴⁶ or 50 mg/day of sertraline⁴⁵) or placebo for 17 weeks, starting as soon as possible after birth, followed by a 3-week tapering phase. One of the omega-3 fatty acids trials (n=126), the only good-quality chemoprevention trial, randomized pregnant women who had either elevated EPDS scores or a history of depression to daily ingestion of either eicosapentaenoic acid (EPA)-rich fish oil supplementation (1060 mg EPA plus 274 mg DHA), DHA-rich fish oil supplementation (900 mg DHA plus 180 mg EPA), or soy oil placebo, beginning between 12 and 20 weeks gestation for a total of 32 weeks duration.⁵⁰ The other omega-3 fatty acids trial randomized unselected participants to receive either an algae-derived triglyceride capsule that provided approximately 200 mg of DHA per day (n=51) or a placebo capsule (n=50) beginning within 1 week of delivery.⁵¹

Depression Outcomes

In the trials of antidepressants, nortriptyline offered no preventive benefits compared with

placebo (**Figure 5**, **Appendix E Figure 3**). ⁴⁶ Neither the rates of recurrence between those taking nortriptyline and those taking placebo (23% vs. 24%, p=1.00) nor the time to postpartum recurrence (p=0.83) differed between the two groups. Of note, 5 of the 26 patients assigned to nortriptyline were considered nonadherent, as their nortriptyline levels were <50 ng/ml. No other depression outcomes were reported. The trial of sertraline found that a smaller percentage of those taking sertraline had a depression recurrence compared with those taking placebo (7% vs. 50%, p=0.04) at 20 weeks postpartum. ⁴⁵ Further, the time to recurrence was faster in those receiving placebo (p=0.02). No other depression outcomes were reported.

In both omega-3 fatty acids trials, there were no between-group differences on any depression outcomes at any timepoint, nor did they trend in the direction of benefit.^{50, 51} Similarly, there was no difference between the proportion of women who were started on antidepressants (ranging from 10% [placebo] to 18% [DHA]) or in the antidepressant dose requirements in the trial in women with elevated depressive symptoms or a history of depression.⁵⁰

Other Outcomes

Neither trial of antidepressants reported other maternal health outcomes or child outcomes. In the omega-3 fatty acids trials, other maternal health outcomes differed minimally. Supplementation with omega-3 fatty acids led to a small but statistically significantly lengthened gestational period (40.4 [DHA] vs. 39.1[both EPA and placebo], p<0.001) but did not differ in any other measured maternal outcomes, including development of gestational diabetes or gestational hypertension/preeclampsia, induced labor, estimated blood loss, Cesarean section, or spontaneous vaginal delivery. Newborn outcomes showed a limited number of benefits for omega-3 fatty acids. Those receiving DHA supplementation had higher mean birthweight (3774 grams [DHA] vs. 3402 grams [EPA] vs. 3309 grams [placebo], p<0.001) and higher 5-minute APGAR (9.1 [DHA] vs. 8.6 [EPA] vs. 8.9 [placebo], p<0.01). Other newborn outcomes, including 1-minute Apgar score, cord arterial pH, and newborn intensive care unit admission, did not differ between groups. Other newborn outcomes are unit admission, did not differ between groups.

Key Question 2. What Harms Are Associated With Interventions to Prevent Perinatal Depression in Pregnant or Postpartum Women?

None of the behavior-based trials reported any global harms outcomes, such as the number of individuals reporting an adverse event, for either mothers or infants. Across all behavior-based trials, none of the outcomes reported showed any pattern of increased risk of harms, based on group means. Although there were some isolated instances of control groups showing greater gains, this was rarely the case, none of these findings were statistically significant, and they appeared to fit within the bounds for variability in results that would be expected based on random variation.

Both antidepressant trials systematically collected adverse event information, using the Asberg Side Effects Scale. In the nortriptyline study,⁴⁶ the authors stated that participants tolerated nortriptyline well, reporting no differences in withdrawals due to adverse effects, with only one

person withdrawing from each arm. They reported only the number of events for 1 of the 11 side effects collected; constipation differed between groups (78% of the women taking nortriptyline vs. 22% taking placebo). For the sertraline study⁴⁵ participants receiving sertraline were more likely than those on placebo to report dizziness (57% vs. 13%, p=0.05) and drowsiness (100% vs. 50%, p=0.02), but did not differ in rates of other adverse events (but data were not shown). Three women stopped taking sertraline due to adverse effects (21%), compared with none in the control group; however, this difference was not statistically significant. One participant each taking nortriptyline and sertraline converted to mania or hypomania, while no women taking a placebo did so; this difference was not statistically significant for either agent, although the studies were not powered for this outcome. We found no additional studies (trials or observational studies) that addressed harms of sertraline in postpartum women.

No harms were associated with omega-3 fatty acids,⁵⁰ although reports of adverse events were collected spontaneously rather than systematically through a validated instrument, and adherence was by self-report. The study noted no significant differences in the proportion of participants reporting gastrointestinal side effects or adherence with the recommended intervention.

Chapter 4. Discussion

Summary of Evidence

Counseling interventions had the strongest evidence base, particularly depression-focused CBT and IPT interventions among women at increased risk of PND, with an estimated 39 percent reduction in the risk of PND at up to 6 months postpartum (pooled RR=0.61 [95% CI, 0.47 to 0.78], k=17, n=3094, I²=39%). We judged these results to be reasonably consistent and reasonably precise, and applicable to women with symptoms or a history of depression in the United States, particularly among racial/ethnic minority women and those who are socioeconomically disadvantaged (**Table 5**). This corresponds to a NNT of 13.5 (95% CI, 9.9 to 23.9), assuming a 19 percent baseline risk of developing PND (**Table 6**).

Three different health system-level interventions were also effective in health care settings outside the United States, suggesting that similar interventions developed in U.S.-based health care systems may have the potential to be effective. Findings were consistent across the three intervention approaches; however, their applicability to the United States was limited and the pooled estimate was imprecise and not statistically significant. In all three cases, usual care included home visitation, which may be a valuable intervention itself. This makes it difficult to generalize the effects to the United States but suggests the potential for even greater benefit, compared with usual care in the United States.

Several other approaches also showed promise in general perinatal populations but need more research due to the small number of women studied. These include physical activity, infant sleep advice, and a brief in-hospital educational session with 2-week followup. In addition, case management with home-based support by lay pregnancy outreach workers was effective for women with social risk factors (in the United Kingdom), ⁶⁸ and peer counseling ^{77, 105} by women with a history of PND showed promise for ameliorating the risk of PND in women experiencing depressive symptoms in the early postpartum period, but based on only one to two trials each. The two studies of nondirective support groups were hampered by low uptake and did not reduce the risk of depression. 106, 107 One small study (n=22) suggested that prophylactic initiation of sertraline immediately after birth may reduce the risk of PND, but may also increase the risk of dizziness and drowsiness, and a possibility of increased risk of conversion to mania could not be ruled out. 45 There was evidence to suggest that omega-3 fatty acids 50, 51 and birth- experience debriefing^{44, 111} were not effective in reducing the risk of PND. The latter finding is consistent with the United Kingdom National Health Service recommendation against routine use of debriefing interventions after delivery. ¹¹³ In addition, one small (n=58) trial of nortriptyline administered immediately postpartum showed no reduction in the risk of depression, but did report an increased risk of constipation; a possibility of increased risk of conversion to hypomania could not be ruled out.⁴⁶

Broadly, antidepressants can be an important tool for treatment of depression, but have been associated with a number of serious or potentially serious adverse events, including suicidality (in young adults), hyponatremia, seizures, gastrointestinal bleeding, and serotonin syndrome. ^{114,} In addition, use of second generation antidepressants during pregnancy has been associated

with an increased risk of a number of serious pregnancy and neonatal outcomes, and the use of sertraline specifically has been associated with increased risk of miscarriage and vaginal bleeding, and thus are likely best reserved for those with a treatment need (not prevention), after careful weighing of risks and benefit.³⁷ While antidepressants are secreted in breast milk, sertraline tends to be undetectable in infant blood serum, making it a relatively better choice for use while breastfeeding.¹¹⁶

Comparison With Other Reviews

Our findings were very similar to those reported in a 2013 Cochrane review on psychosocial and psychological interventions to prevent PND. 60 This review had a similar scope, although it searched only through December 2012. It found that women who received a psychosocial or psychological intervention were 22 percent less likely to develop PND, compared with usual care (pooled RR=0.78 [95% CI, 0.66 to 0.93, k=20, n=14,727)]. They listed the following as promising approaches: intensive, individualized home-visiting approaches, peer-based telephone support, and interpersonal therapy. Similarly, another review of randomized and quasirandomized controlled trials of interventions designed to prevent PND found a 33 percent reduction in the odds of depressive episodes by 6 months postpartum, after excluding outliers (pooled OR=0.67 [95% CI, 0.52 to 0.85], k=26, I²=46%), again searching through December 2012.⁵⁹ They found no study or intervention characteristics that showed a statistically significant association with effect size, including intervention type, control group type, intervention timing (pregnancy vs. postpartum), type of prevention (indicated, selected, universal), outcome measurement instrument, whether women with current major depressive episode (MDE) were excluded, psychotherapy approach (CBT vs. IPT), and whether the intervention was administered in group or individual sessions.

Harms and Acceptability of Behavior-Based Interventions

None of the behavior-based interventions reported on the potential or actual harms of their interventions; however, across a large number of reported outcomes, no pattern emerged suggesting these interventions were likely to be harmful. Acceptability of the intervention was reported by several studies and was overall positive. Six studies of counseling-focused interventions reported acceptability measures from participants, and all indicated that participants felt that the interventions were beneficial and enjoyable. 53, 83, 90, 92, 95, 117 One study found that most women (>90%) reported that they planned on using the techniques discussed in their everyday lives, 83 while another study of counseling and education by home visitors found that the intervention group felt better supported than the control group, both emotionally and practically (p<0.004). 95 Two U.S.-based trials of CBT that specifically targeted low-income Latina women—who are at particularly high risk of PND—had relatively low adherence. However, one had high acceptability ratings⁸³ and the other reported many positive comments from in-depth qualitative interviews with a representative subset of participants (including those who attended more than half of the sessions, fewer than half the sessions, and women in the usual care group).⁸⁴ Through these interviews, they determined that women in the CBT group felt supported and actively used many of the cognitive and behavioral techniques covered by the course. In addition, they found that the frequent contact with the research team became a source of valuable support for both intervention and usual care participants. They hypothesized that the usual care group's participation in the study assessments and other contact with study staff may have acted as an active intervention and lead to the low rates of depression in the control group. For example, one woman in the usual care group said, about the research staff person she worked with, "I would talk to her and would tell her all my personal matters. The Mothers and Babies [project] was helpful: being able to talk to someone and listen to the advice they always give me. This is an unfamiliar country for us."

Only one of the trials examining a health system-focused intervention reported measures of satisfaction and found that overall satisfaction with care was not different between the intervention and usual care groups. 73 Women in the intervention group, however, were more likely than those in the usual care group to rate their care as better than expected (p=0.009). The intervention in this trial involved training midwives in specially developed guidelines for postpartum care. Two studies with education-focused interventions^{80, 102} reported that participants indicated that the content presented was relevant, useful, and comprehensible, however, some complained about the length of the one-time 6-hour session. 80 All but two 68, 107 support-focused studies evaluated participant acceptability, with generally positive results. Five studies reported that the majority of participants (70% to 88%) indicated that they were satisfied with their experience. 67, 77, 82, 105, 106 However, in one study arm consisting of an enhanced referral process to community support groups only 45 percent rated their support contacts as helpful.⁶⁷ Two of three sleep-focused interventions evaluated participant satisfaction, finding that the mothers in the intervention groups were more satisfied with the sleep patterns of their infants than women in the control groups and that the majority (95%) of women would recommend the program to their friends. 78, 109 Similarly, both the yoga-based intervention 110 and the two debriefing studies^{44, 111} reported that the majority of participants found the interventions helpful and had high levels of satisfaction, although neither of these approaches reduced depressive symptoms over usual care.

Effect of Intervention Timing

The included evidence suggested that interventions can be effective when delivered during pregnancy, the postpartum period, or both. The counseling interventions almost all began during the second trimester of pregnancy, and quite a few included postpartum sessions as well as prenatal sessions, particularly the IPT interventions. Two of the CBT-based "Mothers and Babies" trials recruited both pregnant and postpartum women, but they did not report on whether the intervention was more or less effective at either stage. Subgroup meta-analyses indicated very similar effects for trials that were limited to the prenatal stage and to the postpartum stage, and that spanned both stages (**Figure 2**, under "Intervention Timing"), and meta-regressions did not find statistically significant associations between intervention timing and effect size, after controlling for whether the population was selected based on depression-related factors. However, this analysis had limited utility because there was little opportunity to explore the effects of intervention timing among similar interventions.

Identification of Persons at Increased Risk of Perinatal Depression

Different interventions may be appropriate for individuals with different risk profiles, and we could not provide clear guidance on the ideal method for determining who needs what intervention based on the included literature. Among counseling interventions, increased depressive symptoms and a previous history of depression were the most common inclusion criteria, but many of the trials with these selection criteria were limited to women with low socioeconomic status, among trials conducted in the United States, and some had other risk criteria that could additionally qualify participants.

Overall, 26 of the trials selected women at increased risk for PND, according to a very wide range of definitions that included having a personal or family history of depression or PND, elevated depressive symptoms, socioeconomic risk factors (e.g., low income, single/without partner, adolescent, recent intimate partner violence) or mental health-related factors (e.g., elevated anxiety symptoms, history or significant negative life events). Twelve trials selected women solely on the basis of depression symptoms or history. 38, 45, 46, 50, 77, 79, 83, 84, 90, 102, 105, 110 Four of these included women solely because they had an elevated score on the EPDS, 77, 102, 105, and three included women only if they had a previous episode of major depressive disorder⁹⁰ and postpartum-onset major depressive disorder (ignoring current symptoms). 45, 46 The remaining five included women with either elevated symptoms or a history of depression. After the EPDS, the CES-D was the most commonly utilized tool for identifying women at risk for developing postpartum depression in the included trials; all four CBT-based "Mothers and Babies" trials included women with a CES-D score of 16 or higher or a history of depression. 38, 79, 83, 84 These trials also recruited women from low-socioeconomic status (SES) settings (women in a homevisiting program for low-income women, ^{38, 79} Latina women from community clinics⁸⁴ and urban public hospitals), 83, 84 so most or all of the participants had additional SES-related risk factors.

One study of the accuracy of the EPDS to predict future PND found that a cutoff of 9 or higher at 3 to 5 days postpartum had 82 percent sensitivity, 95 percent specificity, and 43 percent positive predictive value (PPV) for a diagnosis of major or minor depression at 8 weeks postpartum. 119 Of the trials included in our review that used EPDS to identify women at risk for depression, none reported a clinical diagnosis outcome, so we could not calculate any performance characteristics of the EPDS. We found no information in the literature on the accuracy of the CES-D to predict future PND. In the four "Mothers and Babies" CBT trials included in this review, 38, 79, 83, 84 which selected women who had either a CES-D score greater than or equal to 16 or a lifetime history of a major depressive episode, there was a wide range in the proportion of participants who developed a major depressive episode among control group participants (reflecting PPV), ranging from 0 (at 4 and 13 weeks postpartum)⁸³ to 33.3 percent (at 32 weeks postpartum).⁷⁹ The wide range of PPVs may be related to differences in usual care, study assessment methods, or differences in the populations. Beyond the CES-D and EPDS, the literature on predicting future PND includes a variety of patient- and clinician- administered tools, but results have been modest in many cases and would need to be replicated to support their use in routine clinical practice. More detail on what is known about the accuracy of screening instruments to predict PND is provided in **Appendix H**.

Interventions for Perinatal Depression

CBT is one of the most commonly used psychological approaches for treatment of depression and was the foundation of several interventions included in this review. CBT describes a group of interventions based on the core premise that emotional distress and behavioral problems are caused by maladaptive or unhealthy thoughts and that therapeutic interventions to change negative cognitions or schemas can lead to positive changes in both mood and behavior. 120 Common therapeutic techniques include patient education, goal-setting, interventions to identify and modify maladaptive thought patterns, and behavioral activation, usually with concrete "homework" assignments between sessions. 121 A 2012 review of meta-analyses reported that CBT for depression was more effective than control conditions (e.g., waiting list or no treatment), but reported mixed findings from studies that compared the effectiveness of CBT with other active treatments (e.g., psychodynamic therapy, problem-solving therapy, interpersonal psychotherapy) or psychotropic medications. ¹²⁰ Overall, the review concluded that CBT was either equally effective to or more effective than other psychological approaches, and equally effective as psychopharmacological treatments for depression. Some studies have indicated that combination therapy with both CBT and psychopharmacology may be more effective than treatment with CBT alone. 122

In the context of prevention, the Moms and Babies course used a more psychoeducational format, but covered the material commonly used for treatment of depression. For example, in one of the six-session versions that was implemented in the context of a home visiting program, the six sessions were divided into three two-session modules that mapped onto the core CBT concepts of pleasant activities, thoughts, and contact with others. Each session contained didactic instruction on core content, along with activities and group discussion. The activities and group discussion focused largely on introducing and practicing the use of core skills (e.g., strategies to reduce harmful thought patterns, ways to effectively ask for support). In keeping with the CBT orientation of the intervention, at the end of each session a personal project was assigned which asked participants to practice using one or more of the skills taught during the session. The course was designed to be provided by master's level health professionals, paraprofessionals with mental health training and supervision, and home visitors. It can be delivered individually as well as in groups, course manuals and other dissemination materials have been developed and are freely available, ¹²³ and facilitator training courses are offered by the developers.

One of the other CBT interventions included elements of mindfulness therapy in addition to cognitive behavioral skills, and showed a large beneficial effect (64% reduction in the incidence of depression at 6 months postpartum). In addition to training and practice in mindfulness practices and meditation, CBT-related topics included: "opening to difficulty and uncertainty" (increasing awareness of thoughts, emotions, and sensations rather than engaging automatic patterns; increasing understanding of signs of depression and anxiety); "thoughts are not facts" (recognizing patterns of thoughts that tend to recur; shifting from being caught up in one's thoughts to seeing thoughts as mental events that are not necessarily valid truths); "how can I best care for myself" (increasing self-care, focusing on the use of nonjudgmental attention during meditation; use of lovingkindness meditation; awareness of the influence of activities on mood; awareness of relapse signatures); "expanding circles of care" (interpersonal relationships, social

support, beliefs that interfere with accessing social support, skill-building asking for help; important or reaching out to others to support wellness and prevent relapse); and "looking to the future" (consolidating relapse prevention plans, reinforce links between mindfulness practices and prevention of depression).

Another psychological approach that has been studied for preventing PND is IPT. IPT is a timelimited, structured, intervention approach that focuses on treating interpersonal issues that are thought to contribute to the development or maintenance of psychological disorders. 124 Treatment is usually completed within 6 to 20 sessions. Commonly used therapeutic techniques include the use of exploratory questions (i.e., open-ended and clarifying questions), role-playing, decision analysis, and communication analysis. A 2011 meta-analysis of 38 studies assessing the effectiveness of IPT for the treatment of depression concluded that IPT was more effective than control conditions and equally effective as other psychological treatments, but less effective than psychopharmacological treatments. 125 Combination therapy with IPT and pharmacological treatment was not more effective than IPT alone for the treatment of depression, but combination therapy was more effective than pharmacological treatment alone for the prevention of relapse. The IPT-based ROSE program for prevention of perinatal depression that was included in the current review, which resulted in a 49 percent reduction in the incidence of depression at 6 months postpartum, focused on managing role transitions in the transition to motherhood.⁴² Specific elements included developing a support system, developing effective communication skills to manage relationship conflicts before and after the birth of their baby, goal setting, and psychosocial resources for new mothers.

Limitations of the Review

The included studies are subset of the larger body of evidence on interventions to promote maternal well-being during pregnancy and the first year postpartum. One of the challenges with this review was determining whether PND prevention was truly an *a priori* aim when the intervention did not explicitly target PND. For example, we excluded some studies with aims such as maternal well-being (defined broadly), infant attachment, and maternal responsiveness that reported depression-related outcomes but that did not appear to have depression as an *a priori* aim of the study. However, it is possible that we missed some studies that had depression as a specific aim (but did not describe it as such in the publication) and may have included some trials that added the depression prevention aim post hoc after determining that their intervention was effective in preventing depression. The concern with including any perinatal study reporting a maternal depression outcome (vs. attempting to limit studies based on their aims) is that studies with statistically significant findings might be more likely to report this as a secondary outcome than studies in which there were no between-group differences in depression, biasing the synthesized results in favor of preventive interventions.

We chose dichotomous depression status as our primary outcome, both because of its clinical utility and because it was the most commonly reported outcome in this body of evidence. For most analyses, we combined the outcome of exceeding a symptom score cutoff with incidence and prevalence of depressive disorders, although incidence and prevalence are cleaner outcomes and likely have the greatest clinical meaning. Our sensitivity analyses suggested that results were

not being overstated by including the outcomes of exceeding cutoffs. This approach had the effect of making absolute rates highly variable, although analyses suggested that the relative effects were likely similar across outcome types. We also believe exceeding symptom cutoffs are clinically important outcomes. Persons with high levels of depressive symptoms could likely benefit from some type of support or counseling even if they do not meet criteria for major depressive disorder (MDD)—these individuals are still experiencing high levels of distress and some may meet criteria for other disorders, such as anxiety-related disorders. Thus, we believe it is reasonable to combine the outcome of exceeding symptom cutoff scores with incidence and prevalence.

Finally, both the overall body of evidence and counseling intervention trials had statistically significant small studies effects. Smaller trials also tended to use interventions that more directly targeted depression and that offered more intensive interventions, so this effect may be in part due to these and other study characteristics. However, we could not determine to what extent the effect might be biasing results and overestimating the effect size.

Limitations of the Evidence and Future Research Needs

Across the body of literature, there were relatively few good-quality trials, and we excluded approximately one-third of the trials within the scope of this review due to their poor quality. Likely many of these were pilot studies that were not designed to provide data on effectiveness of the intervention or that used intervention approaches that proved infeasible and so were abandoned in the form that was studied. However, some of these studies may have provided useful information had they been conducted and reported in such a way that they met USPSTF quality standards. This field would benefit from more consistent reporting of randomization procedures and allocation concealment, ensuring that outcomes assessment is blinded (and reporting it as such) and retaining participants for followup assessment even when they drop out of an intervention. In addition, baseline comparability between groups could not be assured for quite a few of the excluded trials, particularly small trials in which a difference between groups of only a few cases had a large impact on the apparent comparability of the study groups. Given that high attrition may be very difficult to avoid in the high-risk populations targeted by many of the included trials, funders may want to consider recognizing that higher followup assessment costs will be needed to avoid risk of bias due to attrition in this field.

The health system-level interventions in this review had limited applicability to health systems in the United States, especially since they involved enhancing home-visiting services, which are not routinely available in the United States. However, some home-visiting services are available in the United States, and these interventions also included other elements that would be relevant to U.S.-based settings, such as development of guidelines and clinical pathways, provider training, and web-based tools for assessment and feedback. Interventions designed for implementation in health care systems in the United States could involve training providers, developing clinical pathways, electronic medical records-based tools, and facilitated access to behavioral health specialists embedded in the primary care settings, for example, and may be promising and feasible for health care systems in the United States. Further research is needed on these types of interventions.

Another limitation of the evidence was the small number of trials examining several potentially valuable interventions, such as physical activity, infant sleep education, in-hospital PND education with followup, and peer counseling. Many of these trials were conducted outside of the United States, often with fewer than 50 women per treatment arm. Moderate- to large-scale trials of these promising interventions conducted in the United States are needed. Similarly, larger-scale effectiveness trials of CBT and IPT approaches are needed to explore the degree to which these interventions can be scaled up, as well as their applicability to lower risk, more general primary populations. Although several of the counseling trials targeted black and Latino women, more information is needed on the effects of interventions in racial and ethnic minority patients, particularly as interventions are scaled up for broader dissemination.

Trials of behavior-based interventions did not report on harms directly, although quite a few did report on acceptability or satisfaction with care. Harms and acceptability are very important to consider and should be routinely reported, both among participants who engage in the intervention and those who do not. Also, the satisfaction with and impact of the interventions on primary care clinicians would be valuable to understand for interventions with connections to primary care.

More research is also needed on the use of antidepressants and dietary supplements in the role of preventing PND. We found only two small trials of antidepressants, and one of these was an older generation medication (nortriptyline, a tricyclic antidepressant). Trials of antidepressants should include very close monitoring, given some cases of conversion to mania and hypomania in the included studies. For individuals at very high risk, such as those with a previous history of PND, antidepressants may be a valuable tool for the prevention of PND and are feasible for implementation in primary care settings. While included evidence did not support the use of omega-3 fatty acids, other supplements such as selenium and vitamin D may be considered. We found one small trial of selenium supplementation starting in the first trimester of pregnancy in a general-risk population that found lower postpartum EPDS scores with selenium, at up to 8 weeks postpartum. 126 This study was not included in our review because it was conducted in Iran and had followup on less than 50 percent of the randomized participants; nevertheless, the findings warrant further exploration. Cohort studies have found associations between lower serum vitamin D levels¹²⁷ and dietary vitamin D intake¹²⁸ during pregnancy and elevated EPDS scores. One of these found a dose-response relationship: the odds of scoring high on the EPDS were highest in the women with the lowest serum vitamin D. Together these studies suggest a possible role for vitamin D in PND prevention. Further exploration of antidepressants, selenium, and vitamin D is needed.

Another concern with the included evidence was the relatively larger effect in the analysis of dichotomous depression status compared with continuous symptom severity scores. While most trials that reported statistically significant improvement in symptom severity also reported improved depression status results, several trials showed benefits for depression status but not for depression severity. However, in all of these cases the depression status variable was either incidence or prevalence, which we believe to be a more reliable outcome than symptom severity. Incidence and prevalence are based on clinical interviews, allowing opportunities for probing and clarification, which we believe may enhance the reliability of the outcome.

Another important deficit in the literature is a lack of good information on the best way to identify persons who are at risk of PND. Measures of depression symptoms, such as the EPDS, likely provide the most direct association with future PND; however, evidence on whether and how to incorporate other risk factors is needed. Relatedly, a better understanding is needed on who is most likely to benefit from these preventive interventions and how they are best identified.

Ongoing studies are listed in Appendix I.

Conclusion

Counseling-based interventions can be effective in preventing PND, although most evidence was limited to women at increased risk for PND. In addition, a variety of other intervention approaches, such as supportive and educational approaches, provided some evidence of effectiveness but lacked robust evidence bases. There was some evidence that omega-3 fatty acids and post-delivery debriefing interventions were not effective in reducing the risk of PND. Given the USPSTF recommendation to screen adults for depression, many pregnant and postpartum individuals in the United States are undoubtedly identified with symptoms of depression who do not meet criteria for depression; offering preventive CBT and IPT interventions would likely reduce the risk of these individuals developing depressive disorders, particularly those with low socioeconomic status.

References

- 1. American Psychological Association. Diagnostic and Statistical Manual for Psychiatric Disorders. 5th ed. Washington, DC: American Psychological Association; 2013.
- 2. Kim DR, Epperson CN, Weiss AR, et al. Pharmacotherapy of postpartum depression: an update. *Expert Opinion on Pharmacotherapy*. 2014;15(9):1223-34. http://dx.doi.org/10.1517/14656566.2014.911842
- 3. Fitelson E, Kim S, Baker A, et al. Treatment of postpartum depression: clinical, psychological and pharmacological options. *Int J Womens Health*. 2010;3:1-14. PMID: 21339932. https://doi.org/10.2147/IJWH.S6938
- 4. Bloch M, Daly RC, Rubinow DR. Endocrine factors in the etiology of postpartum depression. *Compr Psychiatry*. 2003;44(3):234-46. PMID: 12764712. https://doi.org/10.1016/S0010-440X(03)00034-8
- 5. Center for Behavioral Health Statistics and Quality. *Behavioral Health Trends in the United States: Results from the 2014 National Survey on Drug Use and Health.* Rockville, MD: Substance Abuse and Mental Health Services Administration; 2015. Available from: https://www.samhsa.gov/data/sites/default/files/NSDUH-FRR1-2014/NSDUH-FRR1-2014.pdf.
- 6. Center for Behavioral Health Statistics and Quality. *Results from the 2016 National Survey on Drug Use and Health: Detailed Tables*. Rockville, MD: Substance Abuse and Mental Health Services Administration; 2017. Available from: https://www.samhsa.gov/data/sites/default/files/NSDUH-DetTabs-2016/NSDUH-DetTabs-2016.pdf.
- 7. Hoertel N, Lopez S, Peyre H, et al. Are symptom features of depression during pregnancy, the postpartum period and outside the peripartum period distinct? Results from a nationally representative sample using item response theory (IRT). *Depress Anxiety*. 2015;32(2):129-40. PMID: 25424539. https://doi.org/10.1002/da.22334
- 8. Norhayati MN, Hazlina NH, Asrenee AR, et al. Magnitude and risk factors for postpartum symptoms: a literature review. *J Affect Disord*. 2015;175:34-52. PMID: 25590764. https://doi.org/10.1016/j.jad.2014.12.041
- 9. Ko JY, Rockhill KM, Tong VT, et al. Trends in Postpartum Depressive Symptoms 27 States, 2004, 2008, and 2012. *MMWR Morb Mortal Wkly Rep.* 2017;66(6):153-8. PMID: 28207685. https://doi.org/10.15585/mmwr.mm6606a1
- Santos IS, Matijasevich A, Barros AJ, et al. Antenatal and postnatal maternal mood symptoms and psychiatric disorders in pre-school children from the 2004 Pelotas Birth Cohort. *J Affect Disord*. 2014;164:112-7. PMID: 24856563. https://doi.org/10.1016/j.jad.2014.04.033
- 11. Sit D, Luther J, Buysse D, et al. Suicidal ideation in depressed postpartum women: Associations with childhood trauma, sleep disturbance and anxiety. *J Psychiatr Res*. 2015;66-67:95-104. PMID: 26001587. https://doi.org/10.1016/j.jpsychires.2015.04.021
- 12. Jennings KD, Ross S, Popper S, et al. Thoughts of harming infants in depressed and nondepressed mothers. *J Affect Disord*. 1999;54(1-2):21-8. PMID: 10403143.
- 13. Lovejoy MC, Graczyk PA, O'Hare E, et al. Maternal depression and parenting behavior: a meta-analytic review. *Clin Psychol Rev.* 2000;20(5):561-92. PMID: 10860167.

- 14. Beck CT. The effects of postpartum depression on maternal-infant interaction: a meta-analysis. *Nurs Res.* 1995;44(5):298-304. PMID: 7567486.
- 15. Szegda K, Markenson G, Bertone-Johnson ER, et al. Depression during pregnancy: a risk factor for adverse neonatal outcomes? A critical review of the literature. *J Matern Fetal Neonatal Med*. 2014;27(9):960-7. PMID: 24044422. https://doi.org/10.3109/14767058.2013.845157
- 16. Minkovitz CS, Strobino D, Scharfstein D, et al. Maternal depressive symptoms and children's receipt of health care in the first 3 years of life. *Pediatrics*. 2005;115(2):306-14. PMID: 15687437. https://doi.org/10.1542/peds.2004-0341
- 17. Wouk K, Stuebe AM, Meltzer-Brody S. Postpartum Mental Health and Breastfeeding Practices: An Analysis Using the 2010-2011 Pregnancy Risk Assessment Monitoring System. *Matern Child Health J.* 2016;21(3):636-47. PMID: 27449655. https://doi.org/10.1007/s10995-016-2150-6
- 18. Leiferman J. The effect of maternal depressive symptomatology on maternal behaviors associated with child health. *Health Educ Behav*. 2002;29(5):596-607. PMID: 12238703. https://doi.org/10.1177/109019802237027
- 19. Bernazzani O, Saucier JF, David H, et al. Psychosocial predictors of depressive symptomatology level in postpartum women. *J Affect Disord*. 1997;46(1):39-49. PMID: 9387085.
- 20. Wilson L, Reid A, Midmer D, et al. Antenatal psychosocial risk factors associated with adverse postpartum family outcomes. *CMAJ*. 1996;154(6):785-99. PMID: 8634957.
- 21. Myers ER, Aubuchon-Endsley N, Bastian LA, et al. *Efficacy and Safety of Screening for Postpartum Depression*. Rockville MD: Agency for Healthcare Research and Quality; 2013.
- 22. Da Costa D, Larouche J, Dritsa M, et al. Psychosocial correlates of prepartum and postpartum depressed mood. *J Affect Disord*. 2000;59(1):31-40. PMID: 10814768.
- 23. Beck C. Predictors of postpartum depression: an update. *Nurs Res.* 2001;50(5):275-85. PMID: 11570712.
- 24. Venkatesh KK, Phipps MG, Triche EW, et al. The relationship between parental stress and postpartum depression among adolescent mothers enrolled in a randomized controlled prevention trial. *Matern Child Health J.* 2014;18(6):1532-9. PMID: 24281848. http://dx.doi.org/10.1007/s10995-013-1394-7
- 25. Kornfeld B, Bair-Merritt M, Frosch E, et al. Postpartum depression and intimate partner violence in urban mothers: co-occurrence and child healthcare utilization. *J Pediatr*. 2012;161(2):348-53.e2. PMID: 22404952. https://doi.org/10.1016/j.jpeds.2012.01.047
- 26. Wu Q, Chen HL, Xu XJ. Violence as a risk factor for postpartum depression in mothers: a meta-analysis. *Archives of Women's Mental Health*. 2012;15(2):107-14. http://dx.doi.org/10.1007/s00737-011-0248-9
- 27. Kozhimannil K, Pereira M, Harlow B. Association between diabetes and perinatal depression among low-income mothers. *JAMA*. 2009;301(8):842-7. PMID: 19244191. https://doi.org/10.1001/jama.2009.201
- 28. Josefsson A, Angelsioo L, Berg G, et al. Obstetric, somatic, and demographic risk factors for postpartum depressive symptoms. *Obstet Gynecol*. 2002;99(2):223-8. PMID: 11814501.

- 29. Kim S, Soeken T, Cromer S, et al. Oxytocin and postpartum depression: delivering on what's known and what's not. *Brain Res.* 2014;1580:219-32. PMID: 24239932. http://dx.doi.org/10.1016/j.brainres.2013.11.009
- 30. Corwin E, Kohen R, Jarrett M, et al. The heritability of postpartum depression. *Biol Res Nurs*. 2010;12(1):73-83. PMID: 20453020. https://doi.org/10.1177/1099800410362112
- 31. Murphy-Eberenz K, Zandi P, March D, et al. Is perinatal depression familial? *J Affect Disord*. 2006;90(1):49-55. PMID: 16337009. https://doi.org/10.1016/j.jad.2005.10.006
- 32. Forty L, Jones L, Macgregor S, et al. Familiality of postpartum depression in unipolar disorder: results of a family study. *Am J Psychiatry*. 2006;163(9):1549-53. PMID: 16946179. https://doi.org/10.1176/ajp.2006.163.9.1549
- 33. Pinsonneault JK, Sullivan D, Sadee W, et al. Association study of the estrogen receptor gene ESR1 with postpartum depression--a pilot study. *Arch Womens Ment Health*. 2013;16(6):499-509. PMID: 23917948. https://doi.org/10.1007/s00737-013-0373-8
- 34. Couto TC, Brancaglion MY, Alvim-Soares A, et al. Postpartum depression: A systematic review of the genetics involved. *World J Psychiatry*. 2015;5(1):103-11. PMID: 25815259. https://doi.org/10.5498/wjp.v5.i1.103
- 35. Meltzer-Brody S, Stuebe A, Dole N, et al. Elevated corticotropin releasing hormone (CRH) during pregnancy and risk of postpartum depression (PPD). *J Clin Endocrinol Metab*. 2011;96(1):E40-7. PMID: 20943787. https://doi.org/10.1210/jc.2010-0978
- 36. Glynn LM, Sandman CA. Evaluation of the association between placental corticotrophin-releasing hormone and postpartum depressive symptoms. *Psychosom Med*. 2014;76(5):355-62. PMID: 24915294. https://doi.org/10.1097/psy.000000000000066
- 37. O'Connor E, Rossom RC, Henninger M, et al. *Screening for depression in adults: an updated systematic evidence review for the U.S. Preventive Services Task Force*. Rockville, MD: Agency for Healthcare Research and Quality; 2016.
- 38. Tandon SD, Leis JA, Mendelson T, et al. Six-month outcomes from a randomized controlled trial to prevent perinatal depression in low-income home visiting clients. *Matern Child Health J.* 2014;18(4):873-81. PMID: 23793487. http://dx.doi.org/10.1007/s10995-013-1313-y
- 39. Dennis CL. The process of developing and implementing a telephone-based peer support program for postpartum depression: evidence from two randomized controlled trials. *Trials*. 2014;15:131. PMID: 24742217. https://doi.org/10.1186/1745-6215-15-131
- 40. Ginsburg GS, Barlow A, Goklish N, et al. Postpartum Depression Prevention for Reservation-Based American Indians: Results from a Pilot Randomized Controlled Trial. *Child Youth Care Forum.* 2012;41(3):229-45. PMID: 22701296. https://doi.org/10.1007/s10566-011-9161-7
- 41. Phipps MG, Raker CA, Ware CF, et al. Randomized controlled trial to prevent postpartum depression in adolescent mothers. *Am J Obstet Gynecol*. 2013;208(3):192 e1-6. PMID: 23313720. http://dx.doi.org/10.1016/j.ajog.2012.12.036
- 42. Zlotnick C, Tzilos G, Miller I, et al. Randomized controlled trial to prevent postpartum depression in mothers on public assistance. *J Affect Disord*. 2016;189:263-8. PMID: 26454186. http://dx.doi.org/10.1016/j.jad.2015.09.059
- 43. Lavender T, Walkinshaw SA. Can midwives reduce postpartum psychological morbidity? A randomized trial. *Birth*. 1998;25(4):215-9. PMID: 9892887.

- 44. Small R, Lumley J, Donohue L, et al. Randomised controlled trial of midwife led debriefing to reduce maternal depression after operative childbirth. *BMJ*. 2000;321(7268):1043-7. PMID: 11053173.
- 45. Wisner KL, Perel JM, Peindl KS, et al. Prevention of postpartum depression: a pilot randomized clinical trial. *Am J Psychiatry*. 2004;161(7):1290-2. PMID: 15229064. http://dx.doi.org/10.1176/appi.ajp.161.7.1290
- 46. Wisner KL, Perel JM, Peindl KS, et al. Prevention of recurrent postpartum depression: a randomized clinical trial. *J Clin Psychiatry*. 2001;62(2):82-6. PMID: 11247106.
- 47. Lawrie TA, Hofmeyr GJ, De Jager M, et al. A double-blind randomised placebo controlled trial of postnatal norethisterone enanthate: the effect on postnatal depression and serum hormones. *Br J Obstet Gynaecol*. 1998;105(10):1082-90. PMID: 9800931.
- 48. Harris B, Oretti R, Lazarus J, et al. Randomised trial of thyroxine to prevent postnatal depression in thyroid-antibody-positive women. *Br J Psychiatry*. 2002;180:327-30. PMID: 11925355.
- 49. Harmon TM, Hynan MT, Tyre TE. Improved obstetric outcomes using hypnotic analgesia and skill mastery combined with childbirth education. *J Consult Clin Psychol*. 1990;58(5):525-30. PMID: 2254498.
- 50. Mozurkewich EL, Clinton CM, Chilimigras JL, et al. The Mothers, Omega-3, and Mental Health Study: a double-blind, randomized controlled trial. *Am J Obstet Gynecol*. 2013;208(4):313 e1-9. PMID: 23531328. https://doi.org/10.1016/j.ajog.2013.01.038
- 51. Llorente AM, Jensen CL, Voigt RG, et al. Effect of maternal docosahexaenoic acid supplementation on postpartum depression and information processing. *Am J Obstet Gynecol*. 2003;188(5):1348-53. PMID: 12748510.
- 52. Elliott SA, Leverton TJ, Sanjack M, et al. Promoting mental health after childbirth: a controlled trial of primary prevention of postnatal depression. *Br J Clin Psychol*. 2000;39 (Pt 3):223-41. PMID: 11033746.
- 53. Brugha TS, Wheatley S, Taub NA, et al. Pragmatic randomized trial of antenatal intervention to prevent post-natal depression by reducing psychosocial risk factors. *Psychol Med.* 2000;30(6):1273-81. PMID: 11097068.
- 54. Gordon RE, Gordon KK. Social factors in prevention of postpartum emotional problems. *Obstet Gynecol.* 1960;15:433-8. PMID: 13851228.
- 55. Buist A, Westley D, Hill C. Antenatal prevention of postnatal depression. *Arch Womens Ment Health*. 1999:1:167-73.
- 56. Siu AL, US Preventive Services Task Force (USPSTF), Bibbins-Domingo K, et al. Screening for Depression in Adults: US Preventive Services Task Force Recommendation Statement. *JAMA*. 2016;315(4):380-7. PMID: 26813211. https://doi.org/10.1001/jama.2015.18392
- 57. Haran C, van Driel M, Mitchell BL, et al. Clinical guidelines for postpartum women and infants in primary care-a systematic review. *BMC Pregnancy Childbirth*. 2014;14:51. PMID: 24475888. https://doi.org/10.1186/1471-2393-14-51
- 58. Committee on Obstetric Practice. The American College of Obstetricians and Gynecologists Committee Opinion no. 630. Screening for perinatal depression. *Obstet Gynecol*. 2015;125(5):1268-71. PMID: 25932866. https://doi.org/10.1097/01.AOG.0000465192.34779.dc

- 59. Sockol LE, Epperson CN, Barber JP. Preventing postpartum depression: a meta-analytic review. *Clin Psychol Rev.* 2013;33(8):1205-17. PMID: 24211712. https://doi.org/10.1016/j.cpr.2013.10.004
- 60. Dennis CL, Dowswell T. Psychosocial and psychological interventions for preventing postpartum depression. *Cochrane Database Syst Rev.* 2013;2:CD001134. PMID: 23450532. https://doi.org/10.1002/14651858.CD001134.pub3
- 61. Kessler RC, Ustun TB. The World Mental Health (WMH) Survey Initiative Version of the World Health Organization (WHO) Composite International Diagnostic Interview (CIDI). *Int J Methods Psychiatr Res.* 2004;13(2):93-121. PMID: 15297906.
- 62. Radloff L. The CES-D Scale: A Self-Report Depression Scale for Research in the General Population. *Applied Psychological Measures*. 1977;1:385.
- 63. Cox JL. Postnatal Depression: a Guide for Health Professionals. Edinburgh: Churchill Livingstone; 1986.
- 64. Programme UND. *Human Development Report*. New York, NY: United Nations; 2016. Available from: http://hdr.undp.org/sites/default/files/2016_human_development_report.pdf.
- 65. U.S. Preventive Services Task Force. *U.S. Preventive Services Task Force Procedure Manual*. Rockville, MD: U.S. Preventive Services Task Force; 2015.
- 66. Brugha TS, Morrell CJ, Slade P, et al. Universal prevention of depression in women postnatally: cluster randomized trial evidence in primary care. *Psychol Med*. 2011;41(4):739-48. PMID: 20716383. https://doi.org/10.1017/S0033291710001467
- 67. Wiggins M, Oakley A, Roberts I, et al. The Social Support and Family Health Study: a randomised controlled trial and economic evaluation of two alternative forms of postnatal support for mothers living in disadvantaged inner-city areas. *Health Technol Assess*. 2004;8(32):iii, ix-x, 1-120. PMID: 15298823.
- 68. Kenyon S, Jolly K, Hemming K, et al. Lay support for pregnant women with social risk: a randomised controlled trial. *BMJ Open*. 2016;6(3):e009203. PMID: 26936901. http://dx.doi.org/10.1136/bmjopen-2015-009203
- 69. Egger M, Davey Smith G, Schneider M, et al. Bias in meta-analysis detected by a simple, graphical test. *BMJ*. 1997;315(7109):629-34. PMID: 9310563.
- 70. Berkman ND, Lohr KN, Ansari M, et al. *Grading the Strength of a Body of Evidence When Assessing Health Care Interventions for the Effective Health Care Program of the Agency for Healthcare Research and Quality: An Update*. Methods Guide for Effectiveness and Comparative Effectiveness Reviews. AHRQ Publication No. 10(14)-EHC063-EF. Rockville (MD): Agency for Healthcare Research and Quality; 2014. p. 314-49.
- 71. Atkins D, Eccles M, Flottorp S, et al. Systems for grading the quality of evidence and the strength of recommendations I: critical appraisal of existing approaches The GRADE Working Group. *BMC Health Serv Res*. 2004;4(1):38. PMID: 15615589. https://doi.org/10.1186/1472-6963-4-38
- 72. Dugravier R, Tubach F, Saias T, et al. Impact of a manualized multifocal perinatal home-visiting program using psychologists on postnatal depression: the CAPEDP randomized controlled trial. *PLoS One*. 2013;8(8):e72216. PMID: 23977257. https://doi.org/10.1371/journal.pone.0072216
- 73. MacArthur C, Winter HR, Bick DE, et al. Effects of redesigned community postnatal care on womens' health 4 months after birth: a cluster randomised controlled trial. *Lancet*. 2002;359(9304):378-85. PMID: 11844507.

- 74. Fontein-Kuipers YJ, Ausems M, de Vries R, et al. The effect of Wazzup Mama?! An antenatal intervention to prevent or reduce maternal distress in pregnancy. *Archives of Women's Mental Health*. 2016;19(5):779-88. PMID: 26965708. http://dx.doi.org/10.1007/s00737-016-0614-8
- 75. Howell E, Balbierz A, Wang J, et al. Reducing postpartum depressive symptoms among black and latina mothers: a randomized controlled trial. *Obstet Gynecol*. 2012;119(5):942-9. PMID: 22488220. https://doi.org/10.1097/AOG.0b013e318250ba48
- 76. Howell EA, Bodnar-Deren S, Balbierz A, et al. An intervention to reduce postpartum depressive symptoms: a randomized controlled trial. *Arch Womens Ment Health*. 2014;17(1):57-63. PMID: 24019052. https://doi.org/10.1007/s00737-013-0381-8
- 77. Dennis C, Hodnett E, Kenton L, et al. Effect of peer support on prevention of postnatal depression among high risk women: multisite randomised controlled trial. *BMJ*. 2009;338:a3064. PMID: 19147637.
- 78. Hiscock H, Cook F, Bayer J, et al. Preventing early infant sleep and crying problems and postnatal depression: a randomized trial. *Pediatrics*. 2014;133(2):e346-54. PMID: 24394682. http://dx.doi.org/10.1542/peds.2013-1886
- 79. Tandon SD, Perry DF, Mendelson T, et al. Preventing perinatal depression in low-income home visiting clients: a randomized controlled trial. *J Consult Clin Psychol*. 2011;79(5):707-12. PMID: 21806298. http://dx.doi.org/10.1037/a0024895
- 80. Fisher J, Rowe H, Wynter K, et al. Gender-informed, psychoeducational programme for couples to prevent postnatal common mental disorders among primiparous women: cluster randomised controlled trial. *BMJ Open*. 2016;6(3):e009396. PMID: 26951210. http://dx.doi.org/10.1136/bmjopen-2015-009396
- 81. Gorman L. Prevention of postpartum difficulties in a high risk sample [dissertation]: University of Iowa; 1997.
- 82. Morrell CJ, Spiby H, Stewart P, et al. Costs and effectiveness of community postnatal support workers: randomised controlled trial. *BMJ*. 2000;321(7261):593-8. PMID: 10977833.
- 83. Munoz R, Le H, Ippen C, et al. Prevention of Postpartum Depression in Low-Income Women: Development of the Mamás y Bebés/Mothers and Babies Course. *Cognitive and Behavioral Practice*. 2007;14:70-83.
- 84. Le HN, Perry DF, Stuart EA. Randomized controlled trial of a preventive intervention for perinatal depression in high-risk Latinas. *J Consult Clin Psychol*. 2011;79(2):135-41. PMID: 21319897. http://dx.doi.org/10.1037/a0022492
- 85. Werner EA, Gustafsson HC, Lee S, et al. PREPP: postpartum depression prevention through the mother-infant dyad. *Archives of Women's Mental Health*. 2016;19(2):229-42. PMID: 26231973. http://dx.doi.org/10.1007/s00737-015-0549-5
- 86. Zlotnick C, Johnson SL, Miller IW, et al. Postpartum depression in women receiving public assistance: pilot study of an interpersonal-therapy-oriented group intervention. *Am J Psychiatry*. 2001;158(4):638-40. PMID: 11282702. http://dx.doi.org/10.1176/appi.ajp.158.4.638
- 87. Zlotnick C, Miller I, Pearlstein T, et al. A preventive intervention for pregnant women on public assistance at risk for postpartum depression. *Am J Psychiatry*. 2006;163(8):1443-5. PMID: 16877662.

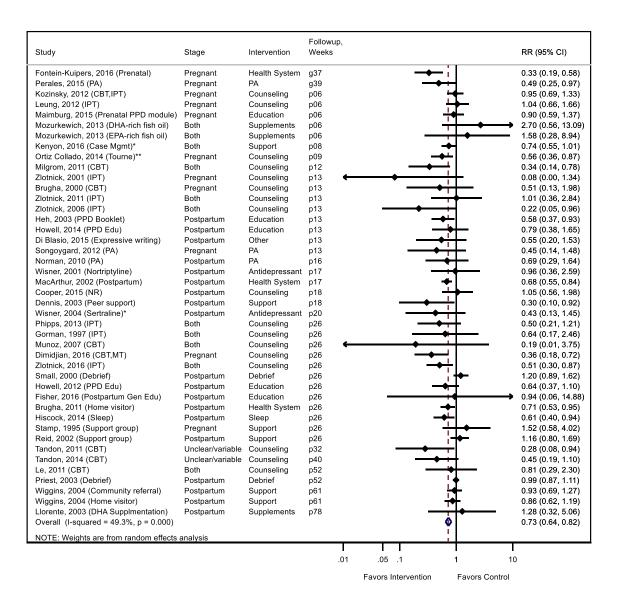
- 88. Zlotnick C, Capezza NM, Parker D. An interpersonally based intervention for low-income pregnant women with intimate partner violence: a pilot study. *Arch Womens Ment Health*. 2011;14(1):55-65. PMID: 21153559. http://dx.doi.org/10.1007/s00737-010-0195-x
- 89. Ortiz Collado MA, Saez M, Favrod J, et al. Antenatal psychosomatic programming to reduce postpartum depression risk and improve childbirth outcomes: a randomized controlled trial in Spain and France. *BMC Pregnancy Childbirth*. 2014;14:22. PMID: 24422605. http://dx.doi.org/10.1186/1471-2393-14-22
- 90. Dimidjian S, Goodman SH, Felder JN, et al. Staying well during pregnancy and the postpartum: A pilot randomized trial of mindfulness-based cognitive therapy for the prevention of depressive relapse/recurrence. *J Consult Clin Psychol*. 2016;84(2):134-45. PMID: 26654212. http://dx.doi.org/10.1037/ccp0000068
- 91. Feinberg M, Kan M. Establishing family foundations: intervention effects on coparenting, parent/infant well-being, and parent-child relations. *J Fam Psychol*. 2008;22(2):253-63. PMID: 18410212. https://doi.org/10.1037/0893-3200.22.2.253
- 92. Woolhouse H, Mercuri K, Judd F, et al. Antenatal mindfulness intervention to reduce depression, anxiety and stress: a pilot randomised controlled trial of the MindBabyBody program in an Australian tertiary maternity hospital. *BMC Pregnancy & Childbirth*. 2014;14:369. PMID: 25343848. http://dx.doi.org/10.1186/s12884-014-0369-z
- 93. Kozinszky Z, Dudas R, Devosa I, et al. Can a brief antepartum preventive group intervention help reduce postpartum depressive symptomatology? *Psychother Psychosom*. 2012;81(2):98-107. PMID: 22261988. https://doi.org/10.1159/000330035
- 94. Leung SS, Lam TH. Group antenatal intervention to reduce perinatal stress and depressive symptoms related to intergenerational conflicts: a randomized controlled trial. *International Journal of Nursing Studies*. 2012;49(11):1391-402. PMID: 22818396. http://dx.doi.org/10.1016/j.ijnurstu.2012.06.014
- 95. Cooper PJ, De Pascalis L, Woolgar M, et al. Attempting to prevent postnatal depression by targeting the mother-infant relationship: a randomised controlled trial. *Prim Health Care Res Dev.* 2015;16(4):383-97. PMID: 25381790. http://dx.doi.org/10.1017/S1463423614000401
- 96. Cohen J. A power primer. *Psychol Bull*. 1992;112(1):155-9. PMID: 19565683.
- 97. Milgrom J, Schembri C, Ericksen J, et al. Towards parenthood: an antenatal intervention to reduce depression, anxiety and parenting difficulties. *J Affect Disord*. 2011;130(3):385-94. PMID: 21112641. http://dx.doi.org/10.1016/j.jad.2010.10.045
- 98. Leung SS, Lee AM, Wong DF, et al. A brief group intervention using a cognitive-behavioural approach to reduce postnatal depressive symptoms: a randomised controlled trial. *Hong Kong Medical Journal*. 2016;22 Suppl 2:S4-8. PMID: 26908335.
- 99. Songoygard K, Stafne S, Evensen K, et al. Does exercise during pregnancy prevent postnatal depression? A randomized controlled trial. *Acta Obstet Gynecol Scand*. 2012;91(1):62-7. PMID: 21880023. https://doi.org/10.1111/j.1600-0412.2011.01262.x
- 100. Perales M, Refoyo I, Coteron J, et al. Exercise during pregnancy attenuates prenatal depression: a randomized controlled trial. *Evaluation & the Health Professions*. 2015;38(1):59-72. PMID: 24872442. http://dx.doi.org/10.1177/0163278714533566
- 101. Norman E, Sherburn M, Osborne RH, et al. An exercise and education program improves well-being of new mothers: a randomized controlled trial. *Phys Ther*. 2010;90(3):348-55. PMID: 20056720. http://dx.doi.org/10.2522/ptj.20090139

- 102. Heh SS, Fu YY. Effectiveness of informational support in reducing the severity of postnatal depression in Taiwan. *J Adv Nurs*. 2003;42(1):30-6. PMID: 12641809.
- 103. Hayes B, Muller R, Bradley B. Perinatal depression: a randomized controlled trial of an antenatal education intervention for primiparas. *Birth*. 2001;28(1):28-35. PMID: 11264626.
- 104. Maimburg RD, Vaeth M. Postpartum depression among first-time mothers results from a parallel randomised trial. *Sexual & reproductive healthcare : official journal of the Swedish Association of Midwives*. 2015;6(2):95-100. PMID: 25998877. http://dx.doi.org/10.1016/j.srhc.2015.01.003
- 105. Dennis CL. The effect of peer support on postpartum depression: a pilot randomized controlled trial. *Can J Psychiatry*. 2003;48(2):115-24. PMID: 12655910. https://doi.org/10.1177/070674370304800209
- 106. Reid M, Glazener C, Murray G, et al. A two-centred pragmatic randomised controlled trial of two interventions of postnatal support. *BJOG*. 2002;109(10):1164-70. PMID: 12387471.
- 107. Stamp GE, Williams AS, Crowther CA. Evaluation of antenatal and postnatal support to overcome postnatal depression: a randomized, controlled trial. *Birth*. 1995;22(3):138-43. PMID: 7575861.
- 108. Morrell CJ, Spiby H, Stewart P, et al. Costs and benefits of community postnatal support workers: a randomised controlled trial. *Health Technol Assess*. 2000;4(6):1-100. PMID: 10858637.
- 109. Hiscock H, Wake M. Randomised controlled trial of behavioural infant sleep intervention to improve infant sleep and maternal mood. *BMJ*. 2002;324(7345):1062-5. PMID: 11991909.
- 110. Davis K, Goodman SH, Leiferman J, et al. A randomized controlled trial of yoga for pregnant women with symptoms of depression and anxiety. *Complement Ther Clin Pract*. 2015;21(3):166-72. PMID: 26256135. http://dx.doi.org/10.1016/j.ctcp.2015.06.005
- 111. Priest S, Henderson J, Evans S, et al. Stress debriefing after childbirth: a randomised controlled trial. *Med J Aust*. 2003;178(11):542-5. PMID: 12765500.
- 112. Di Blasio P, Camisasca E, Caravita SC, et al. The Effects of Expressive Writing on Postpartum Depression and Posttraumatic Stress Symptoms. *Psychological Reports*. 2015;117(3):856-82. PMID: 26595300. http://dx.doi.org/10.2466/02.13.PR0.117c29z3
- 113. Excellence NIfHaC. Postnatal Care Up to 8 Weeks After Birth. https://www.nice.org.uk/guidance/cg37/chapter/1-Recommendations. Accessed: January 17, 2018.
- 114. Gartlehner G, Hansen RA, Reichenpfader U, et al. Drug Class Review: Second-Generation Antidepressants: Final Update 5 Report. Drug Class Review: Second-Generation Antidepressants: Final Update 5 Report. Portland (OR): Oregon Health & Science University; 2011.
- 115. O'Connor EA, Whitlock EP, Beil TL, et al. Screening for depression in adult patients in primary care settings: a systematic evidence review. *Ann Intern Med.* 2009;151(11):793-803. PMID: 19949145. https://doi.org/10.7326/0003-4819-151-11-200912010-00007
- 116. Weissman AM, Levy BT, Hartz AJ, et al. Pooled analysis of antidepressant levels in lactating mothers, breast milk, and nursing infants. *Am J Psychiatry*. 2004;161(6):1066-78. PMID: 15169695. https://doi.org/10.1176/appi.ajp.161.6.1066
- 117. Haga SM, Drozd F, Brendryen H, et al. Mamma mia: a feasibility study of a web-based intervention to reduce the risk of postpartum depression and enhance subjective well-being.

- *JMIR Research Protocols*. 2013;2(2):e29. PMID: 23939459. http://dx.doi.org/10.2196/resprot.2659
- 118. Le HN, Perry DF, Genovez M, et al. In their own voices: Latinas' experiences with a randomized controlled trial. *Qualitative Health Research*. 2013;23(6):834-46. PMID: 23539092. http://dx.doi.org/10.1177/1049732313482591
- 119. Jardri R, Pelta J, Maron M, et al. Predictive validation study of the Edinburgh Postnatal Depression Scale in the first week after delivery and risk analysis for postnatal depression. *J Affect Disord*. 2006;93(1-3):169-76. PMID: 16644021. https://doi.org/10.1016/j.jad.2006.03.009
- 120. Hofmann SG, Asnaani A, Vonk IJ, et al. The Efficacy of Cognitive Behavioral Therapy: A Review of Meta-analyses. *Cognit Ther Res.* 2012;36(5):427-40. PMID: 23459093. https://doi.org/10.1007/s10608-012-9476-1
- 121. Sudak DM. Cognitive behavioral therapy for depression. *Psychiatr Clin North Am*. 2012;35(1):99-110. PMID: 22370493. https://doi.org/10.1016/j.psc.2011.10.001
- 122. Gartlehner G, Gaynes BN, Amick HR, et al. Comparative Benefits and Harms of Antidepressant, Psychological, Complementary, and Exercise Treatments for Major Depression: An Evidence Report for a Clinical Practice Guideline From the American College of Physicians. *Ann Intern Med.* 2016;164(5):331-41. PMID: 26857743. https://doi.org/10.7326/M15-1813
- 123. Mothers and Babies Course. https://nrepp.samhsa.gov/ProgramProfile.aspx?id=32#hide4. Accessed: May 1, 2018.
- 124. Institute IP. About IPT. https://iptinstitute.com/about-ipt/. Accessed: January 9, 2018.
- 125. Cuijpers P, Geraedts AS, van Oppen P, et al. Interpersonal psychotherapy for depression: a meta-analysis. *Am J Psychiatry*. 2011;168(6):581-92. PMID: 21362740. https://doi.org/10.1176/appi.ajp.2010.10101411
- 126. Mokhber N, Namjoo M, Tara F, et al. Effect of supplementation with selenium on postpartum depression: a randomized double-blind placebo-controlled trial. *J Matern Fetal Neonatal Med.* 2011;24(1):104-8. PMID: 20528216. https://doi.org/10.3109/14767058.2010.482598
- 127. Gur EB, Gokduman A, Turan GA, et al. Mid-pregnancy vitamin D levels and postpartum depression. *Eur J Obstet Gynecol Reprod Biol*. 2014;179:110-6. PMID: 24965990. https://doi.org/10.1016/j.ejogrb.2014.05.017
- 128. Miyake Y, Tanaka K, Okubo H, et al. Dietary vitamin D intake and prevalence of depressive symptoms during pregnancy in Japan. *Nutrition*. 2015;31(1):160-5. PMID: 25466661. https://doi.org/10.1016/j.nut.2014.06.013
- 129. Austin MP, Lumley J. Antenatal screening for postnatal depression: a systematic review. *Acta Psychiatr Scand.* 2003;107(1):10-7. PMID: 12558536.
- 130. Dennis CL. Can we identify mothers at risk for postpartum depression in the immediate postpartum period using the Edinburgh Postnatal Depression Scale? *J Affect Disord*. 2004;78(2):163-9. PMID: 14706728.
- 131. Edwards B, Galletly C, Semmler-Booth T, et al. Does antenatal screening for psychosocial risk factors predict postnatal depression? A follow-up study of 154 women in Adelaide, South Australia. *Aust N Z J Psychiatry*. 2008;42(1):51-5. PMID: 18058444. https://doi.org/10.1080/00048670701739629

- 132. Ingram J, Taylor J. Predictors of postnatal depression: using an antenatal needs assessment discussion tool. *J Reprod Infant Psychol*. 2007;25(3):210-22. https://doi.org/10.1080/02646830701467272
- 133. Teissedre F, Chabrol H. Detecting women at risk for postnatal depression using the Edinburgh Postnatal Depression Scale at 2 to 3 days postpartum. *Can J Psychiatry*. 2004;49(1):51-4. PMID: 14763678. https://doi.org/10.1177/070674370404900108
- 134. Austin MP, Colton J, Priest S, et al. The antenatal risk questionnaire (ANRQ): acceptability and use for psychosocial risk assessment in the maternity setting. *Women Birth*. 2013;26(1):17-25. PMID: 21764399. https://doi.org/10.1016/j.wombi.2011.06.002
- 135. Davis S, Cross J, Lind BK. Exploring the Postpartum Adjustment Questionnaire as a predictor of postpartum depression. *J Obstet Gynecol Neonatal Nurs*. 2008;37(6):622-30. PMID: 19012712. https://doi.org/10.1111/j.1552-6909.2008.00286.x
- 136. Beck CT, Records K, Rice M. Further development of the Postpartum Depression Predictors Inventory-Revised. *J Obstet Gynecol Neonatal Nurs*. 2006;35(6):735-45. PMID: 17105638. https://doi.org/10.1111/j.1552-6909.2006.00094.x
- 137. Honey K, Bennet P, Morgan M. Predicting postnatal depression. *J Affect Disord*. 2003;76:201-10. https://doi.org/10.1016/S0165-0327(02)00085-X
- 138. Austin MP, Hadzi-Pavlovic D, Saint K, et al. Antenatal screening for the prediction of postnatal depression: validation of a psychosocial Pregnancy Risk Questionnaire. *Acta Psychiatr Scand*. 2005;112(4):310-7. PMID: 16156839. https://doi.org/10.1111/j.1600-0447.2005.00594.x
- 139. Iliadis SI, Koulouris P, Gingnell M, et al. Personality and risk for postpartum depressive symptoms. *Arch Womens Ment Health*. 2015;18(3):539-46. PMID: 25369905. https://doi.org/10.1007/s00737-014-0478-8
- 140. Webster J, Pritchard MA, Creedy D, et al. A simplified predictive index for the detection of women at risk for postnatal depression. *Birth*. 2003;30(2):101-8. PMID: 12752167.
- 141. Webster J, Hall L, Somville T, et al. Prospective testing of the Brisbane Postnatal Depression Index. *Birth*. 2006;33(1):56-63. PMID: 16499532. https://doi.org/10.1111/j.0730-7659.2006.00074.x
- 142. Sutter-Dallay AL, Giaconne-Marcesche V, Glatigny-Dallay E, et al. Women with anxiety disorders during pregnancy are at increased risk of intense postnatal depressive symptoms: a prospective survey of the MATQUID cohort. *Eur Psychiatry*. 2004;19(8):459-63. PMID: 15589703. https://doi.org/10.1016/j.eurpsy.2004.09.025

Figure 1. Forest Plot of Depression Incidence, Prevalence, or Exceeding a Symptom Cut-Off, Sorted by Followup Time



^{*}Study-reported adjusted analyses were statistically significant, although effect size shown in the forest plot, based on unadjusted percentages, is not statistically significant.

Abbreviations: CBT= Cognitive-behavioral therapy; CI = Confidence interval; DHA = Docosahexaenoic Acid; Edu = Education; EPA = Eicosapentaenoic acid; G = gestational period (weeks); IPT = interpersonal therapy; Mgmt = management; NR = Not reported; P = postpartum period (weeks); PA = Physical activity; PPD = Postpartum depression; RR = Risk ratio; Tourne = A psychosomatic humanist group intervention developed by Dr. Claude-Emile Tourne

^{**}Study-reported adjusted analysis was not statistically significant, although effect size shown in the forest plot, based on unadjusted data, is statistically significant.

Figure 2. Summary of Pooled Effects by Intervention Type and for Subgroup and Sensitivity Analyses

Analysis	k	n	12		Pooled RR (95% CI)
Overall All included trials	42	17411	49	+	0.73 (0.65, 0.82)
Intervention Type Counseling Health System (DL) Physical Activity (DL) Health System (REML) Physical Activity (REML) Omega-3 fatty acids Debriefing	17 3 3 3 3 3 2	3094 4738 1021 4738 1021 204 2662	39 66 0 66 0 0 27	*	0.61 (0.47, 0.78) 0.60 (0.44, 0.83) 0.54 (0.33, 0.87) 0.58 (0.22, 1.53) 0.54 (0.18, 1.57) 1.71 (0.70, 4.17) 1.04 (0.88, 1.22)
Sub-Analyses Drop Omega-3, Debriefing Conducted in the USA* Conducted outside the USA*	38 15 23	15003 1875 13128	33 0 33	+	0.69 (0.61, 0.78) 0.54 (0.43, 0.69) 0.74 (0.64, 0.84)
Patient Selection Unselected* Selected (on any basis)* Selected (on any basis), Counseling only Selected for depression sx/hx*	18 20 14 10	12278 2725 1411 786	41 10 0 0	+ + +	0.75 (0.65, 0.86) 0.60 (0.50, 0.72) 0.55 (0.43, 0.68) 0.50 (0.38, 0.66)
Intervention Timing During pregnancy ONLY* Postpartum ONLY* Intervention spans both* Any components during pregnancy* Any components postpartum*	11 16 9 20 25	4564 8551 1754 6318 10305	60 8 0 44 9	+ + +	0.64 (0.47, 0.87) 0.76 (0.67, 0.85) 0.61 (0.49, 0.76) 0.62 (0.51, 0.77) 0.73 (0.65, 0.81)
Outcome Timing 1-3 month outcomes* >3-6 month outcomes* >6-12 month outcomes*	21 19 6	7349 8063 673	39 24 0	+	0.76 (0.63, 0.92) 0.69 (0.58, 0.81) 0.62 (0.46, 0.84)
Counseling Approach CBT CBT Moms and Babies Program IPT IPT ROSE Program	8 4 8 5	2128 325 2095 464	49 0 42 12		0.51 (0.33, 0.79) 0.47 (0.26, 0.84) 0.71 (0.50, 1.00) 0.50 (0.32, 0.80)
Reported Outcome Any Incidence only Incidence + Prev Any* Incidence only* Incidence + Prev*	42 15 31 38 11 16	17411 2856 5081 15003 907 1692	49 55 31 33 0	+ + +	0.73 (0.65, 0.82) 0.63 (0.45, 0.89) 0.73 (0.59, 0.91) 0.69 (0.61, 0.78) 0.50 (0.38, 0.66) 0.56 (0.44, 0.72)
NOTE: Weights are from random effects	analy	ysis			
			.1	I I I I .2 .5 1 2	I 5
				Favors IG Favors	CG

^{*}Excluded omega-3 fatty acid and debriefing interventions

 $\label{eq:abbreviations} \textbf{Abbreviations} : CBT= Cognitive-behavioral therapy; CG= control group; CI= Confidence interval; DL= DerSimonian and Laird; I2=I squared; IG= intervention group; IPT= interpersonal therapy; Prev= Prevalence; REML= Restricted maximum likelihood; RR= Risk ratio; Sx/hx= symptoms/history; USA= United States$

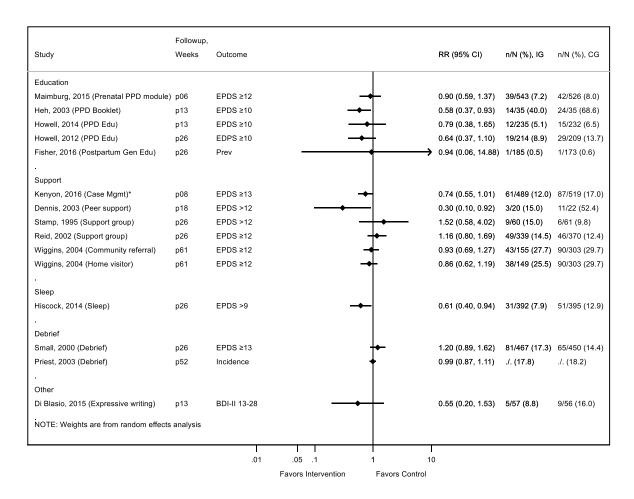
Figure 3. Forest Plot of Depression Incidence, Prevalence, or Exceeding a Symptom Cut-Off for Counseling, Health System, and Physical Activity Interventions, Sorted by Followup Time

Study	Followup, Weeks	Outcome		RR (95% CI)	n/N (%), IG	n/N (%), CG
Counseling						
Kozinsky, 2012 (CBT,IPT)	p06	LQ ≥12	-	0.95 (0.69, 1.33)	54/609 (8.9)	77/829 (9.3)
Leung, 2012 (IPT)	p06	EPDS >12	—	1.04 (0.66, 1.66)	25/78 (32.1)	24/78 (30.8)
Ortiz Collado, 2014 (Tourne)**	p09	EPDS ≥12	→	0.56 (0.36, 0.87)	24/92 (34.3)	27/58 (45.5)
Milgrom, 2011 (CBT)	p12	BDI-II ≥14		0.34 (0.14, 0.78)	6/47 (12.8)	16/42 (38.1)
Brugha, 2000 (CBT)	p13	Prev		0.51 (0.13, 1.98)	3/94 (3.0)	6/96 (6.0)
Zlotnick, 2011 (IPT)	p13	Incidence		1.01 (0.36, 2.84)	6/25 (24.0)	5/21 (23.8)
Zlotnick, 2001 (IPT)	p13	Incidence 🗲		0.08 (0.00, 1.34)	0/17 (0.0)	6/18 (33.0)
Zlotnick, 2006 (IPT)	p13	Incidence		0.22 (0.05, 0.96)	2/46 (4.3)	8/40 (20.0)
Cooper, 2015 (NR)	p18	Prev	—	1.05 (0.56, 1.98)	16/80 (20.0)	15/79 (19.0)
Dimidjian, 2016 (CBT,MT)	p26	Incidence		0.36 (0.18, 0.72)	8/43 (18.4)	22/43 (50.2)
Munoz, 2007 (CBT)	p26	Prev ←		0.19 (0.01, 3.75)	0/21 (0.0)	2/20 (10.0)
Phipps, 2013 (IPT)	p26	Incidence		0.50 (0.21, 1.21)	6/48 (12.5)	13/52 (25.0)
Gorman, 1997 (IPT)	p26	Prev		0.64 (0.17, 2.46)	3/20 (15.0)	4/17 (23.5)
Zlotnick, 2016 (IPT)	p26	Incidence	→	0.51 (0.30, 0.87)	16/101 (16.0)	30/96 (31.0)
Tandon, 2011 (CBT)	p32	Incidence		0.28 (0.08, 0.94)	3/32 (9.4)	9/27 (33.3)
Tandon, 2014 (CBT)	p40	Incidence		0.45 (0.19, 1.10)	6/41 (14.6)	11/34 (32.4)
Le, 2011 (CBT)	p52	Incidence		0.81 (0.29, 2.30)	6/77 (7.8)	7/73 (9.6)
Subtotal (I-squared = 39.0%, p	= 0.051)		♦	0.61 (0.47, 0.78)		
Health System						
Fontein-Kuipers, 2016 (Prenata	l) g37	EPDS ≥10		0.33 (0.19, 0.58)	14/218 (6.4)	42/215 (19.5)
MacArthur, 2002 (Postpartum)	p17	EPDS ≥13	+	0.68 (0.55, 0.84)	156/1087 (14.4)	208/977 (21.3)
Brugha, 2011 (Home visitor)	p26	EPDS ≥12	→	0.71 (0.53, 0.95)	113/1474 (7.7)	83/767 (10.8)
Subtotal (I-squared = 66.3%, p	= 0.051)		\diamond	0.60 (0.43, 0.83)		
PA						
Perales, 2015 (PA)	g39	CES-D ≥ 16		0.49 (0.25, 0.97)	11/90 (12.2)	19/77 (24.7)
Songoygard, 2012 (PA)	p13	EPDS ≥ 13		0.45 (0.14, 1.48)	4/379 (1.1)	8/340 (2.4)
Norman, 2010 (PA)	p16	EPDS >13		0.69 (0.29, 1.64)	7/62 (11.0)	12/73 (16.0)
Subtotal (I-squared = 0.0%, p =	0.792)		\Diamond	0.54 (0.33, 0.87)		
NOTE: Weights are from randor	n effects and	alysis				
		ı	 			
		.01	.05 .1 1 10			

^{**}Study-reported adjusted analysis was not statistically significant, although effect size shown in the forest plot, based on unadjusted data, is statistically significant.

Abbreviations: CBT= Cognitive-behavioral therapy; CES-D = Center for Epidemiologic Studies Depression Scale; CG = Confidence interval; CI = Confidence interval; EPDS = Edinburgh Postnatal Depression Scale; G = gestational period (weeks); IG = Intervention group; IPT = interpersonal therapy; LQ = Leverton Questionnaire; MT = Mindfulness Therapy; NR = Not reported; P = postpartum period (weeks); PA = Physical activity; Prev = Prevalence; RR = Risk ratio; Tourne = A psychosomatic humanist group intervention developed by Dr. Claude-Emile Tourne

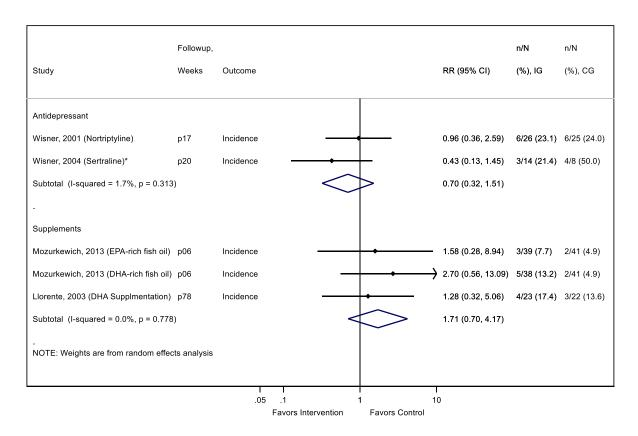
Figure 4. Forest Plot of Depression Incidence, Prevalence, or Exceeding a Symptom Cut-Off for Other Behavior-Based Interventions, Sorted by Followup Time



^{*}Study-reported adjusted analyses were statistically significant, although effect size shown in the forest plot, based on unadjusted percentages, is not statistically significant.

Abbreviations: BDI = Beck's Depression Inventory; CG = Confidence interval; CI = Confidence interval; EPDS = Edinburgh Postnatal Depression Scale IG = Intervention group; Mgmt = Management; P = postpartum period (weeks); PHQ = Patient Health Questionnaire; PPD = Postpartum period; Prev = Prevalence; RR = Risk ratio

Figure 5. Forest Plot of Depression Incidence, Prevalence, or Exceeding a Symptom Cut-Off for Antidepressants and Supplements, Sorted by Followup Time



 $\label{eq:abbreviations: CG = Confidence interval; CI = Confidence interval; DHA = Docosahexaenoic Acid; EPA = Eicosapentaenoic acid; IG = Intervention group; RR = Risk ratio$

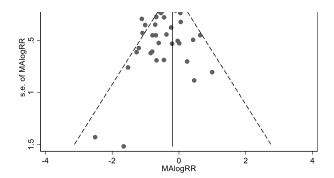
Figure 6. Forest Plot of Depression Symptom Scores, Grouped by Intervention Type

Study Fe	ollowup	N	Outcome	WMD in Change (95% CI)	Mean(SD) change, IG	Mean(SD) change, Co
Counseling						
Woolhouse, 2014 (MT) g2	26	23	CES-D	1.27 (-5.77, 8.31)	-2.3 (8.7)	-3.6 (8.4)
Leung, 2012 (IPT) p0	06	156	EPDS -	1.17 (-0.42, 2.76)	.9 (5)	3 (5.1)
Ortiz Collado, 2014 (Tourme)** p0	9	127	EPDS —	-3.00 (-5.00, -1.00)	-1.9 (5.5)	1.1 (5.9)
Zlotnick, 2011 (IPT) pr	13	54	EPDS ——	-0.29 (-3.29, 2.71)	-1.1 (5.3)	8 (5.9)
Dugravier, 2013 (NR) p ²	13	367	EPDS -	-0.20 (-1.33, 0.93)	-1.9 (5.5)	-1.7 (5.5)
Zlotnick, 2006 (IPT) p	13	86	BDI —	-0.01 (-3.42, 3.40)	-5.9 (7.2)	-5.9 (8.7)
Zlotnick, 2001 (IPT) p	13	35	BDI —	-6.70 (-11.13, -2.27)	-4.6 (7.4)	2.1 (5.8)
_e, 2011 (CBT) p ⁻	17	174	BDI-II —	-0.12 (-2.78, 2.54)	-6.5 (9.2)	-6.4 (8.7)
Gorman, 1997 (IPT) p2	26	30	BDI -	0.20 (-6.00, 6.40)	-1.2 (9.4)	-1.4 (7.4)
Dimidjian, 2016 (CBT,MT)* p2	26	50	EPDS —	-2.63 (-5.33, 0.07)	-1.1 (4.7)	1.5 (4.9)
Munoz, 2007 (CBT) p2	26	41	CES-D	-0.68 (-6.91, 5.55)	.2 (9.7)	.9 (10.6)
Tandon, 2014 (CBT) p2	27	76	BDI-II —	-6.00 (-10.50, -1.50)	-7.2 (9.5)	-1.2 (10.4)
Tandon, 2011 (CBT) p3	32	59	BDI-II -	-6.60 (-11.88, -1.32)	-7.4 (9.6)	8 (10.9)
Subtotal (I-squared = 61.3%, p = 0.002)				-1.51 (-2.84, -0.18)	. ,	
Health System						
Fontein-Kuipers, 2016 (Prenatal) g3	37	433	EPDS →	-3.28 (-4.01, -2.55)	6 (3.5)	2.7 (4.2)
Subtotal (I-squared = .%, p = .)			♦	-3.28 (-4.01, -2.55)		
PA						
Perales, 2015 (PA) g3	39	167	CES-D —	-4.16 (-6.76, -1.56)	-2.2 (7.9)	2 (9)
Norman, 2010 (PA)** p2	20	135	EPDS —	-3.06 (-4.98, -1.14)	-3.3 (5.8)	2 (5.5)
Subtotal (I-squared = 0.0%, p = 0.504)				-3.45 (-4.99, -1.91)		
Education						
Heh, 2003 (PPD Booklet)* p	13	70	EPDS —	-1.50 (-3.10, 0.10)	-5.7 (3.9)	-4.2 (2.9)
Subtotal (I-squared = .%, p = .)			ightharpoonup	-1.50 (-3.10, 0.10)		
Support						
Wiggins, 2004 (Home visitor) p6	31	452	EPDS -	-0.42 (-1.49, 0.65)	5 (5.5)	1 (5.3)
Subtotal (I-squared = .%, p = .)			•	-0.42 (-1.49, 0.65)		
Sleep						
Werner, 2016 (Sleep) p ²	16	53	HDRS -	-5.29 (-11.20, 0.62)	-8 (11.8)	-2.7 (10.1)
Subtotal (I-squared = .%, p = .)				-5.29 (-11.20, 0.62)		
Yoga						
Davis, 2015 (Yoga) g2	29	39	EPDS —	-0.53 (-3.48, 2.42)	-3.8 (4.2)	-3.2 (5.1)
Subtotal (I-squared = .%, p = .)				-0.53 (-3.48, 2.42)		
Supplements						
Mozurkewich, 2013 (EPA-rich fish oil) po	06	80	BDI	-0.56 (-3.00, 1.88)	-1.8 (5.4)	-1.2 (5.7)
Llorente, 2003 (DHA Supplmentation) p ² Subtotal (I-squared = 0.0%, p = 0.583)	17	89	BDI	0.40 (-2.00, 2.80) -0.07 (-1.79, 1.64)	-1.3 (6.3)	-1.7 (5.3)
NOTE: Weights are from random effects	analysis		Ť	(3) 110 17		
				i		
			-11.9 0	11.9		

^{*}Study-reported adjusted analyses were statistically significant, although effect size shown in the forest plot, based on unadjusted percentages, is not statistically significant.

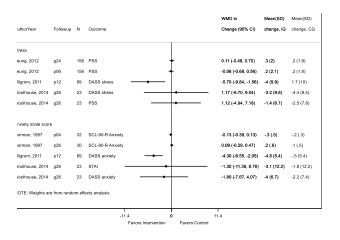
Abbreviations: BDI = Beck's Depression Inventory; CBT= Cognitive-behavioral therapy; CG = Confidence interval; CI = Confidence interval; DHA = Docosahexaenoic Acid; EPA = Eicosapentaenoic acid; EPDS = Edinburgh Postnatal Depression Scale; G = gestational period (weeks); IG = Intervention group; IPT = interpersonal therapy; MT = Mindfulness therapy; NR = Not reported; P = postpartum period (weeks); PA = Physical activity; PPD = Postpartum period; SD = Standard deviation; WMD = Weighted mean difference

Figure 7. Funnel Plot for Dichotomous Depression Outcome (Any Incidence, Prevalence, and Exceeding Symptom Scale Cut-Off)



Abbreviations: RR = Risk ratio; SE = Standard error

Figure 8. Forest Plot of Anxiety and Stress Scale Scores for Counseling Intervention Trials



Abbreviations: CG = Confidence interval; CI = Confidence interval; DASS = Depression, Anxiety, Stress Scale; G = gestational period (weeks); IG = Intervention group; P = postpartum period (weeks); PSS = Perceived Stress Scale; SCL = Symptom Checklist; SD = Standard deviation; STAI = State-Trait Anxiety Inventory; WMD = Weighted mean difference

Table 1. Characteristics of Included Studies, by Intervention Type

Intervention Type (Approach)	Author, Year Quality Country	N Rand (% FU)*	Population	Basis for population selection [†] (Excluded current depression)	Age group	# Sessions (hrs)	Intervention explicitly depression- focused?	Intervention Initiated [‡] (Perinatal phase spanned by intervention)	Intervention	Format Delivery	Provider
	Brugha, 2000 ⁵³ Fair UK	209 (90.9)	Primiparous, 12-20 weeks' gestation, at increased risk of PND	Depression (NR)	Adults & Adolescents	8 (14)	Yes	g16 (Pregnant)	Eight 2-hour weekly CBT antenatal group classes	Group, Couples In- person, Print	Nurse, OT
Counseling	Le, 2011 ⁸⁴ Fair US	(80.2)	Latinas, ≤24 weeks gestation, at high risk for depression (CESD ≥16 or personal or family history of depression)	Depression (Yes)	Adults	11 (16)	Yes	g14 (Both)	Eight 120-min weekly group CBT Mothers and Babies Course prenatal sessions and three individual postpartum booster sessions	Individual, Group In-person	Research Staff
(CBT)	Milgrom, 2011 ⁹⁷ Fair AUS	143 (62.2)	20-32 weeks' gestation	None (No)	Adults	8 (4)	Yes	g25 (Both)	Eight 30-min phone counseling sessions with self-guided CBT workbook	Individual Phone, Print	Psychologist
	Munoz, 2007 ⁸³ Fair US	41 (NR)	Low-income women, primarily immigrant Latina, 12-32 weeks' gestation, meeting high- risk criteria for MDE	Depression (Yes)	Adults	16 (NR)	Yes	g16 (Both)	12 weekly CBT prenatal mood management sessions and 4 postpartum booster sessions	Group In-person	Psychologist

Table 1. Characteristics of Included Studies, by Intervention Type

Intervention Type (Approach)		N Rand (% FU)*	Population	Basis for population selection [†] (Excluded current depression)	Age group	# Sessions (hrs)	Intervention explicitly depression-focused?	Intervention Initiated [‡] (Perinatal phase spanned by intervention)	Intervention	Format Delivery	Provider
	Tandon, 2011 ⁷⁹ Fair US	98 (60.2)	Low income, pregnant and up to 26-weeks postpartum, elevated depressive symptoms (CES-D≥16) and/or lifetime depressive episode (but were not currently exhibiting a depressive episode)	Depression (Yes)	Adults	11 (12)	Yes	p13 (Unclear /variable)	Six 120-min CBT group sessions and five 5-10 minute during one-on-one home visits	Individual, Group In-person	Psychologist, clinical social worker
	Tandon, 2014 ³⁸ Fair US	120 (97.4)	Low income, pregnant and up to 26 weeks postpartum, elevated depressive symptoms (CES-D ≥ 16) and/or lifetime depressive episode (but not currently exhibiting a depressive episode)	Depression (Yes)	Adults	13 (16)	Yes	p13 (Unclear /variable)	Six 120-min group CBT Mothers and Babies Course sessions, five 5-10 min home visit reinforcement, two booster sessions	Individual, Group In-person	Psychologist, clinical social worker

Table 1. Characteristics of Included Studies, by Intervention Type

Intervention Type (Approach)	Author, Year Quality Country	N Rand (% FU)*	Population	Basis for population selection [†] (Excluded current depression)	Age group	# Sessions (hrs)	Intervention explicitly depression- focused?	Intervention Initiated [‡] (Perinatal phase spanned by intervention)	Intervention	Format Delivery	Provider
Counseling (CBT,IPT)	Kozinsky, 2012 ⁹³ Fair HU	1438 (97.6)	Hungarian women, 25 weeks' gestation, only abstracted non-depressed subgroup, LQ≤11	None (Yes)	Adults	4 (12)	Yes	g25 (Pregnant)	Four 3-hour group IPT/CBT sessions	Group, Couples In-person	Psychiatrist, health visitors with training in psychiatry
Counseling (CBT,MT)	Dimidjian, 2016 ⁹⁰ Fair US	86 (80.2)	Pregnant adult women, up to 32 weeks' gestation, history of depression	Depression (Yes)	Adults	8 (16)	Yes	g16 (Pregnant)	Eight weekly, 2-hour sessions of mindfulness- based cognitive therapy for perinatal depression	Group In-person	Psychologist, Research Staff
Counseling (Couples)	Feinberg, 2008 ⁹¹ Fair US	169 (89.9)	Heterosexual couples living together expecting first child	None (No)	Adults	8 (NR)	No	g22.9 (Both)	Four prenatal psychoeducational group sessions, followed by 4 postnatal group sessions promoting positive joint parenting	Group, Couples In-person	NR
Counseling (IPT)	Gorman, 1997 ⁸¹ Fair US	45 (86.6)	Pregnant women in third trimester, high risk based on personal or family history of depression, low support, or life events	Both (No)	Both	5 (NR)	Yes	g32 (Pregnant)	Five psychoeduc- ation & IPT sessions during late pregnancy and first four weeks postpartum.	Individual In-person	NR

Table 1. Characteristics of Included Studies, by Intervention Type

Intervention Type (Approach)	Author, Year Quality Country	N Rand (% FU)*	Population	Basis for population selection [†] (Excluded current depression)	Age group	# Sessions (hrs)	Intervention explicitly depression- focused?	Intervention Initiated [‡] (Perinatal phase spanned by intervention)	Intervention	Format Delivery	Provider
	Leung, 2012 ⁹⁴ Fair HKG	156 (93)	14-32 weeks' gestation	None (Yes)	Adults	4 (6)	Yes	g20.2 (Pregnant)	Four 90-min group sessions targeting interpersonal issues and intergenerat- ional conflict	Group In- person	NR
	Phipps, 2013 ⁴¹ Good US	106 (94)	Adolescents (age ≤17 years at conception), <25 weeks' gestation, no current affective disorder.	Other (Yes)	Adolescents	6 (6)	Yes	g20.5 (Both)	Five 60-min prenatal IPT sessions (delivered in group and individual format), one postpartum session delivered in hospital after delivery	Individual, Group In-person, Video	NR
	Zlotnick, 2001 ⁸⁶ Fair US	37 (94.6)	Women receiving public assistance, 20- 32 weeks' gestation with at least one predictor of postpartum depression	Both (Yes)	Adults	4 (4)	Yes	g26 (Pregnant)	Four 60-min interpersonal therapy- oriented weekly group sessions	Group In-person	NR
	Zlotnick, 2006 ⁸⁷ Fair US	99 (86.9)	Women on public assistance, 23- 32 weeks' gestation and at risk for postpartum depression but	Both (Yes)	Adults	5 (5)	Yes	g27.5 (Both)	Four 6-minute prenatal group IPT sessions and one 50-min postpartum individual booster session.	Individual, Group In-person	Nurse

Table 1. Characteristics of Included Studies, by Intervention Type

Intervention Type (Approach)		N Rand (% FU)*	Population	Basis for population selection [†] (Excluded current depression)	Age group	# Sessions (hrs)	Intervention explicitly depression- focused?	Intervention Initiated [‡] (Perinatal phase spanned by intervention)	Intervention	Format Delivery	Provider
	Zlotnick, 2011 ⁸⁸ Fair US	54 (85.2)	not currently depressed 18 to 40 years old with past-year intimate partner violence	Other (Yes)	Adults	5 (5)	Yes	g21.3 (Pregnant)	Four weekly 60-min prenatal individual IPT sessions followed by one 60-min booster sessions within 2 weeks of delivery	Individual In-person	Research Staff
	Zlotnick, 2016 ⁴² Good US	205 (86.3)	Receiving public assistance, 20-35 weeks' gestation, ≥27 on the CSQ and no current depression	Both (Yes)	Adults	5 (7)	Yes	g27.1 (Both)	Four weekly 90-min IPT prenatal group sessions and one 50-min individual postnatal session	Individual, Group In-person	Nurse, Research Staff
Counseling (MT)	Woolhouse, 2014 ⁹² Fair AUS	32 (71.8)	11-33 weeks' gestation	None (No)	Adults	6 (12)	No	g19 (Pregnant)	Six 120-min weekly mindfulness- based group therapy sessions	Group In-person	Psychologist, Psychiatrist
Counseling (NR)	Cooper, 2015 ⁹⁵ Fair UK	301 (88.3)	Primiparous women scoring at risk of developing PND	Both (No)	Adults	11 (NR)	No	p30 (Postpartum)	11 home visits providing supportive counseling, parenting skills, education about infant	Individual	Nurse, Midwife

Table 1. Characteristics of Included Studies, by Intervention Type

Intervention Type (Approach)		N Rand (% FU)*	Population	Basis for population selection [†] (Excluded current depression)	Age group	# Sessions (hrs)	Intervention explicitly depression- focused?	Intervention Initiated [‡] (Perinatal phase spanned by intervention)	Intervention	Format Delivery	Provider
									development and behavior		
	Dugravier, 2013 ⁷² Fair FRA	367 (75.7)	First-time mothers age <26 and high- risk based on SES, 12-27 weeks gestation	Other (No)	Adults	14 (NR)	Yes	g19.5 (Both)	14 home visits to support effective parenting skills and use of health, community, and social support systems	Individual	Psychologist
Counseling (Tourne)	Ortiz Collado, 2014 ⁸⁹ Fair FRA, ESP	184 (69)	Low SES women, ≤20 weeks' gestation, at moderate to high risk of PND (≥3 on risk rating scale)	Both (Yes)	Adults	20 (23)	Yes	g12 (Pregnant)	Ten 135-min couples' psychosoma- tic humanist group sessions, ten followup phone calls	Group In- person, Phone	Midwife
Health System (Home visitor)	Brugha, 2011 ⁶⁶ Fair UK	2824 (79.4)	6 weeks' postpartum, <12 on EPDS	None (Yes)	Adults	NR (NR)	Yes	p6 (Postpartum)	Health visitor trained in systematic assessment of depressive symptoms	In-person Home visitor	Nurse
Health System (Postpartum care)	MacArthur, 2002 ⁷³ Fair UK	2064 (73)	Postpartum	None (No)	Both	NR (3)	Yes	p0 (Postpartum)	Postpartum care delivered by midwives with additional training in depression screening and management	Individual In-person	Midwife

Table 1. Characteristics of Included Studies, by Intervention Type

Intervention Type (Approach)		N Rand (% FU)*	Population	Basis for population selection [†] (Excluded current depression)	Age group	# Sessions (hrs)	Intervention explicitly depression- focused?	Intervention Initiated [‡] (Perinatal phase spanned by intervention)	Intervention	Format Delivery	Provider
Health System (Prenatal care)	Fontein- Kuipers, 2016 ⁷⁴ Fair NLD	433 (79.2)	4-14 weeks' gestation	None (No)	Adults	1 (NR)	Yes	g7 (Pregnant)	Midwives specially trained in prenatal care plus one computer-based assessment session with personalized feedback for pregnant women	Individual In- person, Web	Midwife
	Norman, 2010 ¹⁰¹ Fair AUS	161 (80.7)	6-10 weeks postpartum, ready for discharge from the postnatal ward	None (No)	Adults	8 (12)	No	p8 (Postpartum)	Eight 60-min group exercise sessions followed by 30-min education sessions	In- person, Print	Midwife, PT, Psychologist, Dietician Speech pathologist
PA (PA)	Perales, 2015 ¹⁰⁰ Good ESP	184 (90.7)	9-12 weeks' gestation	None (No)	Adults	90 (90)	No	g10.5 (Both)	Ninety 60 min group exercise sessions (three times per week for 30 weeks)	Group In-person	Physician, Fitness specialist
	Songoyg- ard, 2012 ⁹⁹ Fair NOR	855 (84.1)	18 weeks' gestation	None (No)	Adults	12 (12)	No	g18 (Pregnant)	Twelve 60- min group exercise sessions with instructions for home exercise and dietary advice	Individual, Group In-person	PT

Table 1. Characteristics of Included Studies, by Intervention Type

Intervention Type (Approach)	Author, Year Quality Country	N Rand (% FU)*	Population	Basis for population selection [†] (Excluded current depression)	Age group	# Sessions (hrs)	Intervention explicitly depression- focused?	Intervention Initiated [‡] (Perinatal phase spanned by intervention)	Intervention	Format Delivery	Provider
Education (PND Booklet)	Heh, 2003 ¹⁰² Fair TW	70 (100)	First-time mothers, 4-6 weeks postpartum, EDPS ≥10	Depression (No)	Adults	1 (NR)	Yes	p5 (Postpartum)	One educational booklet on PND received 6 weeks postpartum	Individual Print	Self
	Hayes, 2001 ¹⁰³ Fair AUS	206 (91.2)	First-time mothers, 12-28 weeks' gestation	None (Yes)	Adults	1 (NR)	Yes	g20 (Pregnant)	One PND informational session reviewing an educational package with an experienced midwife	Individual, Family In-person	Midwife
Education (PND Edu)	Howell, 2012 ⁷⁵ Fair US	540 (78)	Black/African American or Hispanic/Latino postpartum women, 0-3 days postpartum	None (No)	Adults	2 (0)	Yes	p0 (Postpartum)	15 min in- person PND educational session in the hospital post- delivery and followup phone call	Individual In- person, Phone	Social worker
	Howell, 2014 ⁷⁶ Fair US	540 (86)	White or Asian women, 0-2 days postpartum	None (No)	Adults	2 (0)	Yes	p0 (Postpartum)	15 min in- person PND educational session in the hospital post- delivery and follow-up phone call	Individual In- person, Phone	Social worker
Education (Prenatal Gen Edu)	Fisher, 2016 ⁸⁰ Good AUS	400 (91)	Primiparous women, <6 weeks postpartum	None (No)	Both	1 (6)	No	p6 (Postpartum)	Single 6-hour psychoeduc- ational group session for couples that are first-time parents	In- person, Print	Nurse

Table 1. Characteristics of Included Studies, by Intervention Type

Intervention Type (Approach)		N Rand (% FU)*	Population	Basis for population selection [†] (Excluded current depression)	Age group	# Sessions (hrs)	Intervention explicitly depression- focused?	Intervention Initiated [‡] (Perinatal phase spanned by intervention)	Intervention	Format Delivery	Provider
Education (Prenatal PND module)	Maimburg, 2015 ¹⁰⁴ Good DNK	1193 (90)	Nulliparous women, 10- 22 weeks' gestation	None (No)	Adults	3 (9)	No	g24 (Pregnant)	Three 3-hour prenatal group education sessions, including a didactic session on PND	Group In-person	Midwife
Support (Case Mgmt)	Kenyon, 2016 ⁶⁸ Good UK	1324 (92)	Nulliparous women, <28 weeks' gestation, with social risk factors	Other (No)	Both	NR (NR)	No	g13 (Both)	Case management by lay pregnancy outreach worker, including support and advice (sessions NR)	Individual In- person, Phone, Email or Text	Peer
Support (Community referral)	Wiggins, 2004 ⁶⁷ Good UK	731 (90)	Living in economically deprived districts, ≤10 weeks postpartum	None (No)	Adults	7 (10)	Yes	p9 (Postpartum)	Referral to community support organizations for their standard service; services varied by community organization.	Group In- person, Phone	Community group

Table 1. Characteristics of Included Studies, by Intervention Type

Intervention Type (Approach)	Quality Country	N Rand (% FU)*	Population	Basis for population selection [†] (Excluded current depression)	Age group	# Sessions (hrs)	Intervention explicitly depression- focused?	Intervention Initiated [‡] (Perinatal phase spanned by intervention)	Intervention	Format Delivery	Provider
Support (Home visitor)	Morrell, 2000 ⁸² Fair UK	623 (79.1)	At delivery	None (No)	Both	10 (30)	No	p0 (Postpartum)	Ten 3-hour support worker visits per day over first 28 days postpartum, providing practical and emotional support	Individual	Midwife
	Wiggins, 2004 ⁶⁷ Good UK	731 (90)	Living in economically deprived districts, ≤10 weeks postpartum	None (No)	Adults	7 (10)	No	p9 (Postpartum)	Up to 22 in- person supportive listening home visits	Individual In-person	Health visitor
Support (Peer	Dennis, 2003 ¹⁰⁵ Fair CAN	42 (97.6)	8-12 weeks postpartum, at high-risk for postpartum depression (EPDS >9)	Depression (No)	Adults	5 (3)	Yes	p10 (Postpartum)	Telephone- based peer support, length or number of sessions at discretion of peer volunteers.	Individual Phone	Peer
support)	Dennis, 2009 ⁷⁷ Fair CAN	701 (85.6)	New mothers, 2 weeks postpartum, high risk of PND (EPDS >9)	Depression (No)	Adults	9 (2)	Yes	p2 (Postpartum)	Minimum of 4 peer phone support contacts	Individual Phone	Peer
Support (Support group)	Reid, 2002 ¹⁰⁶ Fair UK	1004 (73)	Primiparous women, 34-37 weeks' gestation	None (No)	Adults	NR	No	p35.5 (Postpartum)	Weekly 2- hour support nondirective group sessions (only 18% attended any meetings)	Group In- person, Print	Midwife

Table 1. Characteristics of Included Studies, by Intervention Type

Intervention Type (Approach)		N Rand (% FU)*	Population	Basis for population selection [†] (Excluded current depression)	Age group	# Sessions (hrs)	Intervention explicitly depression- focused?	Intervention Initiated [‡] (Perinatal phase spanned by intervention)	Intervention	Format Delivery	Provider
	Stamp, 1995 ¹⁰⁷ Fair AUS	144 (87)	<24 weeks' gestation, risk of postnatal depression	Both (No)	Adults	3 (NR)	No	g14 (Pregnant)	Two antenatal nondirective, practical, and supportive group sessions held at 32- and 36-weeks' gestation and at 6-weeks postpartum	Group In-person	Midwife
Sleep	Hiscock, 2014 ⁷⁸ Fair AUS	770 (71)	Primary caregiver of newborn infants 7-10 days postpartum	None (No)	Adults	2 (NR)	No	p4 (Postpartum)	One mailed information packet focused on infant crying and sleeping, and parent self-care; One telephone call (min NR); One 1.5-hour group session		Nurse, Psychologist
(Sleep)	Werner, 2016 ⁸⁵ Fair US	54 (64.8)	28-38 weeks' gestation	Both (No)	Adults	4 (NR)	No	p36 (Both)	Three in- person sessions plus 1 phone session teaching skills to manage infant crying and promote sleep, plus psychological support	Individual In- person, Phone	Psychologist

Table 1. Characteristics of Included Studies, by Intervention Type

Intervention Type (Approach)	Author, Year Quality Country	N Rand (% FU)*	Population	Basis for population selection [†] (Excluded current depression)	Age group	# Sessions (hrs)	Intervention explicitly depression-focused?	Intervention Initiated [‡] (Perinatal phase spanned by intervention)	Intervention	Format Delivery	Provider
Sleep (Other)	Hiscock, 2002 ¹⁰⁹ Fair AUS	156 (98.7)	Women with infants 6-12 months of age reporting infant sleep problems, not receiving treatment for postnatal depression	Both (No)	Adults	3 (NR)	No	p37 (Postpartum)	3 private consultation sessions to promote infant sleep	Individual In-person	Physician
Yoga (Yoga)	Davis, 2015 ¹¹⁰ Fair US	46 (87.0)	Women with elevated anxiety symptoms, up to 28 weeks' gestation; EPDS ≥ 9	Both (No)	Adults	8 (10)	No	g20.8 (Pregnant)	Eight 75-min yoga sessions	Individual, Group In-person, Video	Fitness instructor
Debrief	Priest, 2003 ¹¹¹ Fair AUS	1745 (80.3)	1 to 3 days post-delivery	None (No)	Adults	1 (1)	No	p0 (Postpartum)	One 15 to 60- min standardized debriefing session in hospital	Individual In-person	Midwife
(Debrief)	Small, 2000 ⁴⁴ Fair AUS	1041 (88)	Operative delivery, at least 1 day postpartum	Other (No)	Both	1 (1)	No	p0 (Postpartum)	One debriefing session, up to 60 min, with midwife	Individual In-person	Midwife
Other (Expressive writing)	Di Blasio, 2015 ¹¹² Fair ITA	120 (94.2)	Women who had given birth in past few days	None (No)	Adults	2 (1)	No	p0 (Postpartum)	Two, 15-20 min expressive writing sessions in 1 day.	Individual Print	Self

Table 1. Characteristics of Included Studies, by Intervention Type

Intervention Type (Approach)		N Rand (% FU)*	Population	Basis for population selection [†] (Excluded current depression)	Age group	# Sessions (hrs)	Intervention explicitly depression- focused?	Intervention Initiated [‡] (Perinatal phase spanned by intervention)	Intervention	Format Delivery	Provider
Antidepress- ant (Nortriptyline)	Wisner, 2001 ⁴⁶ Fair US	58 (92.2)	35 weeks' gestation or less; history of postpartumonset MDD in the previous 5 years but no current treatment for depression	Depression (Yes)	Adults	0 (0)	Yes	p0 (Postpartum)	Nortriptyline	Individual Pharm	Nurse, Psychiatrist, Research Staff
Antidepress- ant (Sertraline)	Wisner, 2004 ⁴⁵ Fair US	22 (88.0)	35 weeks' gestation or less; history of postpartum- onset MDD in the previous 5 years but no current treatment for depression	Depression (Yes)	Adults	0 (0)	Yes	p0 (Postpartum)	Sertraline	Individual Pharm	Physician, Psychiatrist
Supplements (DHA Supplement- ation)	Llorente, 2003 ⁵¹ Fair US	101 (64.8)	Women planning on breastfeeding their infants exclusively for at least 4 months within 1 week postpartum	None (No)	Adults	NA (NR)	Yes	p1 (Postpartum)	DHA Supplement- ation	Individual Pharm	NR
Supplements (DHA-rich fish oil)	Mozurkew- ich, 2013 ⁵⁰ Good US	126 (93.4)	12-20 weeks' gestation, EPDS 9-19 or history of depression	Depression (Yes)	Adults	4 (NR)	Yes	g16 (Both)	DHA-rich fish oil supplement- ation	Individual Pharm	Physician

Table 1. Characteristics of Included Studies, by Intervention Type

Intervention Type (Approach)	Quality	N Rand (% FU)*	Population	Basis for population selection [†] (Excluded current depression)	Age group	# Sessions (hrs)	Intervention explicitly depression-	Intervention Initiated [‡] (Perinatal phase spanned by intervention)	Intervention	Format Delivery	Provider
Supplements (EPA-rich fish oil)	Mozurkew- ich, 2013 ⁵⁰ Good US		12-20 weeks' gestation, EPDS 9-19 or history of depression	Depression (Yes)	Adults	4 (NR)	Yes	g16 (Both)	EPA-rich fish oil supplement- ation	Individual Pharm	Physician

^{*} Followup at the assessment closest to 6 months postpartum

Abbreviations: AUS = Australia; CAN = Canada; CBT= Cognitive-behavioral therapy; CES-D = Center for Epidemiologic Studies Depression Scale; CSQ = Cognitive Style Questionnaire; DHA = Docosahexaenoic Acid; DNK = Denmark; EPA = Eicosapentaenoic acid; EPDS = Edinburgh Postnatal Depression Scale; ESP = Spain; FRA = France; FU = followup; G = gestational period (weeks); HKG = Hong Kong; Hrs = hours; HU = Hungary; IPT = interpersonal therapy; ITA = Italy; LQ = Leverton Questionnaire; MDD = Major Depressive Disorder; MDE = Major Depressive Episode; Min = Minute; MT = Mindfulness Therapy; NA = Not applicable; NLD = New Zealand; NOR = Norway; NR = Not reported; P = postpartum period (weeks); PA = Physical activity; PND = Postnatal depression; Rand = randomized; SES = socioeconomic status; UK = United Kingdom; US = United States

[†] Both = participants included if they had depression-related or non-depression-related risk factors; Depression = depression history or symptoms at baseline; None = not selected for increased risk of PND; Other = non-depression-related risk factors (e.g., socioeconomic, social)

[‡] Estimated average week that the intervention was initiated; "g" indicates during gestation and "p" indicates postpartum; thus, for example, g37=37 weeks' gestation and p12=12 weeks postpartum

Table 2. Summary of Study Characteristics, by Intervention Type

	N	Good	Conducted	IG initiated during	Adults	Screening/	Pop Selection	Pop	Excluded Dep dx/	Majority non-	Primarily low-SES
Intervention	Randomized	quality,	in the US,	pregnancy,	only,	Outreach*,	Depression	Unselected,	high sx, k	white,	participants,
Category	(k)	k (%)	k (%)	k (%)	k (%)	k (%)	only, k (%)	k (%)	(%)	k (%)	k (%)
Overall	22,385 (50)	8 (16)	20 (40)	26 (52)	42 (84)	42 (84)	12 (24)	23 (46)	20 (40)	11 (22)	13 (26)
Counseling	4107 (20)	2 (10)	12 (60)	17 (85)	17 (85)	17 (85)	6 (30)	5 (25)	13 (65)	8 (40)	10 (50)
Health	5321 (3)	0 (0)	0 (0)	1 (33.3)	2 (66.7)	3 (100)	0 (0)	3 (100)	1 (33.3)	0 (0)	0 (0)
System											
PA	1200 (3)	1 (33.3)	0 (0)	2 (66.7)	3 (100)	3 (100)	0 (0)	3 (100)	0 (0)	0 (0)	0 (0)
Education	2949 (6)	2 (33.3)	2 (33.3)	2 (33.3)	5 (83.3)	6 (100)	1 (16.7)	5 (83.3)	1 (16.7)	2 (33.3)	1 (16.7)
Support	4569 (7)	2 (28.6)	0 (0)	2 (28.6)	5 (71.4)	7 (100)	2 (28.6)	3 (42.9)	2 (28.6)	0 (0)	2 (28.6)
Sleep	980 (3)	0 (0)	1 (33.3)	0 (0)	3 (100)	2 (66.7)	0 (0)	1 (33.3)	0 (0)	1 (33.3)	0 (0)
Yoga	46 (1)	0 (0)	1 (100)	1 (100)	1 (100)	0 (0)	0 (0)	0 (0)	0 (0)	0 (0)	0 (0)
Debriefing	2786 (2)	0 (0)	0 (0)	0 (0)	1 (50)	2 (100)	0 (0)	1 (50)	0 (0)	0 (0)	0 (0)
Expressive	120 (1)	0 (0)	0 (0)	0 (0)	1 (100)	1 (100)	0 (0)	1 (100)	0 (0)	0 (0)	0 (0)
Writing											
AD	80 (2)	0 (0)	2 (100)	0 (0)	2 (100)	1 (50)	2 (100)	0 (0)	2 (100)	0 (0)	0 (0)
Omega-3	227 (2)	1 (50)	2 (100)	1 (50)	2 (100)	0 (0)	1 (50)	1 (50)	1 (50)	0 (0)	0 (0)
fatty acids											

^{*}Number recruited via screening or outreach versus volunteer opt-in

Abbreviations: AD = Antidepressants; Dx = Diagnosis; IG = Intervention group; K = number of studies; PA = Physical activity; POP = Population; DEP = Depression; SES = socioeconomic status; Sx = Symptoms; US = United States

Table 3. Summary of Intervention Characteristics, by Intervention Type

Intervention		Depression- focused intervention,	Parenting/ attachment	Conducted in primary care/OB-GYN,	Involved group sessions,	Involved individual sessions,	Involved home visits,	Weeks duration,	Sessions, median	Hours, median
Category	k		focus, k (%)	k (%)	k (%)	k (%)		median (range)	(range)	(range)
Overall	52	32 (61.5)	6 (11.5)	10 (19.2)	24 (46.2)	35 (67.3)	8 (15.4)			
Counseling	20	17 (85)	4 (20)	3 (15)	15 (75)	11 (55)	4 (20)	8 (4-70)	8 (4-20)	12 (4-23.3)
Health	3	3 (100)	0 (0)	1 (33.3)	0 (0)	3 (100)	1 (33.3)	NA	NA	NA
System										
PA	3	0 (0)	0 (0)	0 (0)	3 (100)	1 (33.3)	0 (0)	12 (8-30)	12 (8-90)	12 (12-90)
Education	6	4 (66.7)	1 (16.7)	2 (33.3)	1 (16.7)	4 (66.7)	0 (0)	0.14 (0.14-5)	1 (1-3)	0.5 (0.5-9)
Support	8	2 (28.6)	0 (0)	0 (0)	3 (37.5)	5 (62.5)	3 (37.5)	14 (4-52)	7 (3-10)	2.9 (2.1-30)
Sleep	3	0 (0)	1 (33.3)	1 (33.3)	1 (33.3)	2 (66.7)	0 (0)	12 (12-20)	3 (2-4)	NR
Yoga	1	0 (0)	0 (0)	0 (0)	1 (100)	1 (100)	0 (0)	8 (NA)	8 (NA)	10 (NA)
Debriefing	2	0 (0)	0 (0)	0 (0)	0 (0)	2 (100)	0 (0)	0.14 (0.14)	1 (1)	0.7 (0.7-1)
Other:	1	1 (100)	0 (0)	0 (0)	0 (0)	1 (100)	0 (0)			
Expressive										
writing										
AD	2	2 (100)	0 (0)	1 (50)	0 (0)	2 (100)	0 (0)	20 (20)	NA	NA
Omega-3 fatty acids	3	3 (100)	0 (0)	2 (66.7)	0 (0)	3 (100)	0 (0)	32 (16-32)	NA	NA

Abbreviations: AD = Antidepressants; OB-GYN = Obstetrics and gynecology; NA = Not applicable; PA = Physical activity

Table 4. Meta-Analysis Results Summary for the Outcome Depression Incidence, Prevalence, or Exceeding a Symptom Cut-Off

	Pooled						
Subgroup of trials	RR	LCI	UCI	k	l ²	N	Tau
All included trials	0.73	0.65	0.82	42	49	17,411	0.23
Counseling	0.61	0.47	0.78	17	39	3094	0.29
Health System (DL)	0.60	0.43	0.83	3	66	4738	0.23
Physical Activity (DL)	0.54	0.33	0.87	3	0	1021	0.00
Health System (REML)	0.58	0.22	1.53	3	66	4738	0.30
Physical Activity (REML)	0.54	0.18	1.57	3	0	1021	0.00
Omega-3 fatty acids	1.71	0.70	4.17	3	0	204	0.00
Debriefing	1.04	0.88	1.22	2	27	2662	0.07
Drop Omega-3, Debriefing	0.69	0.61	0.78	38	33	15,003	0.19
Conducted in the USA*	0.54	0.43	0.69	15	0	1875	0.00
Conducted outside the USA*	0.74	0.64	0.84	23	33	13,128	0.19
Unselected participants*	0.75	0.65	0.86	18	41	12,278	0.18
Selected participants (on any basis)*	0.60	0.50	0.72	20	10	2725	0.13
Selected participants (on any basis)*, counseling trials only	0.55	0.43	0.68	14	0	1411	0.00
Selected participants for depression symptoms or history*	0.50	0.38	0.66	10	0	786	0.00
Intervention during pregnancy ONLY*	0.64	0.47	0.87	11	60	4564	0.37
Intervention during postpartum ONLY*	0.76	0.67	0.85	16	8	8,551	0.07
Intervention spans both pregnancy and postpartum*	0.61	0.49	0.76	9	0	1754	0.00
Any intervention components during pregnancy*	0.62	0.51	0.77	20	44	6318	0.28
Any interventions components postpartum*	0.73	0.65	0.81	25	9	10305	0.08
1-3 month outcomes*	0.76	0.63	0.92	21	39	7349	0.24
>3-6 month outcomes*	0.69	0.58	0.81	19	24	8063	0.16
>6-12 month outcomes*	0.62	0.46	0.84	6	0	673	0.00
CBT interventions	0.51	0.33	0.79	8	49	2128	0.41
CBT Moms and Babies Program	0.47	0.26	0.84	4	0	325	0.00
IPT interventions	0.71	0.5	1.00	8	42	2095	0.30
IPT ROSE Program	0.50	0.32	0.80	5	12	464	0.19
Any dichotomous depression outcome	0.73	0.65	0.82	42	49	17,411	0.23
Incidence outcome only	0.63	0.45	0.89	15	55	2856	0.42
Incidence or prevalence outcomes only	0.73	0.59	0.91	31	31	5081	0.27
Any dichotomous depression outcome*	0.69	0.61	0.78	38	33	15,003	0.19
Incidence outcome only*	0.50	0.38	0.66	11	0	907	0.00
Incidence or prevalence outcomes only*	0.56	0.44	0.72	16	0	1692	0.00

^{*}Excluded Debriefing and Omega-3 fatty acid intervention trials

Abbreviations: CBT = cognitive behavioral therapy; DL= Dersimonian & Laird model; IPT = interpersonal therapy; k = number of study arms in the meta-analysis; LCI = lower confidence interval; N = total number of participants analyzed in all studies included in the analysis; REML = restricted maximum likelihood model; RR = risk ratio; UCI = upper confidence interval

Table 5. Strength of Evidence Among 50 Included Trials (n=22,385), by Intervention Type

Key question	No. of Studies, (No. of Observations)	Summary of findings	Consistency/ precision	Reporting bias	Overall study quality	Body of evidence limitations	EPC assessment of overall strength of evidence	Applicability
KQ1. Counseling	20 (4107)	Counseling interventions reduced the risk of perinatal depression, primarily using cognitive behavioral therapy and interpersonal therapy. In pooled analyses, the likelihood of perinatal depression was 39% lower in intervention participants than controls (pooled RR=0.61 [95% CI, 0.47 to 0.78], 17 trials, n=3094, I ² =39%, ARD range +1.3% to -31.8%). Depression symptom severity was reduced by 1.5 points more in intervention than control participants (WMD=-1.51 [95% CI -2.84 to -0.18], 13 trials, n=1367, I ² =61%)	Reasonably consistent, reasonably precise	Suspected	Good: 2 Fair: 18	Small studies effect suggests possible overestimate of effect size, many small n trials, relatively few good-quality trials. Dichotomous depression outcomes are a mix of incidence, prevalence, and being above a severity cutoff.	Moderate	60% conducted in the US, most targeting women at increased risk of PND, most initiating the intervention during pregnancy. Interventions are not widely available and require specialized training.
Health System	3 (5321)	All three health system interventions reduced the risk of perinatal depression by 29% to 69%, although the pooled effect was not statically significant (REML RR=0.58 [95% CI, 0.22 to 1.53], k=3, n=4738, I²=66%, ARD range -3.1% to -13.1%). One trial each reported improvements in anxiety and SF-36 mental health component scores, but the third found no difference in SF-36 scores.	Reasonably consistent, Imprecise	None detected	Good: 0 Fair: 3	One trial reported results only for the subset of women who had not developed elevated symptoms by 6 weeks postpartum. One trial was a nonrandomized clinical trial	Low	Problematic. All conducted outside the US in health care systems that are very different from the US (e.g., postpartum home visitors are part of usual care)

Table 5. Strength of Evidence Among 50 Included Trials (n=22,385), by Intervention Type

Key question	No. of Studies, (No. of Observations)	Summary of findings	Consistency/ precision	Reporting bias	Overall study quality	Body of evidence limitations	EPC assessment of overall strength of evidence	Applicability
Physical Activity	3 (1200)	One of the physical activity trials demonstrated a statistical significant reduction in the risk of perinatal depression, with 12.2% of intervention participants exceeding an EPDS threshold vs 24.7% of control participants. Absolute risk differences were smaller and not statistically significant in the other trials (range -1.3% to -5.0%).	Reasonably consistent, Imprecise	None detected	Good: 1 Fair: 2	Small body of evidence, only one study showed statistically significant between-group differences	Insufficient	None conducted in the US, only included unselected populations, however studies covered both pregnant and postpartum women
Education	6 (2949)	Most trials did not find a benefit, however one of the two US-based trials found a promising short-term benefit of a brief PND education session in the hospital after delivery with one brief followup phone call (6.3% of IG women EPDS≥10, vs. 11.4% in CG, aOR=0.45 [95% CI 0.21 to 0.92]). Effect size was smaller and not statistically significant upon replication.	Inconsistent, Imprecise	None detected	Good: 2 Fair: 4	Wide variety of approaches, minimal replication or similar interventions; the one replicated intervention had mixed findings	Insufficient	Only 2 trials of the same intervention conducted in the US
Supportive Interventions	7 (4569)	Three of the trials showed benefits of treatment, although effects were either not large, of marginal statistical significance, or based on a very small sample. Phone-based support by trained peers with history of PND showed most promise.	Inconsistent, Imprecise	None detected	Good: 2 Fair: 5	Wide variety of approaches with minimal replication, adherence was very low in one of two non-directive support group interventions	Insufficient	None conducted in the US, some embedded in health care systems with very low applicability to the US.

Table 5. Strength of Evidence Among 50 Included Trials (n=22,385), by Intervention Type

Key question	No. of Studies, (No. of Observations)	Summary of findings	Consistency/ precision	Reporting bias	Overall study quality	Body of evidence limitations	EPC assessment of overall strength of evidence	Applicability
Sleep	3 (980)	Mixed results, but some promising findings, including a 43% reduction in the odds of PND in one study (aOR=0.57 [95% CI 0.34 to 0.94])	Inconsistent, Imprecise	None detected	Good: 0 Fair: 3	Low	Insufficient	Only one small trial conducted in the US (n=54); targeted both early and later postpartum phases.
Yoga	1 (46)	No statistically significant or potentially clinically important differences between group in depression severity (MD in change in depression symptoms at post-test: 0.1 [95% CI3.2 to 3.5]) or anxiety.	Consistency NA, Imprecise	None detected	Good: 0 Fair: 1	Single small study	Insufficient	Conducted in the US, among women with elevated anxiety and depressive symptoms
Debriefing	2 (2786)	No benefit of debriefing the birth experience (pooled RR=1.04 [95% CI, 0.88 to 1.22], k=2, n=2662 I ² =27%)	Reasonably consistent, reasonably precise	None detected	Good: 0 Fair: 2	Only 2 trials	Low	Neither conducted in the US
Expressive Writing	1 (120)	Expressive writing not clearly associated with PND risk in single relatively small study (RR=0.55 [95% CI 0.20 to 1.53]).	Consistency NA, Imprecise	None detected	Good: 0 Fair: 1	Single small study	Insufficient	Not conducted in the US
Anti- depressants	Sertraline: 1 (22) Nortriptyline: 1 (58)	Sertraline may reduce the risk of PND, but nortriptyline is unlikely to reduce the risk of PND	Consistency NA, Imprecise	None detected	Good: 0 Fair: 2	Single very small study for each agent	Insufficient	Conducted in the US, recruitment through healthcare setting, both in women with a history of PND
Omega-3 fatty acids	2 (227)	Supplementation with omega-3 fatty acids (DHA, EPA) is not associated with a reduced likelihood of PND (pooled RR=1.71 [95% CI 0.70 to 4.17], k=2, n=204, l ² =0)	Reasonably consistent, reasonably precise	None suspected	Good: 1 Fair: 1	Very small body of evidence	Low	Both US-based, unselected and at- risk populations, including pregnant and post-partum women

Table 5. Strength of Evidence Among 50 Included Trials (n=22,385), by Intervention Type

Key question	No. of Studies, (No. of Observations)	Summary of findings	Consistency/ precision	Reporting bias	Overall study quality	Body of evidence limitations	EPC assessment of overall strength of evidence	Applicability
KQ2. Harms of interventions	Behavior-based: 0 (0) Omega-3 fatty acids: 1, (126) Nortriptyline: 1 (58) Sertraline: 1 (22)	Adverse events were not reported in behavior-based trials, but other outcomes consistently trended in direction of benefit or no effect. No adverse events were reported in either treatment group in one trial of omega-3 fatty acids. Nortriptyline was associated with constipation (78% vs. 22%), but there were no differences in withdrawal due to adverse effects. One patient taking nortriptyline converted to mania (vs. none taking placebo). Sertraline with associated with an increased risk of dizziness (57% vs. 13%) and drowsiness (100% vs 50%). Three patients taking sertraline withdrew due to adverse effect (vs. none taking placebo). One patient taking sertraline converted to mania (vs. none taking sertraline converted to mania (vs. none taking placebo).	Consistency NA, Imprecise	None suspected	Good: 1 Fair: 2	For the antidepressants, underpowered to detect serious adverse events such as conversion to mania	Behavior- based, DHA: Low Others: Insufficient	Antidepressant trials conducted in the US.

Abbreviations: AD = Antidepressants; aOR = Adjusted Odds Ratio; CG = Control group; CI = Confidence interval; DHA = Docosahexaenoic Acid; EPA = Eicosapentaenoic acid; EPDS = Edinburgh Postnatal Depression Scale; IG = Intervention group; K = number of studies; KQ = Key question; MD = Mean difference; NA = Not applicable; PA = Physical activity; PND = Postnatal depression; DEP = Depression; REML = Restricted maximum likelihood model; RR = Risk Ratio; SES = Socioeconomic status; SF-36 = Short form-36; US = United States; Vs = Versus

Table 6. Number Needed to Treat to Avoid One Case of Perinatal Depression for Counseling Interventions, Across Three Levels of Risk

Percent expected to		95% Confidence
develop PND in usual care	Number needed to Treat	interval
10%	25.6	(18.9 to 45.5)
19%	13.5	(9.9 to 23.9)
31%	8.3	(6.1 to 14.7)

Abbreviations: CI = Confidence interval; PND = Postnatal depression

Literature Search Strategies for Primary Literature

Databases searched: Cochrane Central Register of Controlled Trials (CENTRAL) MEDLINE PsycInfo PubMed

Key:

/ = MeSH subject heading

\$ = truncation

* = truncation ab = word in abstract

adj# = adjacent within x number of words

cc = classification code

hw = subject heading word

id = key phrase identifier

kw = keyword

md = methodology

pt = publication type

ti = word in title

Cochrane Central Register of Controlled Trials (Wiley)

Issue 10 of 12, February 2018

```
Search Name:
                 Postpartum depression prevention KQ search FINAL
        pregnan*:ti,ab,kw
                                  32053
#1
#2
        prenatal:ti,ab,kw 4181
        pre natal:ti,ab,kw
#3
                                  69
#4
        perinatal:ti,ab,kw
                                  3132
#5
        peri natal:ti,ab,kw
                                  10
#6
        antenatal:ti,ab,kw
                                  2160
#7
        ante natal:ti,ab,kw
                                  26
#8
        antepartum:ti,ab,kw
                                  295
#9
        ante partum:ti,ab,kw
                                  19
        postnatal:ti,ab,kw
#10
                                  2354
#11
        post natal:ti,ab,kw
                                  185
#12
        postpartum:ti,ab,kw
                                  4489
        post partum:ti,ab,kw
#13
                                  753
#14
        (new next mother*):ti,ab,kw
                                           96
#15
        puerperal:ti,ab,kw
                                  869
        65-#15
#16
                                  36870
#17
        depress*:ti,ab,kw
                                  48301
#18
        dysthym*:ti,ab,kw
                                  647
#19
        (anxiety or anxious):ti,ab,kw
                                           26211
#20
        blues:ti,ab,kw
                         65
#21
        #17 or #18 or #19 or #20 63262
#22
        prevent*:ti,ab,kw
                                  95755
        (reduc* or decreas*):ti,ab,kw near/5 (risk or incidence* or symptom*):ti,ab,kw 45109
#23
        (reduc* or decreas*):ti,ab,kw near/5 (depress* or unhapp* or melanchol* or despond* or despair or grief or
#24
malaise):ti,ab,kw 5054
#25
        relaps*:ti,ab,kw 19197
#26
        #22 or #23 or #24 or #25 144707
#27
        #16 and #21 and #26 Publication Year from 2012 to 2016, in Trials
                                                                             289
```

Medline (Ovid)

Database: Epub Ahead of Print, In-Process & Other Non-Indexed Citations, Ovid MEDLINE(R) Daily and Ovid MEDLINE(R) <1946 to Present>

- 1 Pregnancy/ (834482)
- 2 Pregnant women/ (6519)
- 3 Prenatal care/ (24446)
- 4 Perinatal care/ (3772)
- 5 Postnatal care/ (4948)
- 6 Postpartum period/ (22822)
- 7 Peripartum period/ (688)
- 8 Maternal Health Services/ (12346)
- 9 Puerperal Disorders/ (11065)
- 10 pregnan\$.ti,ab. (451852)
- 11 prenatal.ti,ab. (84508)
- 12 pre natal.ti,ab. (1009)
- 13 perinatal.ti,ab. (64187)
- 14 peri natal.ti,ab. (184)
- 15 antenatal.ti,ab. (29619)
- 16 ante natal.ti,ab. (481)
- 17 antepartum.ti,ab. (5220)
- 18 ante partum.ti,ab. (410)
- 19 postnatal.ti,ab. (99660)
- 20 post natal.ti,ab. (6724)
- 21 postpartum.ti,ab. (44733)
- 22 post partum.ti,ab. (10424)
- 23 new mother\$.ti,ab. (1484)
- 24 puerperal.ti,ab. (5648)
- 25 1 or 2 or 3 or 4 or 5 or 6 or 7 or 8 or 9 or 10 or 11 or 12 or 13 or 14 or 15 or 16 or 17 or 18 or 19 or 20 or 21 or
- 22 or 23 or 24 (1071183)
- 26 Depression/ (102459)
- 27 Depressive Disorder/ (70504)
- 28 Depressive Disorder, Major/ (27158)
- 29 Dysthymic Disorder/ (1209)
- 30 Anxiety/ (69189)
- 31 depress\$.ti,ab. (405699)
- 32 dysthym\$.ti,ab. (3166)
- 33 (anxiety or anxious).ti,ab. (160007)
- 34 blues.ti,ab. (1688)
- 35 26 or 27 or 28 or 29 or 30 or 31 or 32 or 33 or 34 (548196)
- 36 25 and 35 (26972)
- 37 Depression, Postpartum/ (4887)
- 38 36 or 37 (27731)
- 39 prevent\$.ti,ab. (1243515)
- 40 ((reduc\$ or decreas\$) adi5 (risk or incidence\$ or symptom\$)).ti.ab. (274974)
- 41 ((reduc\$ or decreas\$) adj5 (depress\$ or unhapp\$ or melanchol\$ or despond\$ or despair or grief or malaise)).ti,ab. (20945)
- 42 relaps\$.ti,ab. (156870)
- 43 38 and (39 or 40 or 41 or 42) (4111)
- 44 Depression, Postpartum/pc [Prevention & Control] (709)
- 45 43 or 44 (4493)
- 46 clinical trials as topic/ or controlled clinical trials as topic/ or randomized controlled trials as topic/ or metaanalysis as topic/ (320381)
- 47 (clinical trial or controlled clinical trial or meta analysis or randomized controlled trial).pt. (876797)
- 48 Random\$.ti,ab. (960741)
- 49 control groups/ or double-blind method/ or single-blind method/ (173101)

- 50 clinical trial\$.ti,ab. (303532)
- 51 controlled trial\$.ti,ab. (178090)
- 52 meta analy\$.ti,ab. (112471)
- 53 46 or 47 or 48 or 49 or 50 or 51 or 52 (1780750)
- 54 45 and 53 (1002)
- 55 limit 54 to (english language and yr="2012 -Current") (468)
- 56 remove duplicates from 55 (356)

PsycInfo (Ovid)

Database: PsycINFO <1806 to November Week 1 2016>

```
-----
```

- 1 Pregnancy/ (18756)
- 2 Expectant Mothers/ (573)
- 3 Prenatal Care/ (1533)
- 4 Perinatal Period/(2146)
- 5 Postnatal Period/ (3984)
- 6 Mother Child Relations/ (19695)
- 7 pregnan\$.ti,ab,id. (39159)
- 8 prenatal.ti,ab,id. (16223)
- 9 pre natal.ti,ab,id. (220)
- 10 perinatal.ti,ab,id. (8450)
- 11 peri natal.ti,ab,id. (60)
- 12 antenatal.ti,ab,id. (2684)
- 13 ante natal.ti,ab,id. (47)
- 14 antepartum.ti,ab,id. (265)
- 15 ante partum.ti,ab,id. (10)
- 16 postnatal.ti,ab,id. (17080)
- 17 post natal.ti,ab,id. (911)
- 18 postpartum.ti,ab,id. (9487)
- 19 post partum.ti,ab,id. (1007)
- 20 new mother\$.ti,ab,id. (1033)
- 21 puerperal.ti,ab,id. (466)
- 22 1 or 2 or 3 or 4 or 5 or 6 or 7 or 8 or 9 or 10 or 11 or 12 or 13 or 14 or 15 or 16 or 17 or 18 or 19 or 20 or 21 (89141)
- 23 Major Depression/ (102486)
- 24 Dysthymic disorder/ (1435)
- 25 Anxiety/ (51869)
- 26 depress\$.ti,ab,id. (253298)
- 27 dysthym\$.ti,ab,id. (3611)
- 28 (anxiety or anxious).ti,ab,id. (167498)
- 29 blues.ti,ab,id. (732)
- 30 23 or 24 or 25 or 26 or 27 or 28 or 29 (360539)
- 31 22 and 30 (14844)
- 32 Postpartum Depression/ (3795)
- 33 Postpartum Psychosis/ (253)
- 34 31 or 32 or 33 (15356)
- 35 exp Primary Mental Health Prevention/ or exp Prevention/ (50315)
- 36 prevent\$.ti,ab,id. (182188)
- 37 ((reduc\$ or decreas\$) adj5 (risk or incidence\$ or symptom\$)).ti,ab,id. (41878)
- 38 ((reduc\$ or decreas\$) adj5 (depress\$ or unhapp\$ or melanchol\$ or despond\$ or despair or grief or malaise)).ti,ab,id. (13253)
- 39 relaps\$.ti,ab,id. (24172)
- 40 "Promotion & Maintenance of Health & Wellness ".cc. (50991)
- 41 or/35-40 (276948)
- 42 random\$.ti,ab,id,hw. (160247)

- 43 placebo\$.ti,ab,hw,id. (35549)
- 44 controlled trial\$.ti,ab,id,hw. (28545)
- 45 clinical trial\$.ti,ab,id,hw. (30506)
- 46 meta analy\$.ti,ab,hw,id. (25774)
- 47 Clinical Trial.md. (16459)
- 48 42 or 43 or 44 or 45 or 46 or 47 (218953)
- 49 34 and 41 and 48 (410)
- 50 limit 49 to (english language and yr="2012 -Current") (194)

Pubmed, publisher-supplied

Search	Query
<u>#10</u>	Search (((#9) AND publisher[sb]) AND English[Language]) AND ("2012/01/01"[Date - Publication] : "3000"[Date - Publication])
<u>#9</u>	Search #7 AND #8
<u>#8</u>	Search random*[tiab] OR clinical trial*[tiab] OR controlled trial*[tiab] OR meta analy*[tiab] OR metaanaly*[tiab] OR systematic[sb]
<u>#7</u>	Search #1 AND #2 AND #6
<u>#6</u>	Search #3 OR #4 OR #5
<u>#5</u>	Search relaps*[tiab]
<u>#4</u>	Search ((prevent*[tiab]) OR ((reduc*[tiab] OR decreas*[tiab]) AND (risk[tiab] OR incidence*[tiab] OR symptom*[tiab] OR depress*[tiab] OR unhapp*[tiab] OR melanchol*[tiab] OR despond*[tiab] OR despond*[tiab] OR malaise[tiab]))
<u>#3</u>	Search prevent*[tiab]
<u>#2</u>	Search depress*[tiab] OR dysthym*[tiab] OR anxiety[tiab] OR anxious[tiab] OR blues[tiab] OR mental[tiab] OR mood[tiab] OR psycholog*[tiab] OR psychiat*[tiab])
<u>#1</u>	Search (pregnan*[tiab] OR prenatal[tiab] OR pre natal[tiab] OR perinatal[tiab] OR perinatal[tiab] OR antenatal[tiab] OR antenatal[tiab] OR antepartum[tiab] OR ante partum[tiab] OR post natal[tiab] OR postpartum[tiab] OR post partum[tiab] OR mother*[tiab] OR maternal[tiab] OR puerperal[tiab])

Existing Systematic Reviews Search

Sources searched (2012-present)	Number of items retrieved
Agency for Healthcare Research and Quality	2 (see links below)
American Psychiatric Association	0
American Psychological Association	0
BMJ Clinical Evidence	x (see links below)
Campbell Collaboration	X
Canadian Agency for Drugs and Technologies in Health	x (see links below)
Cochrane Database of Systematic Reviews	14 (see attached file)
Database of Abstracts of Reviews of Effects	5 (see attached file)
Health Technology Assessment (Centre for Reviews and	2(see attached file)
Dissemination)	
Institute of Medicine	x(see link below)
National Institute for Health and Clinical Excellence	x (see links below)
NHS Health Technology Assessment Programme	x (see links below)
PsycINFO	x (see attached file – RIS format)
PubMed/Medline	x /x(see attached files)

AHRQ

Efficacy and Safety of Screening for Postpartum Depression – April 2013 http://www.effectivehealthcare.ahrq.gov/ehc/products/379/1437/postpartum-screening-report-130409.pdf

Treatment of Depression During Pregnancy and the Postpartum Period [Research Protocol – Mar 2013]

http://effectivehealthcare.ahrq.gov/search-for-guides-reviews-and-reports/?pageaction=displayproduct&productid=1447

BMJ Clinical Evidence

Depression in adults: drug and physical treatments – May 2011 http://clinicalevidence.bmj.com/x/systematic-review/1003/overview.html

Postnatal depression - January 2009

http://clinicalevidence.bmj.com/x/systematic-review/1407/overview.html

Canadian Agency for Drugs and Technologies in Health

Group Therapy for Mood Disorders: A Review of the Clinical Effectiveness – November 2009 http://www.cadth.ca/media/pdf/L0139 Group Therapy Mood Disorder final.pdf

Neurofeedback and Biofeedback for Post-Traumatic Stress Disorder, Generalized Anxiety Disorder, and Depression: A Review of the Clinical Evidence and Guidelines --June 2012 http://www.cadth.ca/media/pdf/htis/june-2012/RC0361%20Neurofeedback%20-%20final.pdf

Self-Directed Cognitive Behavioural Therapy for Adults with Diagnosis of Depression: Systematic Review of Clinical Effectiveness, Cost- Effectiveness, and Guidelines – December 2010 http://www.cadth.ca/en/products/cadth-overviews/vol-1-issue-4/vol-1-issue-4-25

The Emotional Freedom Technique for the Treatment of Post-traumatic Stress Disorder, Depression, or Anxiety: A Review of the Clinical Evidence (In Progress, no link available) https://www.cadth.ca/emotional-freedom-technique-treatment-post-traumatic-stress-disorder-depression-or-anxiety-review

Cochrane Database of Systematic Reviews Issue 11 of 12, November 2015

000.	nano Batabaco en Oyoto	illatio ito	110110
ID	Search Hits		
#1	pregnan*:ti,ab,kw	28738	
#2	prenatal:ti,ab,kw	3657	
#3	pre natal:ti,ab,kw	51	
#4	perinatal:ti,ab,kw	2728	
#5	peri natal:ti,ab,kw	8	
#6	antenatal:ti,ab,kw	1833	
#7	ante natal:ti,ab,kw	22	
#8	antepartum:ti,ab,kw	265	
#9	ante partum:ti,ab,kw	18	
#10	postnatal:ti,ab,kw	2051	
#11	post natal:ti,ab,kw	151	
#12	postpartum:ti,ab,kw	3905	
#13	post partum:ti,ab,kw	671	
#14	(new next mother*):ti,a	ab,kw	81
#15	puerperal:ti,ab,kw	796	
#16	^{65-#15} 33110		
#17	depress*:ti,ab,kw	43819	
#18	dysthym*:ti,ab,kw	602	
#19	(anxiety or anxious):ti,	ab,kw	23397
#20	blues:ti,ab,kw 51		
#21	#17 or #18 or #19 or #	20	57569

```
#22
                                85274
        prevent*:ti,ab,kw
#23
        (risk near/5 reduc*):ti,ab,kw
                                        16896
#24
        #22 or #23
                        96176
#25
        #16 and #21 and #24 Publication Year from 2012 to 2014, in Cochrane Reviews (Reviews and
Protocols)
Database of Abstracts of Reviews of Effect (Via Cochrane): Issue 2 of 4, April 2015
ID
        Search Hits
#1
        pregnan*:ti,ab,kw
                                28738
#2
        prenatal:ti,ab,kw 3657
#3
        pre natal:ti,ab,kw
                                51
#4
        perinatal:ti,ab,kw
                                2728
#5
        peri natal:ti,ab,kw
                                8
        antenatal:ti,ab,kw
                                1833
#6
#7
        ante natal:ti,ab,kw
                                22
#8
        antepartum:ti,ab,kw
                                265
#9
        ante partum:ti,ab,kw
                                18
#10
        postnatal:ti,ab,kw
                                2051
#11
        post natal:ti,ab,kw
                                151
#12
        postpartum:ti,ab,kw
                                3905
        post partum:ti,ab,kw
#13
                                671
#14
        (new next mother*):ti,ab,kw
                                        81
#15
        puerperal:ti,ab,kw
                                796
        65-#15
#16
                33110
        depress*:ti,ab,kw
#17
                                43819
#18
        dysthym*:ti,ab,kw
                                602
        (anxiety or anxious):ti,ab,kw
                                        23397
#19
#20
        blues:ti,ab,kw
                      51
        #17 or #18 or #19 or #20 57569
#21
#22
        prevent*:ti,ab,kw
                                85274
#23
        (risk near/5 reduc*):ti,ab,kw
                                         16896
#24
        #22 or #23
                        96176
#25
        #16 and #21 and #24 Publication Year from 2012 to 2014, in Other Reviews 5
Health Technology Assessment (via Cochrane) Issue 4 of 4, October 2015
        Search Hits
ID
#1
        pregnan*:ti,ab,kw
                                28738
#2
        prenatal:ti,ab,kw
                                3657
#3
        pre natal:ti,ab,kw
                                51
#4
                                2728
        perinatal:ti,ab,kw
#5
        peri natal:ti,ab,kw
                                8
#6
        antenatal:ti,ab,kw
                                1833
#7
                                22
        ante natal:ti,ab,kw
#8
                                265
        antepartum:ti.ab.kw
#9
        ante partum:ti,ab,kw
                                18
#10
        postnatal:ti,ab,kw
                                2051
#11
        post natal:ti,ab,kw
                                151
#12
        postpartum:ti,ab,kw
                                3905
#13
        post partum:ti,ab,kw
                                671
#14
        (new next mother*):ti,ab,kw
                                        81
#15
        puerperal:ti,ab,kw
                                796
        .
65-#15
#16
                33110
#17
        depress*:ti,ab,kw
                                43819
#18
        dysthym*:ti,ab,kw
                                602
#19
        (anxiety or anxious):ti,ab,kw
                                        23397
#20
        blues:ti.ab.kw 51
#21
        #17 or #18 or #19 or #20
                                        57569
```

- #22 prevent*:ti,ab,kw 85274
- #23 (risk near/5 reduc*):ti,ab,kw 16896
- #24 #22 or #23 96176
- #25 #16 and #21 and #24 Publication Year from 2012 to 2014, in Technology Assessments 2

Institute of Medicine

Depression in Parents, Parenting, and Children: Opportunities to Improve Identification, Treatment, and Prevention – June 2009

http://www.iom.edu/Reports/2009/Depression-in-Parents-Parenting-and-Children-Opportunities-to-Improve-Identification-Treatment-and-Prevention.aspx

Medline

Database: Ovid MEDLINE(R) without Revisions <1996 to September Week 4 2013>, Ovid MEDLINE(R) Daily Update <October 01, 2013>, Ovid MEDLINE(R) In-Process & Other Non-Indexed Citations <October 01, 2013>

Search Strategy:

- 1 Depression/dh, dt, pc, rh, su, th [Diet Therapy, Drug Therapy, Prevention & Control, Rehabilitation, Surgery, Therapy] (12681)
- 2 Depression, Postpartum/dh, dt, pc, rh, su, th (1128)
- 3 Depressive Disorder, Major/dh, dt, pc, rh, su, th (8165)
- 4 Dysthymic Disorder/dh, dt, pc, rh, su, th (407)
- 5 Depressive Disorder/dh, dt, pc, rh, su, th (14336)
- 6 Depressive Disorder, Treatment-Resistant/dh, dt, pc, rh, su, th (128)
- 7 Depression/ (45946)
- 8 Depression, Postpartum/ (3034)
- 9 Depressive Disorder, Major/ (16264)
- 10 Dysthymic Disorder/ (944)
- 11 Depressive Disorder/ (31568)
- 12 Depressive Disorder, Treatment-Resistant/ (139)
- 13 Mass screening/ (52456)
- 14 screen\$.ti,ab. (337919)
- 15 13 or 14 (351410)
- 16 7 or 8 or 9 or 10 or 11 or 12 (93445)
- 17 15 and 16 (6735)
- 18 1 or 2 or 3 or 4 or 5 or 6 or 17 (40224)
- 19 limit 18 to "all adult (19 plus years)" (23707)
- 20 limit 19 to systematic reviews (924)
- 21 limit 20 to (english language and yr="2008 -Current") (475)
- 22 depression.ti. (43238)
- 23 depressed.ti. (4336)
- 24 depressive.ti. (12510)
- 25 dysthymi\$.ti. (331)
- 26 antidepress\$.ti. (9846)
- 27 mood.ti. (6811)
- 28 22 or 23 or 24 or 25 or 26 or 27 (73074)
- 29 limit 28 to systematic reviews (3042)
- 30 limit 29 to ("in data review" or in process or "pubmed not medline") (230)
- 31 limit 30 to (english language and yr="2008 -Current") (208)
- 32 21 or 31 (683)
- 33 remove duplicates from 32 (681)

NHS HTA Programme

Lithium or an atypical anti-psychotic in the management of treatment resistant depression: systematic review and economic evaluation – Estimated publication October 2013 http://www.hta.ac.uk/2599

The clinical effectiveness and cost-effectiveness of low-intensity psychological interventions for the secondary prevention of relapse after depression: a systematic review -- June 2012 http://www.journalslibrary.nihr.ac.uk/hta/volume-16/issue-28

Methods to identify postnatal depression in primary care: an integrated evidence synthesis and value of information analysis – July 2009

http://www.journalslibrary.nihr.ac.uk/hta/volume-13/issue-36

NICE

Major depressive disorder - vortioxetine – In development, expected August 2014 http://guidance.nice.org.uk/TAG/351 http://www.nice.org.uk/guidance/ta367

Agomelatine for the treatment of major depressive episodes – July 2011 http://www.nice.org.uk/guidance/TA231

Common mental health disorders: Identification and pathways to care- May 2011 http://publications.nice.org.uk/common-mental-health-disorders-cg123

Depression in adults quality standard – March 2011 http://publications.nice.org.uk/depression-in-adults-quality-standard-qs8

Vagus nerve stimulation for treatment-resistant depression – December 2009 http://www.nice.org.uk/gs/searchtracker/GUIDANCE/12149 http://www.nice.org.uk/guidance/ipg330 ??

Depression in adults (update) -- October 2009 http://www.nice.org.uk/_gs/searchtracker/GUIDANCE/12329 http://www.nice.org.uk/quidance/cq90

Depression with a chronic physical health problem – October 2009 http://www.nice.org.uk/_gs/searchtracker/GUIDANCE/12327 http://www.nice.org.uk/guidance/cg91

PubMed search strategy

<u>#3</u>	Search #2 AND publisher[sb] Filters: Publication date from 2008/01/01 to 2013/12/31; English
<u>#2</u>	Search #1 AND systematic[sb]
<u>#1</u>	Search depression[ti] OR depressive[ti] OR depressed[ti] OR antidepress*[ti] OR dysthymi*[ti] OR mood[ti]

PsycINFO <1806 to October Week 1 2013> Search Strategy:

Scaron Stratogy.

- 1 major depression/ (82407)
- 2 dysthymic disorder/ (1357)
- 3 Postpartum Depression/ (2888)
- 4 Recurrent Depression/ (597)
- 5 Treatment Resistant Depression/ (1378)
- 6 "Depression (Emotion)"/ (21125)
- 7 1 or 2 or 3 or 4 or 5 or 6 (107139)

- limit 7 to "300 adulthood <age 18 yrs and older>" (66533)
- limit 8 to "0830 systematic review" (97) 9
- 10 limit 8 to 1200 meta analysis (197)
- 11 9 or 10 (269)
- 12 limit 11 to (english language and yr="2008 -Current") (125) 13 from 12 keep 1-125 (125)

Category	Included	Excluded	
Aim/	Studies on counseling or pharmacologic	Studies restricted to screening for and treatment	
Objective	interventions to prevent perinatal depression	of depression during pregnancy or in the	
		postpartum period	
Populations	 Pregnant women and mothers ≤1 year postpartum; may target women with mental health symptoms or disorders (see exceptions under exclusion criteria) A priori subpopulations of interest: adolescents, racial/ethnic minority women, women with a history of depressive disorders (including perinatal depression), women with anxiety disorders, women with low socioeconomic status, and single mothers 	 Studies limited to perinatal women currently experiencing or being treated for a depressive episode Studies limited to women with psychotic or development disorders (e.g., schizophrenia, pervasive development disorder) Studies limited to women with a medical condition (e.g., HIV/AIDS) Nonhuman populations Studies limited to spouses or domestic partners Studies limited to persons in institutions (e.g., psychiatric inpatients, prison inmates, juvenile detention centers, foster homes, group homes) Studies limited to persons in long-term care or residential facilities Studies in mixed populations that include >50% 	
		of any of the above populations will be excluded	
Interventions	Counseling and pharmacologic interventions to reduce the risk of perinatal depression initiated during pregnancy or the first year postpartum, including: • Counseling (e.g., cognitive behavioral therapy, interpersonal psychotherapy, nondirective counseling, debriefing), psychoeducation, or other supportive interventions (e.g., peer mentoring, support group) • Care delivery models targeting improved mental health outcomes • Prophylactic use of antidepressants (i.e., tricyclic antidepressants and monoamine oxidase inhibitors, selective serotonin reuptake inhibitors, selective norepinephrine reuptake inhibitors, dopamine reuptake inhibitors, 5-HT2A receptor antagonists, serotonin reuptake inhibitors, tetracyclic antidepressants); harms will only be examined for medications with evidence of benefit to prevent perinatal depression • Widely available physical activity or complementary and alternative therapies (i.e., massage, acupuncture, hypnosis, light exposure, yoga) • Hormonal therapy (e.g., estrogen, oxytocin, thyroxine)	Interventions within closed preexisting social networks (e.g., church, worksite) General parenting education without a mental health component (e.g., prenatal or infant care classes) Other prophylactic medications	

Category	Included	Excluded
Comparators	 No intervention Usual care Waitlist Attention control Minimal intervention (e.g., usual care limited to no more than 15 minutes of information) Placebo required for medication trials 	Active intervention (i.e., comparative effectiveness)

Category	Included	Excluded		
Outcomes	KQ 1:	KQ 1: Maternal behavioral outcomes (e.g.,		
	Maternal health outcomes:	increase in physical activity)		
	 Depression incidence or symptoms 			
	(required)			
	 Suicide deaths, attempts, or ideation, 			
	including self-harm			
	Health-related quality of life, including			
	stress and anxiety			
	Functioning, including maternal			
	functioning			
	 Health care utilization (e.g., emergency department visits, hospital admissions) 			
	Breastfeeding			
	Marital discord and family function			
	Wantai discord and family function			
	Infant/child health outcomes (for newborn infant			
	or other children in the family):			
	Mortality			
	Neglect or abuse			
	 Physical, social, emotional, or 			
	behavioral development			
	 Attachment or bonding 			
	Achievement of recognized			
	developmental milestones			
	Health care utilization (e.g., emergency)			
	department visits, hospital admissions,			
	neonatal intensive care unit			
	stays/number of days)			
	KQ 2:			
	Reduced satisfaction with care			
	Care avoidance			
	Maternal or fetal/infant harms related to			
	antidepressant use:			
	 Gestational diabetes or metabolic 			
	effects			
	Preeclampsia			
	 Vaginal bleeding or postpartum 			
	hemorrhage			
	Miscarriage or spontaneous abortion			
	Infant serotonin syndrome or serotonin with drawal avadrome.			
	withdrawal syndrome Infant cardiac effects			
	Infant cardiac effects Infant seizures or convulsions			
	Perinatal death			
	Preterm birth or early gestational age			
	Low birth weight or small for gestational			
	age			
	Neonatal respiratory distress			
	Neonatal pulmonary hypertension			
	Major malformations, including cardiac			
	malformations			
	 Neonatal intensive care unit admission 			
	 Other harms reported in trials of 			
	treatment benefit			
—	Other harms of psychotherapy	1/04 0 1 5 1 1		
Timing of	KQ 1 : ≥6 weeks after baseline assessment or	KQ 1 : <6 weeks after baseline assessment or		
Outcome	intervention initiation	intervention initiation		
Assessment	KQ 2: Any time after the intervention is initiated			

Category	Included	Excluded	
Settings	 Primary care settings (e.g., internal medicine, family medicine, obstetrics/gynecology, pediatrics, family planning clinics, military health clinics, school-based health clinics, midwifery services) Virtual (e.g., Web-based interventions) Mental health clinic settings Community settings Home visits 	 Correctional facilities School classrooms Worksites Inpatient/residential/long-term care facilities Emergency departments 	
Study Designs	KQ 1: Randomized, controlled trials; controlled clinical trials KQ 2: Systematic reviews; meta-analyses; randomized, controlled trials; controlled clinical trials; and large comparative cohort studies (for harms of antidepressant use only)	All other study designs (e.g., case report, case series)	
Countries	Countries categorized as "Very High" on the 2014 Human Development Index, as defined by the United Nations Development Programme	Countries not categorized as "Very High" on the Human Development Index	
Languages	English	Languages other than English	
Quality	Fair or good, according to design-specific USPSTF criteria	Poor, according to design-specific USPSTF criteria	

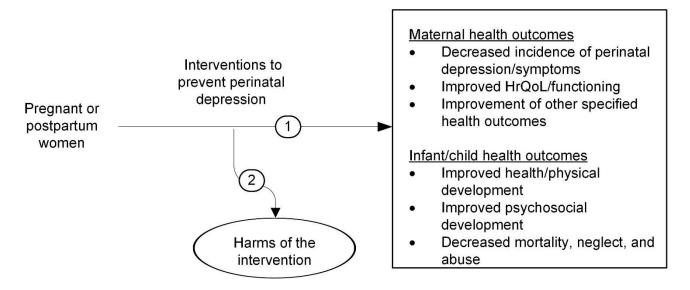
Abbreviations: KQ = Key Question; USPSTF = U.S. Preventive Services Task Force

Appendix A Table 2. Quality Assessment Criteria*

Study Design	Adapted Quality Criteria	
Randomized and	Bias arising in the randomization process or due to confounding	
non-randomized	Valid random assignment/random sequence generation method used	
controlled trials,	Allocation concealed	
adapted from the	Balance in baseline characteristics	
U.S. Preventive	Bias in selecting participants into the study	
Services Task Force	CCT only: No evidence of biased selection of sample	
methods ⁶⁵	Bias due to departures from intended interventions	
	Fidelity to the intervention protocol	
	Low risk of contamination between groups	
	Participants were analyzed as originally allocated	
	Bias from missing data	
	No, or minimal, post-randomization exclusions	
	Outcome data are reasonably complete and comparable between groups	
	Reasons for missing data are similar across groups	
	Missing data are unlikely to bias results	
	Bias in measurement of outcomes	
	Blinding of outcome assessors	
	Outcomes are measured using consistent and appropriate procedures and instruments	
	across treatment groups	
	No evidence of inferential statistics	
	Bias in reporting results selectively	
	No evidence that the measures, analyses, or subgroup analyses are selectively reported	

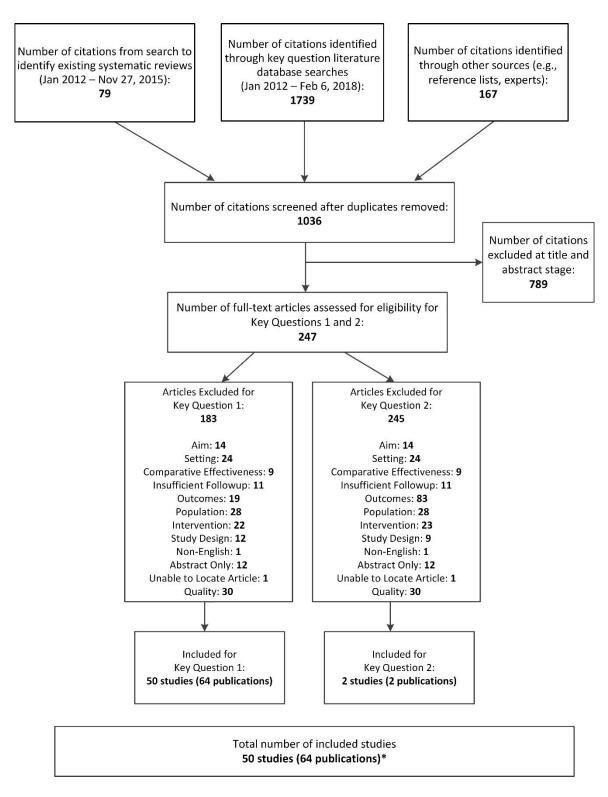
^{*} Good quality studies generally meet all quality criteria. Fair quality studies do not meet all the criteria but do not have critical limitations that could invalidate study findings. Poor quality studies have a single fatal flaw or multiple important limitations that could invalidate study findings. Critical appraisal of studies using *a priori* quality criteria are conducted independently by at least two reviewers. Disagreements in final quality assessment are resolved by consensus, and, if needed, consultation with a third independent reviewer.

Appendix A Figure 1. Analytic Framework



Abbreviations: HrQoL = health-related quality of life

Appendix A Figure 2. Literature Flow Diagram



^{*}Studies may appear in more than one Key Question

Appendix B. Antidepressant and FDA Pregnancy Categories

Category	Drug Class	Generic Names (Brand Name), Pregnancy Class if available,
First- Generation	Tricyclic Antidepressants (TCAs) Monoamine Oxidase Inhibitors (MAOIs)	 narrative conclusion if class is not available Amitriptyline, C Amoxapine. C Clomipramine, C Desipramine (Norpramin), NR. Safe use of desipramine hydrochloride during pregnancy and lactation has not been established Doxepin (Sinequan), NR. No evidence of harm in animal studies, but safety in humans has not been established Imipramine (Tofranil), NR. There have been clinical reports of congenital malformations associated with the use of the drug. Although a causal relationship between these effects and the drug could not be established, the possibility of fetal risk from the maternal ingestion of Imipramine Hydrochloride cannot be excluded. Maprotiline, NR. No evidence of impaired fertility or harm to the fetus due to maprotiline in animal studies. There are, however, no adequate and well controlled studies in pregnant women. Nortriptyline (Pamelor), NR. Safe use of nortriptyline hydrochloride during pregnancy and lactation has not been established Protriptyline (Vivactil), NR. Safe use in pregnancy and lactation has not been established; no apparent adverse effects on reproduction in animal studies Trimipramine (Surmontil), C Isocarboxazid (Marplan), C Phenelzine (Nardil), The safe use of this drug during pregnancy or lactation has not been established Selegiline (Emsam [transdermal patch]), C Tranylcypromine (Parnate), Animal reproductive studies show
Second- Generation	Selective Serotonin Re- Uptake Inhibitors (SSRIs)*	that tranylcypromine sulfate passes through the placental barrier into the fetus of the rat, and into the milk of the lactating dog, but safety in humans has not been established. • Citalopram (Celexa), C • Escitalopram (Lexapro), C • Fluoxetine (Prozac), C • Fluoxemine, C • Paroxetine* (Paxil, Pexeva), D
	Selective Serotonin/Norepin ephrine Re-uptake Inhibitors (SNRIs) Dopamine Re- Uptake Inhibitors (DRIs) 5-HT _{2A} Receptor Antagonists Serotonin Re- Uptake Inhibitors (SRIs) Tetracyclic	Sertraline* (Zoloft), C Desvenlafaxine (Pristiq), C Duloxetine (Cymbalta), C Venlafaxine (Effexor), C Bupropion (Wellbutrin), C Nefazodone, C Trazadone, C Mirtazapine, C
	Antidepressants (TeCAs)	

| (TeCAs) |
Abbreviations: FDA = Food and Drug Administration; NR = not reported

Below is a list of included studies and their ancillary publications (indented below main results publication):

Brugha TS, Morrell CJ, Slade P, et al. Universal prevention of depression in women postnatally: cluster randomized trial evidence in primary care. Psychol Med. 2011;41(4):739-48. PMID: 20716383. https://doi.org/10.1017/S0033291710001467

Morrell CJ, Slade P, Warner R, et al. Clinical effectiveness of health visitor training in psychologically informed approaches for depression in postnatal women: pragmatic cluster randomised trial in primary care. BMJ. 2009;338:a3045. PMID: 19147636. https://doi.org/10.1136/bmj.a3045

Brugha TS, Wheatley S, Taub NA, et al. Pragmatic randomized trial of antenatal intervention to prevent post-natal depression by reducing psychosocial risk factors. Psychol Med. 2000;30(6):1273-81. PMID: 11097068.

Wheatley S, Culverwell A, Brugha T, et al. Preparing for parenthood: background and development of a risk modifying intervention to prevent postnatal depression. Arch Womens Ment Health. 2000;3:81-90.

Cooper PJ, De Pascalis L, Woolgar M, et al. Attempting to prevent postnatal depression by targeting the mother-infant relationship: a randomised controlled trial. Prim Health Care Res Dev. 2015;16(4):383-97. PMID: 25381790. http://dx.doi.org/10.1017/S1463423614000401

Davis K, Goodman SH, Leiferman J, et al. A randomized controlled trial of yoga for pregnant women with symptoms of depression and anxiety. Complement Ther Clin Pract. 2015;21(3):166-72. PMID: 26256135. http://dx.doi.org/10.1016/j.ctep.2015.06.005

Dennis C, Hodnett E, Kenton L, et al. Effect of peer support on prevention of postnatal depression among high risk women: multisite randomised controlled trial. BMJ. 2009;338:a3064. PMID: 19147637.

Dennis CL. The process of developing and implementing a telephone-based peer support program for postpartum depression: evidence from two randomized controlled trials. Trials. 2014;15:131. PMID: 24742217. https://doi.org/10.1186/1745-6215-15-131

Dennis CL. The effect of peer support on postpartum depression: a pilot randomized controlled trial. Can J Psychiatry. 2003;48(2):115-24. PMID: 12655910. https://doi.org/10.1177/070674370304800209

Di Blasio P, Camisasca E, Caravita SC, et al. The Effects of Expressive Writing on Postpartum Depression and Posttraumatic Stress Symptoms. Psychol Rep. 2015;117(3):856-82. PMID: 26595300. http://dx.doi.org/10.2466/02.13.PR0.117c29z3

Dimidjian S, Goodman SH, Felder JN, et al. Staying well during pregnancy and the postpartum: A pilot randomized trial of mindfulness-based cognitive therapy for the prevention of depressive relapse/recurrence. J Consult Clin Psychol. 2016;84(2):134-45. PMID: 26654212. http://dx.doi.org/10.1037/ccp0000068

Dugravier R, Tubach F, Saias T, et al. Impact of a manualized multifocal perinatal home-visiting program using psychologists on postnatal depression: the CAPEDP randomized controlled trial. PLoS One. 2013;8(8):e72216. PMID: 23977257. https://doi.org/10.1371/journal.pone.0072216

Feinberg M, Kan M. Establishing family foundations: intervention effects on coparenting, parent/infant well-being, and parent-child relations. J Fam Psychol. 2008;22(2):253-63. PMID: 18410212. https://doi.org/10.1037/0893-3200.22.2.253

Fisher J, Rowe H, Wynter K, et al. Gender-informed, psychoeducational programme for couples to prevent postnatal common mental disorders among primiparous women: cluster randomised controlled trial. BMJ Open. 2016;6(3):e009396. PMID: 26951210. http://dx.doi.org/10.1136/bmjopen-2015-009396

Fontein-Kuipers YJ, Ausems M, de Vries R, et al. The effect of Wazzup Mama?! An antenatal intervention to prevent or reduce maternal distress in pregnancy. Arch Women Ment Health. 2016;19(5):779-88. PMID: 26965708. http://dx.doi.org/10.1007/s00737-016-0614-8

Gorman L. Prevention of postpartum difficulties in a high risk sample [dissertation]: University of Iowa; 1997.

Hayes B, Muller R, Bradley B. Perinatal depression: a randomized controlled trial of an antenatal education intervention for primiparas. Birth. 2001;28(1):28-35. PMID: 11264626.

Heh SS, Fu YY. Effectiveness of informational support in reducing the severity of postnatal depression in Taiwan. J Adv Nurs. 2003;42(1):30-6. PMID: 12641809.

Hiscock H, Cook F, Bayer J, et al. Preventing early infant sleep and crying problems and postnatal depression: a randomized trial. Pediatrics. 2014;133(2):e346-54. PMID: 24394682. http://dx.doi.org/10.1542/peds.2013-1886

Cook F, Bayer J, Le HN, et al. Baby Business: a randomised controlled trial of a universal parenting program that aims to prevent early infant sleep and cry problems and associated parental depression. BMC Pediatr. 2012;12:13. PMID: 22309617. http://dx.doi.org/10.1186/1471-2431-12-13

Hiscock H, Wake M. Randomised controlled trial of behavioural infant sleep intervention to improve infant sleep and maternal mood. BMJ. 2002;324(7345):1062-5. PMID: 11991909.

Howell E, Balbierz A, Wang J, et al. Reducing postpartum depressive symptoms among black and latina mothers: a randomized controlled trial. Obstet Gynecol. 2012;119(5):942-9. PMID: 22488220.

Howell EA, Bodnar-Deren S, Balbierz A, et al. An intervention to reduce postpartum depressive symptoms: a randomized controlled trial. Arch Womens Ment Health. 2014;17(1):57-63. PMID: 24019052. http://dx.doi.org/10.1007/s00737-013-0381-8

Kenyon S, Jolly K, Hemming K, et al. Lay support for pregnant women with social risk: a randomised controlled trial. BMJ Open. 2016;6(3):e009203. PMID: 26936901. http://dx.doi.org/10.1136/bmjopen-2015-009203

Kozinszky Z, Dudas R, Devosa I, et al. Can a brief antepartum preventive group intervention help reduce postpartum depressive symptomatology? Psychother Psychosom. 2012;81(2):98-107. PMID: 22261988.

Le HN, Perry DF, Stuart EA. Randomized controlled trial of a preventive intervention for perinatal depression in high-risk Latinas. J Consult Clin Psychol. 2011;79(2):135-41. PMID: 21319897. http://dx.doi.org/10.1037/a0022492

Le HN, Perry DF, Genovez M, et al. In their own voices: Latinas' experiences with a randomized controlled trial. Qual Health Res. 2013;23(6):834-46. PMID: 23539092. http://dx.doi.org/10.1177/1049732313482591

Leung SS, Lam TH. Group antenatal intervention to reduce perinatal stress and depressive symptoms related to intergenerational conflicts: a randomized controlled trial. International Journal of Nursing Studies. 2012;49(11):1391-402. PMID: 22818396. http://dx.doi.org/10.1016/j.ijnurstu.2012.06.014

Llorente AM, Jensen CL, Voigt RG, et al. Effect of maternal docosahexaenoic acid supplementation on postpartum depression and information processing. Am J Obstet Gynecol. 2003;188(5):1348-53. PMID: 12748510.

MacArthur C, Winter HR, Bick DE, et al. Effects of redesigned community postnatal care on womens' health 4 months after birth: a cluster randomised controlled trial. Lancet. 2002;359(9304):378-85. PMID: 11844507.

Maimburg RD, Vaeth M. Postpartum depression among first-time mothers - results from a parallel randomised trial. Sex Reprod Healthc. 2015;6(2):95-100. PMID: 25998877. http://dx.doi.org/10.1016/j.srhc.2015.01.003

Milgrom J, Schembri C, Ericksen J, et al. Towards parenthood: an antenatal intervention to reduce depression, anxiety and parenting difficulties. Journal of affective disorders. 2011;130(3):385-94. PMID: 21112641. http://dx.doi.org/10.1016/j.jad.2010.10.045

Morrell CJ, Spiby H, Stewart P, et al. Costs and effectiveness of community postnatal support workers: randomised controlled trial. BMJ. 2000;321(7261):593-8. PMID: 10977833.

Morrell CJ, Spiby H, Stewart P, et al. Costs and benefits of community postnatal support workers: a randomised controlled trial. Health Technol Assess. 2000;4(6):1-100. PMID: 10858637.

Mozurkewich EL, Clinton CM, Chilimigras JL, et al. The Mothers, Omega-3, and Mental Health Study: a double-blind, randomized controlled trial. Am J Obstet Gynecol. 2013;208(4):313 e1-9. PMID: 23531328. http://dx.doi.org/10.1016/j.ajog.2013.01.038

Williams JA, Romero VC, Clinton CM, et al. Vitamin D levels and perinatal depressive symptoms in women at risk: a secondary analysis of the mothers, omega-3, and mental health study. BMC Pregnancy Childbirth. 2016;16(1):203. PMID: 27485050. http://dx.doi.org/10.1186/s12884-016-0988-7

Munoz R, Le H, Ippen C, et al. Prevention of Postpartum Depression in Low-Income Women: Development of the Mamás y Bebés/Mothers and Babies Course. Cognitive and Behavioral Practice. 2007;14:70-83.

Norman E, Sherburn M, Osborne RH, et al. An exercise and education program improves well-being of new mothers: a randomized controlled trial. Phys Ther. 2010;90(3):348-55. PMID: 20056720. http://dx.doi.org/10.2522/ptj.20090139

Ortiz Collado MA, Saez M, Favrod J, et al. Antenatal psychosomatic programming to reduce postpartum depression risk and improve childbirth outcomes: a randomized controlled trial in Spain and France. BMC Pregnancy Childbirth. 2014;14:22. PMID: 24422605. http://dx.doi.org/10.1186/1471-2393-14-22

Perales M, Refoyo I, Coteron J, et al. Exercise during pregnancy attenuates prenatal depression: a randomized controlled trial. Eval Health Prof. 2015;38(1):59-72. PMID: 24872442. http://dx.doi.org/10.1177/0163278714533566

Phipps MG, Raker CA, Ware CF, et al. Randomized controlled trial to prevent postpartum depression in adolescent mothers. Am J Obstet Gynecol. 2013;208(3):192 e1-6. PMID: 23313720. http://dx.doi.org/10.1016/j.ajog.2012.12.036

Venkatesh KK, Phipps MG, Triche EW, et al. The relationship between parental stress and postpartum depression among adolescent mothers enrolled in a randomized controlled prevention trial. Matern Child Health J. 2014;18(6):1532-9. PMID: 24281848. http://dx.doi.org/10.1007/s10995-013-1394-7

Priest S, Henderson J, Evans S, et al. Stress debriefing after childbirth: a randomised controlled trial. Med J Aust. 2003;178(11):542-5. PMID: 12765500.

Reid M, Glazener C, Murray G, et al. A two-centred pragmatic randomised controlled trial of two interventions of postnatal support. BJOG. 2002;109(10):1164-70. PMID: 12387471.

Reid M, Glazener C, Connery L, et al. Two interventions for postnatal support. Br J Midwifery. 2003;11(5):294-8. https://doi.org/10.12968/bjom.2003.11.5.11226

Small R, Lumley J, Donohue L, et al. Randomised controlled trial of midwife led debriefing to reduce maternal depression after operative childbirth. BMJ. 2000;321(7268):1043-7. PMID: 11053173.

Songoygard K, Stafne S, Evensen K, et al. Does exercise during pregnancy prevent postnatal depression? A randomized controlled trial. Acta Obstet Gynecol Scand. 2012;91(1):62-7. PMID: 21880023.

Stamp GE, Williams AS, Crowther CA. Evaluation of antenatal and postnatal support to overcome postnatal depression: a randomized, controlled trial. Birth. 1995;22(3):138-43. PMID: 7575861.

Stamp GE. Postnatal depression: prevalence, prediction, and preventive intervention by randomised trial. Wollongong: University of Wollongong; 1997.

Tandon SD, Leis JA, Mendelson T, et al. Six-month outcomes from a randomized controlled trial to prevent perinatal depression in low-income home visiting clients. Matern Child Health J. 2014;18(4):873-81. PMID: 23793487. http://dx.doi.org/10.1007/s10995-013-1313-y

Tandon SD, Perry DF, Mendelson T, et al. Preventing perinatal depression in low-income home visiting clients: a randomized controlled trial. J Consult Clin Psychol. 2011;79(5):707-12. PMID: 21806298. http://dx.doi.org/10.1037/a0024895

Werner EA, Gustafsson HC, Lee S, et al. PREPP: postpartum depression prevention through the mother-infant dyad. Arch Women Ment Health. 2016;19(2):229-42. PMID: 26231973. http://dx.doi.org/10.1007/s00737-015-0549-5

Wiggins M, Oakley A, Roberts I, et al. The Social Support and Family Health Study: a randomised controlled trial and economic evaluation of two alternative forms of postnatal support for mothers living in disadvantaged inner-city areas. Health Technol Assess. 2004;8(32):iii, ix-x, 1-120. PMID: 15298823.

Wiggins M, Oakley A, Roberts I, et al. Postnatal support for mothers living in disadvantaged inner city areas: a randomised controlled trial. J Epidemiol Community Health. 2005;59(4):288-95. PMID: 15767382. https://doi.org/10.1136/jech.2004.021808

Wisner KL, Perel JM, Peindl KS, et al. Prevention of recurrent postpartum depression: a randomized clinical trial. J Clin Psychiatry. 2001;62(2):82-6. PMID: 11247106.

Wisner KL, Perel JM, Peindl KS, et al. Prevention of postpartum depression: a pilot randomized clinical trial. Am J Psychiatry. 2004;161(7):1290-2. PMID: 15229064. http://dx.doi.org/10.1176/appi.ajp.161.7.1290

Woolhouse H, Mercuri K, Judd F, et al. Antenatal mindfulness intervention to reduce depression, anxiety and stress: a pilot randomised controlled trial of the MindBabyBody program in an Australian tertiary maternity hospital. BMC Pregnancy & Childbirth. 2014;14:369. PMID: 25343848. http://dx.doi.org/10.1186/s12884-014-0369-z

Zlotnick C, Capezza NM, Parker D. An interpersonally based intervention for low-income pregnant women with intimate partner violence: a pilot study. Arch Womens Ment Health. 2011;14(1):55-65. PMID: 21153559. http://dx.doi.org/10.1007/s00737-010-0195-x

Zlotnick C, Johnson SL, Miller IW, et al. Postpartum depression in women receiving public assistance: pilot study of an interpersonal-therapy-oriented group intervention. Am J Psychiatry. 2001;158(4):638-40. PMID: 11282702. http://dx.doi.org/10.1176/appi.ajp.158.4.638

Zlotnick C, Miller I, Pearlstein T, et al. A preventive intervention for pregnant women on public assistance at risk for postpartum depression. Am J Psychiatry. 2006;163(8):1443-5. PMID: 16877662.

Kao JC, Johnson JE, Todorova R, et al. The Positive Effect of a Group Intervention to Reduce Postpartum Depression on Breastfeeding Outcomes in Low-Income Women. Int J Group Psychother. 2015;65(3):445-58. PMID: 26076207. http://dx.doi.org/10.1521/ijgp.2015.65.3.445

Zlotnick C, Tzilos G, Miller I, et al. Randomized controlled trial to prevent postpartum depression in mothers on public assistance. Journal of affective disorders. 2016;189:263-8. PMID: 26454186. http://dx.doi.org/10.1016/j.jad.2015.09.059

Ancillary Articles to the Mother & Babies Intervention:

Le HN, Perry DF, Mendelson T, et al. Preventing Perinatal Depression in High Risk Women: Moving the Mothers and Babies Course from Clinical Trials to Community Implementation. Matern Child Health J. 2015;19(10):2102-10. PMID: 25673369. http://dx.doi.org/10.1007/s10995-015-1729-7

Mendelson T, Leis JA, Perry DF, et al. Impact of a preventive intervention for perinatal depression on mood regulation, social support, and coping. Arch Women Ment Health. 2013;16(3):211-8. PMID: 23456540. http://dx.doi.org/10.1007/s00737-013-0332-4

Reason for Exclusion*

E1. Study Relevance

E2. Setting: Emergency department; schools classroom-based; Inpatient; Institutional/Residential; Workplace; Churches; Military; Other closed social networks or institutional.

E2a. Non-HDI country

E3. Comparative Effectiveness (multiple active interventions, no control condition, including pharmacogenetic studies and other studies looking at treatment matching)

E4. Insufficient followup time (<6 weeks)

E5. No relevant outcomes

E6. Population

E6a. Studies limited to perinatal women currently experiencing or being treated for a depressive episode

E6b. Studies limited to women with psychotic or development disorders (e.g., schizophrenia, pervasive development disorder)

E6c. Other population exclusions, including fear of childbirth, women experiencing perinatal loss, women with a traumatic birth experience

E7. Intervention

E7a. General parenting education without a mental health component (e.g., prenatal or infant care classes)

E7b. Targeting partner's depression

E7c. Not one of the specified interventions or not feasible/referable

E7d. Other intervention exclusion

E7e. Attachment/parenting with mental health component, not depression-specific

E8. Study Design:

KQ1: Not an RCT or CCT

KQ2: Not an RCT/CCT, large comparative observation study, or systematic review (Pharmacotherapy only)

E9. Study Quality

E9a. High or differential attrition

E9b. Other quality issue

E9c. Cohort/Case-control studies of harms of antidepressants: Fewer than 10 cases among exposed or unexposed (or few than 10 with exposure among cases or controls)

E10. Non-English

E11. Unable to locate article

E12. Conference and/or presentation abstract

Abbreviations: E = exclude

- 1. Anton R, David D. A randomized clinical trial of a new preventive rational emotive and behavioral therapeutical program of prepartum and postpartum emotional distress. Journal of Evidence-Based Psychotherapies. 2015;15(1):3-15. **KQ1E2a, KQ2E2a.**
- Araujo WS, Romero WG, Zandonade E, et al. Effects of relaxation on depression levels in women with high-risk pregnancies: a randomised clinical trial. Rev Lat Am Enfermagem. 2016;24(0):e2806. PMID: 27627126. http://dx.doi.org/10.1590/1518-8345.1249.2806 KQ1E2, KQ2E2.
- 3. Armstrong KL, Fraser JA, Dadds MR, et al. Promoting secure attachment, maternal mood and child health in a vulnerable population: a randomized controlled trial. J Paediatr Child Health. 2000;36(6):555-62. **KQ1E7e**, **KQ2E7e**.

- Austin MP, Frilingos M, Lumley J, et al. Brief antenatal cognitive behaviour therapy group intervention for the prevention of postnatal depression and anxiety: a randomised controlled trial. Journal of affective disorders. 2008;105(1-3):35-44. PMID: 17490753. 10.1016/j.jad.2007.04.001 KO1E9, KO2E9.
- Ayers S, Fitzgerald G, Thompson S. Brief online self-help exercises for postnatal women to improve mood: A pilot study. Matern Child Health J. 2015;19(11):2375-83. PMID: 26084670. http://dx.doi.org/10.1007/s10995-015-1755-5 KQ1E4, KQ2E4.
- 6. Backonja U, Robledo CA, Wallace ME, et al. Reproductive Health Knowledge among African American Women Enrolled in a Clinic-Based Randomized Controlled Trial to Reduce Psychosocial and Behavioral Risk: Project DC-

^{*}Assigned at full-text phase

- HOPE. Womens Health Issues. 2016;26(4):442-51. PMID: 27094910. http://dx.doi.org/10.1016/j.whi.2016.03.005 **KO1E5, KO2E5.**
- 7. Baek E, Park H. [Effects of a Case Management Program on Self-efficacy, Depression and Anxiety in Pregnant Women with Gestational Diabetes Mellitus]. Korean Journal of Women Health Nursing. 2013;19(2):88-98. 10.4069/kjwhn.2013.19.2.88 KQ1E10, KQ2E10.
- 8. Barnes J, Aistrop D, Allen E, et al. First steps: study protocol for a randomized controlled trial of the effectiveness of the Group Family Nurse Partnership (gFNP) program compared to routine care in improving outcomes for high-risk mothers and their children and preventing abuse. Trials [Electronic Resource]. 2013;14:285. PMID: 24011061. http://dx.doi.org/10.1186/1745-6215-14-285 KO1E5, KO2E5.
- 9. Barnes J, Senior R, MacPherson K. The utility of volunteer home-visiting support to prevent maternal depression in the first year of life. Child Care Health Dev. 2009;35(6):807-16. PMID: 19719770. 10.1111/j.1365-2214.2009.01007.x KQ1E9, KQ2E9.
- Barnet B, Liu J, DeVoe M, et al. Home visiting for adolescent mothers: effects on parenting, maternal life course, and primary care linkage. Ann Fam Med. 2007;5(3):224-32. PMID: 17548850. 10.1370/afm.629 KQ1E7e, KQ2E7e.
- 11. Barrera AZ, Kelman AR, Munoz RF. Keywords to recruit Spanish- and English-speaking participants: evidence from an online postpartum depression randomized controlled trial. J Med Internet Res. 2014;16(1):e6. PMID: 24407163. http://dx.doi.org/10.2196/jmir.2999 KQ1E1, KQ2E1.
- Barrera AZ, Wickham RE, Munoz RF. Online prevention of postpartum depression for Spanish- and English-speaking pregnant women: A pilot randomized controlled trial. Internet Interv. 2015;2(3):257-65. PMID: 26273567. http://dx.doi.org/10.1016/j.invent.2015.06.002 KQ1E9, KQ2E9.
- 13. Beeber LS, Holditch-Davis D, Belyea MJ, et al. In-home intervention for depressive symptoms with low-income mothers of infants and toddlers in the United States. Health Care Women Int. 2004;25(6):561-80. **KQ1E6a, KQ2E6a.**
- 14. Beijers C, Verbeek T, Pampus M, et al., editors. Cognitive behavioral therapy for treatment of antenatal anxiety and depressive symptoms: A randomized controlled trial. International Marce Society for Perinatal Mental Health Biennial

- Scientific Conference 2014; 2015; Swansea, UK. Springer-Verlag Wien. **KO1E12**, **KO2E12**.
- 15. Berkule S, Cates C, Dreyer B, et al. Reducing maternal depressive symptoms through promotion of parenting in pediatric primary care. Clinical pediatrics. 2014;53(5):460-9. 10.1177/0009922814528033 KQ1E9, KQ2E9.
- 16. Bhati SR. The effect of the Sleep Support for Moms Intervention on postpartum sleep and depressive symptoms. a pilot Randomized Controlled Trial. Dissertation Abstracts International: Section B: The Sciences and Engineering. 2015;76(2-B(E)):No Pagination Specified. KO1E9, KO2E9.
- 17. Bigelow A, Power M, MacLellan-Peters J, et al. Effect of mother/infant skin-to-skin contact on postpartum depressive symptoms and maternal physiological stress. J Obstet Gynecol Neonatal Nurs. 2012;41(3):369-82. PMID: 22537390. http://dx.doi.org/10.1111/j.1552-6909.2012.01350.x KQ1E8, KQ2E8.
- Bittner A, Peukert J, Zimmermann C, et al. Early intervention in pregnant women with elevated anxiety and depressive symptoms: efficacy of a cognitive-behavioral group program. J Perinat Neonatal Nurs. 2014;28(3):185-95. PMID: 25062520. http://dx.doi.org/10.1097/JPN.00000000000000027 KQ1E9, KQ2E9.
- Bjorklund U, Marsk A, Ohman SG. Does an information film about prenatal testing in early pregnancy affect women's anxiety and worries? Journal of Psychosomatic Obstetrics & Gynecology. 2013;34(1):9-14. PMID: 2013-04829-003. http://dx.doi.org/10.3109/0167482X.2012.75686 4 KQ1E1, KQ2E1.
- Bogaerts A, Devlieger R, Nuyts E, et al. Effects of lifestyle intervention in obese pregnant women on gestational weight gain and mental health: A randomized controlled trial.
 International Journal of Obesity.
 2013;37(6):814-21. PMID: 2013-20773-003. http://dx.doi.org/10.1038/ijo.2012.162 KQ1E1, KQ2E1.
- 21. Bowen A, Baetz M, Schwartz L, et al. Antenatal group therapy improves worry and depression symptoms. Isr J Psychiatry Relat Sci. 2014;51(3):226-31. PMID: 25618288. **KQ1E3**, **KQ2E3**.
- 22. Brugha T, Smith J, Bankart J, et al., editors. Pregnancy and wellbeing study (PAWS). Taking action with midwives and perinatal primary care. Marce International Society International Biennial General Scientific Meeting "Acting

- Together Around Childbirth" 2012; 2013 Oct 3-5; Paris, France. **KO1E5**, **KO2E5**.
- 23. Brugha TS, Smith J, Austin J, et al. Can community midwives prevent antenatal depression? An external pilot study to test the feasibility of a cluster randomized controlled universal prevention trial. Psychological Medicine. 2016;46(2):345-56. PMID: 26482473. http://dx.doi.org/10.1017/S003329171500183X KQ1E6a, KQ2E6a.
- 24. Buist A, Westley D, Hill C. Antenatal prevention of postnatal depression. Arch Womens Ment Health. 1999;1:167-73. PMID: None. **KQ1E9**, **KQ2E9**.
- 25. Bullock LF, Wells JE, Duff GB, et al. Telephone support for pregnant women: outcome in late pregnancy. N Z Med J. 1995;108(1012):476-8. **KQ1E7e, KQ2E7e.**
- Burger H, Bockting CL, Beijers C, et al. Pregnancy Outcomes After a Maternity Intervention for Stressful Emotions (PROMISES): A Randomised Controlled Trial. Adv Neurobiol. 2015;10:443-59. PMID: 25287553. http://dx.doi.org/10.1007/978-1-4939-1372-5 21 KQ1E5, KQ2E5.
- 27. Chabrol H, Teissedre F, Saint-Jean M, et al. Prevention and treatment of post-partum depression: a controlled randomized study on women at risk. Psychol Med. 2002;32(6):1039-47. PMID: 12214785. **KQ1E4, KQ2E4.**
- 28. Chen CH, Tseng YF, Chou FH, et al. Effects of support group intervention in postnatally distressed women. A controlled study in Taiwan. J Psychosom Res. 2000;49(6):395-9. **KQ1E4**, **KQ2E4**.
- Cho HJ, Kwon JH, Lee JJ. Antenatal cognitive-behavioral therapy for prevention of postpartum depression: a pilot study. Yonsei Med J. 2008;49(4):553-62. PMID: 18729297. 10.3349/ymj.2008.49.4.553 KQ1E6a, KQ2E6a.
- 31. Creedy D, Gamble J, Fenwick J, editors. Effect of a midwife-led counselling on mental health outcomes for women experiencing a traumatic childbirth: A RCT. Marce International Society International Biennial General Scientific Meeting "Acting Together Around Childbirth" 2012; 2013 Oct 3-5; Paris, France. **KQ1E12**, **KQ2E12**.

- 32. Crockett K, Zlotnick C, Davis M, et al. A depression preventive intervention for rural low-income African–American pregnant women at risk for postpartum depression. Arch Womens Ment Health. 2008;11(5-6):319-25. PMID: 18982408. **KQ1E9, KQ2E9.**
- 33. Currie M, Reay R, Thompson J, et al., editors. Exercise and postnatal emotional wellbeing: A randomised controlled trial comparing two exercise and support programs. Marce International Society International Biennial General Scientific Meeting "Acting Together Around Childbirth" 2012; 2013; Paris, France. **KO1E6a, KO2E6a.**
- 34. Di Blasio P, Miragoli S, Camisasca E, et al. Emotional Distress Following Childbirth: An Intervention to Buffer Depressive and PTSD Symptoms. Eur. 2015;11(2):214-32. PMID: 27247653. http://dx.doi.org/10.5964/ejop.v11i2.779 KO1E9, KO2E9.
- 35. Dimidjian S, Goodman S, Felder J, et al., editors. Mindfulness based cognitive therapy for the prevention of perinatal depression: Initial findings. Marce International Society International Biennial General Scientific Meeting "Acting Together Around Childbirth" 2012; 2013; Paris, France. Springer Wien. KQ1E12, KQ2E12.
- 36. Dimidjian S, Goodman SH, Felder JN, et al. An open trial of mindfulness-based cognitive therapy for the prevention of perinatal depressive relapse/recurrence. Arch Women Ment Health. 2015;18(1):85-94. PMID: 25298253. http://dx.doi.org/10.1007/s00737-014-0468-x KQ1E8, KQ2E8.
- 37. Dodge KA, Goodman WB, Murphy RA, et al. Implementation and randomized controlled trial evaluation of universal postnatal nurse home visiting. Am J Public Health. 2014;104 Suppl 1:S136-43. PMID: 24354833. http://dx.doi.org/10.2105/AJPH.2013.301361 KQ1E1, KQ2E1.
- 38. Doornbos B, van Goor SA, Dijck-Brouwer DA, et al. Supplementation of a low dose of DHA or DHA+AA does not prevent peripartum depressive symptoms in a small population based sample. Prog Neuropsychopharmacol Biol Psychiatry. 2009;33(1):49-52. **KQ1E9, KQ2E9.**
- 39. Dowlati Y, Ravindran A, Segal Z, et al., editors. Improved resilience against depressed mood in early postpartum after dietary supplement administration. 29th European College of Neuropsychopharmacology Congress, ECNP 2016; 2016 Sep 17-20, 2016; Austria. European neuropsychopharmacology. KQ1E12, KQ2E12.

- 40. Dowlati Y, Ravindran A, Segal Z, et al., editors. Selective dietary supplementation in early postpartum is associated with high resilience against depressed mood. Proceedings of the National Academy of Sciences of the United States of America; 2017. **KO1E4**, **KO2E4**.
- 41. Dowlati Y, Ravindran A, Steiner M, et al. Novel strategy for preventing postpartum depression. Annals of nutrition & metabolism [serial on the Internet]. 2013;63. Available from: http://www.karger.com/Article/Pdf/354245. KO1E1, KO2E1.
- 42. Drozd F, Haga SM, Brendryen H, et al. An Internet-Based Intervention (Mamma Mia) for Postpartum Depression: Mapping the Development from Theory to Practice. JMIR Res Protoc. 2015;4(4):e120. PMID: 26476481. http://dx.doi.org/10.2196/resprot.4858 KQ1E8, KQ2E8.
- 43. Duncan LG, Cohn MA, Chao MT, et al. Benefits of preparing for childbirth with mindfulness training: a randomized controlled trial with active comparison. BMC Pregnancy & Childbirth. 2017;17(1):140. PMID: 28499376. https://dx.doi.org/10.1186/s12884-017-1319-3 KQ1E7c, KQ2E7c.
- 44. Effati-Daryani F, Mohammad-Alizadeh-Charandabi S, Mirghafourvand M, et al. Effect of Lavender Cream with or without Foot-bath on Anxiety, Stress and Depression in Pregnancy: a Randomized Placebo-Controlled Trial. J Caring Sci. 2015;4(1):63-73. PMID: 25821760. http://dx.doi.org/10.5681/jcs.2015.007 KQ1E2a, KO2E2a.
- 45. Elliott SA, Leverton TJ, Sanjack M, et al. Promoting mental health after childbirth: a controlled trial of primary prevention of postnatal depression. Br J Clin Psychol. 2000;39 (Pt 3):223-41. PMID: 11033746. **KQ1E9**, **KQ2E9**.
- 46. El-Mohandes AA, Kiely M, Joseph JG, et al. An intervention to improve postpartum outcomes in African-American mothers: a randomized controlled trial. Obstet Gynecol. 2008;112(3):611-20. KQ1E6a, KQ2E6a.
- 47. Ericksen J, Milgrom J, Schembri C, et al., editors. Towards parenthood. A public health intervention to prepare for the transition to parenthood. Marce International Society International Biennial General Scientific Meeting "Acting Together Around Childbirth" 2012; 2013; Paris, France: Springer Wien. KQ1E12, KQ2E12.
- 48. Ertekin Pinar S, Duran Aksoy O, Daglar G, et al. Effect of stress management training on depression, stress and coping strategies in

- pregnant women: a randomised controlled trial. J Psychosom Obstet Gynaecol. 2017:1-8. PMID: 28472901.
- https://doi.org/10.1080/0167482x.2017.1321632 **KO1E2a, KO2E2a.**
- 49. Ertekin PS, Duran AO, Datlar G, et al., editors. Effects of coping with stress training on pregnant women's depression, stress and coping with stress levels. 25th European Congress of Perinatal Medicine; 2016 June 15-18, 2016; the Netherlands. J Matern Fetal Neonatal Med. KQ1E12, KQ2E12.
- 50. Fausett M, Gill B, Esplin M, et al. Centering Pregnancy is associated with fewer early, but not overall, preterm deliveries. Am J Obstet Gynecol [serial on the Internet]. 210(1 suppl. 1):

 Available from:

 http://onlinelibrary.wiley.com/o/cochrane/clcentr al/articles/099/CN-01062099/frame.html.

 KQ1E1, KQ2E1.
- 51. Feeley N, Zelkowitz P, Shrier I, et al. Follow-up of the Cues and Care trial: Mother and infant outcomes at 6 months. J Early Interv. 2012;34(2):65-81. PMID: 2012-22618-001. http://dx.doi.org/10.1177/1053815112453767 KQ1E6c, KQ2E6c.
- 52. Feinberg E, Stein R, Diaz-Linhart Y, et al. Adaptation of problem-solving treatment for prevention of depression among low-income, culturally diverse mothers. Fam Community Health. 2012;35(1):57-67. PMID: 22143488. http://dx.doi.org/10.1097/FCH.0b013e3182385d 48 KQ1E5, KQ2E5.
- 53. Feinberg ME, Jones DE, Roettger ME, et al. Preventive Effects on Birth Outcomes: Buffering Impact of Maternal Stress, Depression, and Anxiety. Matern Child Health J. 2016;20(1):56-65. PMID: 26194453. http://dx.doi.org/10.1007/s10995-015-1801-3 KQ1E5, KQ2E5.
- 54. Felder JN, Epel E, Lewis JB, et al. Depressive symptoms and gestational length among pregnant adolescents: Cluster randomized control trial of CenteringPregnancy plus group prenatal care. J Consult Clin Psychol. 2017;85(6):574-84. PMID: 28287802. https://dx.doi.org/10.1037/ccp0000191 KO1E7d, KO2E7d.
- 55. Fenwick J, Gamble J, Creedy DK, et al. Study protocol for reducing childbirth fear: a midwifeled psycho-education intervention. BMC Pregnancy & Childbirth. 2013;13:190. PMID: 24139191. http://dx.doi.org/10.1186/1471-2393-13-190 KQ1E6c, KQ2E6c.
- 56. Fenwick J, Toohill J, Gamble J, et al. Effects of a midwife psycho-education intervention to reduce

- childbirth fear on women's birth outcomes and postpartum psychological wellbeing. BMC Pregnancy & Childbirth. 2015;15:284. PMID: 26518597. http://dx.doi.org/10.1186/s12884-015-0721-y **KO1E6c**, **KO2E6c**.
- 57. Field T, Pickens J, Prodromidis M, et al. Targeting adolescent mothers with depressive symptoms for early intervention. Adolescence. 2000;35(138):381-414. PMID: 11019779. **KQ1E6a, KQ2E6a.**
- 58. Fleming AS, Klein E, Corter C. The effects of a social support group on depression, maternal attitudes and behavior in new mothers. J Child Psychol Psychiatry. 1992;33(4):685-98. PMID: 1601943. **KQ1E5, KQ2E5.**
- Gamble J, Creedy D, Moyle W, et al. Effectiveness of a counseling intervention after a traumatic childbirth: a randomized controlled trial. Birth. 2005;32(1):11-9. PMID: 15725200. 10.1111/j.0730-7659.2005.00340.x KQ1E6c, KQ2E6c.
- Giallo R, Cooklin A, Dunning M, et al. The efficacy of an intervention for the management of postpartum fatigue. J Obstet Gynecol Neonatal Nurs. 2014;43(5):598-613. PMID: 25139257. http://dx.doi.org/10.1111/1552-6909.12489 KQ1E7d, KQ2E7d.
- 61. Ginsburg GS, Barlow A, Goklish N, et al. Postpartum Depression Prevention for Reservation-Based American Indians: Results from a Pilot Randomized Controlled Trial. Child Youth Care Forum. 2012;41(3):229-45. PMID: 22701296. 10.1007/s10566-011-9161-7 KQ1E3, KO2E3.
- 62. Goodman JH, Prager J, Goldstein R, et al. Perinatal Dyadic Psychotherapy for postpartum depression: a randomized controlled pilot trial. Arch Women Ment Health. 2015;18(3):493-506. PMID: 25522664. http://dx.doi.org/10.1007/s00737-014-0483-y KO1E3, KO2E3.
- 63. Gordon NP, Walton D, McAdam E, et al. Effects of providing hospital-based doulas in health maintenance organization hospitals. Obstet Gynecol. 1999;93(3):422-6. **KQ1E2, KQ2E2.**
- 64. Gordon RE, Gordon KK. Social factors in prevention of postpartum emotional problems. Obstet Gynecol. 1960;15:433-8. PMID: 13851228. **KQ1E5, KQ2E5.**
- 65. Griffiths K, Christensen H, Ellwood D, et al. Online cognitive behaviours therapy for the prevention of postnatal depression in at-risk mothers: a randomised controlled trial. Australian New Zealand Clinical Trials Registry; 2009. PMID: None. **KQ1E12**, **KQ2E12**.

- 66. Grote NK, Spieker SJ, Lohr MJ, et al. Impact of childhood trauma on the outcomes of a perinatal depression trial. Depression & Anxiety. 2012;29(7):563-73. PMID: 22447637. http://dx.doi.org/10.1002/da.21929 KQ1E6a, KO2E6a.
- 67. Gunn J, Lumley J, Chondros P, et al. Does an early postnatal check-up improve maternal health: results from a randomised trial in Australian general practice. Br J Obstet Gynaecol. 1998;105(9):991-7. PMID: 9763051. **KQ1E3, KQ2E3.**
- 68. Haga SM, Drozd F, Brendryen H, et al. Mamma mia: a feasibility study of a web-based intervention to reduce the risk of postpartum depression and enhance subjective well-being. JMIR Res Protoc. 2013;2(2):e29. PMID: 23939459. http://dx.doi.org/10.2196/resprot.2659 KQ1E8, KO2E8.
- 69. Hagan R, Evans S, Pope S. Preventing postnatal depression in mothers of very preterm infants: a randomised controlled trial. Bjog. 2004;111(7):641-7. PMID: 15198752. **KQ1E6c, KQ2E6c.**
- Harmon TM, Hynan MT, Tyre TE. Improved obstetric outcomes using hypnotic analgesia and skill mastery combined with childbirth education. J Consult Clin Psychol. 1990;58(5):525-30. PMID: 2254498. KQ1E1, KQ2E1.
- 71. Harris B, Oretti R, Lazarus J, et al. Randomised trial of thyroxine to prevent postnatal depression in thyroid-antibody-positive women. Br J Psychiatry. 2002;180:327-30. PMID: 11925355. **KQ1E6c, KQ2E6c.**
- 72. Harris T, Brown G, Hamilton V, et al. The Newpin antenatal and postnatal project: a randomised controlled trial of an intervention for perinatal depression In: al. De, editor.2006. PMID: None. **KQ1E8, KQ2E8.**
- 73. Harrison-Hohner J, Coste J, Donato V, et al. Prenatal calcium supplementation and postpartum depression: an ancillary study to a randomized trial of calcium for prevention of preeclampsia. Arch Women's Menth Health. 2001;3:141-6. **KQ1E9, KQ2E9.**
- Hatton DC, Harrison-Hohner J, Matarazzo J, et al. Missed antenatal depression among high risk women: a secondary analysis. Arch Womens Ment Health. 2007;10(3):121-3. PMID: 17431740. 10.1007/s00737-007-0180-1
 KQ1E9b, KQ2E9.
- 75. Heinicke C, Fineman N, Ruth G, et al. Relationship-based intervention with at-risk mothers: outcome in the first year of life.

- Infant Ment Health J. 1999;20(4):349-74. PMID: None. **KO1E7e**, **KO2E7e**.
- 76. Heller HM, van Straten A, de Groot CJ, et al. The (cost) effectiveness of an online intervention for pregnant women with affective symptoms: protocol of a randomised controlled trial. BMC Pregnancy & Childbirth. 2014;14:273. PMID: 25123230. http://dx.doi.org/10.1186/1471-2393-14-273 KQ1E6a, KQ2E6a.
- 77. Hesselink AE, van Poppel MN, van Eijsden M, et al. The effectiveness of a perinatal education programme on smoking, infant care, and psychosocial health for ethnic Turkish women. Midwifery. 2012;28(3):306-13. PMID: 21632158. http://dx.doi.org/10.1016/j.midw.2011.04.005 KQ1E9, KQ2E9.
- 78. Hiscock H, Cook F, Bayer J, et al., editors. Can Early Infant Sleep and Crying Problems and Associated Postnatal Depression Be Prevented? A Randomized Controlled Trial. Pediatric Academic Societies Annual Meeting; 2013; Washington DC. KQ1E12, KQ2E12.
- 79. Ho SM, Heh SS, Jevitt CM, et al. Effectiveness of a discharge education program in reducing the severity of postpartum depression: a randomized controlled evaluation study. Patient Educ Couns. 2009;77(1):68-71. PMID: 19376677. 10.1016/j.pec.2009.01.009 **KQ1E9**, **KQ2E9**.
- 80. Hodnett ED, Lowe NK, Hannah ME, et al. Effectiveness of nurses as providers of birth labor support in North American hospitals: a randomized controlled trial. JAMA. 2002;288(11):1373-81. **KQ1E2, KQ2E2.**
- 81. Hoffman Y. The effects of a supportive intervention during and delivery on the postpartum psychological adaptation of first-time mothers: Case Western Reserve University; 1992. **KQ1E2, KQ2E2.**
- 82. Horowitz JA, Bell M, Trybulski J, et al. Promoting responsiveness between mothers with depressive symptoms and their infants. J Nurs Scholarsh. 2001;33(4):323-9. **KQ1E7e**, **KQ2E7e**.
- 83. Huebner CE, Tyll L, Luallen J, et al. PrePare: a program of enhanced prenatal services within health-maintenance organization settings. Health Educ Res. 2001;16(1):71-80. PMID: 11252285. **KQ1E7e, KQ2E7e.**
- 84. Ickovics JR, Kershaw TS, Westdahl C, et al. Group prenatal care and perinatal outcomes: a randomized controlled trial. Obstet Gynecol. 2007;110(2 Pt 1):330-9. **KQ1E5, KQ2E5.**
- 85. Ickovics JR, Reed E, Magriples U, et al. Effects of group prenatal care on psychosocial risk in pregnancy: results from a randomised controlled

- trial. Psychol Health. 2011;26(2):235-50. PMID: 21318932. 10.1080/08870446.2011.531577 **KO1E7d. KO2E7d.**
- 86. Jesse DE, Gaynes BN, Feldhousen EB, et al. Performance of a Culturally Tailored Cognitive-Behavioral Intervention Integrated in a Public Health Setting to Reduce Risk of Antepartum Depression: A Randomized Controlled Trial. J Midwifery Womens Health. 2015;60(5):578-92. PMID: 26261095. http://dx.doi.org/10.1111/jmwh.12308 KQ1E9, KQ2E9.
- 87. Johnston B, Huebner C, Anderson M, et al. Healthy steps in an integrated delivery system: child and parent outcomes at 30 months. Arch Pediatr Adolesc Med. 2006;160(8):793-800. PMID: 16894077. **KO1E7e, KO2E7e.**
- 88. Johnston BD, Huebner CE, Tyll LT, et al. Expanding developmental and behavioral services for newborns in primary care; Effects on parental well-being, practice, and satisfaction. Am J Prev Med. 2004;26(4):356-66. PMID: 1511063. 10.1016/j.amepre.2003.12.018 KQ1E7e, KQ2E7e.
- 89. Jones BA, Griffiths KM, Christensen H, et al. Online cognitive behaviour training for the prevention of postnatal depression in at-risk mothers: a randomised controlled trial protocol. BMC Psychiatry. 2013;13:265. PMID: 24131528. http://dx.doi.org/10.1186/1471-244X-13-265 KQ1E5, KQ2E5.
- 90. Judge M, Beck C, Durham H, et al. Pilot trial evaluating maternal docosahexaenoic acid consumption during pregnancy: Decreased postpartum depressive symptomatology. International Journal of Nursing Sciences. 2014;1(4):339-45. 10.1016/j.ijnss.2014.10.005 **KO1E9, KO2E9.**
- 91. Kamalifard M, Yavarikia P, Babapour Kheiroddin J, et al. The effect of peers support on postpartum depression: a single-blind randomized clinical trial. J Caring Sci. 2013;2(3):237-44. PMID: 25276732. http://dx.doi.org/10.5681/jcs.2013.029 KQ1E2a, KO2E2a.
- 92. Kempler L, Sharpe L, Bartlett D. Sleep education during pregnancy for new mothers. BMC Pregnancy & Childbirth. 2012;12:155. PMID: 23244163. http://dx.doi.org/10.1186/1471-2393-12-155 KQ1E5, KQ2E5.
- 93. Kenyon S, Jolly K, Hemming K, et al. Effects of additional lay support for pregnant women with social risk factors on antenatal attendance and maternal psychological health: A randomised controlled trial (ELSIPS). Archives of Disease in

- Childhood: Fetal and Neonatal Edition [serial on the Internet]. 2014; 99. Available from: http://onlinelibrary.wiley.com/o/cochrane/clcentr al/articles/441/CN-01009441/frame.html **KO1E12. KO2E12.**
- 94. Kenyon S, Jolly K, Hemming K, et al. Evaluation of Lay Support in Pregnant women with Social risk (ELSIPS): a randomised controlled trial. BMC Pregnancy & Childbirth. 2012;12:11. PMID: 22375895. http://dx.doi.org/10.1186/1471-2393-12-11 KQ1E5, KQ2E5.
- 95. Kershaw TS, Magriples U, Westdahl C, et al. Pregnancy as a window of opportunity for HIV prevention: effects of an HIV intervention delivered within prenatal care. Am J Public Health. 2009;99(11):2079-86. PMID: 19762662. 10.2105/AJPH.2008.154476 KQ1E7d, KQ2E7d.
- 96. Khazaie H, Ghadami MR, Knight DC, et al. Insomnia treatment in the third trimester of pregnancy reduces postpartum depression symptoms: a randomized clinical trial. Psychiatry Res. 2013;210(3):901-5. PMID: 23993464. http://dx.doi.org/10.1016/j.psychres.2013.08.017 KQ1E2a, KQ2E2a.
- 97. Kieffer E, Caldwell C, Welmerink D, et al. Effect of the healthy MOMs lifestyle intervention on reducing depressive symptoms among pregnant Latinas. Am J Community Psychol. 2013;51(1-2):76-89. PMID: 22638902. KQ1E1, KQ2E1.
- 98. King E. The effectiveness of an internet-based stress management program in the prevention of postpartum stress, anxiety and depression for new mothers. Dissertation Abstracts International: Section B: The Sciences and Engineering. 2009;70:2560. KQ1E3, KQ2E3.
- 99. Kingston D, Austin MP, Hegadoren K, et al. Study protocol for a randomized, controlled, superiority trial comparing the clinical and costeffectiveness of integrated online mental health assessment-referral-care in pregnancy to usual prenatal care on prenatal and postnatal mental health and infant health and development: the Integrated Maternal Psychosocial Assessment to Care Trial (IMPACT). Trials [Electronic Resource]. 2014;15:72. PMID: 24597683. http://dx.doi.org/10.1186/1745-6215-15-72 KO1E5, KO2E5.
- 100.Lara MA, Navarro C, Navarrete L. Outcome results of a psycho-educational intervention in pregnancy to prevent PPD: a randomized control trial. Journal of affective disorders. 2010;122(1-

- 2):109-17. PMID: 19596446. 10.1016/j.jad.2009.06.024 **KQ1E2a, KQ2E2a.**
- 101.Lavender T, Walkinshaw SA. Can midwives reduce postpartum psychological morbidity? A randomized trial. Birth. 1998;25(4):215-9. PMID: 9892887. KO1E4, KO2E4.
- 102.Leung SS, Lee AM, Wong DF, et al. A brief group intervention using a cognitive-behavioural approach to reduce postnatal depressive symptoms: a randomised controlled trial. Hong Kong Med. 2016;22 Suppl 2:S4-8. PMID: 26908335. **KQ1E9, KQ2E9.**
- 103.Lewis BA, Gjerdingen DK, Avery MD, et al. Examination of a telephone-based exercise intervention for the prevention of postpartum depression: design, methodology, and baseline data from The Healthy Mom study. Contemp Clin Trials. 2012;33(6):1150-8. PMID: 22890220.
 - http://dx.doi.org/10.1016/j.cct.2012.07.015 **KQ1E3, KQ2E3.**
- 104.Lewis BA, Gjerdingen DK, Avery MD, et al. A randomized trial examining a physical activity intervention for the prevention of postpartum depression: The healthy mom trial. Mental Health and Physical Activity. 2014;7(1):42-9. PMID: 2014-12125-008. http://dx.doi.org/10.1016/j.mhpa.2013.11.002 KQ1E3, KQ2E3.
- 105.Lipman EL, Boyle MH. Social support and education groups for single mothers: a randomized controlled trial of a community-based program. CMAJ. 2005;173(12):1451-6. **KO1E6c, KO2E6c.**
- 106.Logsdon MC, Birkimer JC, Simpson T, et al. Postpartum depression and social support in adolescents. J Obstet Gynecol Neonatal Nurs. 2005;34(1):46-54. PMID: 15673645. 10.1177/0884217504272802 KQ1E9, KQ2E9.
- 107.Lumley J, Small R, Brown S, et al. PRISM (Program of Resources, Information and Support for Mothers) Protocol for a community-randomised trial [ISRCTN03464021]. BMC Public Health. 2003;3:36. **KQ1E7c**, **KQ2E7c**.
- 108.Lumley J, Watson L, Small R, et al. PRISM (Program of Resources, Information and Support for Mothers): a community-randomised trial to reduce depression and improve women's physical health six months after birth [ISRCTN03464021]. BMC Public Health. 2006;6:37. PMID: 16483383. 10.1186/1471-2458-6-37 KQ1E7c, KQ2E7c.
- 109.MacArthur C, Winter HR, Bick DE, et al. Redesigning postnatal care: a randomised controlled trial of protocol-based midwifery-led care focused on individual women's physical and

- psychological health needs. Health Technol Assess. 2003;7(37):1-98. PMID: 14622490. **KQ1E7d, KQ2E7d.**
- 110.Marks M, Siddle K, Warwick C. Can we prevent postnatal depression? A randomized controlled trial to assess the effect of continuity of midwifery care on rates of postnatal depression in high-risk women. J Matern Fetal Neonatal Med. 2003;13(2):119-27. PMID: 12735413. **KO1E9, KO2E9.**
- 111.Matthey S, Kavanagh D, Howie P, et al. Prevention of postnatal distress or depression: an evaluation of an intervention at preparation for parenthood classes. Journal of affective disorders. 2004;79(1-3):113-26. PMID: 15023486. **KQ1E9, KQ2E9.**
- 112.McFarlane E, Burrell L, Duggan A, et al.
 Outcomes of a Randomized Trial of a Cognitive
 Behavioral Enhancement to Address Maternal
 Distress in Home Visited Mothers. Matern Child
 Health J. 2016. PMID: 27535131.
 10.1007/s10995-016-2125-7 KQ1E3, KQ2E3.
- 113.McKee MD, Zayas LH, Fletcher J, et al. Results of an intervention to reduce perinatal depression among low-income minority women in community primary care. J Soc Serv Res. 2006;32:36-81. **KQ1E6a, KQ2E6a.**
- 114.Meeker C. A preventive intervention for postpartum depression in primiparous women (Unpublished doctoral dissertation). Lawrence, Kansas: University of Kansas; 1985. **KQ1E9**, **KQ2E9**.
- 115.Mendelson T, Leis JA, Perry DF, et al. Impact of a preventive intervention for perinatal depression on mood regulation, social support, and coping. Arch Womens Ment Health. 2013;16(3):211-8. KQ1E6a, KQ2E6a.
- 116.Milani HS, Amiri P, Mohsey M, et al. Effect of Health Care as the "Home Visiting" on Postpartum Depression: A Controlled Clinical Trial.[Erratum appears in Int J Prev Med. 2017 May 25;8:38; PMID: 28584620]. Int J Prev Med. 2017;8:20. PMID: 28479962. https://dx.doi.org/10.4103/2008-7802.204003 KO1E2a, KO2E2a.
- 117.Miller B, Murray L, Beckmann M, et al. Dietary supplements for preventing postnatal depression (Protocol). Cohcrane Database of Systematic Reviews; 2011. PMID: None. **KQ1E8**, **KQ2E8**.
- 118.Miller L, Gur M, Shanok A, et al. Interpersonal psychotherapy with pregnant adolescents: two pilot studies. J Child Psychol Psychiatry. 2008;49(7):733-42. PMID: 18492043. 10.1111/j.1469-7610.2008.01890.x **KQ1E2**, **KQ2E2**.

- 119.Mitchell J, Field T, Diego M, et al. Yoga reduces prenatal depression symptoms. Psychology (Savannah, Ga) [serial on the Internet]. 2012; 3(9a). Available from: http://onlinelibrary.wiley.com/o/cochrane/clcentral/articles/522/CN-01038522/frame.html. KO1E6a, KO2E6a.
- 120.Mitchell JL. Yoga effects on prenatal depression. Dissertation Abstracts International: Section B: The Sciences and Engineering. 2013;73(12-B(E)):No Pagination Specified. **KQ1E6a**, **KQ2E6a**.
- 121.Mohammad-Alizadeh-Charandabi S, Malakoti J, Sohrabi F, et al. The effect of telephone support on postpartum depression: a randomized controlled trial. J Caring Sci. 2013;2(2):147-55. PMID: 25276721. http://dx.doi.org/10.5681/jcs.2013.018 KQ1E2a, KO2E2a.
- 122.Mokhber N, Namjoo M, Tara F, et al. Effect of supplementation with selenium on postpartum depression: a randomized double-blind placebocontrolled trial. J Matern Fetal Neonatal Med. 2011;24(1):104-8. PMID: 20528216. **KQ1E2a**, **KQ2E2a**.
- 123.Mullany B, Barlow A, Neault N, et al. The Family Spirit trial for American Indian teen mothers and their children: CBPR rationale, design, methods and baseline characteristics. Prev Sci. 2012;13(5):504-18. PMID: 22932743. http://dx.doi.org/10.1007/s11121-012-0277-2 KO1E5, KO2E5.
- 124.Nalepka C, Coblentz M. Incidence of postpartum depression following antepartal intervention.

 Journal Perinatal Depression. 1995;4:29-37.

 PMID: None. **KO1E9. KO2E9.**
- 125.Newham JJ, Wittkowski A, Hurley J, et al. Effects of antenatal yoga on maternal anxiety and depression: a randomized controlled trial. Depression & Anxiety. 2014;31(8):631-40. PMID: 24788589. http://dx.doi.org/10.1002/da.22268 KQ1E7d, KQ2E7d.
- 126.Nezvalova-Henriksen K, Spigset O, Brandlistuen RE, et al. Effect of prenatal selective serotonin reuptake inhibitor (SSRI) exposure on birthweight and gestational age: a sibling-controlled cohort study. International journal of epidemiology. 2016. PMID: 27188860. 10.1093/ije/dyw049 KQ1E8, KQ2E5.
- 127.Nikodem VC, Nolte AG, Wolman W, et al. Companionship by a lay labour supporter to modify the clinical birth environment: long-term effects on mother and child. Curationis. 1998;21(1):8-12. **KQ1E2a**, **KQ2E2a**.

- 128. Nugent J, Bartlett JD, Valim C. Effects of an infant-focused relationship-based hospital and home visiting intervention on reducing symptoms of postpartum maternal depression: A pilot study. Infants & Young Children. 2014;27(4):292-304. PMID: 2014-37315-003. http://dx.doi.org/10.1097/IYC.000000000000001 7 KO1E4, KO2E4.
- 129. Nwebube C, Glover V, Stewart L. Prenatal listening to songs composed for pregnancy and symptoms of anxiety and depression: a pilot study. BMC Altern Med. 2017;17(1):256. PMID: 28482901. https://dx.doi.org/10.1186/s12906-017-1759-3 KQ1E9a, KQ2E9a.
- 130.Okano T, Hagata S, Hasegawa M, et al. Effectiveness of antenatal education about postnatal depression: a comparison of two groups of Japanese mothers. J Ment Health. 1998;7:191-8. KQ1E8, KQ2E8.
- 131.Oswalt KL, Biasini FJ, Wilson LL, et al. Outcomes of a massage intervention on teen mothers: a pilot study. Pediatr Nurs. 2009;35(5):284-9, 317. PMID: 19916344. **KQ1E2, KQ2E2.**
- 132. Paoletti AM, Orru MM, Marotto MF, et al. Observational study on the efficacy of the supplementation with a preparation with several minerals and vitamins in improving mood and behaviour of healthy puerperal women. Gynecol Endocrinol. 2013;29(8):779-83. PMID: 23782001.
 - http://dx.doi.org/10.3109/09513590.2013.80144 7 KQ1E3, KQ2E3.
- 133. Pessagno RA, Hunker D. Using short-term group psychotherapy as an evidence-based intervention for first-time mothers at risk for postpartum depression. Perspect Psychiatr Care. 2013;49(3):202-9. PMID: 23819670. http://dx.doi.org/10.1111/i.1744-6163.2012.00350.x KQ1E8, KQ2E8.
- 134. Previti G, Pawlby S, Chowdhury S, et al. Neurodevelopmental outcome for offspring of women treated for antenatal depression: a systematic review. Arch Women Ment Health. 2014;17(6):471-83. PMID: 25212663. http://dx.doi.org/10.1007/s00737-014-0457-0 KO1E8, KO2E5.
- 135. Ramezani S, Khosravi A, Motaghi Z, et al. The effect of cognitive-behavioural and solutionfocused counselling on prevention of postpartum depression in nulliparous pregnant women. J Reprod Infant Psychol. 2017;35(2):172-82. PMID: 29517361. http://dx.doi.org/10.1080/02646838.2016.12664 70 **KQ1E2a, KQ2E2a.**

- 136. Ravn IH, Smith L, Smeby NA, et al. Effects of early mother-infant intervention on outcomes in mothers and moderately and late preterm infants at age 1 year: a randomized controlled trial. Infant behav. 2012;35(1):36-47. PMID: 22024475. http://dx.doi.org/10.1016/j.infbeh.2011.09.006
- KO1E6c, KO2E6c. 137.Rees BL. Effect of relaxation with guided
- imagery on anxiety, depression, and self-esteem in primiparas. J Holist Nurs. 1995;13(3):255-67. PMID: 7650352. KQ1E4, KQ2E4.
- 138.Ride J, Rowe H, Wynter K, et al. Protocol for economic evaluation alongside a clusterrandomised controlled trial of a psychoeducational intervention for the primary prevention of postnatal mental health problems in first-time mothers. BMJ Open. 2014;4(10):e006226. PMID: 25280810. http://dx.doi.org/10.1136/bmjopen-2014-006226 KQ1E5, KQ2E5.
- 139. Robledo-Colonia AF, Sandoval-Restrepo N, Mosquera-Valderrama YF, et al. Aerobic exercise training during pregnancy reduces depressive symptoms in nulliparous women: a randomised trial. J Physiother. 2012;58(1):9-15. PMID: 22341377. http://dx.doi.org/10.1016/S1836-9553(12)70067-X KQ1E2a, KQ2E2a.
- 140. Rowe H, Wynter K, Lorgelly P, et al. A cluster randomised controlled trial of a brief couplefocused psychoeducational intervention to prevent common postnatal mental disorders among women: study protocol. BMJ Open. 2014;4(9):e006436. PMID: 25248497. http://dx.doi.org/10.1136/bmjopen-2014-006436 KO1E5, KO2E5.
- 141.Ryding EL, Wiren E, Johansson G, et al. Group counseling for mothers after emergency cesarean section: a randomized controlled trial of intervention. Birth. 2004;31(4):247-53. PMID: 15566336. 10.1111/j.0730-7659.2004.00316.x KQ1E6c, KQ2E6c.
- 142. Saias T, Greacen T, Tubach F, et al. Supporting families in challenging contexts: the CAPEDP project. Glob Health Promot. 2013;20(2 Suppl):66-70. PMID: 23678498. http://dx.doi.org/10.1177/1757975913483335 **KQ1E5, KQ2E5.**
- 143. Saisto T, Salmela-Aro K, Nurmi JE, et al. A randomized controlled trial of intervention in fear of childbirth. Obstet Gynecol. 2001;98(5 Pt 1):820-6. KQ1E6c, KQ2E6c.
- 144. Sanaati F, Mohammad-Alizadeh Charandabi S, Farrokh Eslamlo H, et al. The effect of lifestylebased education to women and their husbands on

- the anxiety and depression during pregnancy: a randomized controlled trial. J Matern Fetal Neonatal Med. 2016:1-7. PMID: 27186630. 10.1080/14767058.2016.1190821 **KQ1E2a**, **KO2E2a**.
- 145. Satyapriya M, Nagarathna R, Padmalatha V, et al. Effect of integrated yoga on anxiety, depression & well being in normal pregnancy. Complement Ther Clin Pract. 2013;19(4):230-6. PMID: 24199979. http://dx.doi.org/10.1016/j.ctcp.2013.06.003 KQ1E2a, KQ2E2a.
- 146.Sen D. A randomized controlled trial of midwife-led twin antenatal program [thesis]. Newcastle-upon-Tyne: University of Newcastle; 2006. **KQ1E11, KQ2E11.**
- 147.Serwint JR, Wilson MH, Duggan AK, et al. Do postpartum nursery visits by the primary care provider make a difference? Pediatrics. 1991;88(3):444-9. **KQ1E7a, KQ2E7a.**
- 148.Shaw RJ, St John N, Lilo EA, et al. Prevention of traumatic stress in mothers with preterm infants: a randomized controlled trial. Pediatrics. 2013;132(4):e886-94. PMID: 23999956. http://dx.doi.org/10.1542/peds.2013-1331 KQ1E6c, KQ2E6c.
- 149. Shelton SL. Postpartum depressive symptoms: A study of influencing factors and an intervention for improvement. Dissertation Abstracts International: Section B: The Sciences and Engineering. 2016;76(9-B(E)):No Pagination Specified. **KQ1E9b, KQ2E9.**
- 150.Shields N, Reid M. Impact of midwife-managed care in the postnatal period: an exploration of psychosocial outcomes J Reprod Infant Psychol. 1997;15:91-109. **KQ1E7c**, **KQ2E7c**.
- 151.Shorey S, Chan SW, Chong YS, et al. A randomized controlled trial of the effectiveness of a postnatal psychoeducation programme on self-efficacy, social support and postnatal depression among primiparas. J Adv Nurs. 2015;71(6):1260-73. PMID: 25496615. http://dx.doi.org/10.1111/jan.12590 KQ1E9, KQ2E9.
- 152.Shorey S, Chan WC, Chong YS, et al. A randomized controlled trial of the effectiveness of a postnatal psychoeducation programme on outcomes of primiparas: study protocol. J Adv Nurs. 2015;71(1):193-203. PMID: 24909836. http://dx.doi.org/10.1111/jan.12461 KQ1E5, KQ2E5.
- 153. Shorey S, Lau Y, Dennis CL, et al. A randomized-controlled trial to examine the effectiveness of the 'Home-but not Alone' mobile-health application educational programme on parental outcomes. J Adv Nurs.

- 2017;73(9):2103-17. PMID: 28276086. https://dx.doi.org/10.1111/jan.13293 **KQ1E4, KO2E4.**
- 154.Shorey S, Ng YP, Danbjorg DB, et al.
 Effectiveness of the 'Home-but not Alone'
 mobile health application educational
 programme on parental outcomes: a randomized
 controlled trial, study protocol. J Adv Nurs.
 2016;21:21. PMID: 27650320.
 http://dx.doi.org/10.1111/jan.13151 KQ1E4,
 KO2E4.
- 155.Sikorski J, Wilson J, Clement S, et al. A randomised controlled trial comparing two schedules of antenatal visits: the antenatal care project. BMJ. 1996;312(7030):546-53. **KQ1E1**, **KO2E1**.
- 156.Silverstein M, Feinberg E, Cabral H, et al.
 Problem-solving education to prevent depression
 among low-income mothers of preterm infants: a
 randomized controlled pilot trial. Arch Womens
 Ment Health. 2011;14(4):317-24. PMID:
 21667323. KQ1E6c, KQ2E6c.
- 157.Simavli S, Kaygusuz I, Gumus I, et al. Effect of music therapy during vaginal delivery on postpartum pain relief and mental health. Journal of affective disorders. 2014;156:194-9. PMID: 24411681.
 - http://dx.doi.org/10.1016/j.jad.2013.12.027 **KQ1E4, KQ2E4.**
- 158.Slykerman RF, Hood F, Wickens K, et al. Effect of Lactobacillus rhamnosus HN001 in Pregnancy on Postpartum Symptoms of Depression and Anxiety: A Randomised Double-blind Placebocontrolled Trial. EBioMedicine. 2017;24:159-65. PMID: 28943228. https://dx.doi.org/10.1016/j.ebiom.2017.09.013 KO1E1, KO2E1.
- 159.Small R, Lumley J, Toomey L. Midwife-led debriefing after operative birth: four to six year follow-up of a randomised trial [ISRCTN24648614]. BMC Med. 2006;4:3. **KO1E6c, KO2E6c.**
- 160.Small R, Watson L, Gunn J, et al. Improving population-level maternal health: a hard nut to crack? Long term findings and reflections on a 16-community randomised trial in Australia to improve maternal emotional and physical health after birth [ISRCTN03464021]. PLoS ONE. 2014;9(2):e88457. PMID: 24586327. http://dx.doi.org/10.1371/journal.pone.0088457 KQ1E7c, KQ2E7c.
- 161. Snaith VJ, Hewison J, Steen IN, et al. Antenatal telephone support intervention with and without uterine artery Doppler screening for low risk nulliparous women: a randomised controlled trial. BMC Pregnancy Childbirth. 2014;14:121.

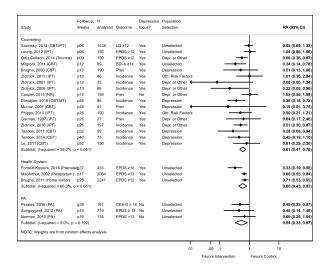
- PMID: 24685072. http://dx.doi.org/10.1186/1471-2393-14-121 **KO1E1, KO2E1.**
- 162. Steiner M, Fairman M, Jansen E. Can postpartum depression be prevented. Arch Womens Ment Health. 2003;6(Suppl 2):106. PMID: None. **KQ1E1, KQ2E1.**
- 163. Sujan AC, Rickert ME, Öberg A, et al. Associations of maternal antidepressant use during the first trimester of pregnancy with preterm birth, small for gestational age, autism spectrum disorder, and attention-deficit/hyperactivity disorder in offspring. JAMA. 2017;317(15):1553-62. PMID: 28418479. 10.1001/jama.2017.3413 KQ1E8, KO2E7d.
- 164. Surkan PJ, Gottlieb BR, McCormick MC, et al. Impact of a health promotion intervention on maternal depressive symptoms at 15 months postpartum. Maternal & Child Health Journal. 2012;16(1):139-48. PMID: 21153759. http://dx.doi.org/10.1007/s10995-010-0729-x KO1E7d, KO2E7d.
- 165. Tahmasian M, Khazaie H, Ghadami M, et al. Insomnia treatment in the third trimester of pregnancy prevents postpartum depression: A randomized clinical trial. Sleep medicine. 2013;14:e39. 10.1016/j.sleep.2013.11.056 KQ1E2a, KQ2E2a.
- 166. Takehara K, Okamura M, Sugiura N, et al. Study protocol for a randomised controlled trial to test the effectiveness of providing information on childbirth and postnatal period to partners of pregnant women. BMJ Open. 2016;6(7):e011919. PMID: 27466241. http://dx.doi.org/10.1136/bmjopen-2016-011919 KQ1E5, KQ2E5.
- 167. Tam W, Lee D, Chiu H, et al. A randomised controlled trial of educational counselling on the management of women who have suffered suboptimal outcomes in pregnancy. BJOG. 2003;110(9):853-9. PMID: 14511969. **KQ1E6c, KQ2E6c.**
- 168. Tandon S, Leis J, Mendelson T, et al., editors. Preventing perinatal depression among lowincome women enrolled in home visitation. Marce International Society International Biennial General Scientific Meeting "Acting Together Around Childbirth" 2012; 2013 Oct 3-5; Paris, France. KO1E12, KO2E12.
- 169. Taniguchi C, Sato C. Home-based walking during pregnancy affects mood and birth outcomes among sedentary women: A randomized controlled trial. Int J Nurs Pract. 2016;22(5):420-6. PMID: 27272937.

- http://dx.doi.org/10.1111/ijn.12453 **KQ1E7d, KO2E7d.**
- 170.Toohill J, Fenwick J, Gamble J, et al. A randomized controlled trial of a psychoeducation intervention by midwives in reducing childbirth fear in pregnant women. Birth. 2014;41(4):384-94. PMID: 25303111. http://dx.doi.org/10.1111/birt.12136 KQ1E1, KQ2E1.
- 171. Vaz JDS, Farias DR, Adegboye ARA, et al. Omega-3 supplementation from pregnancy to postpartum to prevent depressive symptoms: a randomized placebo-controlled trial. BMC Pregnancy Childbirth. 2017;17(1):180. PMID: 28599630. https://dx.doi.org/10.1186/s12884-017-1365-x KQ1E2a, KQ2E2a.
- 172. Waldenstrom U, Brown S, McLachlan H, et al. Does team midwife care increase satisfaction with antenatal, intrapartum, and postpartum care? A randomized controlled trial. Birth. 2000;27(3):156-67. PMID: 11251496. **KQ1E1**, **KO2E1**.
- 173. Walkup JT, Barlow A, Mullany BC, et al. Randomized controlled trial of a paraprofessional-delivered in-home intervention for young reservation-based American Indian mothers. J Am Acad Child Adolesc Psychiatry. 2009;48(6):591-601. PMID: 19454915. 10.1097/CHI.0b013e3181a0ab86 KQ1E9, KO2E9.
- 174. Webster J, Linnane J, Roberts J, et al. Identify, Educate and Alert (IDEA) trial: an intervention to reduce postnatal depression. BJOG. 2003;110(9):842-6. PMID: 14511967. **KQ1E9**, **KQ2E9**.
- 175. Weidner K, Bittner A, Junge-Hoffmeister J, et al. A psychosomatic intervention in pregnant inpatient women with prenatal somatic risks. J Psychosom Obstet Gynaecol. 2010;31(3):188-98. PMID: 20586556.
 10.3109/0167482X.2010.497233 KQ1E2, KO2E2.
- 176. Wheatley S, Brugha T. 'Just because I like it doesn't mean it has to work': personal experiences of an antenatal psychosocial intervention designed to prevent postnatal depression. Int J Ment Health Promot. 1999:1:26-31. **KO1E8. KO2E8.**
- 177. Wisner KL, Peindl KS, Perala ML. Sertraline prevents postpartum depression. Arch Womens Ment Health. 2003;6(Suppl 2):100. **KQ1E12**, **KQ2E12**.
- 178. Wolman WL, Chalmers B, Hofmeyr GJ, et al. Postpartum depression and companionship in the clinical birth environment: a randomized, controlled study. Am J Obstet Gynecol.

- 1993;168(5):1388-93. PMID: 8498417. **KQ1E2, KO2E2.**
- 179. Young S, Gryder L, Cross C, et al., editors.
 Placentophagy's effects on postpartum maternal
 affect, health, and recovery. 86th annual meeting
 of the American Association of Physical
 Anthropologists; 2017; United States. American
 journal of physical anthropology. **KQ1E12**, **KQ2E12**.
- 180. Young SM, Gryder LK, Cross C, et al. Placentophagy's effects on mood, bonding, and fatigue: A pilot trial, part 2. Women Birth. 2017. PMID: 29174273. https://doi.org/10.1016/j.wombi.2017.11.004 KO1E4, KO2E4.
- 181.Zayas LH, McKee MD, Jankowski KR.
 Adapting psychosocial intervention research to urban primary care environments: a case example. Ann Fam Med. 2004;2(5):504-8.
 PMID: 15506589. KQ1E6a, KQ2E6a.

- 182.Zhang H. A mindfulness-based intervention for urban, low-income, pregnant African American women. Dissertation Abstracts International: Section B: The Sciences and Engineering. 2014;75(6-B(E)):No Pagination Specified. **KQ1E9, KQ2E9.**
- 183.Zhang H, Emory EK. A mindfulness-based intervention for pregnant African-American women. Mindfulness. 2015;6(3):663-74. http://dx.doi.org/10.1007/s12671-014-0304-4 KQ1E9, KQ2E9.

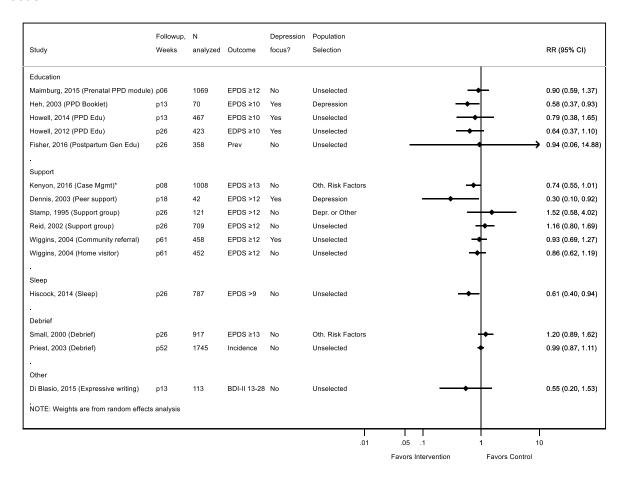
Appendix E Figure 1. Forest Plot of Depression Incidence, Prevalence, or Exceeding a Symptom Cut-Off for Counseling, Health System, and Physical Activity Interventions, Showing Population Selection and Intervention Focus



Note: For followup time, "g" indicates during gestation and "p" indicates postpartum; thus, for example, g37=37 weeks' gestation and p12=12 weeks postpartum

Abbreviations: BDI = Beck Depression Inventory; CBT = cognitive behavioral therapy; CES-D = Center for Epidemiologic Studies Depression Scale; CI = confidence interval; Depr = depression; EPDS = Edinburgh Postnatal Depression Scale; g = weeks' gestation; IPT = interpersonal therapy; LQ = Leverton Questionnaire; MT = mindfulness therapy; Oth = other; p = weeks postpartum; PA = physical activity; Prev = prevalence; RR = relative risk

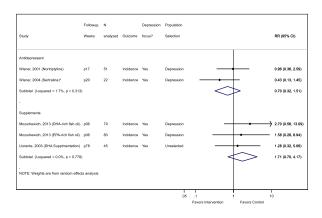
Appendix E Figure 2. Forest Plot of Depression Incidence, Prevalence, or Exceeding a Symptom Cut-Off for Other Behavior-Based Interventions, Showing Population Selection and Intervention Focus



Note: For followup time, "g" indicates during gestation and "p" indicates postpartum; thus, for example, g37=37 weeks' gestation and p12=12 weeks postpartum

Abbreviations: BDI = Beck Depression Inventory; CBT = cognitive behavioral therapy; CES-D = Center for Epidemiologic Studies Depression Scale; CI = confidence interval; Depr = depression; EPDS = Edinburgh Postnatal Depression Scale; g = weeks' gestation; IPT = interpersonal therapy; LQ = Leverton Questionnaire; MT = mindfulness therapy; Oth = other; p = weeks postpartum; PA = physical activity; PPD = postpartum depression; Prev = prevalence; RR = relative risk

Appendix E Figure 3. Forest Plot of Depression Incidence, Prevalence, or Exceeding a Symptom Cut-Off for Antidepressants and Supplements, Showing Population Selection and Intervention Focus



Note: For followup time, "g" indicates during gestation and "p" indicates postpartum; thus, for example, g37=37 weeks' gestation and p12=12 weeks postpartum

Abbreviations: CI = confidence interval; DHA = Docosahexaenoic acid; EPA = Eicosapentaenoic Acid; g = weeks' gestation; p = weeks postpartum; RR = relative risk

Author, Year Quality	N Rand (% FU)*	Country	Population	Population Selection (Excluded current depression)	Age group	Intervention Type (Approach); Depression- focused	No. Sessions (Hrs)	Intervention Initiated† (Perinatal phase spanned by intervention)	Intervention
Brugha, 2000 ⁵³ Fair	209 (90.9)	UK	Primiparous, 12-20 weeks' gestation, at increased risk of PPD	Depression (No)	Both	Counseling (CBT); Yes	8 (14)	g16 (Pregnant)	Eight 2-hour weekly CBT antenatal group classes
Brugha, 2011 ⁶⁶ Fair	2824 (79.4)	UK	6 weeks' postpartum, <12 on EPDS	None (Yes)	Adults	Health System (Home visitor); Yes	NR (NR)	p6 (Postpartum)	Health Visitor trained in systematic assessment of depressive symptoms
Cooper, 2015 ⁹⁵ Fair	301 (88.3)	GBR	Primiparous women scoring at risk of developing PPD	Both (No)	Adults	Counseling (NR); No	11 (NR)	p30 (Postpartum)	11 home visits providing supportive counseling, parenting skills, education about infant development and behavior
Davis, 2015 ¹¹⁰ Fair	46 (87.0)	US	Women with elevated anxiety symptoms, up to 28 weeks' gestation; EPDS ≥ 9	Both (No)	Adults	Yoga (Yoga); No	8 (10)	g20.8 (Pregnant)	Eight 75-minute yoga sessions
Dennis, 2003 ¹⁰⁵ Fair	42 (97.6)	CAN	8-12 weeks postpartum, at high-risk for postpartum depression (EPDS >9)	Depression (No)	Adults	Support (Peer support); Yes	5 (3)	p10 (Postpartum)	Telephone-based peer support, length or number of sessions at discretion of peer volunteers.
Dennis, 2009 ⁷⁷ Fair	701 (85.6)	CAN	New mothers, 2 weeks postpartum, high risk of PPD (EPDS >9)	Depression (No)	Adults	Support (Peer support); Yes	9 (2)	p2 (Postpartum)	Minimum of 4 peer phone support contacts

Author, Year Quality	N Rand (% FU)*	Country	Population	Population Selection (Excluded current depression)	Age group	Intervention Type (Approach); Depression- focused	No. Sessions (Hrs)	Intervention Initiated† (Perinatal phase spanned by intervention)	Intervention
Di Blasio, 2015 ¹¹² Fair	120 (94.2)	ITA	Women who had given birth in past few days	None (No)	Adults	Other (Expressive writing); No	2 (1)	p0 (Postpartum)	Two, 15-20 minute expressive writing sessions in 1 day.
Dimidjian, 2016 ⁹⁰ Fair	86 (80.2)	US	Pregnant adult women, up to 32 weeks' gestation, history of depression	Depression (No)	Adults	Counseling (CBT, MT); Yes	8 (16)	g16 (Pregnant)	Eight weekly, 2- hour sessions of mindfulness-based cognitive therapy for perinatal depression
Dugravier, 2013 ⁷² Fair	367 (75.7)	FRA	First-time mothers age <26 and high- risk based on SES, 12-27 weeks gestation	Other (No)	Adults	Counseling (NR); Yes	14 (NR)	g19.5 (Both)	14 home visits to support effective parenting skills and use of health, community, and social support systems
Feinberg, 2008 ⁹¹ Fair	169 (89.9)	US	Heterosexual couples living together expecting first child	None (No)	Adults	Counseling (Couples); No	8 (NR)	g22.9 (Both)	Four prenatal psychoeducational group sessions, followed by 4 postnatal group sessions promoting positive joint parenting
Fisher, 2016 ⁸⁰ Good	400 (91)	AUS	Primiparous women, <6 weeks postpartum	None (No)	Both	Education (Prenatal Gen Edu); No	1 (6)	p6 (Postpartum)	Single 6 hour psychoeducational group session for couples that are first-time parents
Fontein- Kuipers, 2016 ⁷⁴ Fair	433 (79.2)	NLD	4-14 weeks' gestation	None (No)	Adults	Health System (Prenatal care); Yes	1 (NR)	g7 (Pregnant)	Midwives specially trained in prenatal care plus one computer-based assessment session with personalized feedback for pregnant women

Author, Year Quality	N Rand (% FU)*	Country	Population	Population Selection (Excluded current depression)	Age group	Intervention Type (Approach); Depression- focused	No. Sessions (Hrs)	Intervention Initiated† (Perinatal phase spanned by intervention)	Intervention
Gorman, 1997 ⁸¹ Fair	45 (86.6)	US	Pregnant women in third trimester, high risk based on personal or family history of depression, low support, or life events	Both (No)	Both	Counseling (IPT); Yes	5 (NR)	g32 (Pregnant)	Five psychoeducation & IPT sessions during late pregnancy and first four weeks postpartum.
Hayes, 2001 ¹⁰³ Fair	206 (91.2)	AUS	First-time mothers, 12-28 weeks' gestation	None (No)	Adults	Education (PPD Edu); Yes	1 (NR)	g20 (Pregnant)	One PPD informational session reviewing an educational package with an experienced midwife
Heh, 2003 ¹⁰² Fair	70 (100)	TW	First-time mothers, 4-6 weeks postpartum, EDPS ≥10	Depression (No)	Adults	Education (PPD Booklet); Yes	1 (NR)	p5 (Postpartum)	One educational booklet on PPD received 6 weeks postpartum
Hiscock, 2002 ¹⁰⁹ Fair	156 (98.7)	AUS	Women with infants 6-12 months of age reporting infant sleep problems, not receiving treatment for postnatal depression	Both (No)	Adults	Sleep (Sleep); No	3 (NR)	p37 (Postpartum)	3 private consultation sessions to promote infant sleep

Author, Year Quality	N Rand (% FU)*	Country	Population	Population Selection (Excluded current depression)	Age group	Intervention Type (Approach); Depression- focused	No. Sessions (Hrs)	Intervention Initiated† (Perinatal phase spanned by intervention)	Intervention
Hiscock, 2014 ⁷⁸ Fair	770 (71)	AUS	Primary caregiver of newborn infants 7-10 days postpartum	None (No)	Adults	Sleep (Sleep); No	2 (NR)	p4 (Postpartum)	One mailed information packet focused on infant crying and sleeping, and parent self-care; One telephone call (minutes NR); One 1.5 hour group session
Howell, 2012 ⁷⁵ Fair	540 (78)	US	Black/African American or Hispanic/Latino postpartum women, 0-3 days postpartum	None (No)	Adults	Education (PPD Edu); Yes	2 (0)	p0 (Postpartum)	15 minute in-person PPD educational session in the hospital post- delivery and follow- up phone call
Howell, 2014 ⁷⁶ Fair	540 (86)	US	White or Asian women, 0-2 days postpartum	None (No)	Adults	Education (PPD Edu); Yes	2 (0)	p0 (Postpartum)	15 minute in-person PPD educational session in the hospital post- delivery and follow- up phone call
Kenyon, 2016 ⁶⁸ Good	1324 (92)	UK	Nulliparous women, <28 weeks' gestation, with social risk factors	Other (No)	Both	Support (Case Mgmt); No	NR (NR)	g13 (Both)	Case management by lay pregnancy outreach worker, including support and advice (sessions NR)
Kozinsky, 2012 ⁹³ Fair	1438 (97.6)	HU	Hungarian women, 25 weeks' gestation, only abstracted non-depressed subgroup, LQ<=11	None (No)	Adults	Counseling (CBT,IPT); Yes	4 (12)	g25 (Pregnant)	Four 3-hour group IPT/CBT sessions

Author, Year Quality	N Rand (% FU)*	Country	Population	Population Selection (Excluded current depression)	Age group	Intervention Type (Approach); Depression- focused	No. Sessions (Hrs)	Intervention Initiated† (Perinatal phase spanned by intervention)	Intervention
Le, 2011 ⁸⁴ Fair	217 (80.2)	US	Latinas, ≤24 weeks gestation, at high risk for depression (CESD ≥16 or personal or family history of depression)	Depression (No)	Adults	Counseling (CBT); Yes	11 (16)	g14 (Both)	Eight 120-minute weekly group CBT Mothers and Babies Course prenatal sessions and three individual postpartum booster sessions
Leung, 2012 ⁹⁴ \ Fair	156 (93)	HKG	14-32 weeks' gestation	None (No)	Adults	Counseling (IPT); Yes	4 (6)	g20.2 (Pregnant)	Four 90-minute group sessions targeting interpersonal issues and intergenerational conflict
Llorente, 2003 ⁵¹ Fair	101 (64.8)	US	Women planning on breastfeeding their infants exclusively for at least 4 months within 1 week postpartum	None (No)	Adults	Supplements (DHA Supplmentation); Yes	NA (NR)	p1 (Postpartum)	DHA Supplementation
MacArthur, 2002 ⁷³ Fair	2064 (73)	UK	Postpartum	None (No)	Both	Health System (Postpartum care); Yes	NR (3)	p0 (Postpartum)	Postpartum care delivered by midwives with additional training in depression screening and management
Maimburg, 2015 ¹⁰⁴ Good	1193 (90)	DNK	Nulliparous women, 10-22 weeks' gestation	None (No)	Adults	Education (Prenatal PPD module; No	3 (9)	g24 (Pregnant)	Three 3-hour prenatal group education sessions, including a didactic session on PPD

Author, Year Quality	N Rand (% FU)*	Country	Population	Population Selection (Excluded current depression)	Age group	Intervention Type (Approach); Depression- focused	No. Sessions (Hrs)	Intervention Initiated† (Perinatal phase spanned by intervention)	Intervention
Milgrom, 2011 ⁹⁷ Fair	143 (62.2)	AUS	20-32 weeks' gestation	None (No)	Adults	Counseling (CBT); Yes	8 (4)	g25 (Both)	Eight 30-minute phone counseling sessions with self- guided CBT workbook
Morrell, 2000 ⁸² Fair	623 (79.1)	GBR	At delivery	None (No)	Both	Support (Home visitor); No	10 (30)	p0 (Postpartum)	Ten 3-hour support worker visits per day over the first 28 days postpartum, providing practical and emotional support
Mozurkewich, 2013 ⁵⁰	126 (93.4)	US	12-20 weeks' gestation, EPDS 9-19 or history of depression	Depression (Yes)	Adults	Supplements (EPA-rich fish oil); Yes	4 (NR)	g16 (Both)	IG1: EPA-rich fish oil supplementation
Good	126 (93.4)	US	12-20 weeks' gestation, EPDS 9-19 or history of depression	Depression (Yes)	Adults	Supplements (DHA-rich fish oil); Yes	4 (NR)	g16 (Both)	IG2: DHA-rich fish oil supplementation
Munoz, 2007 ⁸³ Fair	41 (NR)	US	Low-income women, primarily immigrant Latina, 12-32 weeks' gestation, meeting high- risk criteria for MDE	Depression (Yes)	Adults	Counseling (CBT); Yes	16 (NR)	g16 (Both)	12 weekly CBT prenatal mood management sessions and 4 postpartum booster sessions
Norman, 2010 ¹⁰¹ Fair	161 (80.7)	AUS	6-10 weeks postpartum, ready for discharge from the postnatal ward	None (No)	Adults	PA (PA); No	8 (12)	p8 (Postpartum)	Eight 60-minute group exercise sessions followed by 30-minute education sessions

Author, Year Quality	N Rand (% FU)*	Country	Population	Population Selection (Excluded current depression)	Age group	Intervention Type (Approach); Depression- focused	No. Sessions (Hrs)	Intervention Initiated† (Perinatal phase spanned by intervention)	Intervention
Ortiz Collado, 2014 ⁸⁹ Fair	184 (69)	FRA, ESP	Low SES women, ≤20 weeks' gestation, at moderate to high risk of PPD (≥3 on risk rating scale)	Both (Yes)	Adults	Counseling (Tourme); Yes	20 (23)	g12 (Pregnant)	Ten 135-min couples' psychosomatic humanist group sessions, ten follow-up phone calls
Perales, 2015 ¹⁰⁰ Good	184 (90.7)	ESP	9-12 weeks' gestation	None (No)	Adults	PA (PA); No	90 (90)	g10.5 (Both)	Ninety 60 minute group exercise sessions (three times per week for 30 weeks)
Phipps, 2013 ⁴¹ Good	106 (94)	US	Adolescents (age ≤17 years at conception), <25 weeks' gestation, no current affective disorder.	None (No)	Adolescents	Counseling (IPT); Yes	6 (6)	g20.5 (Both)	Five 60-minute prenatal IPT sessions (delivered in group and individual format), one postpartum session delivered in hospital after delivery
Priest, 2003 ¹¹¹ Fair	1745 (80.3)	AUS	1 to 3 days post-delivery	None (No)	Adults	Debrief (Debrief); No	1 (1)	p0 (Postpartum)	One 15 to 60-min standardized debriefing session in hospital
Reid, 2002 ¹⁰⁶ Fair	1004 (73)	GBR	Primiparous women, 34-37 weeks' gestation	None (No)	Adults	Support (Support group); No	(NR)	p35.5 (Postpartum)	Weekly 2-hour support non- directive group sessions (only 18% attended any meetings)
Small, 2000 ⁴⁴ Fair	1041 (88)	AUS	Operative delivery, at least 1 day postpartum	Other (No)	Both	Debrief (Debrief); No	1 (1)	p0 (Postpartum)	One debriefing session, up to 60 min, with midwife

Author, Year Quality	N Rand (% FU)*	Country	Population	Population Selection (Excluded current depression)	Age group	Intervention Type (Approach); Depression- focused	No. Sessions (Hrs)	Intervention Initiated† (Perinatal phase spanned by intervention)	Intervention
Songoygard, 2012 ⁹⁹ Fair	855 (84.1)	NOR	18 weeks' gestation	None (No)	Adults	PA (PA); No	12 (12)	g18 (Pregnant)	Twelve 60-minute group exercise sessions with instructions for home exercise and dietary advice
Stamp, 1995 ¹⁰⁷ Fair	144 (87)	AUS	<24 weeks' gestation, risk of postnatal depression	Both (No)	Adults	Support (Support group); No	3 (NR)	g14 (Pregnant)	Two antenatal non- directive, practical, and supportive group sessions held at 32- and 36- weeks' gestation and at 6-weeks postpartum
Tandon, 2011 ⁷⁹ Fair	98 (60.2)	US	Low income, pregnant and up to 26-weeks postpartum, elevated depressive symptoms (CES-D ≥16) and/or lifetime depressive episode (but were not currently exhibiting a depressive episode)	Depression (Yes)	Adults	Counseling (CBT); Yes	11 (12)	p13 (Unclear/variable)	Six 120-minute CBT group sessions and five 5-10 minute during one-on-one home visits

Author, Year Quality	N Rand (% FU)*	Country	Population	Population Selection (Excluded current depression)	Age group	Intervention Type (Approach); Depression- focused	No. Sessions (Hrs)	Intervention Initiated† (Perinatal phase spanned by intervention)	Intervention
Tandon, 2014 ³⁸ Fair	120 (97.4)	US	Low income, pregnant and up to 26 weeks postpartum, elevated depressive symptoms (CES-D ≥ 16) and/or lifetime depressive episode (but not currently exhibiting a depressive episode)	Depression (Yes)	Adults	Counseling (CBT); Yes	13 (16)	p13 (Unclear/variable)	Six 120-minute group CBT Mothers and Babies Course sessions, five 5-10 minute home visit reinforcements, two booster sessions
Werner, 2016 ⁸⁵ Fair	54 (64.8)	US	28-38 weeks' gestation	Both (No)	Adults	Sleep (Sleep); No	4 (NR)	p36 (Both)	Three in-person sessions plus 1 phone session teaching skills to manage infant crying and promote sleep, plus psychological support
Wiggins,	731 (90)	GBR	Living in economically deprived districts, ≤10 weeks postpartum	None (No)	Adults	Support (Home visitor); No	7 (10)	p9 (Postpartum)	IG1: Up to 22 in- person supportive listening home visits
2004 ⁶⁷ Good	731 (90)	GBR	Living in economically deprived districts, ≤0 weeks postpartum	None (No)	Adults	Support (Community referral); Yes	(2)	p9 (Postpartum)	IG2: Referral to community support organizations for their standard service; services varied by community organization.

Author, Year Quality	N Rand (% FU)*	Country	Population	Population Selection (Excluded current depression)	Age group	Intervention Type (Approach); Depression- focused	No. Sessions (Hrs)	Intervention Initiated† (Perinatal phase spanned by intervention)	Intervention
Wisner, 2001 ⁴⁶ Fair	58 (92.2)	US	35 weeks' gestation or less; history of postpartum- onset MDD in the previous 5 years but no current treatment for depression	Depression (No)	Adults	Antidepressant (Nortriptyline); Yes	0 (0)	p0 (Postpartum)	Nortriptyline
Wisner, 2004 ⁴⁵ Fair	22 (88.0)	US	35 weeks' gestation or less; history of postpartum- onset MDD in the previous 5 years but no current treatment for depression	Depression (No)	Adults	Antidepressant (Sertraline); Yes	0 (0)	p0 (Postpartum)	Sertraline
Woolhouse, 2014 ⁹² Fair	32 (71.8)	AUS	11-33 weeks' gestation	None (No)	Adults	Counseling (MT); No	6 (12)	g19 (Pregnant)	Six 120-minute weekly mindfulness-based group therapy sessions
Zlotnick, 2001 ⁸⁶ Fair	37 (94.6)	US	Women receiving public assistance, 20-32 weeks' gestation with at least one predictor of postpartum depression	Both (Yes)	Adults	Counseling (IPT); Yes	4 (4)	g26 (Pregnant)	Four 60-minute interpersonal therapy-oriented weekly group sessions

Author, Year Quality	N Rand (% FU)*	Country	Population	Population Selection (Excluded current depression)	Age group	Intervention Type (Approach); Depression- focused	No. Sessions (Hrs)	Intervention Initiated† (Perinatal phase spanned by intervention)	Intervention
Zlotnick, 2006 ⁸⁷ Fair	99 (86.9)	US	Women on public assistance, 23-32 weeks' gestation and at risk for postpartum depression but not currently depressed	Both (Yes)	Adults	Counseling (IPT); Yes	5 (5)	g27.5 (Both)	Four 6-minute prenatal group IPT sessions and one 50-minute postpartum individual booster session.
Zlotnick, 2011 ⁸⁸ Fair	54 (85.2)	US	18 to 40 years old with past-year intimate partner violence	Other (Yes)	Adults	Counseling (IPT); Yes	5 (5)	g21.3 (Pregnant)	Four weekly 60- minute prenatal individual IPT sessions followed by one 60-minute booster sessions within 2 weeks of delivery
Zlotnick, 2016 ⁴² Good	205 (86.3)	US	Receiving public assistance, 20- 35 weeks' gestation, ≥27 on the CSQ and no current depression	Both (Yes)	Adults	Counseling (IPT); Yes	5 (7)	g27.1 (Both)	Four weekly 90- minute IPT prenatal group sessions and one 50-minute individual postnatal session

^{*} Followup at the assessment closest to 6 months postpartum

Abbreviations: AUS = Australia; CAN = Canada; CBT = cognitive behavioral therapy; CESD = Center for Epidemiologic Studies Depression scale; DHA = Docosahexaenoic acid; DNK = Denmark; EPA = Eicosapentaenoic Acid; EPDS = Edinburgh Postnatal Depression Scale; ESP = Spain; Est = estimated; FRA = France; FU = followup; g = weeks' gestation; GBR = Great Britain; HKG = Hong Kong; hrs = hours) HU = Hungary; IG = intervention group; MDD = major depressive disorder; MDE = major depressive episode; MT = mindfulness therapy; No. = number; NOR = Norway; IPT = interpersonal therapy; NLD = the Netherlands; NR = not reported; p = weeks postpartum; PA = physical activity; PPD = postpartum depression; Rand = randomized; SES = socioeconomic status; TW = Taiwan; UK = United Kingdom, US = United States

[†]Estimated average week that the intervention was initiated; "g" indicates during gestation and "p" indicates postpartum; thus, for example, g37=37 weeks' gestation and p12=12 weeks postpartum

Author, Year Quality	Target Population Included Subpop(s)	Adult, Adolesc- ents, or Both	Depression Criteria	Wks PP/Gest	Avg wks PP/Gest at Baseline	Mean Age (range)	Race/ Ethnicity (%)		Other SES	Depression hx	Other mental health
Brugha, 2000 ⁵³ Fair	Pregnant	Both	Not specified, but appears that all participants had GHQ-D ≥2 or low social support (BL score NR)	12-20 weeks' gestation	16	19 (16- 38)	White: 73 Black: Latina: Asian: AI/AN: Other: 27	<high school grad: High school grad: College grad: Post- Undergrad:</high 	Employed: Single: Other SES: 16.5% high (≥6) social support, 83.5% low (≥5) social support [Social Support measurement NR]	NR	NR
Brugha, 2011 ⁶⁶ Fair	Postpartum	Adults	EPDS <12 (BL score NR)	6 weeks post- partum	6	NR	White: 97 Black: Latina: Asian: AI/AN: Other:	<high school grad: High school grad: College grad: Post- Undergrad:</high 	Employed: Single: 3 Other SES: Married/single extrapolated from "Lives alone with child/ren": No: 97%, Yes: 3% Mean age when first child born: 29 Have no other children: 46.5% Have one other child: 40%; have two other children: 10% English first language: 97% Non-white: 3%	Previous hx of postnatal depression: 7%	NR
Cooper, 2015 ⁹⁵ Fair	Postpartum	Adults	>15 on predictive index (indicating 30% risk of PPD) (BL score NR)	At least 20 weeks gestation	30	28 (15- 39)	White: Black: Latina: Asian: Al/AN: Other:	<high school grad: 33 High school grad: 40 College grad: Post- Undergrad: 27</high 	Employed: 85 Single: 5 Other SES:	Past history of depression resulting in seeking professional help: 52%	Anxiety during pregnancy: 33%

Author, Year Quality	Target Population Included Subpop(s)	Adult, Adolesc- ents, or Both	Depression Criteria	Wks PP/Gest	Avg wks PP/Gest at Baseline	Mean Age (range)	Race/ Ethnicity (%)	Edu	Other SES	Depression hx	Other mental health
Davis, 2015 ¹¹⁰ Fair	Pregnant Women with elevated anxiety symptoms	Adults	EPDS ≥ 9 (EPDS=10.3)	Up to 28 weeks gestation	20.8	30 (18- 45)	White: 78.3 Black: Latina: Asian: Al/AN: Other:	<high school grad: High school grad: College grad: Post- Undergrad: 80.5</high 	Employed: 95.6 Single: Other SES:	lifetime depressive disorder: 45.7%	lifetime anxiety disorder: 30.4%
Dennis, 2003 ¹⁰⁵ Fair	Postpartum	Adults	EPDS >9 (BL score NR)	8-12 weeks post- partum	10	NR (18+)	White: Black: Latina: Asian: Al/AN: Other:	<high school grad: High school grad: 26 College grad: Post- Undergrad: 74</high 	Employed: Single: Other SES: 76.5% of women between 25-34 years of age Annual household income (CAN): 0-\$39,999: 52.5% \$40,000-79,999: 35.5% \$80,000+: 12% 83.5% Born in Canada 16.5% Primiparous	History of postpartum depression: 19%	NR

Author, Year Quality	Target Population Included Subpop(s)	Adult, Adolesc- ents, or Both	Depression Criteria	Wks PP/Gest	Avg wks PP/Gest at Baseline	Mean Age (range)	Race/ Ethnicity (%)	Edu	Other SES	Depression hx	Other mental health
Dennis, 2009 ⁷⁷ Fair	Postpartum	Adults	EPDS >9 (BL score NR)	2 weeks' post- partum	2	NR	White: Black: Latina: Asian: AI/AN: Other:	<high school grad: 3 High school grad: 20 College grad: 15 Post- Undergrad: 38</high 	Employed: Single: Other SES: The majority (78%) of women were 20-34. Married % includes cohabitating. Annual household income (\$C): 0-19 999 = 10% 20 000-39 999= 15.5% 40 000-59 999 = 15.5% 60 000-79 999= 17.5% ≥80 000 = 41.5%	Hx of any depression: 69%Hx of postnatal depression: 8%	NR
Di Blasio, 2015 ¹¹² Fair	Postpartum	Adults	(none) (BDI=7.9)	"first days post- partum"	0	31.3 (19-39)	White: Black: Latina: Asian: AI/AN: Other:	<high school grad: 12 High school grad: 50 College grad: 2 Post- Undergrad: 35</high 	Employed: 80 Single: Other SES: *Married or cohabitating	BL BDI 13- 28, possible mild- moderate depression: 12%	NR
Dimidjian, 2016 ⁹⁰ Fair	Pregnant	Adults	History of major depressive disorder (MDD) (EPDS=5.5)	≤32 weeks' gestatio n	16	NR	White: 71 Black: Latina: Asian: AI/AN: Other:	<high school grad: High school grad: College grad: Post- Undergrad: 77</high 	Employed: Single: Other SES: Married or Cohabitating: 85% Primiparous: 49% Income ≥\$50,000: 50%	Past major depressive episode: 100%	Any current or lifetime anxiety disorder: 43%

Author, Year Quality	Target Population Included Subpop(s)	Adult, Adolesc- ents, or Both	Depression Criteria	Wks PP/Gest	Avg wks PP/Gest at Baseline	Mean Age (range)	Race/ Ethnicity (%)	Edu	Other SES	Depression hx	Other mental health
Dugravier, 2013 ⁷² Fair	Pregnant First-time mothers age <26 and highrisk based on SES	Adults	(none) (EPDS=10.8)	12-27 weeks' gestation	19.5	NR	White: Black: Latina: Asian: Al/AN: Other:	<high school grad: 84 High school grad: College grad: Post- Undergrad:</high 	Employed: Single: 44 Other SES: Low income (CMU/AME), %: 46.8	NR	Tobacco, alcohol, or drug use in pregnancy: 26%
Feinberg, 2008 ⁹¹ Fair	Pregnant	Adults	(none) (BL score NR)	pregnant week NS	22.9	NR	White: 91 Black: Latina: Asian: Al/AN: Other:	<high college="" grad:="" high="" post-undergrad:<="" school="" td=""><td>Employed: Single: Other SES: Mean age of fathers = 29.76 Median annual income = \$65,000 Average educational attainment was 15.06 years for mothers (SD 1.82) and 14.51 years for fathers (SD 2.19).</td><td>NR</td><td>NR</td></high>	Employed: Single: Other SES: Mean age of fathers = 29.76 Median annual income = \$65,000 Average educational attainment was 15.06 years for mothers (SD 1.82) and 14.51 years for fathers (SD 2.19).	NR	NR

Author, Year Quality	Target Population Included Subpop(s)	Adult, Adolesc- ents, or Both	Depression Criteria	Wks PP/Gest	Avg wks PP/Gest at Baseline	Mean Age (range)	Race/ Ethnicity (%)	Edu	Other SES	Depression hx	Other mental health
Fisher, 2016 ⁸⁰ Fair	Postpartum	Both	(none) (BL score NR)	<6 weeks post- partum	6	NR	White: Black: Latina: Asian: AI/AN: Other:	<high school grad: High school grad: College grad: Post- Undergrad:</high 	Employed: Single: Other SES: Highest education level: Up to or complete secondary schooling (<hs "de="" %="" (college="" 18%="" 19%="" 62%="" above="" and="" at="" certificate:="" college):="" degree="" english="" facto"="" grad="" grad):="" home<="" hs="" includes="" married="" only="" or="" post="" post-secondary="" speak="" td="" trade="" training="" university=""><td>Psychiatric history of depression: 17%</td><td>Psychiatric history of PTSD: 3%</td></hs>	Psychiatric history of depression: 17%	Psychiatric history of PTSD: 3%
Fontein- Kuipers, 2016 ⁷⁴ Fair	Pregnant	Adults	(none) (EPDS=4.5)	4-14 weeks' gestation	7	30 (18- 42)	White: Black: Latina: Asian: AI/AN: Other:	<high college="" grad:="" high="" post-undergrad:<="" school="" td=""><td>Employed: 94 Single: Other SES: Partnered: 100% Income below €33,000: 65% Low level of education: 9% Medium level of education: 38% High level of education: 53%</td><td>NR</td><td>Alcohol use during pregnancy: 0%</td></high>	Employed: 94 Single: Other SES: Partnered: 100% Income below €33,000: 65% Low level of education: 9% Medium level of education: 38% High level of education: 53%	NR	Alcohol use during pregnancy: 0%

Author, Year Quality	Target Population Included Subpop(s)	Adult, Adolesc- ents, or Both	Criteria	Wks PP/Gest	Avg wks PP/Gest at Baseline	Mean Age (range)	Race/ Ethnicity (%)	Edu	Other SES	Depression hx	Other mental health
Gorman, 1997 ⁸¹ Fair	Pregnant	Both	High risk for PPD (history of depression, BDI≥12, first degree relative treated for a psychiatric illness, DAS<100, unmarried/ without a partner, or ≥2 significant negative life events). (BDI=12.3)	32 weeks' gestation	32	NR	White: Black: Latina: Asian: Al/AN: Other:	<high school grad: High school grad: College grad: Post- Undergrad:</high 	Employed: 60 Single: Other SES: Education years: 15 Income level <20,000: 33%	Past major depression per SCID: 58%	NR
Hayes, 2001 ¹⁰³ Fair	Pregnant	Adults	(none) (BL score NR)	12-28 weeks' gestation	20	NR	White: 94 Black: Latina: Asian: Al/AN: Other: 6	<high college="" grad:="" high="" post-undergrad:<="" school="" td=""><td>Employed: Single: 18 Other SES: Education up to grade 12: 52% TAFE attempted/ completed: 21% University attempted/ completed: 27% In a couple: 82% Similar rates of social support measured by the Norbeck questionnaire</td><td>NR</td><td>NR</td></high>	Employed: Single: 18 Other SES: Education up to grade 12: 52% TAFE attempted/ completed: 21% University attempted/ completed: 27% In a couple: 82% Similar rates of social support measured by the Norbeck questionnaire	NR	NR

Author, Year Quality	Target Population Included Subpop(s)	Adult, Adolesc- ents, or Both	Depression Criteria	Wks PP/Gest	Avg wks PP/Gest at Baseline	Mean Age (range)	Race/ Ethnicity (%)	Edu	Other SES	Depression hx	Other mental health
Heh, 2003 ¹⁰² Fair	Postpartum First-time mothers	Adults	EDPS ≥10 (EPDS=16.4)	4-6 weeks post- partum	5	27 (20- 35)	White: Black: Latina: Asian: 100 Al/AN: Other:	<high school grad: High school grad: College grad: Post- Undergrad:</high 	Employed: 83 Single: Other SES: Mean education: 9 years Monthly family income: NTD\$ 30000- 60000: 13% NTD\$ 60001- 90000: 71% NTD\$ 90001-: 16% Assume Race/Ethnicity is 100% Asian due to study population and use of Chinese version of study instruments.	NR	NR
Hiscock, 2002 ¹⁰⁹ Fair	Postpartum	Adults	Not receiving treatment for postnatal depression (EPDS=8.9)	6 to 12 months post- partum	37	NR	White: Black: Latina: Asian: AI/AN: Other:	<high school grad: High school grad: College grad: Post- Undergrad: 67</high 	Employed: 30 Single: 1 Other SES:	NR	NR

Author, Year Quality	Target Population Included Subpop(s)	Adult, Adolesc- ents, or Both	Depression Criteria	Wks PP/Gest	Avg wks PP/Gest at Baseline	Mean Age (range)	Race/ Ethnicity (%)	Edu	Other SES	Depression hx	Other mental health
Hiscock, 2014 ⁷⁸ Fair	Postpartum	Adults	(none) (BL score NR)	NR, Average of 4 weeks post- partum	4	NR	White: Black: Latina: Asian: Al/AN: Other:	<high school grad High school grad: College grad: Post- Undergrad:</high 	Employed: Single: Other SES: Tertiary degree or higher: 71% SEIFA of postcode: 1st quintile: 11% 2nd quintile: 10% 3rd quintile: 62% 4th quintile: 6% 5th quintile: 12.1%	NR	NR
Howell, 2012 ⁷⁵ Fair	Postpartum Black/African American, Hispanic/ Latino	Adults	(none) (BL score NR)	At delivery	0	28 (18- 46)	White: 0 Black: 38 Latina: 62 Asian: 0 Al/AN: 0 Other:	<high school grad 22 High school grad: 55 College grad: Post- Undergrad: 23</high 	Employed: Single: 38	Past history of depression: 17% Treatment for depression this pregnancy (may not be limited to antidepress ant tx?): 3%	NR
Howell, 2014 ⁷⁶ Fair	Postpartum White or Asian women	Adults	(none) (BL score NR)	At delivery	0	33 (18- 48)	White: 89 Black: Latina: Asian: 9 Al/AN: Other: 2	<high school grad High school grad: College grad: Post- Undergrad:</high 	Employed: Single: 2 Other SES: Medicaid/Medicaid managed care insurance: 3% Income ≤30,000: 11% High school education or less: 14% Some college or more: 85%	Past history of depression: 22% Treatment for depression this pregnancy (includes medication or therapy/ counseling): 6%	NR

Author, Year Quality	Target Population Included Subpop(s)	Adult, Adolesc- ents, or Both	Depression Criteria	Wks PP/Gest	Avg wks PP/Gest at Baseline	Mean Age (range)	Race/ Ethnicity (%)	Edu	Other SES	Depression hx	Other mental health
Kenyon, 2016 ⁶⁸ Fair	Pregnant Presence of social risk factors (not specified)	Both	(none) (BL score NR)	<28 weeks' gestation	13	22 (≥16)	White: 52 Black: 12 Latina: Asian: 29 Al/AN: Other: 7	<high college="" grad:="" high="" post-="" school="" td="" undergrad:<=""><td>Employed: Single: Other SES: Index of multiple deprivation from postcode at recruitment Quintile 1: 74% Quintile 2: 16% Quintile 3: 8% Quintile 4: 2% Quintile 5: 0.4%</td><td>NR</td><td>Alcohol misuse: 1%</td></high>	Employed: Single: Other SES: Index of multiple deprivation from postcode at recruitment Quintile 1: 74% Quintile 2: 16% Quintile 3: 8% Quintile 4: 2% Quintile 5: 0.4%	NR	Alcohol misuse: 1%
Kozinsky, 2012 ⁹³ Fair	Pregnant	Adults	only abstracted non- depressed subgroup, LQ≤11 (BL score NR)	25 weeks' gestation	25	NR	White: Black: Latina: Asian: Al/AN: Other:	<high school grad: High school grad: College grad: Post- Undergrad:</high 	Employed: Single: Other SES: Education Primary: 13% Secondary: 46% Tertiary; 41%	History of major depression: 8%	NR
Le, 2011 ⁸⁴ Fair	Pregnant Latinas, at risk for depression	Adults	CESD≥16 or a personal or family history of depression (BDI=15.3)	≤24 weeks' gestation	14	NR	White: Black: Latina: 100 Asian: AI/AN: Other:	<high college="" grad:="" high="" post-="" school="" td="" undergrad:<=""><td>Employed: Single: 36 Other SES: Mean years of education: 9 Mean years living in US: 4 Mean age immigrated to US: 22 Employment status husband/partner: 59% employed 90% of households had an annual income under \$30k</td><td>NR</td><td>NR</td></high>	Employed: Single: 36 Other SES: Mean years of education: 9 Mean years living in US: 4 Mean age immigrated to US: 22 Employment status husband/partner: 59% employed 90% of households had an annual income under \$30k	NR	NR

Author, Year Quality	Target Population Included Subpop(s)	Adult, Adolesc- ents, or Both	Depression Criteria	Wks PP/Gest	Avg wks PP/Gest at Baseline	Mean Age (range)	Race/ Ethnicity (%)	Edu	Other SES	Depression hx	Other mental health
Leung, 2012 ⁹⁴ \ Fair	Pregnant	Adults	(none) (EPDS=8)	14-32 weeks' gestation	20.2	NR	White: Black: Latina: Asian: Al/AN: Other:	<high school grad: High school grad: College grad: Post- Undergrad: 52</high 	Employed: 71 Single: 3 Other SES:	EPDS score >12: 35.2%	NR
Llorente, 2003 ⁵¹ Fair	Postpartum	Adults	(none) (BDI=6.8)	1 week post- partum	1	31 (18- 42)	White: 82 Black: 14 Latina: 5 Asian: Al/AN: Other: 1	<pre><high college="" grad:="" high="" post-="" pre="" school="" undergrad:<=""></high></pre>	Employed: Single: Other SES: Education, years: 16.5	NR	NR

133

Author, Year Quality	Target Population Included Subpop(s)	Adult, Adolesc- ents, or Both	Depression Criteria	Wks PP/Gest	Avg wks PP/Gest at Baseline	Mean Age (range)	Race/ Ethnicity (%)	Edu	Other SES	Depression hx	Other mental health
MacArthur, 2002 ⁷³ Fair	Postpartum	Both	(none) (BL score NR)	First week post- partum	0	NR	White: Black: Latina: Asian: AI/AN: Other:	<high school grad: High school grad: College grad: Post- Undergrad:</high 	Employed: Single: Other SES: Townsend quartiles Most affluent: 25% Affluent: 24% Deprived: 24% Most deprived: 24% Missing: 3% Age at completion of full time education: ≤18: 65% ≥19: 24% Missing: 11% Social Support score: ≤12: 32% 13-14: 23% 15: 31% Missing: 14%	NR	NR
Maimburg, 2015 ¹⁰⁴ Good	Pregnant	Adults	(none) (BL score NR)	10-22 weeks' gestation	24	NR	White: Black: Latina: Asian: Al/AN: Other:	<high school grad: High school grad: College grad: Post- Undergrad:</high 	Employed: Single: Other SES: Educational level: 7-10 years: 7% >10 years: 93% In relationship with partner: 99% Living with partner: 0-5 years: 76% >5 years: 24%	NR	NR

Author, Year Quality	Target Population Included Subpop(s)	Adult, Adolesc- ents, or Both	Depression Criteria	Wks PP/Gest	Avg wks PP/Gest at Baseline	Mean Age (range)	Race/ Ethnicity (%)	Edu	Other SES	Depression hx	Other mental health
Milgrom, 2011 ⁹⁷ Fair	Pregnant	Adults	(none) (BDI=11.9)	20-32 weeks' gestation	25	32 (19- 44)	White: Black: Latina: Asian: Al/AN: Other:	<high school grad: 18 High school grad: 36 College grad: Post- Undergrad:</high 	Employed: Single: Other SES: Education, additional qualifications: 46.2% Partnered: 86.0%	NR	NR
Morrell, 2000 ⁸² Fair	Postpartum	Both	(none) (BL score NR)	At delivery	0	NR	White: Black: Latina: Asian: Al/AN: Other:	<high college="" grad:="" high="" post-="" school="" td="" undergrad:<=""><td>Employed: 60.9 Single: Other SES: 29% receiving housing benefit 56% homeowner 34% rented 93% central heating in home 77% car available for use</td><td>NR</td><td>NR</td></high>	Employed: 60.9 Single: Other SES: 29% receiving housing benefit 56% homeowner 34% rented 93% central heating in home 77% car available for use	NR	NR
Mozurke- wich, 2013 ⁵⁰ Good	Pregnant	Adults	EPDS 9-19 or History of depression (BL score NR)	12-20 weeks' gestation	16	NR	White: 81 Black: 9 Latina: 6 Asian: 3 Al/AN: 1 Other:	<high college="" grad:="" high="" post-="" school="" td="" undergrad:<=""><td>Employed: Single: Other SES:</td><td>Past history of depression (self- reported): 80.5%</td><td>NR</td></high>	Employed: Single: Other SES:	Past history of depression (self- reported): 80.5%	NR

Author, Year Quality	Target Population Included Subpop(s)	Adult, Adolesc- ents, or Both	Depression Criteria	Wks PP/Gest	Avg wks PP/Gest at Baseline	Mean Age (range)	Race/ Ethnicity (%)	Edu	Other SES	Depression hx	Other mental health
Munoz, 2007 ⁸³ Fair	Pregnant Low- income women, primarily immigrant Latina	Adults	Did not screen positive for a MDE but did met high-risk criteria for MDE (i.e., a past history of MDE and/or ≥16 on the CES-D) (CES-D=16.4)	12-32 weeks' gestation	16	NR	White: Black: Latina: Asian: AI/AN: Other:	<high school grad: High school grad: College grad: Post- Undergrad:</high 	Employed: 27 Single: 22 Other SES: Mean years education: 10 Mean age immigrated to US: 19 Mean annual household income: \$19,773.19 68% Spanish- speaking Assume population is 100% Latina but not explicitly stated in methods	History of MDE: 54%	NR
Norman, 2010 ¹⁰¹ Fair	Postpartum	Adults	(none) (EPDS=7.4)	6-10 weeks post- partum	8	30 (17- 41)	White: Black: Latina: Asian: AI/AN: Other:	<high college="" grad:="" high="" post-="" school="" td="" undergrad:<=""><td>Employed: 9 Single: Other SES: 40% blue collar, 34% white collar, 24% homemaker, 1% student</td><td>NR</td><td>NR</td></high>	Employed: 9 Single: Other SES: 40% blue collar, 34% white collar, 24% homemaker, 1% student	NR	NR

Author, Year Quality	Target Population Included Subpop(s)	Adult, Adolesc- ents, or Both	Depression Criteria	Wks PP/Gest	Avg wks PP/Gest at Baseline	Mean Age (range)	Race/ Ethnicity (%)	Edu	Other SES	Depression hx	Other mental health
Ortiz Collado, 2014 ⁸⁹ Fair	Pregnant Low SES	Adults	Righetti- Veltema antenatal PPD risk interview score ≥3 (EPDS=10.6)	≤20 weeks' gestation	12	29.3 (18-43)	White: Black: Latina: Asian: Al/AN: Other:	<high school grad: 14 High school grad: 29 College grad: Post- Undergrad: 11.7</high 	Employed: Single: Other SES: Primary education: 14% Secondary education: 29% Completed professional training: 16.4% Middle class (\$24000-27400): 14.13% Low-middle class (\$22000): 24.73% Working class (\$18400-20000): 34.86% Poverty (≤10000): 26.28%	NR	NR
Perales, 2015 ¹⁰⁰ Good	Pregnant	Adults	(none) (CES- D=9.6)	9-12 weeks' gestation	10.5	NR	White: Black: Latina: Asian: AI/AN: Other:	<high school grad: High school grad: College grad: Post- Undergrad:</high 	Employed: Single: Other SES:	NR	NR

Author, Year Quality	Target Population Included Subpop(s)	Adult, Adolesc- ents, or Both	Depression Criteria	Wks PP/Gest	Avg wks PP/Gest at Baseline	Mean Age (range)	Race/ Ethnicity (%)		Other SES	Depression hx	Other mental health
Phipps, 2013 ⁴¹ Good	Pregnant Adolescents (age ≤17 years at conception)	Adolesc ents	No current affective disorder (BL score NR)	<25 weeks gestation	20.5	16 (13- 18)	White: 16 Black: 16.9 Latina: 52.8 Asian: AI/AN: Other: 14.2	<high school grad: High school grad: 4 College grad: Post- Undergrad:</high 	Employed: Single: Other SES: 18.9% had dropped out of school	Previous diagnosis of depression: 10.4%	NR
Priest, 2003 ¹¹¹ Fair	Postpartum	Adults	(none) (BL score NR)	1-3 days post- delivery	0	NR	White: Black: Latina: Asian: AI/AN: Other:	<high school grad: High school grad: College grad: Post- Undergrad:</high 	Employed: Single: Other SES:	NR	NR
Reid, 2002 ¹⁰⁶ Fair	Postpartum	Adults	(none) (BL score NR)	34-37 weeks' gestation	35.5	NR	White: Black: Latina: Asian: AI/AN: Other:	<high school grad: High school grad: College grad: Post- Undergrad:</high 	Employed: Single: Other SES:	NR	NR
Small, 2000 ⁴⁴ Fair	Postpartum	Both	(none) (BL score NR)	1 day postpart um	0	NR	White: Black: Latina: Asian: AI/AN: Other:	<high school grad: 33 High schoo grad: 67 College grad: Post- Undergrad: 51</high 	Employed: Single: 4 Other SES: Family Income (AUS): <=\$20,000: 15% \$20,001-30,000: 15% \$30,001-40,000: 16% >\$40,000: 55%	NR	NR

Author, Year Quality	Target Population Included Subpop(s)	Adult, Adolesc- ents, or Both	Depression Criteria	Wks PP/Gest	Avg wks PP/Gest at Baseline	Mean Age (range)	Race/ Ethnicity (%)	Edu	Other SES	Depression hx	Other mental health
Songoy- gard, 2012 ⁹⁹ Fair	Pregnant	Adults	(none) (BL score NR)	18 weeks' gestation	18	NR	White: Black: Latina: Asian: AI/AN: Other:	<high school grad: High school grad: College grad: Post- Undergrad:</high 	Employed: Single: Other SES: SES class (estimated according to Hollingshead, ref#18): 1 (lowest): 3.4% 2: 4.45% 3: 10.05% 4: 61% 5 (highest): 21.15%	NR	NR
Stamp, 1995 ¹⁰⁷ Fair	Pregnant	Adults	≥2 on antenatal screening questionnaire to predict postpartum depression (BL score NR)	<24 weeks' gestation	14	NR	White: Black: Latina: Asian: AI/AN: Other:	<high school grad: High school grad: College grad: Post- Undergrad:</high 	Employed: Single: 22 Other SES:	NR	NR
Tandon, 2011 ⁷⁹ Fair	Pregnant, Postpartum Low- income	Adults	CES-D ≥16 or a lifetime depressive episode, but not currently meeting criteria for depression (BDI=14.5)	Pregnant and up to 26 weeks post- partum		NR	White: 8 Black: 86 Latina: Asian: AI/AN: Other: 6	<high school grad: High school grad: 54 College grad: Post- Undergrad:</high 	Employed: 24 Single: 82 Other SES:	NR	NR

Author, Year Quality	Target Population Included Subpop(s)	Adult, Adolesc- ents, or Both	Depression Criteria	Wks PP/Gest	Avg wks PP/Gest at Baseline	Mean Age (range)	Race/ Ethnicity (%)		Other SES	Depression hx	Other mental health
Tandon, 2014 ³⁸ Fair	Pregnant, Postpartum	Adults	CES-D ≥16 or a lifetime depressive episode, but not currently meeting criteria for depression (BDI=14.9)	Pregnant and up to 26 weeks post- partum		NR	White: 12 Black: 83 Latina: Asian: Al/AN: Other: 5	<high school grad: 40 High school grad: 30 College grad: Post- Undergrad:</high 	Employed: 28 Single: 80 Other SES: >HS degree/GED: 30%	NR	NR
Werner, 2016 ⁸⁵ Fair	Postpartum	Adults	>24 on the Predictive Index of Postnatal Depression (PHQ-9=7.1)	28-38 weeks' gestation	36	30 (18- 45)	White: 11 Black: 19 Latina: 59 Asian: 8 Al/AN: Other: 60	<high school grad: High school grad: College grad: Post- Undergrad:</high 	Employed: 54 Single: 17 Other SES: Maternal education, mean years: 15 Employed = part time and full time combined Living together, not living together, and divorced not captured in % above Paternal age: 33	NR	NR
Wiggins, 2004 ⁶⁷ Good	Postpartum	Adults	(none) (BL score NR)	≤10 weeks post- partum	9	NR	White: 57.5 Black: Latina: Asian: Al/AN: Other:	<pre><high 9="" college="" grad:="" high="" post-="" pre="" school="" undergrad:<=""></high></pre>	Employed: Single: 26 Other SES: Weekly household income ≤200 (pounds): 48.4%	NR	NR

Author, Year Quality	Target Population Included Subpop(s)	Adult, Adolesc- ents, or Both	Depression Criteria	Wks PP/Gest	Avg wks PP/Gest at Baseline	Mean Age (range)	Race/ Ethnicity (%)		Other SES	Depression hx	Other mental health
Wisner, 2001 ⁴⁶ Fair	Postpartum	Adults	History of postpartum- onset MDD (BL score NR)	35 weeks' gestation or less	0	NR	White: Black: Latina: Asian: AI/AN: Other:	<high school grad: High school grad: College grad: Post- Undergrad:</high 	Employed: Single: Other SES:	Required to have at least 1 episode of PP-onset major depression: 100%	NR
Wisner, 2004 ⁴⁵ Fair	Postpartum	Adults	History of postpartum- onset MDD (BL score NR)	35 weeks' or less	0	32 (25- 37)	White: 100 Black: Latina: Asian: Al/AN: Other:	<high school grad: High school grad: College grad: Post- Undergrad:</high 	Employed: Single: Other SES: All women were of middle to high SES	At least 1 episode fitting the DSM-IV criteria for postpartum onset major depression: 100%	NR
Wool- house, 2014 ⁹² Fair	Pregnant	Adults	none (CES- D=14.1)	11-33 weeks' gestation	19	NR	White: Black: Latina: Asian: AI/AN: Other:	<high school grad: High school grad: College grad: 44 Post- Undergrad: 41</high 	Employed: 91 Single: 3 Other SES:	NR	NR
Zlotnick, 2001 ⁸⁶ Fair	Pregnant	Adults	Previous episode of depression, mild-moderate depression symptoms, poor social support, life stressor in past 6 months (BDI=11)	20-32 weeks' gestation	26	23.4 (18-38)	White: 46 Black: Latina: Asian: AI/AN: Other:	<high 77="" college="" grad:="" high="" post-undergrad:<="" school="" td=""><td>Employed: Single: 77 Other SES:</td><td>Previous hx of depression: 60.5%</td><td>NR</td></high>	Employed: Single: 77 Other SES:	Previous hx of depression: 60.5%	NR

Author, Year Quality	Target Population Included Subpop(s)	Adult, Adolesc- ents, or Both	Depression Criteria	Wks PP/Gest	Avg wks PP/Gest at Baseline	Mean Age (range)	Race/ Ethnicity (%)	Edu	Other SES	Depression hx	Other mental health
Zlotnick, 2006 ⁸⁷ Fair	Pregnant Women on public assistance	Adults	Cooper risk survey score ≥27, not currently depressed (BDI=15.6)	23-32 weeks' gestation	27.5	NR	White: 28 Black: 17 Latina: 44 Asian: 2 Al/AN: Other: 8	<high school grad: High school grad: 66.7 College grad: Post- Undergrad:</high 	Employed: Single: 66.7 Other SES:	Previous major depressive episodes: 31.3%	NR
Zlotnick, 2011 ⁸⁸ Fair	Pregnant Past-year intimate partner violence	Adults	(none) (EPDS=7.9)	NR, Average 21.3 weeks' gestation	21.3	NR	White: 39 Black: 11 Latina: 43 Asian: Al/AN: Other: 7	<high school grad: 26 High school grad: 57 College grad: Post- Undergrad: 13</high 	Employed: Single: 44 Other SES: Household income ranged from 22% on public assistance to 16.7% with incomes between \$30,000- \$49,000. All met the low-income threshold for their household based on the US Housing and Urban Development threshold for low- income in Rhode Island. On Medicaid,	NR	NR

Author, Year Quality	Target Population Included Subpop(s)	Adult, Adolesc- ents, or Both	Depression Criteria	Wks PP/Gest	Avg wks PP/Gest at Baseline	Mean Age (range)	Race/ Ethnicity (%)	Edu	Other SES	Depression hx	Other mental health
Zlotnick, 2016 ⁴² Good	Pregnant	Adults	CSQ ≥27 and no current depression (BL score NR)	20-35	27.1	NR	White: 28 Black: 23 Latina: 38 Asian: 2 Al/AN: 4 Other: 6	<high school grad: 28 High school grad: 42 College grad: Post- Undergrad: 3</high 	Employed: 37 Single: 53 Other SES:	NR	NR

Abbreviations: AI/AN = American Indian/American Native; AME = Aide Me'dicale d'Etat (government medical aid); BDI = Beck Depression Inventory; BL = baseline; CAN = Canadian; CESD = Center for Epidemiologic Studies Depression scale; CMU = Couverture Maladie Universelle (government medical aid); CSQ = Cognitive Style Questionnaire; DAS = Dyadic Adjustment Scale; EPDS = Edinburgh Postnatal Depression Scale; Gest = gestation; GHQ-D = general health questionnaire depression scale; Hx = history; LQ = Leverton Questionnaire; MDD = major depressive disorder; MDE = major depressive episode; NR = not reported; NS = not specified; NTD = New Taiwan Dollar; PHQ-9 = Patient Health Questionnaire—Depression; PP = postpartum; PPD = postpartum depression; PTSD = post-traumatic stress disorder; SD = standard deviation; SEIFA = Socio-Economic Indexes for Areas; SES = socioeconomic status; Subpop = subpopulation(s); TAFE attempt/completed = School of Technical and Further Education qualifications either attempted or completed; wks = weeks

Author, Year Quality	Intv Category	Group Allocation	Intervention Name	Brief Description of intv	# of Sessions (hrs)	Intv Depression Focused	Intv Format	Intv Delivery	Intv Approach	PC Team Involved	Intv Provider(s)
Brugha, 2000 ⁵³ Fair	Counseling	IG1	Preparing For Parenthood	Eight 2-hour weekly CBT antenatal group classes	8 (14)	Yes	Group, Couples	In- person, Print	CBT	No	Nurse, Other
Brugha, 2011 ⁶⁶ Fair	Hlth Systm	IG1	Experimental Health Visitor	Health Visitor trained in systematic assessment of depressive symptoms	NR (NR)	Yes	Individual	In-person	Home visitor	No	Nurse
Cooper, 2015 ⁹⁵ Fair	Counseling	IG1	Home Visits	11 home visits providing supportive counseling, parenting skills, education about infant development and behavior	11 (NR)	No	Individual	In-person	NR	No	Nurse, Midwife
Davis, 2015 ¹¹⁰ Fair	Yoga	IG1	Yoga	Eight 75-minute yoga sessions	8 (10)	No	Individual, Group	In- person, Video	Yoga	No	Other
Dennis, 2003 ¹⁰⁵ Fair	Support	IG1	Telephone- based peer support	Telephone- based peer support, length or number of sessions at discretion of peer volunteers.	5 (3)	Yes	Individual	Phone	Peer support	No	Peer
Dennis, 2009 ⁷⁷ Fair	Support	IG1	Peer telephone support	Minimum of 4 peer phone support contacts	9 (2)	Yes	Individual	Phone	Peer support	No	Peer
Di Blasio, 2015 ¹¹² Fair	Other	IG1	Expressive Writing	Two, 15-20 minute expressive writing sessions in 1 day.	2 (1)	No	Individual	Print	Expressive writing	No	Self

Author, Year Quality	Intv Category	Group Allocation	Intervention Name	Brief Description of intv	# of Sessions (hrs)	Intv Depression Focused	Intv Format	Intv Delivery	Intv Approach	PC Team Involved	
Dimidjian, 2016 ⁹⁰ Fair	Counseling	IG1	MBCT-PD	Eight weekly, 2- hour sessions of mindfulness- based cognitive therapy for perinatal depression	8 (16)	Yes	Group	In-person	CBT,MT	No	Psychologist, Other MH, Research Staff
Dugravier, 2013 ⁷² Fair	Counseling	IG1	Home Visits	14 home visits to support effective parenting skills and use of health, community, and social support systems	14 (NR)	Yes	Individual	In- person	NR	No	Psychologi st
Feinberg, 2008 ⁹¹ Fair	Counseling	IG1	Family Foundations	Four prenatal psychoeducational group sessions, followed by 4 postnatal group sessions promoting positive joint parenting	8 (NR)	No	Group, Couples	In- person	Couples	No	NR
Fisher, 2016 ⁸⁰ Fair	Education	IG1	WWWT	Single 6 hour psychoeducat- ional group session for couples that are first-time parents	1 (6)	No	Couples	In- person, Print	Prenatal Gen Edu	No	Nurse
Fontein- Kuipers, 2016 ⁷⁴ Fair	Hlth Systm	IG1	WazzUp Mama?!	Midwives specially trained in prenatal care plus one computer-based assessment session with personalized	1 (NR)	Yes	Individual	In- person, Web	Prenatal care	Yes	Midwife

Author, Year Quality	Intv Category	Group Allocation	Intervention Name	Brief Description of intv	# of Sessions (hrs)	Intv Depression Focused	Intv Format	Intv Delivery	Intv Approach	PC Team Involved	
				feedback for pregnant women							
Gorman, 1997 ⁸¹ Fair	Counseling	IG1	Interpersonal psycho- therapy	Five psycho- education & IPT sessions during late pregnancy and first four weeks postpartum.	5 (NR)	Yes	Individual	In- person	IPT	No	NR
Hayes, 2001 ¹⁰³ Fair	Education	IG1	Education package	One PPD informational session reviewing an educational package with an experienced midwife	1 (NR)	Yes	Individual, Family	In- person	PPD Edu	Yes	Midwife
Heh, 2003 ¹⁰² Fair	Education	IG1	Educational booklet	One educational booklet on PPD received 6 weeks postpartum	1 (NR)	Yes	Individual	Print	PPD Booklet	No	Self
Hiscock, 2002 ¹⁰⁹ Fair	Sleep	IG1	Infant Sleep Intervention	3 private consultation sessions to promote infant sleep	3 (NR)	No	Individual	In- person	Sleep	No	Physician
Hiscock, 2014 ⁷⁸ Fair	Sleep	IG1	Baby Business	One mailed information packet focused on infant crying and sleeping, and parent self-care; One telephone call (minutes NR); One 1.5 hour group session	2 (NR)	No	Group, Family	In- person, Phone, Print, Video	Sleep	No	Nurse , Psychologist, Other MH

Author, Year Quality	Intv Category	Group Allocation	Intervention Name	Brief Description of intv	# of Sessions (hrs)	Intv Depression Focused	Intv Format	Intv Delivery	Intv Approach	PC Team Involved	Intv Provider(s)
Howell, 2012 ⁷⁵ Fair	Education	IG1	Behavioral educational intervention	15 minute in- person PPD educational session in the hospital post- delivery and follow-up phone call	2 (0)	Yes	Individual	In- person , Phone	PPD Edu	No	Other MH
Howell, 2014 ⁷⁶ Fair	Education	IG1	2-step behavioral educational intervention	15 minute in- person PPD educational session in the hospital post- delivery and follow-up phone call	2 (0)	Yes	Individual	In- person , Phone	PPD Edu	No	Other MH
Kenyon, 2016 ⁶⁸ Fair	Support	IG1	Maternity care plus Pregnancy Outreach Workers	Case management by lay pregnancy outreach worker, including support and advice (sessions NR)	NR (NR)	No	Individual	In- person, Phone, Email or Text	Case Mgmt	No	Peer
Kozinsky, 2012 ⁹³ Fair	Counseling	IG1	Preventive group intervention	Four 3-hour group IPT/CBT sessions	4 (12)	Yes	Group, Couples	In- person	CBT,IPT	No	Psychiatrist, Other MH
Le, 2011 ⁸⁴ Fair	Counseling	IG1	Mothers & Babies	Eight 120- minute weekly group CBT Mothers and Babies Course prenatal sessions and three individual postpartum booster sessions	11 (16)	Yes	Individual, Group	In- person	СВТ	No	Research Staff

Author, Year Quality	Intv Category	Group Allocation	Intervention Name	Brief Description of intv	# of Sessions (hrs)	Intv Depression Focused	Intv Format	Intv Delivery	Intv Approach	PC Team Involved	Intv Provider(s)
Leung, 2012 ⁹⁴ \ Fair	Counseling	IG1	Group Antenatal Intervention	Four 90-minute group sessions targeting interpersonal issues and intergenerational conflict	4 (6)	Yes	Group	In- person	IPT	No	NR
Llorente, 2003 ⁵¹ Fair	Supplements	IG1	DHA Supplement- ation	DHA Supplementation	NA (NR)	Yes	Individual	Pharm	DHA Supplement- ation	No	NR
MacArthur, 2002 ⁷³ Fair	Hlth Systm	IG1	Midwife training	Postpartum care delivered by midwives with additional training in depression screening and management	NR (3)	Yes	Individual	In- person	Postpartum care	Yes	Midwife
Maimburg, 2015 ¹⁰⁴ Good	Education	IG1	Ready for Child Programme	Three 3-hour prenatal group education sessions, including a didactic session on PPD	3 (9)	No	Group	In- person	Prenatal PPD module	No	Midwife
Milgrom, 2011 ⁹⁷ Fair	Counseling	IG1	Towards Parenthood	Eight 30-minute phone counseling sessions with self-guided CBT workbook	8 (4)	Yes	Individual	Phone, Print	СВТ	No	Psychologist
Morrell, 2000 ⁸² Fair	Support	IG1	Postnatal Support Visits	Ten 3-hour support worker visits per day over the first 28 days postpartum, providing practical and	10 (30)	No	Individual	In- person	Home visitor	No	Midwife

Author, Year Quality	Intv Category	Group Allocation	Intervention Name	Brief Description of intv	# of Sessions (hrs)	Intv Depression Focused	Intv Format	Intv Delivery	Intv Approach	PC Team Involved	
				emotional support							
Mozurkew- ich, 2013 ⁵⁰ Good	Supplements	IG1	EPA-rich fish oil	EPA-rich fish oil supplementation	4 (NR)	Yes	Individual	Pharm	EPA-rich fish oil	No	Physician
Mozurkew- ich, 2013 ⁵⁰	Supplements	IG2	DHA-rich fish oil	DHA-rich fish oil supplementation	4 (NR)	Yes	Individual	Pharm	DHA-rich fish oil	No	Physician
Munoz, 2007 ⁸³ Fair	Counseling	IG1	Mamas y Bebes/ Mothers and Babies Mood and Health Project	12 weekly CBT prenatal mood management sessions and 4 postpartum booster sessions	16 (NR)	Yes	Group	In- person	СВТ	No	Psychologist
Norman, 2010 ¹⁰¹ Fair	PA	IG1	Physical Activity	Eight 60-minute group exercise sessions followed by 30- minute education sessions	8 (12)	No	Group	In- person, Print	PA	No	Midwife, PT, Psychologist, Other
Ortiz Collado, 2014 ⁸⁹ Fair	Counseling	IG1	Psychosom- atic Humanist Intervention	Ten 135-min couples' psychosomatic humanist group sessions, ten follow-up phone calls	20 (23)	Yes	Group	In- person, Phone	Tourme	No	Midwife
Perales, 2015 ¹⁰⁰ Good	РА	IG1	Group exercise	Ninety 60 minute group exercise sessions (three times per week for 30 weeks)	90 (90)	No	Group	In- person	РА	No	Physician, Other

Author, Year Quality	Intv Category	Group Allocation	Intervention Name	Brief Description of intv	# of Sessions (hrs)	Intv Depression Focused	Intv Format	Intv Delivery	Intv Approach	PC Team Involved	Intv Provider(s)
Phipps, 2013 ⁴¹ Good	Counseling	IG1	REACH	Five 60-minute prenatal IPT sessions (delivered in group and individual format), one postpartum session delivered in hospital after delivery	6 (6)	Yes	Individual, Group	In- person, Video	IPT	No	NR
Priest, 2003 ¹¹¹ Fair	Debrief	IG1	Debriefing	One 15 to 60- min standardized debriefing session in hospital	1 (1)	No	Individual	In- person	Debrief	No	Midwife
Reid, 2002 ¹⁰⁶ Fair	Support	IG1	Group	Weekly 2-hour support non- directive group sessions (only 18% attended any meetings)	(NR)	No	Group	In- person, Print	Support group	No	Midwife
Small, 2000 ⁴⁴ Fair	Debrief	IG1	Debriefing	One debriefing session, up to 60 min, with midwife	1 (1)	No	Individual	In- person	Debrief	No	Midwife
Songoygard, 2012 ⁹⁹ Fair	PA	IG1	Group Exercise	Twelve 60- minute group exercise sessions with instructions for home exercise and dietary advice	12 (12)	No	Individual, Group	In- person	PA	No	PT

Author, Year Quality	Intv Category	Group Allocation	Intervention Name	Brief Description of intv	# of Sessions (hrs)	Intv Depression Focused	Intv Format	Intv Delivery	Intv Approach	PC Team Involved	
Stamp, 1995 ¹⁰⁷ Fair	Support	IG1	Non- directive support group	Two antenatal non-directive, practical, and supportive group sessions held at 32- and 36-weeks' gestation and at 6-weeks postpartum	3 (NR)	No	Group	In- person	Support group	No	Midwife
Tandon, 2011 ⁷⁹ Fair	Counseling	IG1	Mothers and Babies (MB) Course	Six 120-minute CBT group sessions and five 5-10 minute during one-on- one home visits	11 (12)	Yes	Individual, Group	In- person	СВТ	No	Psychologist, Other MH
Tandon, 2014 ³⁸ Fair	Counseling	IG1	Mothers and Babies (MB) Course	Six 120-minute group CBT Mothers and Babies Course sessions, five 5- 10 minute home visit reinforcements, two booster sessions	13 (16)	Yes	Individual, Group	In- person	СВТ	No	Psychologist, Other MH
Werner, 2016 ⁸⁵ Fair	Sleep	IG1	Behavioral Sleep Training	Three in-person sessions plus 1 phone session teaching skills to manage infant crying and promote sleep, plus psychological support	4 (NR)	No	Individual	In- person, Phone	Sleep	No	Psychologist
Wiggins, 2004 ⁶⁷ Good	Support	IG1	Support Health Visitor (SHV)	Up to 22 in- person supportive listening home visits	7 (10)	No	Individual	In- person	Home visitor	No	Other

Author, Year Quality	Intv Category	Group Allocation	Intervention Name	Brief Description of intv	# of Sessions (hrs)	Intv Depression Focused	Intv Format	Intv Delivery	Intv Approach	PC Team Involved	
Wiggins, 2004 ⁶⁷ Good	Other	IG2	Community Support Group (CGS)	Referral to community support organizations for their standard service; services varied by community organization.	(2)	Yes	Group	In- person, Phone	Community referral	No	
Wisner, 2001 ⁴⁶ Fair	ProphylAD	IG1	Nortriptyline	Nortriptyline	0 (0)	Yes	Individual	Pharm	Nortriptyline	No	Nurse , Psychiatrist, Research Staff
Wisner, 2004 ⁴⁵ Fair	ProphylAD	IG1	Sertraline	Sertraline	0 (0)	Yes	Individual	Pharm	Sertraline	No	Physician, Psychiatrist
Woolhouse, 2014 ⁹² Fair	Counseling	IG1	Group therapy	Six 120-minute weekly mindfulness- based group therapy sessions	6 (12)	No	Group	In- person	MT	No	Psychologist, Psychiatrist
Zlotnick, 2001 ⁸⁶ Fair	Counseling	IG1	IPT	Four 60-minute interpersonal therapy-oriented weekly group sessions	4 (4)	Yes	Group	In- person	IPT	No	NR
Zlotnick, 2006 ⁸⁷ Fair	Counseling	IG1	ROSE Program	Four 6-minute prenatal group IPT sessions and one 50-minute postpartum individual booster session.	5 (5)	Yes	Individual, Group	In- person	IPT	No	Nurse

Author, Year Quality	Intv Category	Group Allocation	Intervention Name	Brief Description of intv	# of Sessions (hrs)	Intv Depression Focused	Intv Format	Intv Delivery	Intv Approach	PC Team Involved	
Zlotnick, 2011 ⁸⁸ Fair	Counseling	IG1	IPT-based Intervention	Four weekly 60-minute prenatal individual IPT sessions followed by one 60-minute booster sessions within 2 weeks of delivery	5 (5)	Yes	Individual	In- person	IPT	No	Research Staff
Zlotnick, 2016 ⁴² Good	Counseling	IG1	Group Therapy Sessions	Four weekly 90-minute IPT prenatal group sessions and one 50-minute individual postnatal session	5 (7)	Yes	Individual, Group	In- person	IPT	No	Nurse, Research Staff

Abbreviations: CBT = cognitive behavioral therapy; DHA = Docosahexaenoic acid; Edu = education; EPA = Eicosapentaenoic Acid; Gen = general; Hlth = health; IG = intervention group; Intv = intervention; IPT = interpersonal therapy; mgmt. = management; MH = mental health; NR = not reported; PC = primary care; PPD = postpartum depression

Intv Category	Author, Year	Group	Intv Name	Intv Duration # of sessions; Session length;	Intv Setting; Format;	Provider Description; PC team	CG Category/ Description
			Detailed Description; Components	Total min	Delivery	involvement	·
Antidepressant	Wisner, 2001 ⁴⁶	IG1	Women were given Nortriptyline in the maternity hospital in order to achieve dosing as soon as possible after birth. The initial dose was 20 mg/day and was increased daily as follows: 30, 40, 50, 50, 60, and 70 mg/day, and continued at 75 mg/day through day 21. The serum drug levels from day 14 was used to determine the dose from day 22 forward. A nonblinded medical monitor used the serum drug levels and side effects data to adjust the dosage so that Nortriptyline level was 50-150 ng/mL, with the optimal dose defined as 80-120 ng/mL. At week 17, the dose was tapered at a rate of 33% per week across 3 weeks and treatment was discontinued at week 20.	20 wks 0 sessions; NA Total min: 0	OB-GYN, In- hospital post delivery Individual Pharm	Nurses, research staff, and psychiatrist; none	Placebo
Antidepressant	Wisner, 2004 ⁴⁵	IG1	Women were given Sertraline in the maternity hospital in order to achieve dosing as soon as possible after birth. The initial dose was 50 mg/day, however that was reduced to 25 mg/day for 4 days due to reported side effects. Thereafter, the dose was increased to 50 mg/day through week 4, then to 75 mg/day during weeks 5-17. At week 17, the dose was tapered across 3 weeks and treatment was discontinued at week 20.	20 wks 0 sessions; NA Total min: 0	In-hospital post delivery Individual Pharm	Physicians & psychiatrists from outpatient program; none	Placebo
Counseling	Brugha, 2000 ⁵³	IG1	Preparing For Parenthood (PFP) PFP draws on established psychological models for tackling depression using cognitive and problem solving approaches together with emerging models for enhancing social support at an individual level.	8 wks 7 (group) sessions; 120 min Total min: 840	OB-GYN Group, Couples In-person, Print	Nurses or OT; none	Usual care Standard antenatal care only

Intv Category	Author, Year	Group	Intv Name	Intv Duration # of sessions; Session length;	Intv Setting; Format;	Provider Description; PC team	CG Category/ Description
	i Gai		Detailed Description; Components	Total min	Delivery	involvement	Description
			PFP consists of six structured 2 hour long,				
			weekly antenatal classes, preceded by an				
			initial introductory meeting with the				
			participant and her partner. PFP ends with				
			a post-natal reunion class when the babies				
			are about 8 weeks old. Nurses and				
			occupational therapists, with extensive				
			experience in hospital and community				
			general psychiatry, but without specialist				
			experience in psychological interventions,				
			were selected and trained to conduct PFP.				
			General education was given rather than				
			formal lectures; each group included three or four exercises in which women were				
			encouraged to share and discuss				
			principles and topics using personal				
			examples of their own. There were two				
			role-plays. A problem-solving model and				
			other key constructive behaviours were				
			reinforced regularly and women were				
			encouraged to practice new skills between				
			sessions.				
			The woman's partner or 'significant other'				
			was encouraged to attend session 3, for				
			which a male course leader was present.				
			PFP classes commenced soon after the				
			28th week of gestation. Classes were				
			scheduled not to clash with the traditional				
			midwife-led Parentcraft classes, which				
			tend to focus on obstetric and infant care				
			and start at around bout week 32. The				
			sessions were held on the same day of the				
			week, at the same time, in the same room,				
			as much as possible.				
			Course registration ranged from 8 to 16				
			women per group depending on numbers				
			screening positive, motivation, consent				
			and the need to schedule courses ahead				
			of time. Women not attending any				
			sessions were sent an abbreviated set of				
			PFP handouts including information on				

Intv Category	Author, Year	Group	Intv Name	Intv Duration # of sessions;	Intv Setting; Format;	Provider Description; PC	CG Category/ Description
	rear	-	Detailed Description; Components	Session length; Total min	Delivery	team involvement	Description
			post-natal depression symptoms and social support. A participant missing a session without an explanatory message was sent the session handouts. After two consecutive unexplained absences, a participant was no longer sent missed session handouts.				
Counseling	Cooper, 2015 ⁹⁵	IG1	Participants received a total of 11 home visits: 2 antenatally and 9 in the first 16 weeks PP. The intervention was comprised of supportive counseling, as well as specific strategies to sensitize the mothers to their infants' characteristics. Specifically, focusing on infant responsiveness to the social and nonsocial environment (e.g., visual tracking, responding to the mother's voice), as well as individual differences in infant capacities for regulating their state and behavioral responses (e.g., habituation). In addition, specific help was provided to the mothers in managing infant behavioral problems (i.e., sleeping, feeding, crying).	20 wks 11 (individual) sessions; NR Total min: 11 sessions x NR mins	Home Individual In-person	NHS Health Visitors (nurses/midwives); none	Usual care
Counseling	Dimidjian, 2016 ⁹⁰	IG1	MBCT-PD 8-session Mindfulness-based cognitive therapy for perinatal depression (MBCT-PD); standard MBCT modified for use in the context of pregnancy. Class size ranged from 3 to 9 participants and were approximately 2hr in length and held weekly. Participants were also permitted to complete make-up sessions by phone. In addition to sessions, participants given audio-recorded files to guide mindfulness meditation practices at home and a DVD	8 wks 8 (group) sessions; 120 min Total min: 960	Other Medical Group In-person	One of the two study investigators, both licensed clinical psychologists with PhDs, and a KP behavioral health provider co-led sessions; none	Usual care Treatment as usual participants were free to continue or initiate mental health care (as were those in IG). Participants were notified by telephone or in person at time of assessment when

Intv Category	Author, Year	Group	Intv Name	Intv Duration # of sessions; Session length;	Intv Setting; Format;	Provider Description; PC team	CG Category/ Description
	I Cai		Detailed Description; Components	Total min	Delivery	involvement	Description
			was provided to guide yoga practice. At-				their depressive
			home practice was assigned for 6 days				symptom levels
			each week between Sessions 1 and 7 (42 total days). Weekly topics: A recipe for				were elevated. Participants also
			mindfulness (enhancing motivation,				assisted with
			developing group cohesion, psychoed				referrals to
			about mindfulness theory and connection				behavioral health
			to depression); The body, the mind, and				care in the KP
			the breath (key skills highlighted being				systems.
			gentle and kind with oneself and				,
			identifying the power of making				
			interpretations); Rhythms of motherhood				
			(strengthening skills of mindfulness in the				
			context of breath-focused meditation and				
			walking meditation and yoga); Opening to				
			difficulty and uncertainty (increasing				
			awareness of thoughts, emotions, and sensations rather than engaging automatic				
			patterns; increasing understanding of				
			signs or depression and anxiety);				
			Thoughts are not facts (recognizing				
			patterns of thoughts that tend to recur;				
			shifting from being caught up in one's				
			thoughts to seeing thoughts as mental				
			events that are not necessarily valid				
			truths); How can I best care for myself				
			(increasing self-care, focusing on the use				
			of non-judgemental attention during				
			meditation; use of lovingkindness				
			meditation; awareness of the influence of activities on mood; awareness of relapse				
			signatures); Expanding circles of care				
			(interpersonal relationships, social support,				
			beliefs that interfere with accessing social				
			support, skill-building asking for help;				
			important or reaching out to others to				
			support wellness and prevent relapse);				
			Looking to the future (consolidating				
			relapse prevention plans, reinforce links				
			between mindfulness practices and				
			prevention of depression).				

157

Intv Category	Author, Year	Group	Intv Name Detailed Description; Components	Intv Duration # of sessions; Session length; Total min	Intv Setting; Format; Delivery	Provider Description; PC team involvement	CG Category/ Description
Counseling		Group		Session length; Total min	Format;	team	
			participant to a community health center. During the post-natal period the interventionists were reminded to pay attention to symptoms of maternal				

Intv Category	Author, Year	Group	Intv Name Detailed Description; Components	Intv Duration # of sessions; Session length; Total min	Intv Setting; Format; Delivery	Provider Description; PC team involvement	CG Category/ Description
			depression and to use active listening approaches with any mother presenting what might be initial symptoms of depression. If symptoms persisted or worsened, an individual care protocol was developed. Home visits	Total IIIII		involvement	
Counseling	Feinberg, 2008 ⁹¹	IG1	Family Foundations Intervention couples received the FF program (consisting of four prenatal and four postnatal sessions). FF was manualized, with didactic material, exercises, and behavioral rehearsal included in the curriculum for each session. Instead of focusing on the parents' romantic or marital relationship (as in the federal government's Healthy Marriage Initiative), FF focuses on emotional self-management, conflict management, problem solving, communication, and mutual support strategies that foster positive joint parenting of an infant. Each group consisted of 6–10 couples, and sessions were led by a male–female team.	8wks 8 sessions; NR Total min: NR	Other Medical Group, Couples In-person	Group leader; none	None The couples in the no-treatment control group were mailed a brochure about selecting quality child care
Counseling	Gorman, 1997 ⁸¹	IG1	Interpersonal psychotherapy The intervention consisted of five sessions: two sessions occurred between 32 weeks gestation and delivery and the remaining three occurred in the postpartum period, beginning at the second week postpartum. Efforts were made to schedule the three postpartum sessions between the second and fourth weeks following delivery. The sessions that took place during pregnancy sought to	5 wks 5 sessions; NR Total min: NR	NR Individual In-person	NR; none	None Assessment only

Intv Category	Author, Year	Group	Intv Name Detailed Description; Components	Intv Duration # of sessions; Session length; Total min	Intv Setting; Format; Delivery	Provider Description; PC team involvement	CG Category/ Description
			inform and educate the woman about postpartum mood disorders and included discussion about changes or difficulties related to any of the four interpersonal target domains in IPT (e.g., grief, interpersonal disputes, role transitions, and interpersonal skills deficits) that she anticipated occurring following delivery. Although the intervention involved a didactic component in the first two sessions, the woman was strongly encouraged to discuss her current and anticipated concerns regarding mood changes and/or interpersonal difficulties. After identifying and exploring the patient's interpersonal problems in the four target domains, specific techniques are employed in effort to decrease depressive symptoms, including elicitation of feelings, problem solving, and role playing.				
Counseling	Kozinsky, 2012 ⁹³	IG1	Preventive group intervention Four 3-hour group sessions were delivered during pregnancy consisting of psychoeducation and psychotherapy for PPD utilizing group therapy, interpersonal psychotherapy, and cognitive-behavioral therapy elements. Sessions took place over 4 consecutive weeks from the 25th week of gestation and were limited to 15 participants per group. Information covered during sessions included: general education (including background on PPD), PPD screening and coping skills, recognizing distress and seeking help, and recapitulation and relaxation. Symptom monitoring	4 wks 4 (group) sessions; 180 min Total min:720	NR Group, Couples In-person	Psychiatrists and health visitors with training in psychiatry; none	Attention Control Four group meetings providing routine education on pregnancy, childbirth, and baby care.

Intv Category	Author, Year	Group	Intv Name Detailed Description; Components	Intv Duration # of sessions; Session length; Total min	Intv Setting; Format; Delivery	Provider Description; PC team involvement	CG Category/ Description
Counseling	Le, 2011 ⁸⁴	IG1	Mothers & Babies The MB course consisted of eight weekly two-hr CBT psychoeducational group sessions during pregnancy, teaching women mood regulation skills to prevent perinatal depression. Participants also received three postpartum individual booster sessions (6 weeks, 4 and 12 months postpartum) to review the main course concepts and to generalize these techniques to their role as new mothers. Enhanced Referral	68 wks 8 (group), 3 (individual booster) sessions; 120 (group) min Total min: 960	NR Individual, Group In-person	Post-bachelor's trained bilingual and/or bi-cultural research staff; none	Usual care
Counseling	Leung, 2012 ⁹⁴ \	IG1	Group Antenatal Intervention The intervention targeted interpersonal issues identified in qualitative studies of Chinese women in the perinatal period, including intergenerational conflicts and role transition. The intervention consisted of 4 weekly group sessions lasting 1.5 h per session. At the end of each session, participants were given a homework assignment to practice the skills or behaviors discussed in the session. Participants reported their practice at the beginning of the subsequent session, providing an opportunity for peer support and problem solving. Session 1 focused on motivating participants to achieve a better relationship with the grandparents who were expected to be involved in childcare; reviewed current problems and difficulties in the relationship that was associated with stress and depression. Session 2 identified the consequences of poor and effective communications, set goals in managing the relationship and practiced skills of		NR Group In-person	"Interventionists"; none	Usual care All participants received routine antenatal care from the MCHC, which included a physical examination and brief individual interview with a midwife during which participants could raise any health or pregnancy related questions or concerns.

Intv Category	Author, Year	Group	Intv Name Detailed Description; Components	Intv Duration # of sessions; Session length;	Intv Setting; Format; Delivery	Provider Description; PC team	CG Category/ Description
			developing partnership in childcare. Session 3 discussed interpersonal problem areas of role transitions and disputes in childcare, applied interpersonal techniques in role play, practiced specific communication and conflict management skills such as effective listening, identification of common goals and expression of concerns assertively and in non-threatening ways. Session 4 focused on emotional control and discussed the importance of managing one's own emotions, which are more controllable than the external environment and others' responses in interactions.	Total min		involvement	
Counseling	Milgrom, 2011 ⁹⁷	IG1	Towards Parenthood Women allocated to the IG received the Towards Parenthood intervention in addition to community networking*. The intervention consisted of a self-help workbook comprising nine units —eight to be read during pregnancy and one to be read following the birth. Women read the necessary material each week and then discussed the content with a psychologist or trainee psychologist in a weekly telephone support session. Units 2 and 3 were delivered together, so that telephone support comprised eight sessions. Unit 2 was written specifically for fathers/partners. The postnatal unit was completed six weeks following the birth. Telephone calls lasted approximately half an hour and allowed for tailored discussion and problem-solving around the unit content. Telephone calls were made by the therapist at a regular prearranged time each week. Psychologists delivering the intervention followed structured session prompts and kept detailed notes. Topics	min Total min: 240	Home Individual Phone, Print	Psychologist or postgraduate trainee psychologist; none	Minimal Women allocated to routine care were casemanaged by their midwife and/or GP as occurs routinely and received the same Community Networking intervention as the intervention condition.

Intv Category	Author, Year	Group	Intv Name Detailed Description; Components	Intv Duration # of sessions; Session length; Total min	Intv Setting; Format; Delivery	Provider Description; PC team involvement	CG Category/ Description
			covered: Nurturing the mother-baby relationship and reflecting on family-oforigin issues; Nurturing the father-baby relationship/family-of-origin issues; Facilitating realistic expectations of upcoming changes and problem-solving skills; Focus on self-care, stress busters, and self-esteem; Navigating changing roles by encouraging open communication, assertiveness, intimacy; Behavioral strategies for coping with depression and anxiety; Realistic expectations about newborn care; Reflect on and integrate the birth experience and the reality of parenthood and reinforce previously-discussed coping strategies. *Community networking: study provided each participant with a community networking pamphlet highlighting the importance of establishing support networks and listing contacts for relevant services, to encourage and enable helpseeking. This included both professional services (e.g. GPs, midwives, social workers, psychology services) and nonclinical community supports (e.g., playgroups, mother's groups). Study also provided each participant with an information booklet about emotional health during pregnancy and early parenthood. In addition, each participant's GP and other appropriate health professionals (e.g., Obstetrician) were contacted by letter and/or phone and provided with contact details for all other health professionals in contact with the woman to encourage collaborative case management	70 wks			Haveloose
Counseling	Munoz, 2007 ⁸³	IG1	Mamas y Bebes/Mothers and Babies Mood and Health Project	12 (parental group), 4	NR Group In-person	Facilitators were faculty, postdoctoral fellows, and	Usual care Participants received usual

Intv Category	Author, Year	Group	Intv Name Detailed Description; Components	Intv Duration # of sessions; Session length; Total min	Intv Setting; Format; Delivery	Provider Description; PC team involvement	CG Category/ Description
			The preventive intervention condition involved a 12-week cognitive-behavioral mood management course, and four booster sessions conducted at approximately 1, 3, 6, and 12 months postpartum. Its intent was to teach participants to recognize which thoughts, behaviors, and social contacts had influence on their mood, the effect of mood on health, and the benefits of strengthening maternal-infant bonding. The intervention was administered in Spanish or English to four groups of three to eight pregnant women, led by two group facilitators. The content of the Mothers and Babies Course was taught from a detailed training manual and included a relaxation component to manage the challenges of pregnancy, labor, birth, and caring for a newborn. In addition, concepts based on attachment theory were also incorporated into the intervention as a way of fostering healthy development in the children born to the women in the study. Throughout the 12 lessons of the course, we discussed: (a) how parents bond with their children even before they are born, (b) how parents can develop and strengthen this emotional bond following birth, (c) the different forms of parenting that are conducive to the development of secure attachment in the infants, and (d) the relationship between maternal depression and disruptions in attachment. In addition to attending the 12-week course, women in the intervention condition also participated in four booster sessions conducted at approximately 1, 3, 6, and 12 months postpartum. The purpose of these sessions was to review the core concepts taught in the Mothers			advanced doctoral graduate students in clinical psychology; none	medical care from their health care provider and were provided with information on locally available social services, upon request, during the 12-week period in which the intervention group received the Mothers and Babies Course

Intv Category	Author, Year	Group	Intv Name Detailed Description; Components	Intv Duration # of sessions; Session length; Total min	Intv Setting; Format; Delivery	Provider Description; PC team involvement	CG Category/ Description
			and Babies Course and to address any concerns that women had after the birth of their child. The booster sessions were held in individual sessions, either at the clinic or during a home visit, because of feasibility issues (i.e., women delivered at different time periods). Symptom monitoring				
Counseling	Ortiz Collado, 2014 ⁸⁹	IG1	Psychosomatic Humanist Intervention The IG couples participated in 10 small group sessions (6–8 couples assigned to each group). The group sessions involved work on individual feelings and affective bonds, with specific objectives for the man and the woman in each participating couple. The weekly sessions began during the second term of pregnancy and lasted two hours and 15 minutes. The sessions were carried out at the end of the afternoon to facilitate participation by those who work. Each session consisted of an interactive exchange of information (60%) and practical exercises (40%). Between sessions, a follow-up phone call was included to avoid participant attrition and to record any unusual incident. The experimental programme took a psychosomatic approach based on a humanist intervention theory that develops awareness of feelings and body sensations, their differentiation and their interrelationship. The intervention uses humanistic and cognitive techniques such as: developing a therapeutic alliance based on the participant's perspective, normalizing antenatal somatic symptoms, developing alternative explanations for their sensations and experience, and connecting somatic symptoms to emotion.	10 (group), 10 (phone) sessions; 135	Other Medical Group In-person, Phone	Nurse-Midwives; none	In the control group (CG), participants were free to choose whether or not to participate in standard antenatal education programmes in accordance with the existing protocol at their centre of reference. These programmes offer eight sessions of two hours each during the third term of pregnancy; the focus is childbirth and pregnancy health. No information is included about body sensations or individual experience, neither for men nor women, and no follow-up phone calls are made. There are no open

Intv Category	Author, Year	Group	Intv Name	Intv Duration # of sessions; Session length;	Intv Setting; Format; Delivery	Provider Description; PC team	CG Category/ Description
			Each session has two or more specific objectives which are worked toward in progressive stages, as well as exercises for reasoning with somatic symptoms and childbirth model; sessions number five and seven are open and without topic, and serve to answer questions and clarify doubts from previous sessions.	Total min	Delivery	involvement	sessions without topic. Each group is open and can receive 12 couples or more (at least twice the size of the EG programme). Each session includes a time for giving information (75%) and a time of relaxation exercises (20%), with the other 5% for questions. The duration of the session is similar to the EG session; however, the schedule and content of the CG sessions prevented regular or frequent participation by men with a standard work schedule.
Counseling	Phipps, 2013 ⁴¹	IG1	REACH The REACH program intervention was an adaptation of an interpersonal therapy—based prevention intervention, and has been tailored extensively and refined to be culturally appropriate and appealing to adolescents from diverse racial and ethnic backgrounds. The REACH program is a highly structured, adolescent-oriented intervention that is delivered over the course of 5 one-hour prenatal sessions with a postpartum booster session that includes multimedia (video snippets),	20wks 5 (group/ individual), 1 (individual) sessions; 60 min Total min: 360	Community, In-hospital post delivery Individual, Group In-person, Video	NR; none	Attention Control The attention and dose-matched control condition involved using the Baby Basics book as a guide for the didactic control program. This program included information about maternal health throughout

Intv Category	Author, Year	Group	Intv Name Detailed Description; Components	Intv Duration # of sessions; Session length; Total min	Intv Setting; Format; Delivery	Provider Description; PC team involvement	CG Category/ Description
			interactive (role-playing) components, and homework with feedback. The content of the REACH program focused on the development of effective communication skills to manage relationship conflicts before and after the birth of the baby, expectations about motherhood, stress management, "baby blues" vs depression, development of a support system, development of healthy relationships, goal setting, and psychosocial resources for new mothers. The structured format and detailed facilitator manual ensured that specific defining elements of interpersonal therapy such as enhancing social support and therapeutic strategies (e.g., role-playing, communication analysis) remain the central features of the intervention. Each participant was given the book "Baby Basics: Your Month by Month Guide to a Healthy Pregnancy," which is a comprehensive pregnancy guide that was developed by the What to Expect Foundation.			involvement	pregnancy and the early postpartum period, fetal development, nutrition, preparation for labor, and preparation of the home for taking a baby home. The control condition had no overlapping content with the REACH program curriculum.
Counseling	Tandon, 2011 ⁷⁹	IG1	The MB intervention consists of six 2-hr intervention sessions delivered weekly in a group format by either a licensed clinical social worker or clinical psychologist. The six sessions are divided into three two-session modules that map onto core CBT concepts: pleasant activities, thoughts, and contact with others. Each session contains didactic instruction on core content, as well as activities and group discussion. Session themes: pleasant activities and my mood (stress affects mother-baby relationship, how pleasant activities affect mood), pleasant activities help make a healthy reality for myself and	6 wks 6 (group), 5 (individual) sessions; 120 (group), 5-10 (individual) min Total min: 745	Home, NR Individual, Group In-person	Clinical social worker or psychologist; none	Minimal Women randomized to the control arm received standard home visiting services plus information on perinatal depression

Intv Category	Author, Year	Group	Intv Name Detailed Description; Components	Intv Duration # of sessions; Session length;	Intv Setting; Format; Delivery	Provider Description; PC team	CG Category/ Description
			my baby (generating list of pleasant activities, overcoming obstacles, personal commitment to do pleasant activities), thoughts and my mood (how thoughts affect mood, helpful and harmful thoughts related to pregnancy, how to "talk back" to harmful thoughts), fighting harmful thoughts and increasing helpful thoughts (helpful and harmful thoughts related to parenting, ways to change harmful thought patterns and increase helpful thoughts), contact with others and my mood (how contact with others and my mood (how contact with others affects mood, people who support mother and baby, how to get your needs met/communication style), interpersonal relationships and my mood (role changes and impact on mood, managing interpersonal relationships, safety in relationships, graduation). Intervention participants were provided with transportation, childcare (if needed), and a meal at each session. To ensure attendance at each intervention session, the study coordinator attempted to contact each participant twice by phone and once by e-mail prior to a session. In addition, the group sessions, the intervention included one-on-one home visitor reinforcement of group materials. Reinforcement cards were developed for home visitors that summarized key points of each group session and the personal projects given to participants at the end of each session. Reinforcements took place during home visitors' regularly scheduled visits with all clients who were intervention participants and were designed to take 5–10 min per visit. Reinforcements took place after each of the first five intervention sessions. Home visits	Total min		involvement	

Intv Category	Author,	Group	Intv Name	Intv Duration # of sessions;	Intv Setting; Format;	Provider Description; PC	CG Category/
	Year	•	Detailed Description; Components	Session length; Total min	Delivery	team involvement	Description
Counseling	Tandon, 2014 ³⁸	IG1	Intervention participants received standard home visiting services plus the adapted 6-session version of the Mothers and Babies Course (MB Course), consisting of six two-hour intervention sessions delivered weekly in a group format by either a licensed clinical social worker or clinical psychologist. The six sessions were divided into three two-session modules that mapped onto core CBT concepts: pleasant activities, thoughts, and contact with others. Each session contained didactic instruction on core content, along with activities and group discussion. The activities and group discussion focused largely on introducing and practicing the use of core skills (e.g., strategies to reduce harmful thought patterns, ways to effectively ask for support). In keeping with the CBT orientation of the intervention, at the end of each session a personal project was assigned which asked participants to practice using one or more of the skills taught during the session. The format for each session remained constant: general announcements, review of key concepts from previous session, review of personal projects, introduction of new material, and introduction of personal projects. Home visitors were asked to reinforce group material for five to ten minutes during each of their regularly scheduled home visits with intervention participants. To facilitate this reinforcement, study investigators developed laminated index cards for home visitors. Booster sessions were conducted at 3-months and 6-months post-intervention. These sessions focused on reinforcing key	(booster) sessions; 120 (group), 5-10 (home visit), 120 (booster) min Total min: 985	Home, NR Individual, Group In-person	Licensed clinical social worker or clinical psychologist; none	Minimal All women randomized to the usual care condition received standard home visiting services plus a packet of information on perinatal depression.

Intv Category	Author, Year	Group	Inty Name	Intv Duration # of sessions; Session length;	Intv Setting; Format;	Provider Description; PC team	CG Category/ Description
	Year	Стоир	content from intervention sessions, discussing challenges group participants had applying intervention skills in their lives, and brainstorming approaches to facilitate subsequent use of these skills. Home visits Group therapy The MindBabyBody program is a 6-session mindfulness-based group therapy program developed specifically for pregnancy. Participants were introduced to the mindfulness approach and strategies, including formal and informal mindfulness practices, mindful movement, and cognitive exercises. Sessions ran for 2	Total min	Delivery	team involvement	Usual care 'Care as usual' involved regular
Counseling	Woolhouse, 2014 ⁹²	IG1	hours and occurred weekly for six weeks. Participants were encouraged to attend all sessions, but were considered to have completed the program if they attended four of the six sessions. Briefly, each session includes a formal meditation practice (15–20 mins), a discussion of home mindfulness practices, the mindful movement sequence, a weekly discussion topic, and a breathing space. Each week suggestions were given for home practice with repetition emphasized as a significant reinforcer of new skills. Week 1 included time to get to know each other, an introduction to mindfulness and a mindful breathing practice. Week 2 focused on mindfulness of the body, including a body scan, and the importance of the body in communicating with babies. Week 3 introduced ideas related to mindfulness of pain (physical and emotional), and how this might be relevant to labor. Week 4 focused on an ice meditation where participants were given	6 wks 6 sessions; 120 min Total min: 720	NR Group In-person	The group facilitator was a female mental health professional (psychiatrist/psyc hologist) with specific training in the facilitation of mindfulness groups; none	appointments with midwives in the antenatal clinic. These appointments included routine psychosocial screening, and monitoring of mental and physical health by primary care professionals, with referral to specialized health professionals where appropriate.

Intv Category	Author, Year	Group	Intv Name Detailed Description; Components	Intv Duration # of sessions; Session length;	Intv Setting; Format; Delivery	Provider Description; PC team	CG Category/ Description
Counseling	Zlotnick, 2001 ⁸⁶	IG1	experience practicing mindfulness of painful sensations. Week 5 focused on mindfulness of thoughts, and Week 6 was centered on self-compassion, and the use of mindfulness skills in motherhood. IPT The intervention, Survival Skills for New Moms, involved four 60-minute group sessions over a 4-week period. The first session consisted of a rationale for the program and psychoeducation on "baby blues" and postpartum depression. The second session focused on identifying role transitions, changes associated with role transitions, and goals for successfully managing role transitions, with an emphasis on transition to motherhood. The third session was concerned with setting goals, developing supports, and identifying potential interpersonal conflicts, especially once the baby was born. The fourth session taught skills for resolving interpersonal conflicts and reviewed the main themes of the intervention. Handouts based on the material presented in each session were given as well as session-related homework assignments.	4 wks 4 sessions; 60 min Total min: 240	OB-GYN Group In-person	NR; none	Usual care Standard prenatal care
Counseling	Zlotnick, 2006 ⁸⁷	IG1	ROSE Program The ROSE Program, a psychoeducational group program based on Interpersonal Psychotherapy, consisted of four 60-minute group sessions over a 4-week period and a 50-minute individual booster session after delivery. Groups of 3–5 women were conducted at the prenatal clinic; booster sessions were completed either at the clinic or at participants' homes. There was no monetary incentive	19 wks 5 (4 group, 1 individual) sessions; 50-60 min Total min: 290	OB-GYN Individual, Group In-person	Nurse; none	Standard antenatal care offered by the prenatal clinic included no systematic assessment of depression and no groups for mental health issues, but

Intv Category	Author,	Group	Intv Name	Intv Duration # of sessions;	Intv Setting; Format;	Provider Description; PC	CG Category/
cg,	Year		Detailed Description; Components	Session length; Total min	Delivery	team involvement	Description
			for completing the groups or the booster.				offered optional
			The first of the four group sessions				classes on
			provided an interpersonal rationale for the program, a review of the course outline,				breastfeeding, infant safety, and
			ground rules for the group, and the signs				parenting
			and symptoms of "baby blues" and PPD.				parcriting
			Women shared with the group stories of				
			their own or others' experience of the				
			postpartum period. Session two addressed				
			stress management skills, managing role				
			transitions into motherhood, and the				
			development of a support system. Women				
			exchanged ideas about how to reduce				
			stress and how to build and use a support system. Session three identified types of				
			interpersonal conflicts common around				
			childbirth and techniques for resolving				
			them. Women role-played different				
			situations in their lives in group and				
			provided feedback to each other. Session				
			four continued to teach skills for resolving				
			interpersonal conflicts and also focused on				
			setting goals and reviewing the main				
			themes of the intervention. Each session, women would share their successes/skills				
			in resolving interpersonal conflicts.				
			Homework was given at the end of each				
			session. Women reported how well they				
			accomplished their homework and				
			provided feedback to others. The "booster"				
			session individually administered soon				
			after delivery reviewed the content of the				
			previous sessions and addressed how				
			current and anticipated mood changes were associated with interpersonal				
			difficulties in the IPT target areas				
			IPT-based Intervention	6 wks			Usual care
	Zlotnick,				NR	Study	
Counseling	2011 ⁸⁸	IG1	The IPT-based intervention involved four	5 (individual)	Individual	interventionists;	Women in the
			60-min individual sessions over a 4-week	sessions; 60	In-person	none	standard care
	1		period before delivery and followed by one	min			condition received

Intv Category	Author, Year	Group	Intv Name Detailed Description; Components	Intv Duration # of sessions; Session length;	Intv Setting; Format; Delivery	Provider Description; PC team	CG Category/ Description
				Total min Total min:300	20	involvement	the constant and alice!
			60-min individual "booster" session within	lotal min:300			the usual medical
			2 weeks of delivery. Consistent with the aims of IPT, the intervention was designed				care provided for pregnant women
			to help participants improve their				at their clinic as
			significant interpersonal relationships,				well as the
			change their expectations about them,				educational
			assist them in building, or improving their				material and a
			social support networks, and master their				listing of
			role transition to motherhood since deficits				resources for IPV.
			in these areas appear to play a salient role				
			in the onset of perinatal depression and				
			PTSD. Other components of the				
			intervention were based on the				
			empowerment and stabilization models—				
			intervention models that experts in the field				
			have recommended for women with				
			interpersonal violence.				
			The content of the intervention sessions				
			consisted of the following: The first session				
			focused on topics that included a rationale for the program, review of the course				
			outline, evaluation of healthy relationships,				
			types of interpersonal disputes, and				
			abusive relationships. Topics for session 2				
			included stress management skills,				
			consequences of abuse, cycle of abuse,				
			and making a safety plan. Topics for				
			session 3 included emotional risks of				
			abuse—signs and symptoms of "baby				
			blues," and postpartum depression, PTSD				
			and substance use, and the management				
			of role transitions with an emphasis on				
			transition to motherhood and self-care.				
			Topics for session 4 included the				
1			development of a support system,				
1			techniques for asking for support,				
			resolving interpersonal conflicts, and goal- setting. The last session (within 2 weeks of				
			delivery) provided an opportunity to review				
			and reinforce the content of the previous				
			sessions ("booster" session) and address				

Intv Category	Author, Year	Group	Intv Name Detailed Description; Components	Intv Duration # of sessions; Session length; Total min	Intv Setting; Format; Delivery	Provider Description; PC team involvement	CG Category/ Description
Counseling	Zlotnick, 2016 ⁴²	IG1	any new issues related to the birth of the infant. Group Therapy Sessions The IPT-based intervention, ROSE (Reach Out, Stand strong, Essentials for new mothers) Program, was designed to be administered antenatally to women in small groups (2–5 women), was highly structured, contained psychoeducational components, and IPT-based skills for improving relationships and building social support, that included role playing and homework with feedback. The intervention consisted of four, 90-minute group sessions over a 4-week period and a 50-minute individual booster session within 2 weeks after delivery. The content of the intervention focused on managing role transitions with an emphasis on transition to motherhood, developing a support system, developing effective communication skills to manage relationship conflicts before and after the birth of their baby, goal setting, and psychosocial resources for new mothers.	15 wks 4 (group), 1 (individual) sessions; 90 minute (group), 50 minute (individual) min Total min: 410	NR Individual, Group In-person	Trained interventionists consisted of a health educator (a registered nurse), and two individuals with bachelor's degrees; none	Usual care Treatment as usual (standard antenatal care alone)
Debrief	Priest, 2003 ¹¹¹	IG1	Women received a single, standardised debriefing session in their hospital rooms immediately after randomisation or the next day. Debriefing used the seven key stages from the critical incident stress debriefing model of Mitchell adapted for use in individual sessions with women in the postpartum period. Phases of the critical incident stress debriefing procedure: 1. Engagement: midwife described the debriefing process	0.14 wks 1 (individual) sessions; 40 min Total min: 40	In-hospital post delivery Individual In-person	Research midwife; none	Usual care The control group received standard postnatal care.

Intv Category	Author, Year	Group	Intv Name Detailed Description; Components	Intv Duration # of sessions; Session length; Total min	Intv Setting; Format; Delivery	Provider Description; PC team involvement	CG Category/ Description
			2. Facts: relating the birth experience. 3. Thoughts: describe your thoughts at the time 4. Feelings and reactions: describing feelings during events that were perceived as stressful 5. Normalization: midwife emphasized the normality of the woman's response to a stressful situation 6. Education (brief): coping with early parenting; identifying sources of assistance if emotional problems continue 7. Disengagement				
Debrief	Small, 2000 ⁴⁴	IG1	Debriefing The debriefing intervention provided women with an opportunity to discuss their labor, birth, and post-delivery events and experiences. Debriefing took place before the women were discharged from hospital. Both midwives are experienced in talking with women about birth, able to listen with empathy to women's accounts, and aware of the common concerns and issues arising for women after an operative birth. Content of the discussion was determined by each woman's experiences and concerns, and up to one hour was made available for the session. Each debriefing session was documented by the research midwife at the end of the session using a standard reporting sheet. The information recorded included duration of debriefing session, main issues and concerns raised by the woman, themes discussed, and support provided.	0.14 wks 1 session; 60 min Total min: 60	In-hospital post delivery Individual In-person	Research midwife; none	Usual care Women allocated to standard care received a brief visit from the midwife to give them a pamphlet on sources of assistance for mothers on discharge from hospital. Women allocated to debriefing also received the pamphlet.

Intv Category	Author, Year	Group	Intv Name Detailed Description; Components	Intv Duration # of sessions; Session length; Total min	Intv Setting; Format; Delivery	Provider Description; PC team involvement	CG Category/ Description
Education	Fisher, 2016 ⁸⁰	IG1	WWWT is a brief, structured, couple- focused psychoeducational intervention to address modifiable risks and thereby prevent common postnatal mental disorders among women. It is designed to be integrated into universal postnatal primary care as part of a parenting programme. The WWWT programme is implemented by trained maternal and child healthcare (MCH) nurse facilitators in a single day, 6 h session designed for groups of 5–7 families, each consisting of mother, partner (or other caregiver) and their infant(s). Content is delivered in a variety of formats, including didactic presentations, discussion, individual and couple learning activities, practical demonstration and individual practice. A folder contains programme content, which uses attractive images and non- psychiatric language, and includes worksheets that are used during the programme and taken home by participants for later reference. The programme has 15 modules, grouped into two sections: About Babies and About Parents. All study participants were given print materials. Invitations to attend a seminar, with their partners and babies as part of the first time parents (FTP) programme, were sent by LGAs to eligible women registered for care at intervention MCHCs. Two MCHN-facilitators ran each seminar for groups of up to five couples with their babies, on a Saturday, in a 6 h session including refreshment breaks.	0.14 wks 1 session; 360 min Total min: 360	OB-GYN Couples In-person, Print	MCH nurses; none	Usual care Usual care in these services comprises prescribed sets of child development and health assessments, and parenting information to families with children aged 0–5 years (5 visits in the first 6 months) and facilitated First Time Parents (FTP) Groups (8 sessions in the first year) to foster social connections, and promote caregiving confidence among primiparous women and their partners. Participation in MCH is voluntary and more than 95% of parents with babies attend these local services. All study participants were given print materials.

Intv Category	Author, Year	Group	Intv Name Detailed Description; Components	Intv Duration # of sessions; Session length; Total min	Intv Setting; Format; Delivery	Provider Description; PC team involvement	CG Category/ Description
Education	Hayes, 2001 ¹⁰³	IG1	Between 28 and 36 weeks gestation women received an education package consisted of an information booklet designed and piloted for pregnant women, their partners, and extended family; a studio-quality audiotape of one woman's journey through postnatal clinical depression and back again; and an experienced midwife to guide women through the package. The booklet contained an exploration on the range of names for mood changes and information on the history, potential causes, prevalence, and symptoms (including intensity and frequency) of mood changes. Women were provided with guidance on when, how and where to see assistance and the development of a practical, personal plan for the woman to seek and gain assistance if required. Information targeted specifically at partners and extended friends and family was provided. Women had the option of receiving the information in either an interview-specific room in the antenatal clinic or in their own home.	0.14 wks 1 (individual) session; NR Total min: NR	OB-GYN, Home Individual, Family In-person	Experienced midwife; Yes, education provider	None
Education	Heh, 2003 ¹⁰²	IG1	At 6 weeks postpartum women received a booklet by mail that included information postnatal depression including information on the prevalence, symptoms, potential causes, and treatment options.	0.14 wks 1 (individual) sessions; NR Total min: NR	Home Individual Print	Self-directed; none	None No intervention

Intv Category	Author, Year	Group	Intv Name Detailed Description; Components	Intv Duration # of sessions; Session length;	Intv Setting; Format; Delivery	Provider Description; PC team	CG Category/ Description
Education	Howell, 2012 ⁷⁵	IG1	Behavioral educational intervention Patients were given a 2-step behavioral educational intervention. The in-hospital component of the intervention involved a 15-minute, in hospital review of a patient education pamphlet and partner summary sheet by the mother with a masters-trained bilingual social worker. The pamphlet represented each potential trigger of depressive symptoms as a "normal" aspect of the postpartum experience, and provided specific simple "to do" suggestions for management. Postpartum and 3 month rates and intermediate "to do" lists also were provided for other common postpartum events (e.g., c-section site pain, feeling sad and blue/depressive symptoms, infant colic). Mothers were provided with information on social support and "helpful organizations". The partner summary sheet spelled out the typical pattern of experience for mothers postpartum and stressed the importance of social support for the patient. Mothers received a two-week post delivery call in which the social worker assessed patients' symptoms, skills in symptom management, and other needs. The "to do" lists to help alleviate symptoms were reviewed when needed and patient and social worker created action plans to address current needs including accessing community resources.	2 wks 2 (individual) sessions; 15 min Total min: 30	Home, In- hospital post delivery Individual In-person, Phone	Social worker; none	Minimal Enhanced usual care: Patients received routine postpartum hospital education, (i.e. discharge materials, television educational programs on infant care, breastfeeding, and peripartum care). Received a two-week post delivery call to inform them of future surveys and a list of health-related and community resources was mailed to them.
Education	Howell, 2014 ⁷⁶	IG1	2-step behavioral educational intervention Patients were given a 2-step behavioral educational intervention. The in-hospital component of the intervention involved a 15-minute, in hospital review of a patient education pamphlet and partner summary	2 wks 2 (individual) sessions; 15 min Total min: 30	Home, In- hospital post delivery Individual In-person, Phone	Social worker; none	Patients received routine postpartum hospital education, (i.e.

Intv Category	Author, Year	Group	Intv Name Detailed Description; Components	Intv Duration # of sessions; Session length;	Intv Setting; Format; Delivery	Provider Description; PC team	CG Category/ Description
			sheet by the mother with a masters-trained social worker. The pamphlet represented each potential trigger of depressive symptoms as a "normal" aspect of the postpartum experience, and provided specific simple "to do" suggestions for management. Postpartum and 3 month rates and intermediate "to do" lists also were provided for other common postpartum events (e.g., c-section site pain, feeling sad and blue/depressive symptoms, infant colic). Mothers were provided with information on social support and "helpful organizations". The partner summary sheet spelled out the typical pattern of experience for mothers postpartum and stressed the importance of social support for the patient. Mothers received a two-week post delivery call in which the social worker assessed patients' symptoms, skills in symptom management, and other needs. The "to do" lists to help alleviate symptoms were reviewed when needed and patient and social worker created action plans to address current needs including accessing community resources.	Total min	Delivery	involvement	discharge materials, television educational programs on infant care, breastfeeding, and peripartum care). Received a two-week post delivery call to inform them of future surveys and a list of health- related and community resources was mailed to them.
Education	Maimburg, 2015 ¹⁰⁴	IG1	Ready for Child Programme The program comprised three modules of three hours. The sessions were held between the 30th and 35th weeks of gestation, and the woman's partner was invited to participate. The content of the birth module included lectures on and discussion of labor onset, the birth process, the father's role during birth, pain relief, birth interventions and fear of childbirth, and a film on giving birth. The newborn module included lectures on and discussions of care for the newborn,	5 wks 3 (group) sessions; 180 min Total min: 540	NR Group In-person	Midwives; none	Usual care Standard care, which did not include any antenatal training program

Intv Category	Author, Year	Group	Intv Name Detailed Description; Components	Intv Duration # of sessions; Session length; Total min	Intv Setting; Format; Delivery	Provider Description; PC team involvement	CG Category/ Description
			breastfeeding, childhood diseases, vaccinations, and equipment and safety measures for the child. The parent module included lectures on and discussion of transition to parenthood, maternity leave, sexual relations, conflicts in parental relationship, the role of grandparents, family and friends, and PPD. The PPD lecture included information on prevalence, prevention, symptoms (shared and different symptoms in men and women), and PPD treatment.				
Health System	Brugha, 2011 ⁶⁶	IG1	In the UK all infants and all mothers, following childbirth, receive individual care from a specialist community nurse, known as a 'Health Visitor' (HV). IG participants cared for by an HV who had received additional training in postnatal mental health assessment and in one of two psychologically informed approaches that were compared to usual HV care. All HVs serving IG received additional training in systematic assessment of depressive symptoms, establishing warm, therapeutic relationships, and in one of two distinct experimental psychologically informed approaches. They were trained to deliver one of two distinct psychologically informed approaches [a cognitive-behavioral approach (CBA) and a person-centered approach (PCA)], delivered at the individual level, with the provision of additional supervisory support for the HVs. The HV-provided psychologically informed session was a one-hour visit, once a week, for a maximum of 8 weeks, commencing around 8 weeks postnatally. Sessions were offered to women who scored ≥12 on		Home Individual In-person	specialist community nurse, known as a 'Health Visitor' (HV); none	Care as usual. In the UK all infants and all mothers, following childbirth, receive individual care from a specialist community nurse, known as a 'Health Visitor' (HV). In addition to supporting infant care, the HV has a role in maternal mental health that should involve establishing a relationship with the mother and the use of interpersonal and communication skills. However, such practitioners are given little more than basic mental health knowledge.

Intv Category	Author, Year	Group	Intv Name	Intv Duration # of sessions; Session length;	Intv Setting; Format;	Provider Description; PC team	CG Category/ Description
			the postal EPDS at 6 weeks and also on a face-to-face EPDS administered at 8 weeks postnatally. It is unclear what the women with EPDS	Total min	Delivery	involvement	
			<12 received for intervention and that is the group we are abstracting data for? WazzUp Mama?!				
Health System	Fontein- Kuipers, 2016 ⁷⁴	IG1	Women received access to a web-based tailed program including a process for collecting personal information and screening tests addressing personal circumstances and history, emotional well-being, emotional stamina or perceived burden, maternal distress (measured by the Edinburgh Depression Scale) and coping mechanisms. The screening tests used three self-directed pathways. The first pathway focused on the signs and symptoms of maternal distress and the identification of whether the respondent's mood state belongs to the physiological process of pregnancy or deviates from that process. The second pathway focused on identifying (potential) stress factors, problems or difficult situations in the past or present that may lead to, or contribute to, the development of maternal distress. The third pathway focused on the measurement of maternal distress, operationalized using the Edinburgh Depression Scale. Scores above defined cut-off points identified the level of severity of maternal distress and the consequent advice on self-management and support. Women received personalized feedback based on the data collection including: advice for everyday life, positive ways of coping, resources for self-management, and information about local lay workers, support groups, and individual regular and	1 (individual) session; NR Total min: NR	OB-GYN, Home Individual In-person, Web	Midwives; Yes, Midwife provided referrals as needed	Usual care

Intv Category	Author, Year	Group	Intv Name Detailed Description; Components	Intv Duration # of sessions; Session length; Total min	Intv Setting; Format; Delivery	Provider Description; PC team involvement	CG Category/ Description
			alternative (local) healthcare for psychological help and support. A synopsis of all the advice was given to the woman, who was encouraged to print it out and discuss it with her midwife. Midwives were trained in the use of the program toolkit which contained: a guideline including a clinical pathway for consultation and referral, a regional healthcare map including all relevant caregivers aiming at emotional well-being in the midwives' local area of practice, and a format for team meetings/client discussion, consultation, and referral. Enhanced Referral, Provider Education				
Health System	MacArthur, 2002 ⁷³	IG1	Midwife training Midwives received a day of training with the study team to review postnatal care and health as well as trial design. Midwives were trained to implement the new model of care and a copy of the guidelines. Continuing contact for midwives in both groups consisted of a monthly visit from a team of midwives, daily telephone availability, and monthly newsletters. The new model of care included the use of a symptom checklist used at the first visit postpartum, at days 10 and 28, and at the discharge consultation at 10-12 weeks postpartum; the EPDS at 28 days postpartum; and 10-12 weeks postpartum. Care plans were made and visits scheduled on the basis of these results so that care could be tailored to individual needs rather than based on a predetermined schedule. Guidelines were provided for subsequent midwife management of psychical and	12 wks NR sessions; NR Total min: 192	Home Individual In-person	Midwives; Yes, Intervention provider	Midwives received a day of training in postnatal care and health and trail design, including the importance of providing a control condition. Continuing contact for midwives included a monthly visit from a team midwife, daily telephone availability, and monthly newsletters. Women would receive usual UK postnatal care: around seven midwife home visits to 10-14 days (can

Intv Category	Author, Year	Group	Intv Name Detailed Description; Components	Intv Duration # of sessions; Session length; Total min	Intv Setting; Format; Delivery	Provider Description; PC team involvement	CG Category/ Description
			psychological disorders, all of which had clear criteria for referral to general practitioners. Guidelines were peer reviewed by national experts and summarized in a leaflet. Care was extended so that the last home visit was given at week 10-12 rather than 28 days postpartum. Advice usual given by general practitioners (e.g., contraception and immunization) was given by the midwives with referrals as needed. Based on midwives records, women received an average of 6 visits with the first visit an average of 41 minutes and 30 minutes for subsequent visits. This was on average 2 more visits received than usual care (1.92 [95% CI: 1.04 to 2.80), p<0.0001) with 84 additional minutes of time. Symptom Monitoring, Enhanced Referral, Provider Education				continue to day 28) after birth, and care from health visitors thereafter. Routine home visit by general practitioner at 6-8 weeks postpartum. Some health visitors use the EPDS to screen for depression so some women in the control arm would have been screened. Based on midwives records, women received an average of 4 visits with the first visit an average of 30 minutes and 25 minutes for subsequent visits.
Other Behavioral	Di Blasio, 2015 ¹¹²	IG1	Expressive Writing Writing instructions were delivered in a sealed envelope in which the women were given their writing tasks. The women in the expressive writing condition were asked to write about the deep emotion connected with delivery and childbirth. The women performed the writing tasks during their third day in the hospital and were left free to write at moments of the day chosen by them, with the instructions to leave an interval of at least 10 min. between the two expressive writing sessions; each session to be 15-20 minutes. The participants of this study wrote twice in 1 day.	2 (individual) sessions; 15-20 min Total min: 40	In-hospital post delivery Individual Print	Self-directed; none	Minimal Women in the control neutral-writing group were asked to describe daily events in behavioral terms for a time period of 15-20 min, twice in one day.

Intv Category	Author, Year	Group	Inty Name	Intv Duration # of sessions; Session length;	Intv Setting; Format;	Provider Description; PC team	CG Category/ Description
PA	Norman, 2010 ¹⁰¹	IG1	Physical Activity Each week participants undertook 1 hour of group exercise with their babies which involved cardiovascular and strength components. Each session was adapted for each woman depending on the type of delivery and her recovery. Participants also had a 30 minute education session delivered by healthcare professionals, including physical therapists, dietitians, speech pathologists, health psychologists, and midwives. In addition, women received written education materials mailed to them each week. Education topics covered baby massage, nutrition for mothers, introducing solids, adjusting to a new lifestyle, communicating with the baby, sun care for the baby, and play	8 wks 8 (group) sessions; 90 min Total min: 720	Other Medical Group In-person, Print	Physical therapists conducted the exercise sessions. Educational sessions were provided by physical therapists, dietitians, speech pathologists,	Attention Control Women received written education materials mailed to them each week. Education topics covered baby massage, nutrition for mothers, introducing solids, adjusting to a new lifestyle, communicating with the baby, sun
			development. Contact details of health care personnel were also included. In the last week of the program, all of the speakers and the women and their babies gathered together for afternoon tea. They received a booklet containing diagrams of all the exercises provided over the course of the program, as well as a list of local gyms and community resources to assist them in continuing their exercise at home.			health psychologists, and midwives; none	care for the baby, and play development. Contact details of health care personnel were also included.
PA	Perales, 2015 ¹⁰⁰	IG1	Group exercise Women participated in a supervised exercise program that included three, 55-60 min sessions per week. Each session started with 5-8 min of walking and static stretching of most muscle groups to warm up. The warm up was followed by an aerobic dance section and specific exercises that targeted the major muscle groups in the legs, buttocks, and abdomen to stabilize the lower back (25 min);	30 90 (group) 60 5400	Other Medical Group In-person	Fitness specialist with assistance from an OB- GYN; none	Women did not exercise during the study period; they received the usual information provided by their midwives or healthcare professionals.

Intv Category	Author, Year	Group	Intv Name	Intv Duration # of sessions;	Intv Setting; Format;	Provider Description; PC	CG Category/ Description
	rear	-	Detailed Description; Components	Session length; Total min	Delivery	team involvement	Description
			balancing exercises were also included (10 min). Each session concluded with pelvic floor training (10 min) and a cool down period (5-8 min). Exercises that involved the Valsalva maneuver, extreme stretching, joint overextension, ballistic movements, and jumping were specifically avoided. Exercises were performed in the supine position for no more than 2 min. Light- to moderate-intensity aerobic activity was prescribed, with the goal of achieving a 55-60% maximal heart rate. All subjects				
			wore a heart rate monitor during the training sessions to ensure that the exercise intensity was light to moderate.				
PA	Songoy- gard, 2012 ⁹⁹	IG1	Group Exercise Between weeks 20 and 36 of pregnancy, women randomized to intervention attended exercise groups led by physiotherapists. The groups met once per week for 12 weeks, each session lasting 60 minutes. In addition, the participants were instructed to complete a 45 minutes home exercise program at least twice a week (30 minutes endurance training and 15 minutes strength/balance exercises). Both groups received written information containing advice on diet, pelvic floor muscle exercises and pregnancy-related pelvic girdle pain.	12 wks 12 (group) sessions; 60 min Total min: 720	Other Medical, Home Individual, Group In-person	Physiotherapist; none	Minimal Received customary information provided by their midwife or GP. Both groups received written information containing advice on diet, pelvic floor muscle exercises and pregnancy-related pelvic girdle pain.
Sleep	Hiscock, 2002 ¹⁰⁹	IG1	Infant Sleep Intervention Participants attended 3 private consultations held every two weeks with a provider with one year's sleep management experience. Sleep management plans were tailored towards individual families. In addition to discussing normal sleep cycles, parents	12 wks 3 (individual) sessions; NR Total min: NR	Primary Care, Home Individual In-person	Senior pediatric trainee with 1 year's sleep management experience; none	Participants were mailed a single sheet describing normal sleep patterns in infants aged 6 to 12 months based on

Intv Category	Author, Year	Group	Intv Name	Intv Duration # of sessions; Session length;	Intv Setting; Format;	Provider Description; PC team	CG Category/ Description
			Detailed Description; Components	Total min	Delivery	involvement	2 03011p11011
			were taught that settling after night waking is a learned behavior that can be modified, infants need to be taught to fall asleep independently, factors reinforcing the sleep problem can be eliminated with appropriate behavior interventions, an infant's cry may be for more than one reason, and a bedtime routine and consistent daytime naps are desirable. The main intervention was controlled crying, whereby parents responded to their infant's cry at increasing time intervals, allowing the infant to fall asleep by itself. A few parents chose "camping out" where they sat with their infants until the infant fell asleep and gradually removed their presence over a period of 3 weeks. Overnight feeding that contributed to night waking was managed by reducing over 7-10 days the volume of milk given or time taken to feed. When a pacifier was causing problems, parents removed it or attached it to the infant's clothing overnight. Mothers also received a sleep management plan, information about the development and management of sleep problems, and information about normal sleep patterns. They were asked to maintain daily sleep diaries until the first followup questionnaire. Baby Business				normative data. The sheet did not include advice on how to manage infant sleep problems.
Sleep	Hiscock, 2014 ⁷⁸	IG1	Families were mailed a 27-page booklet and a 23-minute DVD. The booklet contained information about normal infant sleep cycles, crying patterns, strategies to promote independent settling, and self-care for parents. The DVD contained similar information and included parents discussing settling techniques and infant tired signs, as well as settle technique	12 wks 1 (individual), 1 (group) sessions; NR Total min: NR	Home, NR Group, Family In-person, Phone, Print, Video	Trained health professionals (nurses, psychologists) with a background in infant care; none	Usual care Usual care through the maternal and child health service.

Intv Category	Author, Year	Group	Intv Name Detailed Description; Components	Intv Duration # of sessions; Session length; Total min	Intv Setting; Format; Delivery	Provider Description; PC team involvement	CG Category/ Description
			demonstrations. Intervention families were also offered an individual telephone consultation at infant age 6 to 8 weeks (peak infant crying time) expanding on the content of the booklet and DVD. A facilitator helped the parent apply the information the information in a way that is suitable for their family. A 1.5 hour parent group session was held at approximately infant 12 weeks. The group aim was to troubleshoot any problems parents are having with sleep and crying.				
Sleep	Werner, 2016 ⁸⁵	IG1	Behavioral Sleep Training Participants received 3 consecutive inperson "coaching" sessions with a psychologist. The psychologist also contacted participants by telephone at 2 weeks postpartum and, using motivational interviewing techniques, encouraged the use of PREPP skills and answered participant questions. The intervention protocol encompassed 5 specific infant behavioral techniques aimed at reducing infant fuss/cry behavior and promoting sleep. These included: 1) feeding the infant between 10 pm and midnight even if they must be awakened; 2) accentuating differences between day and night by providing higher levels of stimulation during the day; 3) lengthening the latency to feeding time in the middle of the night by engaging in other attentive activities such as walking with the baby and diapering, thereby extinguishing the association between night time waking and feeding; 4) carrying infants for a minimum of 3 hours a day, throughout the day, in addition to the carrying that occurs in response to crying and feeding; and 5) learning to swaddle the baby. Women	20 wks 4 (individual) sessions; NR Total min: NR	Home Individual In-person, Phone	Psychologist; none	Minimal Participants met with a psychologist on 2 occasions: at 34-38 weeks' gestation and 6 weeks postpartum. During these visits the psychologist discussed PPD symptoms with participants and offered referrals for mental health care. They also provided suitable referrals and clinical followup for all participants who reported symptoms of depression or anxiety or if the participant expressed interest in such a referral. Participants also were provided with printed educational

Intv Category	Author, Year	Group	Intv Name Detailed Description; Components	Intv Duration # of sessions; Session length; Total min	Intv Setting; Format; Delivery	Provider Description; PC team involvement	CG Category/ Description
			were also provided with, 1) supportive psychological interviewing that encouraged reflection on their own childhood and how it will inform the development of their parental identity, 2) psychoeducation about the postpartum period (e.g., hormone levels, baby blues, etc.); 3) various mindfulness techniques aimed at helping them to cope better when their babies are distressed and/or unsoothable and aiding them to return to sleep after tending to babies during the nighttime. In the first visit participants were given a carrier and a swaddling blanket to use with their babies.				materials about the symptoms of PPD and supportive services in the community.
Supplements	Llorente, 2003 ⁵¹	IG1	DHA Supplementation Women received an algae-derived triglyceride capsule that provided approximately 200 mg of DHA per day. Administration started within a week of delivery.	16 wks NA sessions; NA Total min: NA	Other Medical Individual Pharm	NR; none	Placebo Placebo capsule to begin within one week of delivery
Supplements	Mozurk- ewich, 2013 ⁵⁰	IG1	EPA-rich fish oil Women received EPA-rich fish oil capsules (1060 mg EPA plus 274 mg DHA). They received 2 large EPA-rich fish oil capsules and 4 small placebo capsules formulated to appear identical to the DHA-rich fish oil capsules daily. They received a 3 month supply at each study visit, with visits at baseline (12-20 weeks' gestation), 26-28 weeks' gestation, 34-36 weeks' gestation, and 6 weeks' postpartum. Participants who scored at or above 20 on the BDI or who met criteria for MDD at any time were referred for appropriate management with a mental health provider.	32 wks 4 (individual) sessions; NR Total min: NR	OB-GYN Individual Pharm	OB-GYN; none	Placebo Women received soy oil placebo capsules. They received 2 large and 4 small placebo capsules per day. They received a 3 month supply at each study visit, with visits at baseline (12-20 weeks' gestation), 26-28 weeks' gestation, 34-36 weeks' gestation, and 6

Intv Category	Author, Year	Group	Intv Name Detailed Description; Components	Intv Duration # of sessions; Session length; Total min	Intv Setting; Format; Delivery	Provider Description; PC team involvement	CG Category/ Description
							weeks' postpartum. Participants who scored at or above 20 on the BDI or who met criteria for MDD at any time were referred for appropriate management with a mental health provider.
Supplements	Mozurk- ewich, 2013 ⁵⁰	IG2	DHA-rich fish oil Women received DHA-rich fish oil capsules (900 mg DHA plus 180 mg EPA). They received 2 large placebo capsules formulated to appear identical to the EPA-rich fish oil capsules and 4 small DHA-rich fish oil capsules daily. They received a 3 month supply at each study visit, with visits at baseline (12-20 weeks' gestation), 26-28 weeks' gestation, 34-36 weeks' gestation, and 6 weeks' postpartum. Participants who scored at or above 20 on the BDI or who met criteria for MDD at any time were referred for appropriate management with a mental health provider.	32 wks 4 (individual) sessions; NR Total min: NR	OB-GYN Individual Pharm	OB-GYN; none	Placebo Women received soy oil placebo capsules. They received 2 large and 4 small placebo capsules per day. They received a 3 month supply at each study visit, with visits at baseline (12-20 weeks' gestation), 26-28 weeks' gestation, 34-36 weeks' gestation, and 6 weeks' postpartum. Participants who scored at or above 20 on the BDI or who met criteria for MDD at any time were referred for appropriate management with a mental health provider.

Intv Category	Author,	Telephone-based peer support "Mothers Helping Mothers with Depression." Mothers were pai peer volunteer, based on reside availability. Peer support was of specific type of social support to incorporates informational, apper (feedback), and emotional assi Peer volunteers also had a list professional services available Peer volunteers met the follow selection criteria: history of and from PPD, desire to help new re and completion of a 4-hour trai session. Peer volunteers were within 1 to 2 days of a participal enrollment and provided with helphone number and address volunteers were asked to conta mother within 48 hours and as thereafter as the individual mot necessary. To individualize the intervention to each mother's s needs and to give credibility to volunteers' experiential knowle contact frequency was not stare Peer telephone support Women allocated to the interve had access to all standard post care in addition to being match	Intv Name	Intv Duration # of sessions; Session length;	Intv Setting; Format;	Provider Description; PC	CG Category/
	rear		Detailed Description; Components	Total min	Delivery	Volunteer peers; experienced mothers with hx of PPD; none Peer volunteer; none Usual care Standard community postpartum Usual care Access to s community postpartum which could included, if available, the mother prosseeking the from public nurses, phy	Description
Support	Dennis, 2003 ¹⁰⁵	IG1	"Mothers Helping Mothers with Postpartum Depression." Mothers were paired with a peer volunteer, based on residency and availability. Peer support was defined as a specific type of social support that incorporates informational, appraisal (feedback), and emotional assistance. Peer volunteers also had a list of professional services available for referral. Peer volunteers met the following selection criteria: history of and recovery from PPD, desire to help new mothers, and completion of a 4-hour training session. Peer volunteers were contacted within 1 to 2 days of a participant's enrollment and provided with her telephone number and address. Peer volunteers were asked to contact the new mother within 48 hours and as frequently thereafter as the individual mother deemed necessary. To individualize the intervention to each mother's specific needs and to give credibility to the peer volunteers' experiential knowledge, contact frequency was not standardized.	8 wks Avg 5 sessions; Avg 34.4 (SD 20) min, range 6-90 Total min: 172	Home Individual Phone	experienced mothers with hx	Standard community postpartum care
Support	Dennis, 2009 ⁷⁷	IG1	Peer telephone support Women allocated to the intervention group had access to all standard postpartum care in addition to being matched with a peer volunteer. Peer volunteers were recruited from all health regions and the number recruited was based on region size and ranged from 12 to 66. Peers were women from the community who volunteered and met the selection criteria: ability to speak and understand English and self reported history of and recovery from postnatal depression, and attended	12 wks 9 (mean) sessions; 14 (mean) min Total min: 126	Community Individual Phone	·	Access to standard community postpartum care, which could have

Intv Category	Author, Year	Group	Intv Name	Intv Duration # of sessions; Session length;	Intv Setting; Format;	Provider Description; PC team	CG Category/ Description
			4hr training. The volunteer coordinator matched participants and peer volunteers based on residency and ethnicity if the mother desired. Telephone contact was to be initiated in the 48-72 hours after trial randomisation. The peer volunteers were requested to make a minimum of four contacts and then to interact as deemed necessary. Each peer volunteer who actively participated in the trial and was	Total min	Delivery	involvement	community resources, including drop-in centres
			matched with a participant (n=175) on average supported two women (mean 1.97, SD 1.50), with a range from one to seven.				
Support	Kenyon, 2016 ⁶⁸	IG1	Maternity care plus Pregnancy Outreach Workers Lay pregnancy outreach workers (POWs) were integrated into standard midwifery teams and provided individual case management including home visits. Objectives of case management during pregnancy were to encourage women to attend antenatal appointments, make healthy lifestyle choices, to provide social/emotional support, and help ensure benefits, housing difficulties, and mental health problem were managed. In the postnatal period (to 6 weeks postpartum) POWs provided breast feeding and infant care advice. Enhanced Referral, Home Visit	33 wks NR sessions; NR Total min: NR	Home Individual In-person, Phone, Email or Text	Lay outreach workers; none	Usual care Standard UK maternity care included provision for referring women with social risk factors to specialist midwives or directing them to other agencies.
Support	Morrell, 2000 ⁸²	IG1	Postnatal Support Visits The planned postnatal intervention aimed to help women rest and recover after childbirth. Support workers aimed to provide effective practical and emotional	4 wks 10 (individual) sessions;180 min Total min: 1800	Home Individual In-person	Midwives; none	All women in the trial were offered postnatal care at home by

Intv Category	Author, Year	Group	Intv Name Detailed Description; Components	Intv Duration # of sessions; Session length; Total min	Intv Setting; Format; Delivery	Provider Description; PC team involvement	CG Category/ Description
			support, including helping the mother gain confidence in caring for her baby and reinforcing midwifery advice on infant feeding. All women in the trial were offered postnatal care at home by community midwives. The intervention group were also offered 10 visits from a support worker for up to three hours per day in the first 28 postnatal days. Home Visit				community midwives
Support	Reid, 2002 ¹⁰⁶	IG1	Group Women received an invitation to attend a support group. The groups were run on a weekly basis in six central locations in each health board. The premise of the group work was that the agenda of the groups should be drawn up with the attendees; pilot sessions indicated that topics tended to centre on those associated with the baby; however, women were also encouraged to talk about issues that related to their own health and wellbeing. Feedback from the group facilitators (the subject of a further paper) suggests that they did so. Facilitators ran each group for a two hour period. Women were encouraged to attend with a colourful invitation with the date and venue of their nearest group; this was resent to inform them of the date of the next group session in their locality. Half of the women also received a self-help manual ("pack"), as did half of the control group women. Women did not receive any additional incentives relating to the self-help manual.	26 wks Mode=0, Most attended 3+ sessions if attended any sessions; 120 min Total min: NR	Community, Home Group In-person, Print	Midwives; none	Minimal Half were usual care only, half received a mailed self-help manual ("pack"), which provided supportive information and advice geared to new mother and baby (mother's health, sleep and support needs, baby crying etc.). The packs were devised in collaboration with women and piloted with multiethnic and social class readerships in mind. Information is presented in a 'woman- friendly' format with illustrations, quizzes and so on.

Intv Category	Author, Year	Group	Intv Name Detailed Description; Components	Intv Duration # of sessions; Session length; Total min	Intv Setting; Format; Delivery	Provider Description; PC team involvement	CG Category/ Description
Support	Stamp, 1995 ¹⁰⁷	IG1	Non-directive support group The intervention group received two special antenatal groups (32 and 36 weeks' gestation) and a postnatal group (6 weeks postpartum). The groups included a practical and emotional emphasis on planning for and expectations of life changes precipitated by the arrival of a new baby. A nondirective, practical, and supportive approach was used, acknowledging the abilities and resourcefulness of the women themselves. Its focus was on access to information, preparation and support, the extension and development of women's existing networks, and goal setting. Emphasis was given to the context in which the birth would occur in women's lives, and ample time was scheduled for women to talk, if they wished to, about their individual circumstances. Women were given simple suggestions to reduce stress after the birth of the baby, including to ignore unwanted advice, obtain support from one or two trusted people, form a relationship with supportive professionals, and keep the list of resources and goals in an obvious place. The six-week group was structured as a time for women to tell their birth stories, talk about the impact of a new baby on their lives, and if resources had been used, discuss what had worked and what had not. This was a time for mutual support, the educator's role being to facilitate and listen but not to offer advice unless it was directly sought. Group size was limited to 10 persons, including partners, who were encouraged to set goals with specific ideas of how they could be supportive. The groups were in addition	14 wks 3 (group) sessions; NR Total min: NR	Other Medical Group In-person	Midwife educator; none	Usual care Routine care: antenatal classes and a videotape with information about postnatal depression at 6 weeks' postpartum.

Intv Category	Author, Year	Group	Intv Name Detailed Description; Components	Intv Duration # of sessions; Session length; Total min	Intv Setting; Format; Delivery	Provider Description; PC team involvement	CG Category/ Description
			to the antenatal classes offered by the hospital, which at the time did not include specific information about postnatal depression until six weeks' postpartum, when a videotape was shown.				
Support	Wiggins, 2004 ⁶⁷	IG1	Support Health Visitor (SHV) The support health visitor (SHV) intervention consisted of the offer of a year of monthly supportive listening visits to take place in the woman's home, beginning when the baby was about 10 weeks old. The SHVs' primary focus was on the woman rather than her child; listening to her requests and responding to her needs rather than addressing a predetermined agenda. The SHVs also provided practical support and information on request. Interpreters were available to the SHVs when making home visits.	52 wks 0-22 (individual) sessions; Most visits 30 to 120	Home Individual In-person	Health Visitor; none	Usual care Routine NHS health visiting services were available to women in the control group and both intervention arms.
Support	Wiggins, 2004 ⁶⁷	IG2	Community Support Group (CGS) The community group support (CGS) intervention entailed being assigned to one of eight community groups that offered services for mothers with children less than 5 years in the study area. The groups offered a combination of services: drop in sessions, home visiting, and/or telephone support. They made their standard package of services available to study women for one year. Groups in the CGS arm of the trial used whatever interpreting services were a normal part of their support; they were not provided with additional interpreting resources as part of their trial participation.	Avg 4.0 (home visit), 4.5 (dropin), 1.3 (phone) sessions; Avg 114 (home visit), 128 (drop-in), 10 (phone) min Total min: 90	Community Group In-person, Phone	NA; none	Usual care Routine NHS health visiting services were available to women in the control group and both intervention arms.
Yoga	Davis, 2015 ¹¹⁰	IG1	Yoga	8 wks	Community, Home	Prenatal yoga instructor; none	Usual care

Intv Category	Author, Year	Group	Intv Name Detailed Description; Components	Intv Duration # of sessions; Session length; Total min	Intv Setting; Format; Delivery	Provider Description; PC team involvement	CG Category/ Description
			Participants participated in 8 consecutive 75 min weekly group yoga classes. Classes were offered one day per week and make up sessions were not available. Yoga instruction was based on the traditional Ashtanga Vinyasa system of yoga modified for pregnancy. Each class included a series of postures designed for pregnancy and included 5 minutes of introductory breathing practice, 10 min of synchronizing breath, gaze and movement, 20 min of synchronized seated postures, and 20 min of cool down and sitting. Participants received an antenatal yoga instructional video to use for home practice and were asked to record frequency and duration of yoga practice outside of classes provided in the study.	8 (group) sessions; 75 min Total min: 600	Individual, Group In-person, Video		Participants were told that there were no restrictions on seeking care for depression or anxiety outside of the study and were asked to provide information about any non-study treatment received.

Abbreviations: CBT = cognitive behavioral therapy; CG = control group; DHA = Docosahexaenoic acid; Edu = education; EG = experimental group; EPA = Eicosapentaenoic Acid; Gen = general; Hlth = health; IG = intervention group; Intv = intervention; IPT = interpersonal therapy; mgmt. = management; MH = mental health; min = minutes; NR = not reported; OB-GYN = obstetrics and gynecology; PC = primary care; PPD = postpartum depression; wks = weeks

Author, Year Quality	Outcome Category Description	Outcome Description	Group (Subgroup)	Timepoint	IG n/N (%)	CG n/N (%)	RR (95% CI)	Study- reported Measure	Result	p-value
Drugha	Depression prevalence	ICD-10 Depression diagnosis per SCAN	IG1	p13	3/94 (3.0)	6/96 (6.0)	0.51 (0.13 to 1.98)	OR	0.47 (0.11 to 1.96)*	0.3
Brugha, 2000 ⁵³	Above depression cut-off	EPDS ≥11	IG1	p13	15/94 (16.0)	18/96 (18.0)	0.85 (0.46 to 1.59)	OR	0.83 (0.39 to 1.79)*	0.64
Fair	Above depression cut-off	GHQ-D ≥2	IG1	p13	24/94 (26.0)	21/96 (22.0)	1.17 (0.7 to 1.95)	OR	1.19 (0.59 to 2.37)*	0.62
	General functioning	Many vs. few difficulties with ADL	IG1	p13	1/94 (1.1)	6/96 (6.3)	0.17 (0.02 to 1.39)	OR	0.16 (0.02 to 1.37)†	0.09
Brugha, 2011 ⁶⁶ Fair	Above depression cut-off	EPDS ≥12	IG1	p26	113/1474 (7.7)	83/767 (10.8)	0.71 (0.54 to 0.93)	OR	0.68 (0.5 to 0.93)*	-
	Depression prevalence	SCID (% depressed)	IG1	0	26/82 (31.7)	21/83 (25.3)	1.25 (0.77 to 2.04)	-	-	p>0.687
	Depression prevalence	SCID (% depressed)	IG1	p08	15/82 (18.3)	12/83 (14.5)	1.27 (0.63 to 2.54)	-	-	p>0.687
	Depression prevalence	SCID (% depressed)	IG1	p18	16/80 (20.0)	15/79 (19.0)	1.05 (0.56 to 1.98)	-	-	p>0.687
	Depression prevalence	SCID (% depressed)	IG1	p52	10/75 (13.3)	11/76 (14.5)	0.92 (0.42 to 2.04)	-	-	p>0.687
	Depression prevalence	SCID (% depressed)	IG1	p78	5/73 (6.8)	9/74 (12.2)	0.56 (0.2 to 1.6)	-	-	p>0.687
Cooper, 2015 ⁹⁵	Child development (physical, social, emotional, behavioral)	Behavior Problems	IG1	p08	45/82 (56.3)	39/83 (48.8)	1.17 (0.86 to 1.58)	-	-	>0.570
Fair	Child development (physical, social, emotional, behavioral)	Behavior Problems	IG1	p18	28/80 (35.4)	31/79 (40.3)	0.89 (0.59 to 1.34)	-	-	>0.570
	Child development (physical, social, emotional, behavioral)	Behavior Problems	IG1	p52	23/75 (32.9)	32/76 (45.1)	0.73 (0.47 to 1.12)	-	-	>0.570
	Attachment/ bonding	Relationship Problems	IG1	p08	22/82 (32.3)	32/83 (42.7)	0.7 (0.44 to 1.09)	-	-	0.131
	Attachment/ bonding	Relationship Problems	IG1	p18	24/80 (32.4)	33/79 (44.0)	0.72 (0.47 to 1.1)	-	-	0.131

Author, Year Quality	Outcome Category Description	Outcome Description	Group (Subgroup)	Timepoint	IG n/N (%)	CG n/N (%)	RR (95% CI)	Study- reported Measure	Result	p-value
	Attachment/ bonding	Relationship Problems	IG1	p52	20/75 (28.6)	21/76 (30.9)	0.97 (0.57 to 1.63)	-	-	0.131
	Above depression cut-off	EPDS >12	IG1	p14	2/20 (10.0)	9/22 (40.9)	0.24 (0.06 to 1)	OR	6.23 (1.15 to 33.77)†	0.02
Dennis, 2003 ¹⁰⁵	Above depression cut-off	EPDS >12	IG1	p18	3/20 (15.0)	11/22 (52.4)	0.3 (0.1 to 0.92)	OR	6.23 (1.4 to 27.84)†	0.01
Fair	Above depression cut-off	EPDS >9	IG1	p14	9/20 (45.0)	16/22 (72.7)	0.62 (0.36 to 1.07)	OR	3.26 (0.9 to 11.81)‡	0.06
	Above depression cut-off	EPDS >9	IG1	p18	7/20 (35.0)	16/22 (76.2)	0.48 (0.25 to 0.92)	OR	5.94 (1.52 to 23.18)‡	0.008
Di Blasio, 2015 ¹¹²	Above depression cut-off	BDI-II 13-28	IG1	p13	5/57 (8.8)	9/56 (16.0)	0.55 (0.2 to 1.53)	-	-	-
Fair	PTSD scale score	PPQ >6	IG1	p13	6/57 (10.5)	17/56 (30.0)	0.35 (0.15 to 0.81)	-	-	-
Dimidjian, 2016 ⁹⁰ Fair	Depression incidence	Onset of depression	IG1	p26	8/43 (18.4)	22/43 (50.2)	0.36 (0.18 to 0.72)	HR	3.87 (1.39 to 10.76)*	0.008
Dugravier, 2013 ⁷² Fair	Above depression cut-off	EPDS Score >10	IG1	0	78/184 (42.4)	86/183 (47.0)	0.9 (0.72 to 1.13)	-	-	-
Fisher	Mental Health prevalence	DSM IV diagnosis of depressive, anxiety, or adjustment disorders prior 30 days	IG1	p26	18/187 (9.7)	16/177 (9.3)	1.06 (0.56 to 2.02)	OR	0.78 (0.38 to 1.63)*	,
Fisher, 2016 ⁸⁰	Depression prevalence	DSM IV diagnosis of MDD (only) in prior 30 days	IG1	p26	1/185 (0.5)	1/173 (0.6)	NR	NR	NR	NR
Good	Breastfeeding	Breastfeeding in prior 24hr	IG1	p26	121/187 (63.0)	114/177 (64.0)	1 (0.86 to 1.17)	OR	1.05 (0.66 to 1.68)*	-
	Child development (physical, social, emotional, behavioral)	Unsettled infant behavior	IG1	p26	92/187 (49.7)	87/177 (50.6)	1 (0.81 to 1.23)	OR	0.91 (0.6 to 1.39)*	-

Author, Year Quality	Outcome Category Description	Outcome Description	Group (Subgroup)	Timepoint	IG n/N (%)	CG n/N (%)	RR (95% CI)	Study- reported Measure	Result	p-value
Fontein- Kuipers, 2016 ⁷⁴	Above depression cut-off	EPDS ≥10	IG1	g37	14/218 (6.4)	42/215 (19.5)	0.33 (0.19 to 0.58)	-	-	-
Gorman, 1997 ⁸¹	Depression prevalence	Major depression prevalence	IG1	p04	0/20 (0.0)	5/20 (25.0)	0.09 (0.01 to 1.54)	-	-	-
Fair	Depression prevalence	Major depression prevalence	IG1	p26	3/20 (15.0)	4/17 (23.5)	0.64 (0.17 to 2.46)	-	-	-
Heh, 2003 ¹⁰² Fair	Above depression cut-off	EPDS ≥10	IG1	p13	14/35 (40.0)	24/35 (68.6)	0.58 (0.37 to 0.93)	-	-	0.02‡
Hiscock, 2014 ⁷⁸	Above depression cut-off	EPDS >9	IG1	p17	67/293 (22.9)	54/292 (18.5)	1.24 (0.9 to 1.7)	OR	1.48 (0.97 to 2.27)*	0.07
Fair	Above depression cut-off	EPDS >9	IG1	p26	31/392 (7.9)	51/395 (12.9)	0.61 (0.4 to 0.94)	OR	0.57 (0.34 to 0.94)*	0.03
	Above depression cut-off	EDPS ≥10	IG1	p03	20/227 (8.8)	37/242 (15.3)	0.58 (0.35 to 0.96)	-	-	0.03‡
	Above depression cut-off	EDPS ≥10	IG1	p13	20/237 (8.4)	32/242 (13.2)	0.64 (0.38 to 1.08)	-	-	0.09‡
Howell, 2012 ⁷⁵	Above depression cut-off	EDPS ≥10	IG1	p26	19/214 (8.9)	29/209 (13.7)	0.64 (0.37 to 1.1)	OR	0.67 (0.47 to 0.97)‡	0.11
Fair	Above depression cut-off	EDPS ≥10	IG1 (Other)	p03	./. (7.1)	./. (14.4)	(to)	OR	0.37 (0.17 to 0.79)*	
	Above depression cut-off	EDPS ≥10	IG1 (Other)	p13	./. (6.3)	./. (11.4)	(to)	OR	0.45 (0.21 to 0.92)*	
	Above depression cut-off	EDPS ≥10	IG1 (Other)	p26	(7.5)	(13.1)	(to)	OR	0.51 (0.24 to 1.07)*	
	Above depression cut-off	EPDS ≥10	IG1	p03	15/249 (6.0)	14/251 (5.6)	1.08 (0.53 to 2.19)	-	-	0.83‡
Howell, 2014 ⁷⁶	Above depression cut-off	EPDS ≥10	IG1	p13	12/235 (5.1)	15/232 (6.5)	0.79 (0.38 to 1.65)	-	-	0.53‡
Fair	Above depression cut-off	EPDS ≥10	IG1	p26	8/230 (3.5)	11/238 (4.6)	0.75 (0.31 to 1.84)	OR	0.97 (0.59 to 1.61)*	
	Above depression cut-off	EPDS ≥10	IG1 (Other)	p26	-	-	-	-	-	>0.05
Kenyon, 2016 ⁶⁸	Above depression cut-off	EPDS ≥13	IG1 (≥2 social risk factors)	p08	48/361 (13.0)	63/360 (18.0)	0.76 (0.54 to 1.07)	RR	0.76 (0.54 to 1.07)‡	0.12

Author, Year Quality	Outcome Category Description	Outcome Description	Group (Subgroup)	Timepoint	IG n/N (%)	CG n/N (%)	RR (95% CI)	Study- reported Measure	Result	p-value
Good	Above depression cut-off	EPDS ≥13	IG1 (1 social risk factor)	p08	13/128 (10.0)	24/159 (15.0)	0.67 (0.36 to 1.27)	RR	0.67 (0.36 to 1.27)‡	0.21
	Above depression cut-off	EPDS ≥13	IG1	p08	61/489 (12.0)	87/519 (17.0)	0.74 (0.55 to 1.01)	RR	0.74 (0.55 to 1.01)‡	0.05
	Healthcare use	≥10 antenatal contacts	IG1	p08	322/599 (54.3)	320/604 (53.5)	1.01 (0.91 to 1.13)	RR	1.01 (0.91 to 1.13)‡	0.78
	Breastfeeding	Exclusively breastfeeding	IG1	p06	110/600 (18.0)	303/619 (50.0)	0.37 (0.31 to 0.45)	-	-	-
	Breastfeeding	Initiation of breastfeeding	IG1	р0	300/595 (51.0)	302/615 (49.0)	1.03 (0.92 to 1.15)	-	-	0.65
	Low birth Weight	Birth weight ≤10th centile	IG1	р0	127/604 (21.0)	141/616 (23.0)	0.92 (0.74 to 1.14)	RR	0.92 (0.74 to 1.14)‡	0.43
	Preterm birth	Preterm birth before 34 weeks	IG1	р0	20/604 (3.0)	19/616 (3.0)	1.07 (0.58 to 1.99)	RR	1.07 (0.58 to 1.99)‡	0.82
	NICU	Admission to NICU	IG1	р0	77/604 (13.0)	81/616 (13.0)	0.97 (0.72 to 1.3)	RR	0.97 (0.72 to 1.3)	0.83
	Other Maternal pregnancy outcomes	Postpartum hemorrhage	IG1	р0	137/596 (23.0)	162/610 (27.0)	0.87 (0.71 to 1.05)	-	-	0.15‡
	Other fetal/neonatal harms	Perinatal mortality	IG1	р0	6/604 (1.0)	3/616 (0.5)	2.04 (0.51 to 8.12)	RR	2.04 (0.51 to 8.12)‡	0.3
Kozinsky, 2012 ⁹³ Fair	Above depression cut-off	LQ ≥12	IG1	p06	54/609 (8.9)	77/829 (9.3)	0.95 (0.69 to 1.33)	-	-	-
	Depression incidence	MDE	IG1	p52	6/77 (7.8)	7/73 (9.6)	0.81 (0.29 to 2.3)	-	-	-
	Depression prevalence	MDE	IG1	g32	0/94 (0.0)	3/92 (3.3)	0.14 (0.01 to 2.67)	-	-	-
Le, 2011 ⁸⁴	Depression prevalence	MDE	IG1	p06	1/89 (1.1)	2/91 (2.2)	0.51 (0.05 to 5.54)	-	-	-
Fair	Depression prevalence	MDE	IG1	p17	1/87 (1.1)	1/87 (1.1)	1 (0.06 to 15.73)	-	-	-
ı alı	Depression prevalence	MDE	IG1	p52	1/77 (1.3)	1/73 (1.4)	0.95 (0.06 to 14.88)	-	-	-
	Above depression cut-off	BDI ≥20	IG1	0	28/112 (25.0)	25/105 (24.0)	1.05 (0.66 to 1.68)	-	-	-
	Above depression cut-off	BDI ≥20	IG1	g32	9/94 (10.0)	16/92 (18.0)	0.55 (0.26 to 1.18)	OR	0.36 (NR)*	0.06

Author, Year Quality	Outcome Category Description	Outcome Description	Group (Subgroup)	Timepoint	IG n/N (%)	CG n/N (%)	RR (95% CI)	Study- reported Measure	Result	p-value
	Above depression cut-off	BDI ≥20	IG1	p17	10/87 (12.0)	8/87 (9.0)	1.25 (0.52 to 3.02)	OR	1.3 (NR)*	0.62
	Above depression cut-off	BDI ≥20	IG1	p52	4/77 (5.0)	2/73 (3.0)	1.9 (0.36 to 10.04)	OR	2.32 (NR)*	0.4
Leung,	Above depression cut-off	EPDS >12	IG1	0	32/78 (41.0)	23/78 (29.5)	1.39 (0.9 to 2.15)	-	1	0.37
2012 ⁹⁴ \	Above depression cut-off	EPDS >12	IG1	g24	28/78 (35.9)	27/78 (34.6)	1.04 (0.68 to 1.59)	-	-	-
Fair	Above depression cut-off	EPDS >12	IG1	p06	25/78 (32.1)	24/78 (30.8)	1.04 (0.66 to 1.66)	-	1	-
Llorente, 2003 ⁵¹	Depression incidence	SCID-CV	IG1	p78	4/23 (17.4)	3/22 (13.6)	1.28 (0.32 to 5.06)	-	-	-
Fair	Withdrawal due to adverse effects	Withdrawal due to adverse effects	IG1	p17	0/51 (0.0)	0/50 (0.0)	(to)	-	-	-
MacArthur, 2002 ⁷³ Fair	Above depression cut-off	EPDS ≥13	IG1	p17	156/1087 (14.4)	208/977 (21.3)	0.67 (0.56 to 0.81)	OR	0.47 (0.31 to 0.76)*	-
Maimburg, 2015 ¹⁰⁴ Good	Above depression cut-off	EPDS ≥12	IG1	p06	39/543 (7.2)	42/526 (8.0)	0.9 (0.59 to 1.37)	OR	0.89 (0.57 to 1.4)	-
	Above depression cut-off	BDI-II ≥14	IG1	p12	6/47 (12.8)	16/42 (38.1)	0.34 (0.14 to 0.78)	-	-	<0.05
		DASS stress ≥15	IG1	0	25/71 (35.2)	21/72 (29.2)	1.21 (0.75 to 1.95)	-	-	-
Milgrom, 2011 ⁹⁷	Stress	DASS stress ≥15	IG1	p12	5/47 (10.6)	13/42 (31.0)	0.34 (0.13 to 0.88)	-	-	<0.05
Fair		PSI ≥260	IG1	p12	3/45 (6.7)	11/39 (28.2)	0.24 (0.07 to 0.79)	-	-	<0.05
	Anxiety scale	DASS anxiety ≥8	IG1	0	29/71 (40.8)	23/72 (31.9)	1.28 (0.82 to 1.98)	-	-	-
	score	DASS anxiety 26	IG1	p12	3/47 (6.4)	11/42 (26.2)	0.24 (0.07 to 0.81)	-	-	<0.05
Morrell,	Healthcare use	Use of A&E services (infant)	IG1	p06	17/278 (6.1)	19/261 (7.3)	0.84 (0.45 to 1.58)	-	-	0.59
200082	Healthcare use	Use of A&E services (infant)	IG1	p26	32/259 (12.4)	30/229 (13.1)	0.94 (0.59 to 1.5)	-	-	0.81
Fair	Healthcare use	Use of A&E services (mother)	IG1	p06	6/279 (2.2)	6/262 (2.3)	0.94 (0.31 to 2.88)	-	-	0.91

Author, Year Quality	Outcome Category Description	Outcome Description	Group (Subgroup)	Timepoint	IG n/N (%)	CG n/N (%)	RR (95% CI)	Study- reported Measure	Result	p-value
-	Healthcare use	Use of A&E services (mother)	IG1	p26	8/229 (3.5)	8/229 (3.5)	1 (0.38 to 2.62)	-	-	0.17
	Healthcare use	Use of inpatient services (infant)	IG1	p06	13/210 (6.2)	8/191 (4.2)	1.48 (0.63 to 3.49)	-	•	0.37
	Healthcare use	Use of inpatient services (infant)	IG1	p26	17/260 (6.5)	19/233 (8.2)	0.8 (0.43 to 1.51)	-	-	0.49
	Breastfeeding	Exclusive breastfeeding	IG1	p06	87/280 (31.1)	72/268 (26.9)	1.16 (0.89 to 1.51)	-	-	0.55
	Breastfeeding	Exclusive breastfeeding	IG1	p26	33/260 (12.7)	28/233 (12.0)	1.06 (0.66 to 1.69)	-	-	0.86
	Depression incidence	% with MDD	IG1	g26	4/39 (10.0)	0/41 (0.0)	9.45 (0.53 to 169.95)	-	-	>0.16†
	Depression incidence	% with MDD	IG1	g34	2/39 (5.0)	3/41 (7.0)	0.7 (0.12 to 3.97)	-	-	-
	Depression incidence	% with MDD	IG1	p06	3/39 (7.7)	2/41 (4.9)	1.58 (0.28 to 8.94)	-	-	> 0.16†
	Depression incidence	% with MDD	IG2	g26	4/38 (11.0)	0/41 (0.0)	9.69 (0.54 to 174.23)	-	-	-
	Depression incidence	% with MDD	IG2	g34	4/38 (11.0)	3/41 (7.0)	1.44 (0.34 to 6.01)	-	-	-
	Depression incidence	% with MDD	IG2	p06	5/38 (13.2)	2/41 (4.9)	2.7 (0.56 to 13.09)	-	-	-
Mozurkewich,	Treatment for depression	% started antidepressant	IG1	p06	6/39 (15.4)	4/41 (9.7)	1.58 (0.48 to 5.17)	-	-	0.56†
2013 ⁵⁰	Treatment for depression	% started antidepressant	IG2	p06	7/38 (18.4)	4/41 (9.7)	1.89 (0.6 to 5.94)	-	-	-
Good	Gestational Diabetes/metabolic	Gestational diabetes incidence	IG1	p06	7/39 (17.9)	2/41 (4.9)	3.68 (0.81 to 16.64)	-	-	0.06†
	Gestational Diabetes/metabolic	Gestational diabetes incidence	IG2	p06	1/38 (2.6)	2/41 (4.9)	0.54 (0.05 to 5.71)	-	-	-
	Preeclampsia/ Gestational HTN	Gestational HTN or preeclampsia incidence	IG1	p06	8/39 (20.5)	5/41 (12.1)	1.68 (0.6 to 4.7)	-	-	0.12†
	Preeclampsia/ Gestational HTN	mpsia/ Gestational HTN		p06	2/38 (5.3)	5/41 (12.1)	0.43 (0.09 to 2.09)	-	-	-
	NICU	NICU Admission	IG1	p06	6/40 (15.0)	4/40 (10.0)	1.5 (0.46 to 4.91)	-	-	0.39†

Author, Year Quality	Outcome Category Description	Outcome Description	Group (Subgroup)	Timepoint	IG n/N (%)	CG n/N (%)	RR (95% CI)	Study- reported Measure	Result	p-value
	NICU	NICU Admission	IG2	p06	2/38 (5.3)	4/40 (10.0)	0.53 (0.1 to 2.71)	-	-	-
	Depression incidence	MDE incidence	IG1	p52	3/21 (14.3)	5/20 (25.0)	0.57 (0.16 to 2.08)	-	-	-
Munoz,	Depression prevalence	MDE prevalence	IG1	p04	0/21 (0.0)	0/20 (0.0)	(to)	-	-	-
200783	Depression prevalence	MDE prevalence	IG1	p13	2/21 (9.5)	0/20 (0.0)	4.77 (0.24 to 93.67)	-	-	-
Fair	Depression prevalence	MDE prevalence	IG1	p26	0/21 (0.0)	2/20 (10.0)	0.19 (0.01 to 3.75)	-	-	-
	Depression prevalence	MDE prevalence	IG1	p52	2/21 (9.5)	5/20 (25.0)	0.38 (0.08 to 1.74)	-	-	-
Norman, 2010 ¹⁰¹	Above depression cut-off	EPDS >13	IG1	0	14/62 (22.0)	12/73 (16.0)	1.37 (0.69 to 2.75)	-	-	-
Fair	Above depression cut-off	EPDS >13	IG1	p16	7/62 (11.0)	12/73 (16.0)	0.69 (0.29 to 1.64)	-	-	-
Ortiz Collado, 201489	Above depression cut-off	EPDS ≥12	IG1	p09	24/92 (34.3)	27/58 (45.5)	0.56 (0.36 to 0.87)	Effect Size	-	0.26
Fair	Preterm birth	Incidence of preterm birth	IG1	р0	3/69 (4.4)	13/58 (22.4)	0.19 (0.06 to 0.65)	-		0.0003
Perales, 2015 ¹⁰⁰	Above depression cut-off	CES-D ≥ 16	IG1	0	22/90 (24.4)	17/77 (22.1)	1.11 (0.64 to 1.93)	-	-	-
Good	Above depression cut-off	CES-D ≥ 16	IG1	g39	11/90 (12.2)	19/77 (24.7)	0.49 (0.25 to 0.97)	RR	0.49 (0.25 to 0.97)†	0.04
Phipps, 2013 ⁴¹ Good	Depression incidence	Incidence of PPD	IG1	p26	6/48 (12.5)	13/52 (25.0)	0.5 (0.21 to 1.21)	HR	0.44 (0.17 to 1.15)*	-
Priest, 2003 ¹¹¹	Depression incidence	Depression incidence	IG1	p52	./. (17.8)	./. (18.2)	0.99 (0.87 to 1.11)	RR	0.99 (0.87 to 1.11)	0.85
Fair	PTSD diagnosis	PTSD Diagnosis	IG1	p52	./. (0.6)	./. (0.8)	0.71 (0.23 to 2.23)	RR	0.71 (0.23 to 2.23)	0.58
D -: -I 0000106	Above depression cut-off	EPDS ≥12	IG1	p0	65/399 (16.3)	67/435 (15.4)	1.06 (0.77 to 1.45)	-	-	-
Reid, 2002 ¹⁰⁶	Above depression cut-off	EPDS ≥12	IG1	p13	55/344 (16.0)	46/388 (11.9)	1.35 (0.94 to 1.94)	OR	0.71 (0.28 to 1.13)	-
Fair	Above depression cut-off	EPDS ≥12	IG1	p26	49/339 (14.5)	46/370 (12.4)	1.16 (0.8 to 1.69)	OR	0.84 (0.41 to 1.27)	-
Small, 2000 ⁴⁴ Fair	Above depression cut-off	EPDS ≥13	IG1	p26	81/467 (17.3)	65/450 (14.4)	1.2 (0.89 to 1.62)	OR	1.24 (0.87 to 1.77)	-

Author, Year Quality	Outcome Category Description	Outcome Description	Group (Subgroup)	Timepoint	IG n/N (%)	CG n/N (%)	RR (95% CI)	Study- reported Measure	Result	p-value
Songoygard, 2012 ⁹⁹	Above depression cut-off	EPDS ≥ 10	IG1	p13	14/379 (3.7)	17/340 (5.0)	0.74 (0.37 to 1.48)	OR	0.73 (0.4 to 1.5)†	0.46
Fair	Above depression cut-off	EPDS ≥ 13	IG1	p13	4/379 (1.1)	8/340 (2.4)	0.45 (0.14 to 1.48)	OR	0.44 (0.1 to 1.5)†	0.25
	Above depression cut-off	EPDS >12	IG1	p06	8/64 (12.5)	11/64 (17.1)	0.73 (0.31 to 1.69)	OR	0.69 (0.23 to 2.03)	-
	Above depression cut-off	EPDS >12	IG1	p12	7/63 (11.1)	10/65 (15.4)	0.72 (0.29 to 1.78)	OR	0.69 (0.22 to 2.14)	-
Stamp, 1995 ¹⁰⁷	Above depression cut-off	EPDS >12	IG1	p26	9/60 (15.0)	6/61 (9.8)	1.52 (0.58 to 4.02)	OR	1.62 (0.47 to 5.91)	-
Fair	Above depression cut-off	EPDS >9	IG1	p06	22/64 (34.4)	22/64 (34.4)	1 (0.62 to 1.61)	OR	1 (0.45 to 2.21)	-
	Above depression cut-off	EPDS >9	IG1	p12	14/63 (22.2)	17/65 (26.2)	0.85 (0.46 to 1.57)	-	-	-
	Above depression cut-off	EPDS >9	IG1	p26	14/60 (23.3)	10/61 (16.4)	1.42 (0.69 to 2.95)	OR	1.55 (0.58 to 4.22)	-
Tandon, 2011 ⁷⁹ Fair	Depression incidence	Major depressive disorder	IG1	p32	3/32 (9.4)	9/27 (33.3)	0.28 (0.08 to 0.94)	-	-	<0.05
Tandon, 2014 ³⁸ Fair	Depression incidence	Depressive episode	IG1	p40	6/41 (14.6)	11/34 (32.4)	0.45 (0.19 to 1.1)	Effect Size	0.21 (NR)‡	0.07
	Above depression cut-off	EPDS ≥12	IG1	p61	38/149 (25.5)	90/303 (29.7)	0.86 (0.62 to 1.19)	RR	0.86 (0.62 to 1.19)	-
	Above depression cut-off	EPDS ≥12	IG2	p61	43/155 (27.7)	90/303 (29.7)	0.93 (0.69 to 1.27)	RR	0.93 (0.69 to 1.27)	-
	Above depression cut-off	GHQ ≥12	IG1	p87	70/136 (51.5)	145/270 (53.7)	0.96 (0.79 to 1.17)	RR	0.96 (0.79 to 1.17)	-
Wiggins, 2004 ⁶⁷	Above depression cut-off	GHQ ≥12	IG2	p87	77/143 (53.8)	145/270 (53.7)	1 (0.83 to 1.21)	RR	1 (0.83 to 1.21)	-
Good	Social support	DUFSS ≥19	IG1	p87	54/132 (40.9)	122/273 (44.7)	0.92 (0.72 to 1.17)	RR	0.92 (0.72 to 1.17)	-
	Social support	DUFSS ≥19	IG2	p87	68/145 (46.9)	122/273 (44.7)	1.05 (0.84 to 1.3)	RR	1.05 (0.84 to 1.3)	-
	Social support	Partner rarely or never gives support (score ≤12)	IG1	p61	14/132 (10.6)	38/267 (14.2)	0.75 (0.42 to 1.33)	RR	0.75 (0.42 to 1.33)	-

Author, Year Quality	Outcome Category Description	Outcome Description	Group (Subgroup)	Timepoint	IG n/N (%)	CG n/N (%)	RR (95% CI)	Study- reported Measure	Result	p-value
	Social support	Partner rarely or never gives support (score ≤12)	IG2	p61	15/133 (11.3)	38/267 (14.2)	0.79 (0.45 to 1.39)	RR	0.79 (0.45 to 1.39)	-
	Healthcare use	Any health service use in previous month (maternal)	IG1	p61	87/165 (52.7)	175/326 (53.7)	0.99 (0.83 to 1.18)	RR	0.99 (0.83 to 1.18)	-
	Healthcare use	Any health service use in previous month (maternal)	IG1	p87	77/145 (53.1)	155/298 (52.0)	1.02 (0.85 to 1.23)	RR	1.02 (0.85 to 1.23)	-
	Healthcare use	Any health service use in previous month (maternal)	IG2	p61	84/162 (51.6)	175/326 (53.7)	0.96 (0.8 to 1.15)	RR	0.96 (0.8 to 1.15)	-
	Healthcare use	Any health service use in previous month (maternal)	IG2	p87	94/158 (59.5)	155/298 (52.0)	1.14 (0.97 to 1.35)	RR	1.14 (0.97 to 1.35)	-
	Healthcare use	Any medication use in past week (maternal)	IG1	p61	88/164 (53.7)	176/324 (54.3)	0.99 (0.83 to 1.18)	RR	0.99 (0.83 to 1.18)	-
	Healthcare use	Any medication use in past week (maternal)	IG1	p87	82/145 (56.6)	166/298 (55.7)	1.02 (0.85 to 1.21)	RR	1.02 (0.85 to 1.21)	-
	Healthcare use	Any medication use in past week (maternal)	IG2	p61	87/163 (53.4)	176/324 (54.3)	0.98 (0.81 to 1.12)	RR	0.98 (0.81 to 1.12)	-
	Healthcare use	Any medication use in past week (maternal)	IG2	p87	91/158 (57.6)	166/298 (55.7)	1.03 (0.87 to 1.22)	RR	1.03 (0.87 to 1.22)	-
	Healthcare use	Any medication use in the past week (infant)	IG1	p61	109/165 (66.1)	203/328 (61.9)	1.07 (0.93 to 1.23)	RR	1.07 (0.93 to 1.23)	-
	Healthcare use	Any medication use in the past week (infant)	IG1	p87	89/145 (61.4)	186/298 (62.4)	0.98 (0.84 to 1.15)	RR	0.98 (0.84 to 1.15)	-
	Healthcare use	Any medication use in the past week (infant)	IG2	p61	107/164 (65.2)	203/328 (61.9)	1.05 (0.92 to 1.21)	RR	1.05 (0.92 to 1.21)	-

Author, Year Quality	Outcome Category Description	Outcome Description	Group (Subgroup)	Timepoint	IG n/N (%)	CG n/N (%)	RR (95% CI)	Study- reported Measure	Result	p-value
	Healthcare use	Any medication use in the past week (infant)	IG2	p87	101/158 (63.9)	186/298 (62.4)	1.02 (0.88 to 1.19)	RR	1.02 (0.88 to 1.19)	-
	Healthcare use	Infant A&E visits	IG1	p61	45/159 (28.9)	83/312 (26.6)	1.09 (0.8 to 1.48)	RR	1.09 (0.8 to 1.48)	-
	Healthcare use	Infant A&E visits	IG1	p87	28/144 (19.4)	52/296 (17.6)	1.03 (0.68 to 1.54)	RR	1.03 (0.68 to 1.54)	-
	Healthcare use	Infant A&E visits	IG2	p61	40/150 (26.7)	83/312 (26.6)	1 (0.73 to 1.38)	RR	1 (0.73 to 1.38)	-
	Healthcare use	Infant A&E visits	IG2	p87	35/157 (22.3)	52/296 (17.6)	1.17 (0.8 to 1.7)	RR	1.17 (0.8 to 1.7)	-
	Healthcare use	Infant injury requiring medical attention in past 6 months	IG1	p61	24/164 (14.6)	48/326 (14.7)	0.99 (0.63 to 1.56)	RR	0.99 (0.63 to 1.56)	-
	Healthcare use	Infant injury requiring medical attention in past 6 months	IG1	p87	12/145 (8.3)	27/295 (9.2)	0.9 (0.47 to 1.73)	RR	0.9 (0.47 to 1.73)	-
	Healthcare use	Infant injury requiring medical attention in past 6 months	IG2	p61	19/161 (11.8)	48/326 (14.7)	0.8 (0.49 to 1.32)	RR	0.8 (0.49 to 1.32)	-
	Healthcare use	Infant injury requiring medical attention in past 6 months	IG2	p87	14/156 (9.0)	27/295 (9.2)	0.98 (0.53 to 1.81)	RR	0.98 (0.53 to 1.81)	-
	Healthcare use	Infant overnight hospital stay	IG1	p61	13/164 (7.9)	19/326 (5.8)	1.36 (0.69 to 2.68)	RR	1.36 (0.69 to 2.68)	-
	Healthcare use	Infant overnight hospital stay	IG1	p87	7/144 (4.9)	13/296 (4.4)	1.11 (0.45 to 2.7)	RR	1.11 (0.45 to 2.7)	-
	Healthcare use	Infant overnight hospital stay	IG2	p61	13/162 (8.0)	19/326 (5.8)	1.38 (0.7 to 2.72)	RR	1.38 (0.7 to 2.72)	-
	Healthcare use	Infant overnight hospital stay	IG2	p87	6/157 (3.8)	13/296 (4.4)	0.87 (0.34 to 2.25)	RR	0.87 (0.34 to 2.25)	-
	Treatment for depression	Antidepressant use in the past week	IG1	p61	8/164 (4.9)	15/324 (4.6)	1.05 (0.46 to 2.43)	RR	1.05 (0.46 to 2.43)	-
	Treatment for depression	Antidepressant use in the past week	IG1	p87	5/145 (3.4)	17/298 (5.7)	0.6 (0.23 to 1.61)	RR	0.6 (0.23 to 1.61)	-

Author, Year Quality	Outcome Category Description	Outcome Description	Group (Subgroup)	Timepoint	IG n/N (%)	CG n/N (%)	RR (95% CI)	Study- reported Measure	Result	p-value
	Treatment for depression	Antidepressant use in the past week	IG2	p61	7/163 (4.3)	15/324 (4.6)	0.93 (0.39 to 2.23)	OR	0.93 (0.39 to 2.23)	-
	Treatment for depression	Antidepressant use in the past week	IG2	p87	3/158 (1.9)	17/298 (5.7)	0.33 (0.1 to 1.12)	RR	0.33 (0.1 to 1.12)	-
	Breastfeeding	Breastfeeding <26 weeks	IG1	p61	77/140 (55.0)	134/277 (48.4)	1.14 (0.94 to 1.38)	RR	1.14 (0.94 to 1.38)	-
	Breastfeeding	Breastfeeding <26 weeks	IG2	p61	76/140 (54.3)	134/277 (48.4)	1.12 (0.92 to 1.36)	RR	1.12 (0.92 to 1.36)	-
	Attachment/ bonding	Mother's perception of ease of looking after child (not easy)	IG1	p61	46/163 (28.2)	80/324 (24.7)	1.14 (0.84 to 1.56)	OR	1.14 (0.84 to 1.56)	-
	Attachment/ bonding	Mother's perception of ease of looking after child (not easy)	IG1	p87	39/144 (27.1)	84/290 (29.0)	0.94 (0.68 to 1.3)	RR	0.94 (0.68 to 1.3)	-
	Attachment/ bonding	Mother's perception of ease of looking after child (not easy)	IG2	p61	42/160 (26.3)	80/324 (24.7)	1.06 (0.77 to 1.47)	RR	1.06 (0.77 to 1.47)	-
	Attachment/ bonding	Mother's perception of ease of looking after child (not easy)	IG2	p87	43/153 (28.1)	84/290 (29.0)	0.96 (0.71 to 1.32)	RR	0.96 (0.71 to 1.32)	-
	Depression incidence	Recurrence of depression	IG1	p17	6/26 (23.1)	6/25 (24.0)	0.96 (0.36 to 2.59)	-	-	1‡
Wisner,	Withdrawal due to adverse effects	Withdrawal due to adverse effects	IG1	p20	1/28 (3.6)	1/28 (3.6)	1 (0.07 to 15.21)	-	-	-
2001 ⁴⁶ Fair	Other antidepressant harms	Constipation	IG1	p20	20/26 (78.0)	5/25 (22.0)	3.85 (1.71 to 8.66)	-	-	≤ 0.00
	Other antidepressant harms	Conversion to mania	IG1	p20	1/28 (3.6)	0/28 (0.0)	3 (0.13 to 70.64)	-	-	-

Author, Year Quality	Outcome Category Description	Outcome Description	Group (Subgroup)	Timepoint	IG n/N (%)	CG n/N (%)	RR (95% CI)	Study- reported Measure	Result	p-value
	Depression incidence	Depression recurrence	IG1	p17	1/14 (7.1)	4/8 (50.0)	0.14 (0.02 to 1.07)	Effect Size	0.43 (- 0.01 to 0.84)†	0.04
	Depression incidence	Depression recurrence	IG1	p20	3/14 (21.4)	4/8 (50.0)	0.43 (0.13 to 1.45)	-	-	-
Wisner, 2004 ⁴⁵	Other antidepressant harms	Conversion to mania	IG1	p20	1/14 (7.1)	0/8 (0.0)	1.8 (0.08 to 39.64)	-	-	-
Fair	Other antidepressant harms	Dizziness	IG1	p20	8/14 (57.1)	1/8 (12.5)	4.57 (0.69 to 30.22)	-	-	0.05
	Other antidepressant harms	Drowsiness	IG1	p20	14/14 (100.0)	4/8 (50.0)	1.93 (1 to 3.74)	-	-	0.02
	Other antidepressant harms	Withdrawal due to AE	IG1	p20	3/14 (21.4)	0/8 (0.0)	4.2 (0.24 to 72.29)	-	-	-
Zlotnick, 2001 ⁸⁶ Fair	Depression incidence	Postpartum depression incidence	IG1	p13	0/17 (0.0)	6/18 (33.0)	0.08 (0 to 1.34)	-	-	-
Zlotnick,	Depression incidence	Postpartum depression	IG1	p13	2/46 (4.3)	8/40 (20.0)	0.22 (0.05 to 0.96)	-	-	0.04
200687	Breastfeeding	Breastfeeding (currently)	IG1	p13	15/47 (32.0)	7/45 (16.0)	2.05 (0.92 to 4.56)	-	-	-
Fair	Breastfeeding	Breastfeeding ≤7 days	IG1	p02	5/47 (11.0)	18/45 (40.0)	0.27 (0.11 to 0.66)	-	-	-
Zlotnick, 2011 ⁸⁸ Fair	Depression incidence	Major depressive disorder	IG1	p13	6/25 (24.0)	5/21 (23.8)	1.01 (0.36 to 2.84)	-	-	-
	Depression incidence	Onset of PPD	IG1	p26	16/101 (16.0)	30/96 (31.0)	0.51 (0.3 to 0.87)	-	-	0.041*
Zlotnick,	Depression incidence	Onset of PPD	IG1	p52	26/101 (26.0)	38/96 (40.0)	0.65 (0.43 to 0.98)	-	-	0.052†
2016 ⁴²	Healthcare use	Mental health treatment	IG1	p13	10/104 (10.0)	23/101 (23.0)	0.42 (0.21 to 0.84)	-	-	0.0229
Good	Healthcare use	Mental health treatment	IG1	p26	11/104 (11.0)	23/101 (23.0)	0.46 (0.24 to 0.9)	-	-	0.0415
	Healthcare use	Mental health treatment	IG1	p52	21/104 (20.0)	25/101 (25.0)	0.82 (0.49 to 1.36)	-	-	0.59

- * Adjusted, author reported
- † NR whether results were adjusted
- ‡ Author reported unadjusted

Abbreviations: A&E = accident and emergency; ADL = activities of daily living; BDI = Beck Depression Inventory; CES-D = Center for Epidemiologic Studies Depression Scale; CG = control group; DASS = Dyadic Adjustment Scale; DSM-IV = Diagnostic and Statistical Manual of Mental Disorders, fourth version; DUFSS = Duke Functional Social Support; EPDS = Edinburgh Postnatal Depression Scale; g = weeks' gestation; GHQ-D = General Health Questionnaire; depression subset; hr = hour(s); HR = hazard ratio; ICD-9 = International Classification of Disease, ninth revision, clinical modification; IG = intervention group; LQ = Leverton Questionnaire; MDD = major depressive disorder; MDE = major depressive episode(S); NICU = neonatal intensive care unit; NR = not reported; OR = odds ratio; p = weeks postpartum; PPD = postpartum depression; PPQ = Perinatal PTSD Questionnaire; PTSD = Post-traumatic Stress Disorder; RR= relative risk; SCID = Structured Clinical Interview; SCID-CV = Structured Clinical Interview-Clinician Version

.

Appendix F Table 6. Continuous Mental Health Outcome Score Results, by Outcome

Outcome	Author, Year	Outcome Score Measured; Scale range, Lower outcome is (better/ worse)	Intv arm (Subgr oup)	FU	lG n	IG BL Mean (SD)	IG FU Mean (SD)	IG Change Mean (SD)	CG n	CG BL Mean (SD)	CG FU Mean (SD)	CG Change Mean (SD)	BG Diff in Change Mean (95% CI)	BG ES Mean (95% CI)	BG Measure	BG PValue
	Brugha, 2011 ⁶⁶	Postnatal anxiety symptoms; NR; better	IG1 (EPDS <12 at BL)	p26	138 0	-	31.6 (9.9)	1	72 2	-	32.3 (10.3)	-	-	-0.7 (-1.8 to 0.4)*	Mean Diff	0.236
		STAI-S; 20- 80; better	IG1	g25	19	36.9 (12.2)	41.8 (15.2)	4.9 (13.9)	18	41.7 (10.8)	39 (11.4)	-2.7 (11.1)	to 15.7)	7.6 (-0.5 to 15.7)	-	-
	Davis, 2015 ¹¹⁰	STAI-S; 20- 80; better	IG1	g29	20	36.9 (12.2)	34.8 (10.7)	-2.1 (11.5)	19	41.7 (10.8)	38.8 (13.7)	-2.9 (12.5)	0.8 (-6.7 to 8.4)	-0.2 (-1 to 0.5)*	Beta	0.5
	2010	STAI-T; 20- 80; better	IG1	g25	20	45 (12.1)	38.3 (9.9)	-6.6 (11.1)	18	45.4 (10.2)	42.4 (13.5)	-3 (12.2)	3.7 (-11.1 to 3.8)	-0.5 (-1 to 0.1)	Beta	0.1
		STAI-T; 20- 80; better	IG1	g29	19	45 (12.1)	43 (11.4)	-1.9 (11.7)	19	45.4 (10.2)	40.4 (10.9)	-5 (10.6)	3.1 (-4 to 10.2)	-0.5 (-1 to 0.1)*	Beta	0.1
Amisto	Dennis,	State-trait anxiety inventory; NR; better	IG1	p12	297	-	35.1 (11.9)	-	31 6	-	36.9 (12.8)	-	-	1.8 (NR)	t test	0.08
Anxiety Scale Score	2009 ⁷⁷	State-trait anxiety inventory; NR; better	IG1	p24	289	-	33.6 (11)	1	31 1	1	34.4 (12.1)	-	-	-	-	0.41
	Feinberg,	Taylor Manifest Anxiety Scale; NR; unclear	IG1	g23	89	-	7.1 (3.4)	1	80	-	6.9 (4.2)	-	-	ı	-	-
	2008 ⁹¹	Taylor Manifest Anxiety Scale; NR; unclear	IG1	p28	79	-	6.5 (4.4)	-	73	-	6.6 (4.5)	-	-	0.4 (-0.7 to 1.5)*	Effect Size	-
	Fisher, 2016 ⁸⁰	GAD-7; NR; better	IG1	p26	187	-	3.4 (3.9)	ı	17 7	-	3.3 (3.7)	-	-	-0.5 (-1.2 to 0.2)*	Mean Diff	-
		PRAQ; 10- 50; better	IG1	g37	218	18.6 (7)	15 (6.4)	-3.5 (6.7)	21 5	18.6 (7.1)	19.4 (7.2)	0.8 (7.1)	-4.4 (-5.7 to -3.1)	-4.4 (-5.7 to -3.1)	-	-

Appendix F Table 6. Continuous Mental Health Outcome Score Results, by Outcome

Outcome	Author, Year	Outcome Score Measured; Scale range, Lower outcome is (better/ worse)	Intv arm (Subgr oup)	FU	lG n	IG BL Mean (SD)	IG FU Mean (SD)	IG Change Mean (SD)	u 90	CG BL Mean (SD)	CG FU Mean (SD)	CG Change Mean (SD)	BG Diff in Change Mean (95% CI)	BG ES Mean (95% Cl)	BG Measure	BG PValue
	Fontein- Kuipers, 2016 ⁷⁴	STAI; 20- 80; better	IG1	g37	218	28.7 (9.6)	26.9 (9.9)	-1.8 (9.7)	215	28.9 (9.4)	31.6 (10.2)	2.7 (9.8)	-4.5 (-6.3 to -2.7)	-4.5 (-6.3 to -2.7)	-	-
	Gorman, 1997 ⁸¹	SCL-90-R Anxiety;	IG1	p04	17	0.5 (0.5)	0.2 (0.2)	-0.3 (0.5)	15	0.4 (0.3)	0.3 (0.3)	-0.2 (0.3)	-0.1 (-0.4 to 0.1)	-0.1 (-0.4 to 0.1)	-	-
		NR; unclear	IGI	p26	13	0.5 (0.5)	0.7 (0.6)	0.2 (0.6)	17	0.4 (0.3)	0.5 (0.6)	0.1 (0.5)	0.1 (-0.3 to 0.5)	0.1 (-0.3 to 0.5)	-	-
	Milgrom, 2011 ⁹⁷	DASS anxiety; NA; NA	IG1	p12	47	7.8 (5.9)	3 (4.8)	-4.8 (5.4)	42	6.8 (5.9)	6.3 (4.5)	-0.5 (5.4)	-4.3 (-6.5 to -2.1)	0.6 (to)	Cohen's D	-
			IG1	p06	26	19.4 (13.8)	11.7 (8.2)	-7.6 (12)	27	13.7 (10.1)	14.2 (8.5)	0.5 (9.4)	·8.1 (-13.9 to -2.3)	-8.1 (-14.8 to -1.3)†	Beta	-
	Werner, 2016 ⁸⁵	HAM-A; NR; better	IG1	p10	26	19.4 (13.8)	11.1 (8.2)	-8.3 (12)	27	13.7 (10.1)	12 (9)	-1.7 (9.6)		-6.7 (-13.7 to 0.4)†	Beta	-
			IG1	p16	26	19.4 (13.8)	9.3 (9.8)	-10 (12.3)	27	13.7 (10.1)	11.5 (9.1)	-2.1 (9.6)	·7.9 (-13.8 to -1.9)	-7.7 (-14.7 to -0.6)†	Beta	-
	Wool- house,	DASS anxiety; NR; NR	IG1	g26	13	8.6 (7.7)	4.6 (4)	-4 (6.7)	10	7 (8.3)	4.8 (5.9)	-2.2 (7.4)	-1.8 (-7.7 to 4.1)	-1.8 (-7.7 to 4.1)	-	-
	2014 ⁹²	STAI; NA; NA	IG1	g26	13	35.9 (14.1)	32.8 (7.1)	-3.1 (12.2)	10	34.8 (11.5)	33 (12.8)	-1.8 (12.2)	-1.3 (-11.4 to 8.8)	-1.3 (-11.4 to 8.8)	-	-
	Brugha,	EPDS; 0-30;	IG1 (EPDS	p06	1474	-	5 (3.1)	-	767	-	5.2 (3.2)	-	-		-	-
	201166	better	<12 at baseline)	p26	1474	-	4.8 (4.2)	-	767	-	5.4 (4.5)	-	•	-0.5 (-0.9 to -0.1)*	Mean Diff	0.013
				p08	82	-	7.4 (4.7)	-	83	-	7.6 (4.8)	-	-	-	-	-
Depression symptoms	Cooper,	EPDS; 0-	104	p18	80	-	6.9 (5)	-	79	-	6.7 (4.5)	-	-	-	-	-
	2015 ⁹⁵	24; better	IG1	p52	75	-	6.3 (4.8)	-	76	-	6.4 (4.6)	-	-	-	-	-
				p78	73	-	5.9 (4.4)	-	74	-	6.1 (4.3)	-	-	-	-	-
	Davis, 2015 ¹¹⁰	EPDS; 0- 30; better	IG1	g25	19	10.1 (4.5)	8.5 (4.9)	-1.7 (4.7)	18	10.6 (5.1)	8.8 (6)	-1.8 (5.6)	0.1 (-3.2 to 3.5)	0.1 (-3.2 to 3.5)	-	-

Outcome	Author, Year	Outcome Score Measured; Scale range, Lower outcome is (better/ worse)	Intv arm (Subgr oup)	FU	lG n	IG BL Mean (SD)	IG FU Mean (SD)	IG Change Mean (SD)	u 90	CG BL Mean (SD)	CG FU Mean (SD)	CG Change Mean (SD)	BG Diff in Change Mean (95% CI)	BG ES Mean (95% CI)	BG Measure	BG PValue
				g29	20	10.1 (4.5)	6.3 (4)	-3.8 (4.2)	19	10.6 (5.1)	7.3 (5.1)	-3.2 (5.1)	-0.5 (-3.5 to 2.4)	-0.1 (-0.4 to 0.2)*	Beta	0.55
	Dennis,	EPDS; 0-	IG1	p12	316	-	7.9 (4.7)	-	31 6	-	8.9 (5.2)	-	-	2.4 (to)	t test	0.02
	2009 ⁷⁷	30; better	101	p24	289	-	7 (4.7)	-	31 1	-	7.6 (4.6)	-	-	-	-	0.1
	Di Blasio, 2015 ¹¹²	BDI-II; 0- 63; better	IG1	p13	57	7.8 (4.2)	7.1 (4.4)	-0.7 (4.3)	56	7.9 (5.2)	-	1.4 (NR)	-	-	-	-
				g24	24	6 (4)	-	-	31	5.1 (4.9)	6.4 (3.8)	1.3 (4.5)	-	-	Mean Diff	0.002*
	Dimidjian, 2016 ⁹⁰	EPDS; 0- 30; better	IG1	p04	21	6 (4)	5.5 (5.5)	-0.5 (4.9)	31	5.1 (4.9)	7.1 (4.9)	2.1 (4.9)	-2.6 (-5.3 to 0.2)	-2.6 (-5.3 to 0.2)	-	-
Depression				p26	21	6 (4)	4.9 (5.2)	-1.1 (4.7)	29	5.1 (4.9)	6.6 (4.9)	1.5 (4.9)	-2.6 (-5.3 to 0.1)	-2.6 (-5.3 to 0.1)*	-	0.002
symptoms continued	Dugrav- ier,		IG1	p13	184	10.5 (5.6)	8.6 (5.4)	-1.9 (5.5)	18 3	11.1 (5.6)	9.4 (5.4)	-1.7 (5.5)	-0.2 (-1.3 to 0.9)	0.9 (0.3 to 1.3)*	Mean Diff	0.33
	2013 ⁷²	EPDS; 0- 30; better	IG1 (Baseline EPDS <8)	p13	184	-	-	-	18 3	-	-	-	-	1.7 (0.2 to 3.2)*	Mean Diff	0.05
	Feinberg,	CES-D; 0-	IG1	g23	89	-	0.4 (0.5)	-	80	-	0.4 (0.4)	-	-	-	-	-
	200891	60; better	101	p28	79	-	0.3 (0.3)	-	73	1	0.4 (0.2)	-	-	0.6 (0.4 to 0.7)*	Effect Size	-
	Fisher, 2016 ⁸⁰	PHQ; NR; better	IG1	p26	187	-	3.3 (3.5)	-	17 7	-	3.3 (3.4)	-	-	-0.5 (-1 to 0.1)*	Mean Diff	-
	Fontein- Kuipers, 2016 ⁷⁴	EDPS; 0- 30; better	IG1	g37	218	4.6 (3.5)	4 (3.4)	-0.6 (3.5)	21 5	4.5 (3.5)	7.2 (4.7)	2.7 (4.2)	-3.3 (-4 to -2.6)	-3.3 (-4 to -2.6)	-	-
	Gorman, 1997 ⁸¹	BDI; 0-63; better	IG1	p04	17	11.9 (8.8)	9.1 (6.7)	-2.8 (8)	15	12.7 (6.9)	11.3 (6)	-1.4 (6.5)	-1.4 (- 6.4 to 3.6)	-1.4 (- 6.4 to 3.6)	-	-
	1991	Dettel		p26	13	11.9 (8.8)	10.7 (9.9)	-1.2 (9.4)	17	12.7 (6.9)	11.3 (7.8)	-1.4 (7.4)	0.2 (-6 to 6.4)	0.2 (-6 to 6.4)	-	-

Outcome	Author, Year	Outcome Score Measured; Scale range, Lower outcome is (better/ worse)	Intv arm (Subgr oup)	FU	IG n	IG BL Mean (SD)	IG FU Mean (SD)	IG Change Mean (SD)	CG n	CG BL Mean (SD)	CG FU Mean (SD)	CG Change Mean (SD)	BG Diff in Change Mean (95% CI)	BG ES Mean (95% Cl)	BG Measure	BG PValue
		EPDS; 0-	IG1	p04	18	-	7.2 (5.3)	-	15	ı	7.5 (4.2)	-	-	-	-	-
		30; better	5	p26	13	-	7.9 (5.2)	-	17	ı	8 (5.6)	-	-	-	-	-
		SCL-90-R	104	p04	63	11.9 (8.8)	0.7 (0.6)	-11.2 (8.5)	17	1 (0.6)	1 (0.6)	0 (0.6)	-11.1 (- 13.3 to -9)	-11.1 (-13.3 to -9)	-	-
		Depression; NR; unclear	IG1	p26	13	11.9 (8.8)	1.1 (0.8)	-10.8 (8.4)	17	1 (0.6)	1.1 (0.8)	0.1 (0.8)	-10.8 (-15.4 to -6.2)	-10.8 (-15.4 to -6.2)	-	-
	Hayes,	POMS	IG1	p08	95	-	-	-	93	-	-	-	-	-	Mean Diff	0.37
	2001103	NR; NR	IGT	p16	95	-	-	-	93	-	-	-	-	-	Mean Diff	0.99
	1 2004 103 (depression		IG1	p13	35	16.5 (3)	10.8 (4.4)	-5.7 (3.9)	35	16.3 (2.7)	12.1 (3)	-4.2 (2.9)	-1.5 (-3.1 to 0.1)	-1.5 (-3.1 to 0.1)	Mean Diff Change	0.02
	Hiscock,	EPDS; NR;	IG1	p34	76	9 (0.4)	-	-3.7 ()	76	8.8 (0.5)	-	-2.5 (NR)	-	-	-	0.06
	2002 ¹⁰⁹	better	5	p42	75	9 (0.4)	-	-3.6 ()	71	8.8 (0.5)	-	-3 (NR)	-	-	-	0.45
	Hiscock	EDDG: NR:		p17	-	-	6.3 (4.4)	-	ı	ı	6 (4.2)	-	-	0.4 (-0.1 to 1)*	Mean Diff	0.13
Depression	Hiscock, 2014 ⁷⁸ EPDS; NR better		IG1	p26	-	-	5.1 (4)	-	-	-	5.8 (4.3)	-	-	-0.6 (-1.3 to 0.1)*	Mean Diff	0.09
symptoms continued	otoms	EPDS; NR; NR	IG1 (≥2 social risk factors)	p08	361	-	6.8 (5.1)	-	360	-	7.6 (5.5)	-	-	-0.8 (-1.6 to 0)*	Mean Diff	0.05
	2016 ⁶⁸	EPDS; NR; NR	IG1 (1 social risk factor)	p08	128	-	6.8 (5.4)	-	159	-	6.9 (5.3)	-	-	-0.1 (-1.4 to 1.1)	Mean Diff	0.82

Outcome	Author, Year	Outcome Score Measured; Scale range, Lower outcome is (better/ worse)	Intv arm (Subgr oup)	FU	lG n	IG BL Mean (SD)	IG FU Mean (SD)	IG Change Mean (SD)	CG n	CG BL Mean (SD)	CG FU Mean (SD)	CG Change Mean (SD)	BG Diff in Change Mean (95% CI)	BG ES Mean (95% Cl)	BG Measure	BG PValue
		EPDS; NR; NR	IG1	p08	489	•	6.8 (5.1)	•	51 9	-	7.3 (5.5)	-	-	-0.6 (-1.2 to 0.1)*	Mean Diff	0.08
				g32	94	15.7 (10)	10.6 (7.8)	-5.1 (9.1)	92	14.9 (9.3)	12.7 (9.6)	-2.2 (9.4)	-2.9 (-5.6 to -0.3)	-0.3 (-0.5 to -0.1)*	Effect Size	1
	Le,	BDI-II; NR;	IG1	p06	89	15.7 (10)	-	-	91	14.9 (9.3)	9.6 (8.6)	-5.3 (9)		0 (-0.2 to 0.3)*	Effect Size	-
		lower	101	p17	87	15.7 (10)	9.2 (8.1)	-6.5 (9.2)	87	14.9 (9.3)	8.5 (7.8)	-6.4 (8.7)	to 2.5)	0.1 (-0.2 to 0.3)*	Effect Size	-
				p52	77	15.7 (10)	7.7 (6.1)	-8 (8.7)	73	14.9 (9.3)	6.9 (5.9)	-8 (8.2)	to 2.6)	0.1 (-0.1 to 0.3)*	Effect Size	-
		EPDS; NR;	IG1	g24	78	8.5 (5.2)	8 (5.4)	0.5 (5.3)	78	7.4 (4.5)	7.8 (5.1)	0.4 (4.8)).1 (-1.5 to 1.7)	1.8 (to)	F statistic	0.18
	Leung,	NR	101	p06	78	8.5 (5.2)	7.6 (4.8)	0.9 (5)	78	7.4 (4.5)	7.7 (5.6)	-0.3 (5.1)	.2 (-0.4 to 2.8)	0.1 (NR)	F statistic	0.72
	201294	EPDS; NR;	IG1 (EPDS	g24	32	13.5 (3.1)	12.3 (4.7)	-1.2 (4.1)	23	13 (2.6)	12.3 (4.8)	-0.7 (4.2)	-0.5 (-2.7 to 1.7)	0.8 (NR)	F statistic	0.38
		NR	>12 at baseline)	p06	32	13.5 (3.1)	9.6 (4.8)	-3.9 (4.2)	23	13 (2.6)	10.6 (2)	-2.4 (2.4)	-1.5 (-3.2 to 0.3)	0.9 (NR)	F statistic	0.35
				p03	44	7.1 (4.7)	7.1 (5.7)	0 (5.3)	45	6.5 (4.2)	6.3 (4.7)	-0.2 (4.5)).2 (-1.8 to 2.2)	0.2 (-1.8 to 2.2)	-	-
Depression	Llorente,	BDI; NR; better	IG1	p08	44	7.1 (4.7)	5.5 ()	-1.6 ()	45	6.5 (4.2)	4.4 (4.2)	-2.1 (4.2)	-	-	-	-
symptoms continued	ptoms 2003 ⁵¹			p17	44	7.1 (4.7)	5.8 (7.1)	-1.3 (6.3)	45	6.5 (4.2)	4.8 (5.9)	-1.7 (5.3)	0.4 (-2 to 2.8)	0.3 (to)	Mean Diff	-
		EPDS; NR; better	IG1	p78	31	-	6.3 (5.2)	-	32	-	6.3 (4.1)	-	-	-	-	-
	Mac- Arthur, 2002 ⁷³	EPDS; NR; better	IG1	p17	108 7	-	6.4 ()	-	97 7	-	8.1 ()	-	-	-2.7 (-3.5 to -1.9)*	Mean Diff	-
	Arthur, 2002 ⁷³ Milgrom, 2011 ⁹⁷	BDI-II; NR; NR	IG1	p12	47	11.9 (9.3)	7.4 ()	-4.5 ()	42	11.9 (9.3)	13.1 (13)	1.2 (11.6)	-	0.6 (NR)	Cohen's D	-
	Morrell, 2000 ⁸²	EPDS; NR; NR	IG1	p06	276	-	7.4 (5.2)	-	26 6	-	6.7 (5.5)	-	-	0.7 (-0.2 to 1.6)	Mean Diff	0.05

Outcome	Author, Year	Outcome Score Measured; Scale range, Lower outcome is (better/ worse)	Intv arm (Subgr oup)	FU	n Əl	IG BL Mean (SD)	IG FU Mean (SD)	IG Change Mean (SD)	CG n	CG BL Mean (SD)	CG FU Mean (SD)	CG Change Mean (SD)	BG Diff in Change Mean (95% CI)	BG ES Mean (95% CI)	BG Measure	BG PValue
				p26	252	-	6.6 (5.1)	-	22 9	-	6.7 (5.6)		-	-0.1 (-1 to 1.9)	Mean Diff	0.73
			104	g26	39	8.4 (5.7)	8.7 (4.2)	0.3 (5.1)	41	7.2 (5.2)	6.3 (3.9)	-0.8 (4.7)	1.1 (-1 to 3.3)	1.1 (-1 to 3.3)	-	0.051
		BDI; 0-63; better	IG1	g34	39	8.4 (5.7)	8.2 (5.7)	-0.2 (5.7)	41	7.2 (5.2)	7.4 (5.5)	0.5 (5.4)	-0.5 (-2.9 to 2)	-0.5 (- 2.9 to 2)	-	0.81
	Mozurk-			p06	39	8.4 (5.7)	6.6 (5.2)	-1.8 (5.4)	41	7.2 (5.2)	5.9 (6.1)	-1.2 (5.7)	-0.6 (-3 to 1.9)	-0.6 (-3 to 1.9)*	-	0.78
	ewich, 2013 ⁵⁰ BDI; 0-63;		100	g26	38	7.8 (5.3)	7 (4.6)	-0.8 (5)	41	7.2 (5.2)	6.3 (3.9)	-0.8 (4.7)).1 (-2.1 to 2.2)	0.1 (-2.1 to 2.2)	-	-
			IG2	g34	38	7.8 (5.3)	6.9 (6.3)	-0.9 (5.9)	41	7.2 (5.2)	7.4 (5.5)	0.2 (5.4)	-1.1 (-3.6 to 1.3)	-1.1 (-3.6 to 1.3)	-	-
				p06	38	7.8 (5.3)	5.7 (4.8)	-2.1 (5.1)	41	7.2 (5.2)	5.9 (6.1)	-1.2 (5.7)	-0.8 (-3.2 to 1.5)	-0.8 (-3.2 to 1.5)	-	-
Depression				g28	21	16 (8.6)	15.1 (12.3)	-0.9 (10.9)	20	16.8 (8.1)	16.4 (8.5)	-0.4 (8.3)	-0.5 (-6.4 to 5.4)	-0.5 (-6.4 to 5.4)	-	-
symptoms continued			IG1	p04	21	16 (8.6)	13.2 (9.6)	-2.8 (9.2)	20	16.8 (8.1)	13.4 (8.8)	-3.4 (8.4)).7 (-4.7 to 6.1)	0.7 (-4.7 to 6.1)	-	-
		CES-D; 0- 60; better		p13	21	16 (8.6)	16.4 (8.4)	0.4 (8.5)	20	16.8 (8.1)	16.4 (12.8)	-0.5 (11.2)	0.8 (-5.3 to 6.9)	0.8 (-5.3 to 6.9)	-	-
				p26	21	16 (8.6)	16.2 (10.6)	0.2 (9.7)	20	16.8 (8.1)	17.7 (12)	0.9 (10.6)	-0.7 (-6.9 to 5.5)	-0.7 (-6.9 to 5.5)	-	-
	Munoz, 2007 ⁸³			p52	21	16 (8.6)	13.4 (8.9)	-2.6 (8.7)	20	16.8 (8.1)	15.4 (13)	-1.4 (11.4)	-1.2 (-7.5 to 5)	-1.2 (-7.5 to 5)	-	-
	2007 ⁸³ EF			p04	21	-	6.5 (4.8)	-	20	-	9 (4.8)	-	-	-	-	-
		EPDS; NR;	IG1	p13	21	-	7.7 (5.3)	-	20	-	9.2 (5.2)	-	-	-	-	-
		NR		p26	21	-	8.2 (4.1)	-	20	-	9.3 (4.9)	-	-	-	-	-
				p52	21	-	7.4 (3.8)	-	20	-	9.1 (5.5)	-	-	-	-	-

Outcome	Author, Year	Outcome Score Measured; Scale range, Lower outcome is (better/ worse)	Intv arm (Subgr oup)	FU	IG n	IG BL Mean (SD)	IG FU Mean (SD)	IG Change Mean (SD)	CG n	CG BL Mean (SD)	CG FU Mean (SD)	CG Change Mean (SD)	BG Diff in Change Mean (95% CI)	BG ES Mean (95% CI)	BG Measure	BG PValue
	Norman,	EPDS; NR;	IG1	p16	62	8 (6.2)	5.5 (5.1)	-2.5 (5.7)	73	6.8 (5.4)	6.8 (5.5)	0 (5.5)	-2.5 (-4.4 to -0.6)	-2.5 (-4.4 to -0.6)*	-	-
	2010 ¹⁰¹	NR		p20	62	8 (6.2)	4.7 (5.3)	-3.3 (5.8)	73	6.8 (5.4)	6.5 (5.6)	-0.2 (5.5)	-3.1 (-5 to -1.1)	-3.1 (-5 to - 1.1)*	-	0.194
	Ortiz Collado, 2014 ⁸⁹	EPDS; 0- 30; better	IG1	p09	69	11.2 (5.8)	9.3 (5.2)	-1.9 (5.5)	58	10 (5.8)	11.1 (6.1)	1.1 (5.9)	1.8 (to)	1.8 (to)	Mean Diff in Change	0.08
	Perales, 2015 ¹⁰⁰	CES-D; 0- 60; better	IG1	g39	90	9.9 (8.9)	7.7 (6.3)	-2.2 (7.9)	77	9.4 (8.1)	11.3 (9.7)	2 (9)	-4.2 (-6.8 to -1.6)	-4.2 (-6.8 to -1.6)		0.005
	Reid,	EPDS; 0-	IG1	p13	336	-	6.1 (5.2)	-	37 9	-	5.8 (4.5)	-	-	0 (-0.6 to 0.6)*	Mean Diff	-
	2002 ¹⁰⁶	30; better		p26	336	-	5.3 (5.4)	-	36 0	-	5.3 (4.8)	-	-	0.1 (-0.6 to 0.8)*	Mean Diff	-
	Small, 2000 ⁴⁴	EPDS; NR; NR	IG1	p26	467	-	7.2 (5.7)	-	45 0	-	6.7 (5.5)	-	-	-	Mean Diff	0.24
	Tandon,	BDI-II; NR;	IG1	p20	32	15.9 (9.2)	-	-	27	13 (11.1)	-	-	-	0.1 (0 to 0.6)*	Effect Size	0.02
	2011 ⁷⁹	NR	IGI	p32	32	15.9 (9.2)	8.5 (9.9)	-7.4 (9.6)	27	13 (11.1)	12.2 (10.7)	-0.8 (10.9)	-6.6 (-11.9 to -1.3)	-6.6 (-11.9 to -1.3)	-	0.02
				p15	40	16.3 (8.7)	11.7 (10.1)	-4.6 (9.5)	37	13.4 (10.2)	14.8 (8.4)	1.4 (9.4)	6 (-10.2 to -1.8)	-6 (-10.2 to -1.8)	-	-
	Tandon, 2014 ³⁸	BDI-II; NR; NR	IG1	p27	41	16.3 (8.7)	9.1 (10.2)	-7.2 (9.5)	35	13.4 (10.2)	12.2 (10.5)	-1.2 (10.4)	6 (-10.5 to -1.5)	-6 (-10.5 to -1.5)	-	-
Depression				p40	41	16.3 (8.7)	8.9 (9.2)	-7.4 (9)	34	13.4 (10.2)	13.2 (10.1)	-0.2 (10.2)	to -2.8)	-7.2 (-11.6 to -2.8)	-	-
continued	mptoms ntinued HDRS; Werner, 2016 ⁸⁵			p06	26	18.5 (12.8)	12.1 (7.3)	-6.4 (11.1)	27	13.8 (10.6)	17.2 (9.8)	3.3 (10.3)	·9.7 (-15.5 to -4)	-9.6 (-16.4 to -2.7)	Beta	-
		HDRS; NR; NR	IG1	p10	26	18.5 (12.8)	11.5 (8.4)	-7 (11.3)	27	13.8 (10.6)	13.4 (10.5)	-0.4 (10.6)	·6.6 (-12.5 to -0.7)	-6.2 (-13 to 0.6)	Beta	-
				p16	26	18.5 (12.8)	10.5 (10.3)	-8 (11.8)	27	13.8 (10.6)	11.1 (9.4)	-2.7 (10.1)		-4.1 (-11.8 to 3.6)	Beta	-
		PHQ-9; NR; NR	IG1	p06	26	6.4 (3.6)	7.2 (4.4)	0.7 (4)	27	7.8 (4.3)	10.1 (5)	2.3 (4.7)	-1.6 (-3.9 to 0.8)		Beta	-

Outcome	Author, Year	Outcome Score Measured; Scale range, Lower outcome is (better/ worse)	Intv arm (Subgr oup)	FU	lG n	IG BL Mean (SD)	IG FU Mean (SD)	IG Change Mean (SD)	CG n	CG BL Mean (SD)	CG FU Mean (SD)	CG Change Mean (SD)	BG Diff in Change Mean (95% CI)	BG ES Mean (95% CI)	BG Measure	BG PValue
				p10	26	6.4 (3.6)	7.1 (5)	0.6 (4.5)	27	7.8 (4.3)	8.3 (4.1)	0.5 (4.2)	0.1 (-2.2 to 2.5)	-0.1 (-3.1 to 2.9)	Beta	-
				p16	26	6.4 (3.6)	4 (3.3)	-2.4 (3.4)	27	7.8 (4.3)	7.2 (4.1)	-0.6 (4.2)	-1.9 (-4 to 0.2)	-2.2 (-5.6 to 1.2)	Beta	-
		EPDS; NR;	IG1	p61	149	8.8 (5.7)	8.2 (5.4)	-0.5 (5.5)	303	9.1 (5.3)	9 (5.3)	-0.1 (5.3)	-0.4 (-1.5 to 0.7)	-0.8 (-1.8 to 0.3)	Mean Diff	-
	Wiggins,	NR	IG2	p61	155	8.8 (5.2)	8.5 (5.9)	-0.2 (5.6)	303	9.1 (5.3)	9 (5.3)	-0.1 (5.3)	-0.1 (-1.2 to 0.9)	-0.5 (-1.6 to 0.6)	Mean Diff	-
	2004 ⁶⁷	GHQ; NA	IG1	p87	136	-	12.6 (6.1)	-	270	-	12.6 (5.7)	-		-0.1 (-1.4 to 1.1)	Mean Diff	-
		GHQ, NA	IG2	p87	143	ı	13 (6.5)	ı	270	-	12.6 (5.7)	ı		0.4 (-0.9 to 1.6)	Mean Diff	-
Depression	Wool- house,	CES-D; NA	IG1	g26	13	14.4 (10.1)	12.1 (4.2)	-2.3 (8.7)	10	13.7 (8)	10.1 (8.7)	-3.6 (8.4)	1.3 (-5.8 to 8.3)	1.3 (-5.8 to 8.3)	-	-
symptoms continued	2014 ⁹²	DASS; NA	IG1	g26	13	7.2 (6.7)	4.3 (3.6)	-2.9 (5.8)	10	8 (11.2)	5.6 (8.3)	-2.4 (10.1)	-0.5 (-7.5 to 6.5)	-0.5 (-7.5 to 6.5)		-
	Zlotnick, 2001 ⁸⁶	BDI; NR; NR	IG1	p13	17	13 (6.9)	8.4 (7.8)	-4.6 (7.4)	18	9.2 (6.5)	11.3 (4.8)	2.1 (5.8)	-6.7 (- 11.1 to - 2.3)	-6.7 (-11.1 to -2.3)	-	-
	Zlotnick, 2006 ⁸⁷	BDI; NR; NR	IG1	p13	46	15.3 (7)	9.4 (7.4)	-5.9 (7.2)	40	16 (7.8)	10.1 (9.4)	-5.9 (8.7)	0 (-3.4 to 3.4)	0 (-3.4 to 3.4)	-	-
	Zlotnick,	EPDS; NR;	IG1	p02	28	7.2 (4.4)	6.7 (5.5)	-0.5 (5.1)	26	8.8 (6.1)	7.1 (5.2)	-1.6 (5.7)	1.1 (-1.7 to 4)	0.1 (to)	Effect Size	-
	201188	NR		p13	28	7.2 (4.4)	6.1 (5.9)	-1.1 (5.3)	26	8.8 (6.1)	8 (5.7)	-0.8 (5.9)	-0.3 (-3.3 to 2.7)	0.3 (to)	Effect Size	-
PTSD	Di Blasio, 2015 ¹¹²	PPQ; 0-14; better	IG1	p13	57	5 (2.2)	3.5 (2.2)	-1.5 (2.2)	56	5.1 (1.8)	5.7 (2.4)	0.6 (2.2)	-2.1 (-2.9 to -1.3)	-2.1 (-2.9 to -1.3)	-	-
scale score	Zlotnick,	Davidson Trauma	IG1	p02	28	10 (10.6)	6 (7.8)	-3.9 (9.5)	26	16.1 (23.5)	10.1 (16.1)	-6 (20.8)	2.1 (-6.6 to 10.8)	0.2 (to)	Effect Size	-
	201188	Scale; 0- 85; NR		p13	28	10 (10.6)	8.4 (14)	-1.5 (12.6)	26	16.1 (23.5)	9.2 (14.2)	-6.9 (20.5)	5.4 (-3.8 to 14.6)	0.1 (NR)	Effect Size	-
Stress	Leung, 2012 ⁹⁴	PSS; 0-16; better	IG1	g24	78	6.8 (1.9)	6.5 (2.1)	0.3 (2)	78	6.6 (1.9)	6.8 (1.7)	0.2 (1.8)	0.1 (-0.5 to 0.7)	5.9 (NR)	F statistic	0.17

Outcome	Author, Year	Outcome Score Measured; Scale range, Lower outcome is (better/ worse)	Intv arm (Subgr oup)	FU	lG n	IG BL Mean (SD)	IG FU Mean (SD)	IG Change Mean (SD)	CG n	CG BL Mean (SD)	CG FU Mean (SD)	CG Change Mean (SD)	BG Diff in Change Mean (95% CI)	BG ES Mean (95% CI)	BG Measure	BG PValue
				p06	78	6.8 (1.9)	6.7 (2.3)	0.2 (2.1)	78	6.6 (1.9)	6.8 (1.8)	0.2 (1.8)	-0.1 (-0.7 to 0.6)	0.4 (NR)	F statistic	0.52
			IG1 (EPDS	g24	32	7.8 (1.2)	7.3 (1)	-0.5 (1.1)	23	7.7 (1.8)	7.7 (1.8)	-0.1 (1.8)	-0.5 (-1.3 to 0.4)	4.7 (NR)	F statistic	0.035
			>12 at baseline)	p06	32	7.8 (1.2)	7.3 (2)	-0.5 (1.8)	23	7.7 (1.8)	7.6 (1.2)	-0.1 (1.6)	-0.4 (-1.3 to 0.5)	0.1 (NR)	F statistic	0.78
		Attachment; NR; NR	IG1	p12	45	-	12.6 (2.7)	-	39	-	12.5 (3.1)	-	-	-	-	-
	Milgrom, 2011 ⁹⁷	DASS stress; NR; NR	IG1	p12	47	12.2 (11)	8.2 (8.2)	-4 (9.9)	42	11.5 (8.5)	13.2 (11)	1.7 (10)	-5.7 (-9.8 to -1.6)	-5.7 (-9.8 to -1.6)	-	-
	2011	Health; NR; NR	IG1	p12	45	-	12.2 (3.4)		39	-	13.9 (3.7)	-	-	1	-	-
		Isolation; NR; NR	IG1	p12	45	-	13.1 (4.7)	ı	39	-	15.1 (4.4)	-	-	1	-	-
	Ortiz Collado, 2014 ⁸⁹	Stressful events; NA	IG1	p09	69	212.1 (131.4)	190.1 (123.5)	-22 (127.6)	58	189.7 ()	203.3 (115)	13.6 (NR)			-	0.42
	Wool- house,	DASS stress; NR; NR	IG1	g26	13	16.1 (11.3)	12.9 (5)	-3.2 (9.8)	10	13.4 (10.8)	9 (4.9)	-4.4 (9.4)	1.2 (-6.7 to 9)	1.2 (-6.7 to 9)	-	-
	2014 ⁹²	PSS; NR; NR	IG1	g26	13	17.9 (7.1)	16.5 (6.1)	-1.4 (6.7)	10	16.9 (7.1)	14.4 (8.4)	-2.5 (7.8)	1.1 (-4.9 to 7.2)	1.1 (-4.9 to 7.2)	-	-
		Indian at -		p02	26	33.4 (28.4)	7.3 (11.6)	-26.1 (24.7)	26	38.7 (39)	5.9 (9)	-32.8 (35.4)	6.7 (-9.9 to 23.3)	0.1 (NR)	Effect Size	-
Stress continued * Adjusted	Zlotnick, 2011 ⁸⁸	Intimate Partner Violence; NA	IG1	p13	26	33.4 (28.4)	16.3 (28.6)	-17.1 (28.5)	26	38.7 (39)	12.1 (23.1)	-26.6 (34)	9.5 (-7.5 to 26.5)	0.2 (NR)	Effect Size	-

^{*} Adjusted

Abbreviations: BDI = Beck Depression Inventory; BG = between group; BL = baseline; CES-D = Center for Epidemiologic Studies Depression Scale; CG = control group; CI = confidence interval; DASS = Dyadic Adjustment Scale; Diff = difference; EPDS = Edinburgh Postnatal Depression Scale; FU = followup; g = weeks' gestation; GAD-7 = Generalized Anxiety Disorder-7; HAM-A = Hamilton Anxiety Rating Scale-A; IG = intervention Group; Intv = intervention; NA = not applicable; NR = not reported; p = weeks

[†] NR whether results were adjusted

postpartum; PHQ = patient Health Questionnaire; POMS = Profile of Moods States; PPQ = Perinatal PTSD Questionnaire; PRAQ = Pregnancy-related Anxiety Questionnaire; PSS = Perceived Stress Scale; SCL-90-R = Symptom Checklist-90-R; SD = standard deviation; STAI-S or -T = State Trait Anxiety Inventory-yields scores indicating levels of State or -Trait

Outcome	Author, Year	Outcome unit measured; Scale range; Lower outcome is (better/worse)	Group (Sub- group)	FU	IG n	IG BL Mean (SD)	IG FU Mean (SD)	IG Change Mean (SD)	u 90	CG BL Mean (SD)	CG FU Mean (SD)	CG Change Mean (SD)	BG Diff in Change Mean (95% CI)	BG ES Mean (95% CI)	BG Measure	BG PValue
Attachment/	Fisher, 2016 ⁸⁰	Postnatal Attachment Total Score; NR; unclear	IG1	p26	187	-	83.6 (6.9)	-	17 7	-	84.1 (6.8)	-	-	0 (-1.4 to 1.5)	Mean Diff	1
bonding	Kenyon, 2016 ⁶⁸	Mother-to- infant Bonding; scale 0-24; better	IG1	p08	457	-	1.4 (2.4)	-	48 9	-	-	-	-	-	-	0.05
Breastfeeding	Zlotnick, 2006 ⁸⁷	Breastfeeding duration; Proportion; NA	IG1	p13	47	-	-	-	45	-	-	-	-	-	-	0.013
Child development (physical, social, emotional, behavioral)	Cooper, 2015 ⁹⁵	BSQ; scale 0-14; better	IG1	p78	52	-	3.8 (3.1)	-	59	-	3.9 (3.3)	-	-	-	-	-
,		DAS; scale 0-151; worse	IG1	p04	16	106.9 (15.1)	106.8 (19.9)	-0.1 (18)	15	111.1 (16.3)	110 (19.1)	-1.1 (17.9)	1 (-11.6 to 13.6)	1 (-11.6 to 13.6)	-	-
Family/Marital	Gorman, 1997 ⁸¹	,		p26	13	106.9 (15.1)	99.5 (21.1)	-7.4	16	111.1 (16.3)	107.4	-3.7 (15.7)	-3.7 (-16.5 to 9.1)	-3.7 (-16.5 to 9.1)	-	-
function	Leung,	Cooperation; scale; 0-9;	IG1	g24	78	5.6 (1.8)	5.8 (1.7)	-0.2 (1.7)	78	5.8 (1.8)	5.7 (1.8)	0 (1.8)	-0.3 (-0.8 to 0.3)	1 (to)	F statistic	0.32
	2012 ⁹⁴	worse		p06	78	5.6 (1.8)	5.8 (1.8)	-0.2 (1.8)	78	5.8 (1.8)	5.8 (1.9)	0 (1.9)	-0.2 (-0.8 to 0.4)	-0.2 (-0.8 to 0.4)	F statistic	0.99
		Cooperation; scale; 0-9;	IG1 (EPDS	g24	32	5.2 (1.8)	5.5 (1.8)	0.3 (1.8)	23	5.5 (2.1)	5.3 (2.2)	-0.2 (2.2)	0.4 (-0.6 to 1.5)	3.1 (NR)	F statistic	0.085
		worse	>12 at baseline)	p06	32	5.2 (1.8)	5.5 (1.9)	0.3 (1.9)	23	5.5 (2.1)	5 (2.2)	-0.5 (2.2)	0.8 (-0.3 to 1.9)	4.2 (NR)	F statistic	0.046
Family/Marital function		Managing conflict; scale	IG1	g24	78	31.4 (6.6)	31.5 (6.7)	-0.2 (6.7)	78	32.9 (6.3)	32.2 (6)	0.7 (6.1)	-0.8 (-2.9 to 1.2)	1.1 (NR)	F statistic	0.3
continued		7-49; worse		p06	78	31.4 (6.6)	30.9 (6.4)	0.5 (6.5)	78	32.9 (6.3)	32.3 (6.2)	0.6 (6.2)	-0.1 (-2.1 to 1.9)	0 (NR)	F statistic	0.85
		Managing conflict; scale	IG1 (EPDS	g24	3 2	28. 3 ()	29.8 (6.3)	1.5	23	31.8 (5.9)	30.1 (6.2)	-1.7 (6.1)	-	6.8 (NR)	F statistic	0.012
		7-49; worse	>12 at baseline)	p06	3 2	28. 3 ()	29.9 (5.8)	1.6 ()	23	31.8 (5.9)	29.5 (5.8)	-2.3 (5.9)	-	5.3 (NR)	F statistic	0.025

219

Outcome	Author, Year	Outcome unit measured; Scale range; Lower outcome is (better/worse)	Group (Sub- group)	FU	lG n	IG BL Mean (SD)	IG FU Mean (SD)	IG Change Mean (SD)	u 90	CG BL Mean (SD)	CG FU Mean (SD)	CG Change Mean (SD)	BG Diff in Change Mean (95% CI)	BG ES Mean (95% CI)	BG Measure	BG PValue
	Ortiz Collado, 2014 ⁸⁹	DASS (women's); scale 0-151; worse	IG1	p09		119.9 (26)	109 (24.6)	-10.9 (25.3)	58	116.4 (24.5)	, ,	-12.8 (27)	1.8 (-7.3 to 11)	1.8 (-7.3 to 11)	-	0.39
General		SF-12, Mental Component Summary Score; scale	IG1 (EPDS <12 at baseline)	p06 p26	1454 1431	-	45.4 (7) 50.1 (8.7)	-	745 743	-	45.3 (7.1) 49.5 (9.1)	-	-	- 0.6 (-0.3 to 1.5)*	- Mean Diff	0.174
functioning	Brugha, 2011 ⁶⁶	NR; worse SF-12, Physical Component	IG1 (EPDS <12 at	p06	1454 1431	-	51.6 (7.7) 55	-	745 743	-	50.9 (8.1) 54.5	-	-	0.3 (-0.2	- Mean	- 0.198
		Summary Scale; scale NR; worse	baseline)	•		-	(5.8)	-		-	(6.3)	-	-	to 0.9)*	Diff	0.196
General functioning	Fisher, 2016 ⁸⁰	Fatigue Assessment Scale Score; scale NR; unclear	IG1	p26	187	-	11 (3.9)	-	177	-	10.3 (3.7)	-	-	0.2 (-0.4 to 0.9)*	Mean Diff	-
continued	Norman, 2010 ¹⁰¹	PABS; scale 5-15; worse	IG1	p16	62	10.7 (2.2)	11.8 (2.1)	1.1 (2.1)	73	10.7 (2.2)	10.5 (2.3)	-0.2 (2.2)	1.3 (0.6 to 2)	1.3 (0.6 to 2)*	-	0.007
	2010101			p20	62	10.7 (2.2)	11.9 (2.3)	1.2 (2.3)	73	10.7 (2.2)	10.5 (1.9)	-0.2 (2.1)	1.4 (0.7 to 2.1)	1.4 (0.7 to 2.1)*	-	0.58
	Zlotnick, 2006 ⁸⁷	LIFE-RIFT; scale NR; better	IG1	p13	46	10.9 (3.3)	8.8 (2.6)	-2.1 (3)	40	11.4 (6.5)	10.2 (3.3)	-1.2 (5.6)	-0.9 (-2.9 to 1)	-0.9 (-2.9 to 1)	-	-
	Dennis,	Total use of health	IG1	p12	297	1	5 (1.6)	-	316	•	4.8 (1.5)	-	-	0.9 (to)	t test	0.37
	2009 ⁷⁷	service; NA		p24	289	-	2.8 (1.5)	-	311	-	2.9 (1.6)	-	-		-	0.83
Healthcare use	Kenyon, 2016 ⁶⁸	Number of antenatal contacts; NA	IG1 (≥2 social risk factors)	p08	440	1	10.2 (3.4)	-	425	1	10.1 (3.1)	-	-	0.1 (-0.4 to 0.5)	Mean Diff	0.82
			IG1 (1 social	p08	152	-	9.9 (3.3)	-	173	-	10 (3)	-	-	-0.2 (-0.9 to 0.5)	Mean Diff	0.59

Outcome	Author, Year	Outcome unit measured; Scale range; Lower outcome is (better/worse)	Group (Sub- group)	ß	lG n	IG BL Mean (SD)	IG FU Mean (SD)	IG Change Mean (SD)	u 90	CG BL Mean (SD)	CG FU Mean (SD)	CG Change Mean (SD)	BG Diff in Change Mean (95% CI)	BG ES Mean (95% CI)	BG Measure	BG PValue
			risk factor)													
			IG1	p08	599		10.1		604		10.1			0 (-0.4	Mean	0.99
			.0.	Poo		-	(3.4)	-		-	(3.2)	-	-	to 0.4)	Diff	0.00
Low birth Weight	Ortiz Collado, 2014 ⁸⁹	Birth weight (g); proportion; NA	IG1	p09		1	3301.9 (506.6)		1	-	3019 (668.8)		-	-	-	0.01
Maternal	Gorman,	PPAQ; scale NR; better	IG1	p04	18	•	2.3 (0.3)	•	15	-	2.2 (0.2)	-	-	-	-	-
functioning	1997 ⁸¹			p26	13	-	2.3 (0.3)	-	17	-	2.2 (0.3)	-	-	-	-	-
Other Maternal pregnancy	Mozurke- wich,	Estimated blood loss	IG1	p06	39	1	507 (481)	1	41	-	454 (296)	-	-	-	-	0.81
outcomes	2013 ⁵⁰	(mL); proportion; NA	IG2	p06	38	•	508 (325)	•	41	-	454 (296)	-	-	-	-	-
Preterm birth	Kenyon, 2016 ⁶⁸	Gestational age (weeks); NA	IG1	p0	604	-	-	-	-	-	-	-	-	-	-	0.59
		Perceived health; NA	IG1	g24	78	3.5 (0.8)	3.6 (0.9)	0 (0.8)	78	3.5 (0.9)	3.5 (0.8)	0 (0.8)	0.1 (-0.2 to 0.3)	0 (NR)	F statistic	0.86
				p06	78	3.5 (0.8)	3.5 (0.8)	0 (0.8)	78	3.5 (0.9)	3.4 (0.8)	-0.1 (0.9)	0.1 (-0.2 to 0.3)	0.3 (NR)	F statistic	0.58
		Perceived health; NA	G1 (EPD >12 at	g24	32	3.3 (0.1)	3.3 (0.1)	0.1 (0.1)	23	3 (0.2)	3.1 (0.2)	0 (0.2)	0 (-0.1 to 0.1)	0 (NR)	F statistic	0.95
	Leung,		base- line)	p06	32	3.3 (0.1)	3.2 (0.8)	-0.1 (0.7)	23	3 (0.2)	3.3 (0.9)	0.3 (0.8)	-0.3 (-0.7 to 0.1)	2.8 (NR)	F statistic	0.102
0	2012 ⁹⁴	Subjective happiness	IG1	g24	78	4.6 (0.7)	4.6 (6.7)	0.1 (6.4)	78	4.6 (0.7)	4.4 (0.8)	0.2 (0.8)	-0.1 (-1.5 to 1.3)	8.6 (NR)	F statistic	0.004
Quality of Life		scale; scale		p06	78	4.6	4.6	0.1	78	4.6	4.4	0.2	-0.1 (-0.3	0.2 (to)	F	0.67
		NR; worse				(0.7)	(0.6)	(0.7)		(0.7)	(0.9)	(8.0)	to 0.1)		statistic	
		Subjective	IG1	g24	32	4.2	4.3	0.1	32	4.3	4.1	-0.2	0.3 (-0.1	4.6 (to)	F	0.037
		happiness scale; scale	(EPDS >12 at	p06	32	(0.6) 4.2	(0.7) 4.4	0.7)	23	(0.9) 4.3	(1) 4.3	(0.9)	to 0.7) 0.1 (-0.3	0.2 (to)	statistic F	0.67
		NR; worse	base- line)	puo	32	(0.6)	(0.5)	(0.6)	23	(0.9)	(0.9)	0 (0.9)	to 0.6)	0.2 (10)	statistic	0.07
	MacArthur, 2002 ⁷³	SF-36 (MCS); scale NR; worse	IG1	p17	1087	-	50.5	-	977	-	47.5 ()	-	-	4.3 (2.5 to 6.1)*	Mean Diff	-

Outcome	Author, Year	Outcome unit measured; Scale range; Lower outcome is (better/worse)	Group (Sub- group)	FU	IG n	IG BL Mean (SD)	IG FU Mean (SD)	IG Change Mean (SD)	u ១၁	CG BL Mean (SD)		CG Change Mean (SD)	BG Diff in Change Mean (95% CI)	BG ES Mean (95% CI)	BG Measure	BG PValue
				p17	1087	-	46.7 ()	-	977	-	47.8 ()	-	-	-0.8 (-2.3 to 0.7)	Mean Diff	-
		EQ-5D; scale NR; worse	IG1	p26	244	-	86.2 (17)	-	209	-	85.9 (19.3)	-	-	0.3 (to)		0.57
		SF-36 General health	IG1	p06	276	-	75.1 (18.4)	-	263	-	76.7 (18.6)	-	-	to 1.4)	Mean Diff	0.22
	Morrell, 2000 ⁸²	perception; scale NR; worse		p26	255	-	76 (19.4)	-	230	-	76.9 ()	-	-	-0.9 (-4.5 to 2.7)	Mean Diff	0.38
]	SF-36 Health change; scale	IG1	p06	282	-	63.9 (26.1)	-	269	-	65.6 (26.2)	-	-	-2 (-6 to 3.2)	Mean Diff	0.39
		NR; NR		p26	259	-	67.4 (23)	-	232	-	64.8 (24.2)	-	-	to 6.7)	Mean Diff	0.26
	Morrell, 2000 ⁸²	SF-36 Mental health; scale	IG1	p06	282	-	72 (17.5)	-	268	-	72.7 (17.8)	-	-	-7 (-3.8 to 2.2)	Mean Diff	0.6
	continued	NR; NR		p26	254	-	72.8 (17.3)	-	227	-	74 (17.5)	-	-	-1.2 (-4.3 to 1.8)	Mean Diff	0.3
Quality of life		SF-36 Pain; scale NR; NR	IG1	p06	282	-	70.7 (24.3)	-	268	-	73.8 (24.9)	-	-	-3 (-6.9 to 1.1)	Mean Diff	0.08
Continued				p26	256	-	81 (22.7)	-	232	-	82.8 (23.2)	-	-	-1.9 (-5.8 to 2.2)	Diff	0.22
		SF-36 Physical	IG1	p06	278		86.9 (16)	-	265		89.1 (15.4)	-	-	-2.2 (-4.6 to 0.5)	Mean Diff	0.01
		functioning; scale NR; NR		p26	258		89.8 (16.8)	-	230	•	91.2 (15.1)	-	1	-1.5 (-1.2 to 4.2)	Diff	0.23
		SF-36 Role limitation-	IG1	p06	275	-	77.3 (35.3)	-	259	1	77.4 (36.6)	-	1	-0.1 (-6.5 to 6.1)	Mean Diff	0.77
		emotional; scale NR; NR		p26	257	-	82.4 (31.7)	-	228	-	79.5 (35.5)	-	-	2.8 (-3.4 to 8.3)	Mean Diff	0.57
		SF-36 Role limitation-physical;	IG1	•	275	-	65.2 (39.4)	-	260	ı	73.2 (38.8)		-	0.9)	Mean Diff	0.008
Quality of life continued		scale NR; NR		p26	259	-	80.2 (32.5)	-	229	-	82.1 (32.6)	-	-	-1.9 (-7.2 to 3.5)	Diff	0.34
Continued	Morrell,	SF-36 Social functioning;	IG1	p06	281	-	-	-	26 8	-	80.2 (23.8)	-	-	-3.8 (-7.7 to 0.3)	Mean Diff	0.03
	200082	scale NR; NR		p26	257	-	83.6 (22)	-	233	-	84 (23.6)	-	-	-0.4 (-4.7 to 4)	Mea nDiff	0.36

Outcome	Author, Year	Outcome unit measured; Scale range; Lower outcome is (better/worse)	Group (Sub- group)	FU	lG n	IG BL Mean (SD)	IG FU Mean (SD)	IG Change Mean (SD)	u 90	CG BL Mean (SD)	CG FU Mean (SD)	CG Change Mean (SD)	BG Diff in Change Mean (95% CI)	BG ES Mean (95% CI)	BG Measure	BG PValue
		SF-36 Vitality; scale	IG1	p06	282	-	49.7 (21.3)	-	268	-	50.3 (20.9)	-	-	-0.6 (-4.1 to 3)	Mean Diff	0.81
		NR; NR		p26	252	-	56.1 (21.1)	-	228	-	54.7 (21.3)	-	-		-	0.49
		SF-36 Bodily pain; scale	IG1	p0	503	-	61.8 (25.7)	-	501	1	61 (24.6)	-	-		ı	-
		NR; worse		p13	336	-	82.7 (21.3)	-	379	-	82.3 (21.9)	-	-	0.1 (-2.9 to 3)*	Mean Diff	-
				p26	336	-	87.3 (17.9)	-	360	-	85.9 (19.3)	-	-	-1 (-3.8 to 1.7)*	Mean Diff	-
		SF-36 General	IG1	p0	503	-	78.9 (17.4)	-	501	1	79.5 (15.9)	-	-		1	-
	Reid, 2002 ¹⁰⁶	health; scale NR; worse		p13	336	-	79.8 (18.3)	-	379	•	79.2 (16.6)	-	-	-1.3 (-3.1 to 0.4)*	Mean Diff	-
				p26	336	1	80.4 (17.2)	-	360	1	79.5 (17)	-	-	-1.4 (-3.3 to 0.5)*	Mean Diff	ı
		SF-36 Mental health; scale	IG1	p0	503	-	72.2 (17)	-	501	1	73.3 (15.1)	-	-	-	ı	ı
		NR; worse		p13	336	-	75.6 (16.8)	-	379	-	76.6 (15.1)	-	-	0.1 (-1.8 to 2.1)*	Mean Diff	-
				p26	336	-	76.5 (17)	-	360	-	76 (15.5)	-	-	-1.1 (-3.2 to 1)*	Mean Diff	-
		SF-36 Physical	IG1	p0	503	-	86 (18.1)	-	50 1	-	84.5 (17.9)	-	-		-	-
Quality of life continued		functioning; scale NR;		p13	336	-	90.8 (14.5)	-	379	-	90.8 (13.4)	-	-	0.6 (-1.2 to 2.4)*	Mean Diff	-
		worse	10.	p26	336	-	93.7 (11.7)	-	360	-	92.7 (14)	-	-	-0.6 (-2.4 to 1.2)*	Mean Diff	-
	Reid,	SF-36 Role emotional;	IG1	p0	503	-	73.9 (37.4)	-	501	-	74.7 (37)	-	-	-	-	-
	2002 ¹⁰⁶	scale NR; worse		p13	336	-	79.9 ()	-	379	-	82.7 (31.9)	-	-	2.2 (-2.5 to 6.9)*	Mean Diff	-
	-			p26	336	-	86.1 (29.5)	-	360	-	86.3 (29.8)	-	-	-0.2 (-4.5 to 4.1)*	Mean Diff	-
		SF-36 Role physical;	IG1	p0	503	-	56.6 (41.7)	-	501	-	53.2 (41.4)	-	-	-	_	-
Quality of life continued		scale NR; worse		p13	336		82.7 (30.9)		379		83.6 (30.7)		-	1.9 (-2.4 to 6.2)*	Mea nDiff	

Outcome	Author, Year	Outcome unit measured; Scale range; Lower outcome is (better/worse)	Group (Sub- group)	FU	IG n	IG BL Mean (SD)	IG FU Mean (SD)	IG Change Mean (SD)	u ១၁	CG BL Mean (SD)	CG FU Mean (SD)	CG Change Mean (SD)	BG Diff in Change Mean (95% CI)	BG ES Mean (95% CI)	BG Measure	BG PValue
				p26	336	-	87.6 (26)	-	360	-	87.9 (26.2)	-	-	1.1 (-2.7 to 4.9)*	Mean Diff	-
		SF-36 Social functioning;	IG1	·	503	-	72.1 (24.3)	-	501	-	72.8 (22.5)	-	-		-	-
		scale NR; worse		p13	336	-	84.9 (20.4)	-	379	-	85.9 (19.1)	-	-	0.9 (-1.8 to 3.6)	Mean Diff	-
				p26	336	-	88.4 (19.5)	-	360	-	87.9 (18.8)	-	-	-0.7 (-3.4 to 2)*	Mean Diff	-
		SF-36 Vitality; scale NR;	IG1		503	-	48.1 (19.6)	-	501	-	48.6 (18.6)	-	-		-	-
		worse		p13	336	-	58.6 (20.2)	-	379	-	58.5 (18.4)	-	-	-0.3 (-2.7 to 2.1)*	Mean Diff	-
				p26	336	-	60.9 (19.8)	-	360	-	58.6 (20.2)	-	-	-2.4 (-5 to 0.3)*	Mean Diff	-
		SF-36 Bodily pain; scale 0- 100; worse	IG1	•	467	-	77.7 (23.2)	-	450	-	78.6 (23.5)	-	-0.59 (-3.95 to 2.13	-	Mean Diff	NR
		SF-36 General health; scale 0-100; worse	IG1	p26	467	-	72.2 (20.9)	-	450	-	73.2 (21)	-	-0.73 (-3.75 to 1.72)		Mean Diff	NR
		SF-36 Mental health; scale 0-100; worse	IG1	p26	467	-	69.7 (18.8)	-	450	-	71.2 (18.1)	-	-1.23 (-3.91 to 0.89)	-	Mean Diff	NR
	Small, 2000 ⁴⁴	SF-36 Physical functioning; scale 0-100; worse	IG1	p26	467	-	86.1 (17.4)	-	450	-	85.7 (18.4)	-	0.32 (-1.96 to 2.73)	-	Mean Diff	NR
Quality of life continued		SF-36 Role functioning (emotional); scale 0-100; worse	IG1	p26	467	-	73.3 (38.1)	-	450	-	80 (35.7)	-	-2.31 (-10.48 to -0.84)	-	Mean Diff	NR
		SF-36 Role functioning (physical); scale 0-100; worse	IG1	p26	467	-	73.9 (35.1)	-	450	1	76.2 (35.3)	-	-1.02 (-6.98 to 2.22)	-	Mean Diff	NR

Outcome	Author, Year	Outcome unit measured; Scale range; Lower outcome is (better/worse)	Group (Sub- group)	FU	IG n	IG BL Mean (SD)	IG FU Mean (SD)	IG Change Mean (SD)	CG n	CG BL Mean (SD)	CG FU Mean (SD)	CG Change Mean (SD)	BG Diff in Change Mean (95% CI)	BG ES Mean (95% CI)	BG Measure	BG PValue
		SF-36 Social functioning; scale 0-100; worse	IG1	p26	467		78.8 (24.3)	-	450	-	80.5 (23.7)	-	-1.07 (-4.80 to 1.42)	-	Mean Diff	NR
		SF-36 Vital; scale 0-100; worse	IG1	p26	467		50.1 (22.4)	-	450	-	51.3 (21.8)	-	-0.82 (-4.07 to 1.68	-	Mean Diff	NR
	Dennis,	UCLA loneliness	IG1	p12	297	-	19.6 (6.2)	-	316	-	20.1 (6.3)	-	-	1.1	t test	0.28
Social support	2009 ⁷⁷	scale; scale NR; unclear		p24	289	-	18.8 (6.3)	-	311	-	19.4 (6)	-	-	-	-	0.17
	Morrell,	DUFSS; NR; NR	IG1	p06	260	-	16.7 (6.7)	-	253	-	16.6 (7.4)	-	-	0 (-1.3 to 1.3)	Diff	0.63
	200082			p26	240		17.1 (6.8)	-	225	-	16.7 (7.3)	-	-	0.4 (-0.9 to 1.8)	Mean Diff	0.29
	Ortiz Collado, 2014 ⁸⁹	Functional Social Support Questionnaire; scale 0-40; worse	IG1	p09	69	26.8 (8.2)	27.4 (8.3)	0.6 (8.3)	58	26.6 (8.1)	29 (9.1)	2.4 (8.6)	-1.8 (-4.8 to 1.1)	-1.8 (-4.8 to 1.1)	-	0.35
		Number of social	IG1	p13	336	-	2.4 (1.2)	-	379	-	2.4 (1.1)	-	-	0 (-0.2 to 0.2)	Mean Diff	-
Social support	Reid,	supports; scale NR; worse		p26	336	-	2.4 (1.1)	-	360	-	2.4 (1.2)	-	-	0 (-0.2 to 0.1)	Mean Diff	-
	2002 ¹⁰⁶	Social support satisfaction;	IG1	p13	336	-	5.3 (0.8)	-	379	-	5.3 (0.8)	-	-	0 (-0.2 to 0.1)	Diff	-
		scale 1-6; worse		p26	336	-	5.3 (0.7)	-	360	-	5.3 (0.7)	-	-	-0.1 (-0.2 to 0.1)*	Diff	-
		Interpersonal Support	IG1	p15	40	-	-	-	37	56.9 (NR)	57.7 (NR)	0.8 (NR)	-	-0.6 (-7.5 to 6.3)*	Beta	-
	Tandon, 2014 ³⁸	Evaluation List; scale 0-		p27	41	-	-	-	35	56.9 (NR)	58.6 (NR)	1.7 (NR)	-	-0.8 (-7.6 to 6.1)*	Beta	-
		120; worse		p40	41	-	-	-	34	56.9 (NR)	52.2 (NR)	-4.7 (NR)	-	6.7 (-0.2 to 13.6)*	Beta	-

Outcome	Author, Year	Outcome unit measured; Scale range; Lower outcome is (better/worse)	Group (Sub- group)	FU	lG n	IG BL Mean (SD)	IG FU Mean (SD)	IG Change Mean (SD)	CG n	CG BL Mean (SD)	CG FU Mean (SD)	CG Change Mean (SD)	BG Diff in Change Mean (95% CI)	BG ES Mean (95% CI)	BG Measure	BG PValue
		Partner support;	IG1	p61	132	-	18 (4)	-	267	-	17.7 (4.7)	-	-	0.2 (-0.6 to 1.2)	Mean Diff	-
Social support	Wiggins,	scale 6-24; worse	IG2	p61	133	-	17.9 (3.9)	-	267	-	17.7 (4.7)	-	-	0.2 (-0.8 to 1)	Mean Diff	-
continued	2004 ⁶⁷	Social support;	IG1	p87	132	-	18 (7.3)	-	273	-	18.5 (7.8)	-	-	-0.8 (-1.8 to 0.3)	Mean Diff	-
		scale 0-40; better	IG2	p87	145		18.5 (7.5)	-	273	-	18.5 (7.8)		1	-0.5 (-1.6 to 0.6)	Mean Diff	-

^{*} Adjusted

Abbreviations: BG = between group; BSQ = Behavior Screening Questionnaire; CG = control group; CI = confidence interval; DAS(S) = Dyadic Adjustment Scale; Diff = difference; DUFSS = Duke Functional Social Support; EPDS = Edinburgh Postnatal Depression Scale; EQ-5D = EuroQol-5D FU = followup; g = weeks' gestation; IG = intervention group; LIFE-RIFT = Range of Impaired Functioning Tool; MCS = mental component score; mL = milliliters(s); NA = not applicable; NR = not reported; p = weeks' postpartum; PABS = Positive Affect Balance Scale; PCS = physical component score; PPAQ = Postpartum Adjustment Questionnaire; SD = standard deviation; SF-12 = short form-26; UCLA = University of California, Los Angeles

Appendix G. Depression Symptom Severity Scales

Instrument	Number of Items	Scoring Range	Administration Time	Typical Cut-Points
Beck Depression Inventory (BDI/BDI-II)	21	0-63	10 minutes	11 = mild 17 = borderline clinical 21 = moderate 31 = severe 40 = extreme
Center for Epidemiologic Studies Depression Scale (CES-D)	20	0-60	10 minutes	16
Edinburgh Postnatal Depression Scale (EPDS)	10	0-30	5 minutes	0-9 = mild distress 10-12 = moderate distress 13 = high likelihood of diagnosis
General Health Questionnaire (GHQ)	60 (full questionnaire)	Varied	6-8 minutes	Varied
Geriatric Depression Scale (GDS Long Form)	30	0-30	5 minutes	0-9 = normal 10-19 = mild 20-30 = severe
Geriatric Depression Scale, 15 item (GDS Short Form)	15	0-15	5-7 minutes	≥ 6
Hamilton Depression Rating Scale (HDRS/HAM-D)	17	0-54	15 minutes	7-17 = mild 18-24 = moderate ≥24 = severe
Hospital Anxiety and Depression Scale (HADS)	14 (7 specific to depression)	0-21	2-5 minutes	≥ 8
Leverton Questionnaire (LQ)	24	0-48	NR	11-14 = risk of minor depression 15+ = risk of major depression
Montgomery-Asberg Depression Rating Scale (MADRS)	10	0-60	15 minutes	15 = mild 25 = moderate 31 = severe 44 = very severe
Patient Health Questionnaire– Depression (PHQ-9)	9	0-27	5-10 minutes	<5 = minimal 5-9 = mild 10-14 = moderate 15-19 = moderately severe 20-27 = severe
Profile of Mood States (POMS)	65 The depression subscale (POMS-D) contains 15 items	0-60	8-10 minutes	Not established
Symptom Checklist (SCL-90-r)	90	NR	12-15 minutes	NR

Abbreviations: NR = not reported

Appendix H. Accuracy of Screening Instruments to Predict Perinatal Depression

Austin and Lumley¹²⁹ summarized 16 studies investigating prenatal tools for predicting postpartum depression, including the Beck Depression Inventory, Edinburgh Postnatal Depression Scale (EPDS), Eysenck Personality Inventory, General Health Questionnaire, Schedule for Affective Disorders and Schizophrenia, Spielberger State/Trait Anxiety Scale, Spanier Dyadic Adjustment Scale, Sarason Social Support Scale, and the Social Support Questionnaire. The authors concluded that none of the screening instruments were appropriate for routine use during pregnancy. Many of the studies, they found, had insufficient sample sizes, utilized tools that had not been validated for use in the study population (e.g., use of a postpartum measure in pregnant women), or did not provide sufficient information about the psychometric properties of the tool or how it had been developed. Additionally, cutoff scores varied considerably across studies.

Appendix H Table 1 summarizes the five studies published since 2003 that have investigated the ability of tools used during the prenatal or early postpartum period to predict subsequent development of postpartum depression. Most of these studies utilized self-report instruments, primarily the EPDS. 119, 130-133 All five of the studies reported that EPDS scores during the prenatal or early postpartum period (2-7 days postpartum) were predictive of depressive symptoms later in the postpartum period. In terms of the EPDS predicting future depression, the studies reported sensitivity ranging from 67 to 85 percent, specificity ranging from 65 to 95 percent, and positive predictive value (PPV) ranging from 43 to 67 percent. The EPDS cutoff scores varied considerably across the five studies—from >8 to >15 (with higher scores indicating more symptomatology) —and the timing of outcomes assessment ranged from 4 to 8 weeks postpartum. One study¹³⁰ assessed women at two postpartum time points and reported that EPDS scores at 1 week postpartum were predictive of future EPDS scores at both 4 weeks (OR 30.3, 95% CI, 17.5 to 42.3) and 8 weeks (OR 19.1, 95% CI 11.0 to 32.9) postpartum. Four of the five studies used the EPDS to assess depressive symptoms at both baseline and followup. Only one study¹¹⁹ utilized a clinician-administered diagnostic interview to assess depressive symptoms at followup; it found that EPDS scores at 3-5 days postpartum were predictive of a diagnosis of major or minor depression at 8 weeks postpartum (sensitivity 82%, specificity 95%).

The remaining self-report instruments were the Antenatal Risk Questionnaire (ARQ), ¹³⁴ Antenatal Psychosocial Questionnaire (APQ), ¹³¹ Postpartum Adjustment Scale (PDS), ¹³⁵ Postpartum Depression Predictors Inventory-Revised (PDPI-R), ¹³⁶ Predictive Index of Postnatal Depression (PIPD), ¹³⁷ Pregnancy Risk Questionnaire (PRQ), ¹³⁸ and the Swedish Universities Scale of Personality (SSP). ¹³⁹ All instruments but the APQ were predictive of future symptoms of depression in the postpartum period, albeit many findings were quite modest and require replication. Sensitivity of these instruments ranged from 44 (PRQ) to 76 percent (PDPI-R), specificity ranged from 46 (PDPI-R) to 92 percent (PRQ), and PPV ranged from 23 (PIPD) to 37 percent (PAQ). Only one item on the APQ predicted postpartum depression: emotional abuse as a child (OR 15.24, 95% CI, 1.36 to 171.32).

Two studies investigated the utility of a clinician tool, the Brisbane Postnatal Depression Index (BPDI), to predict future depression symptoms at 4 months postpartum. ^{140, 141} The first portion of the BPDI is administered at the "booking in visit" (typically by 10 weeks' gestation), the second portion at 3 days postpartum (or before discharge from hospital). The index also incorporates data from several self-administered questionnaires, including the Maternity Social Support Scale,

Appendix H. Accuracy of Screening Instruments to Predict Perinatal Depression

the Royal Women's Hospital Patient Satisfaction Form, the Kennerly Blues Scale, and the Brisbane Mother Baby Scale score. These two studies reported sensitivity ranging from 36 to 47 percent, specificity from 88 to 92 percent, PPV at 40 percent, and NPV at 91 percent. While this index shows promise in identifying women at risk for postpartum depression, collating data from multiple timepoints and sources could prove burdensome to the clinician. Furthermore, the authors concluded that the sensitivity and specificity of this instrument require improvement prior to utilizing it as a routine measure of prediction. ¹⁴¹

One study utilized the anxiety modules of the Mini International Diagnostic Interview for DSM-IV, a structured interview administered by a clinician, to assess for diagnoses of generalized anxiety, social phobia, obsessive-compulsive disorder, agoraphobia, panic disorder, and post-traumatic stress disorder during the third trimester of pregnancy. They reported that women with anxiety disorders during pregnancy were more likely to experience depression symptoms at 6 weeks postpartum (aOR 2.7, 95% CI, 1.1 to 6.3), even after adjusting for major depression symptoms during pregnancy.

Appendix H Table 2 summarizes several intervention studies included in the main review that utilized a variety of screening methods to identify women at risk for developing postpartum depression, including the Center for Epidemiologic Studies Depression Scale (CES-D), Cooper Survey Questionnaire (CSQ), EPDS, Leverton Questionnaire, PIPD, and the Riguetti-Veltema Interview. For the purposes of this contextual question, the most relevant data are the depression outcomes of the women identified as high risk due to elevated depressive symptoms at baseline who were not exposed to an intervention intended to prevent postpartum depression (i.e., the control participants). In control participants, incidence of depressive episodes or presence of elevated postpartum depression symptoms were observed in 10 to 33 percent in women identified as high risk based on CES-D baseline cutoff score of 16 or a history of depression. ^{38, 79, 83, 84} Twenty to 31 percent using a CSQ cutoff of 27, ^{42, 87} 25 to 52 percent using an EPDS cutoff of 9, ^{77, 105} 10 percent using an LQ cutoff of 11, ⁹³ 9 to 21 percent using a PIPD cutoff of 15, ⁹⁵ and 45 percent using a Riguetti-Veltema cutoff of 3. ⁸⁹

In summary, the EPDS and the CES-D appear to be the most commonly utilized tools for identifying women at risk for developing postpartum depression. Many of the same limitations noted in the Austin and Lumley review¹²⁹ carry over to the literature published since that time. While many other patient- or clinician- administered tools have also shown promise, additional research is required to support the use of these tools in routine clinical practice. Finally, it is important to note that this contextual question was not reviewed systematically; included studies were not formally rated for quality and some relevant studies may have been excluded inadvertently.

Appendix H Table 1. Studies That Have Investigated the Ability of Tools Used During Prenatal or Early Postpartum Period to Predict Subsequent Development of Postpartum Depression

Author	N	Predictor (Cut-off Score)	Туре	Baseline Timepoint	Outcome (Cut- off Score)	Outcome Timepoints	Summary of Results
Austin, 2013 ¹³⁴	1196	ANRQ (<u>></u> 23)	Self- administered	32 weeks gestation	CIDI (diagnosis of major depression)	2 or 4 months postpartum	ANRQ scores in late pregnancy were predictive of major depression at 2 or 4 months postpartum (sensitivity 62%, specificity 64%, PPV 30%, OR 6.3, 95% CI, 3.5-11.5).
Austin, 2005 ¹³⁸	1296	PRQ (<u>></u> 46)	Self- administered	32 weeks gestation	CIDI (diagnosis of major depression)	2 or 4 months postpartum	PRQ scores in late pregnancy were predictive of depression symptoms at 2 or 4 months postpartum (sensitivity 44%, specificity 92%, PPV 24%, OR 9.18, 95% CI NR).
Beck, 2006 ¹³⁶	139	PDPI-R (>10.5)	Self- administered	Third trimester	EPDS (NR)	2 and 6 months postpartum	PDPI-R scores in late pregnancy were predictive of depression symptoms at 2 and 6 months postpartum (sensitivity 76%, specificity 46%). Data for other cutoff scores available in Beck 2006 Table 3.
Davis, 2008 ¹³⁵	200	PAQ (<u>></u> 4)	Self- administered	Post- delivery (hospital)	PDSS (<u>></u> 80)	6 weeks postpartum	PAQ scores post-delivery were predictive of depression symptoms at 6 weeks postpartum (PPV 37%, NPV 90%). Correlation between the baseline and outcome measures was moderate (0.28).
Dennis, 2004 ¹³⁰	594	EPDS (>9)	Self- administered	1 week postpartum	EPDS (>9)	4 and 8 weeks postpartum	EPDS scores at one week postpartum were predictive of depression symptoms at 4 weeks (sensitivity 83%, specificity 86%, PPV 64%, NPV 94%; OR 30.3, 95% CI 17.5-42.3) and 8 weeks (sensitivity 79%, specificity 83%, PPV 55%, NPV 94%; OR 19.1, 95% (CI 11.0-32.9) postpartum. Data for >12 cutoff scores also available in Dennis 2004, Table 1.
Edwards, 2008 ¹³¹	154	EPDS (≥10), APQ (NR)	Self- administered	Antenatally, not otherwise specified	EPDS (<u>></u> 10)	6 weeks postpartum	Women who met case criteria for depression antenatally were significantly more likely to also meet criteria for postnatal depression (chi-square = 22.72, p = 0.000). Only one item on the APQ predicted postnatal depression: emotional abuse as a child (OR 15.24, 95% CI, 1.36-171.32).
Honey, 2003 ¹³⁷	306	PIPD (<u>></u> 27)	Self- administered	Third trimester	EPDS (<u>></u> 13)	6 weeks postpartum	PIPD scores in late pregnancy were predictive of depression symptoms at 6 weeks postpartum (sensitivity 51%, specificity 79%, PPV 23%).

Appendix H Table 1. Studies That Have Investigated the Ability of Tools Used During Prenatal or Early Postpartum Period to Predict Subsequent Development of Postpartum Depression

Author	N	Predictor (Cut-off Score)	Туре	Baseline Timepoint	Outcome (Cut- off Score)	Outcome Timepoints	Summary of Results
Iliadis, 2015 ¹³⁹	1037	SSP (NR)	Self- administered	Late pregnancy	EPDS (≥12), DSRS (met DSM-IV criteria for depression)	6 weeks and 6 months postpartum	Neuroticism scores during late pregnancy were associated with increased depression symptoms at 6 weeks postpartum (aOR = 3.4, 95% CI, 1.8-6.5 and 6 months postpartum (aOR = 3.9, 95% CI, 1.9-7.9). Somatic trait anxiety scores during late pregnancy were associated with increased depression symptoms at six weeks postpartum (aOR = 2.1, 95% CI, 1.2-3.5). Psychic trait anxiety scores during late pregnancy was associated with increased depression symptoms at six weeks postpartum (aOR = 1.9, 95% CI, 1.1-3.1). Mistrust scores during late pregnancy were associated with increased depression symptoms at six months postpartum (aOR 1.9, 95% CI, 1.1-3.4)
Ingram, 2007 ¹³²	118	EPDS (≥ 13/ <u>></u> 15)	Self- administered	30-36 weeks gestation	EPDS (<u>></u> 13)	6 weeks postpartum	EPDS scores during late pregnancy were predictive of depression symptoms at 6 weeks postpartum. Cutoff of 13: sensitivity 67%, specificity 90%, PPV 35%, OR 17.82 (95% CI, 3.90-81.4). Cutoff of 15: sensitivity 67%, specificity 97%, PPV 67%, OR 70.67 (95% CI, 11.7-427).
Jardri, 2006 ¹¹⁹	363	EPDS (> 8)	Self- administered	3-5 days postpartum	MINI (diagnosis of major or minor depression)	8 weeks postpartum	EPDS scores at 3-5 days postpartum were predictive of depression diagnoses at 8 weeks postpartum (sensitivity 82%, specificity 95%, PPV 43%).
Sutter- Dallay, 2004 ¹⁴²	497	MINI (DSM-IV diagnoses of generalized anxiety, social phobia, obsessive-compulsive disorder, agoraphobia, panic disorder, post-traumatic stress disorder)	Clinician structured interview	Third trimester	EPDS (>12)	6 weeks postpartum	Women with anxiety disorders during pregnancy were more likely to experience postpartum depression symptoms at 6 weeks than women without anxiety disorders (aOR 2.7, 95% CI, 1.1-6.3).

Appendix H Table 1. Studies That Have Investigated the Ability of Tools Used During Prenatal or Early Postpartum Period to Predict Subsequent Development of Postpartum Depression

Author	N	Predictor (Cut-off Score)	Туре	Baseline Timepoint	Outcome (Cut- off Score)	Outcome Timepoints	Summary of Results
Teissedre, 2004 ¹³³	1154	EPDS (<u>></u> 10)	Self- administered	2-3 days postpartum	EPDS (>10)	4-6 weeks postpartum	EPDS scores at 2-3 days postpartum were predictive of depression symptoms at 4-6 weeks postpartum (sensitivity 85%, specificity 64%, PPV 54.4%). Data for other cutoff scores available in Teissedre 2004, Table 3.
Webster, 2003 ¹⁴⁰	1762	BPDI (<u>></u> 6)	Clinician tool	3 days postpartum	EPDS (>12)	4 months postpartum	Index scores at 3 days postpartum were predictive of depression symptoms at 4 months postpartum (sensitivity 36.3%, specificity 92%, PPV 39.8%, NPV 90.8%). Data for other cutoff scores available in Webster 2003 Table 4.
Webster, 2006 ¹⁴¹	353	BPDI (<u>></u> 6)	Clinician tool	Post- delivery (hospital)	EPDS (>12)	4 months postpartum	Index scores at thre3e days postpartum were predictive of depression symptoms at 4 months postpartum (sensitivity 47.5%, specificity 88.5%, PPV 39.6%, NPV 91.4%).

Abbreviations: ANRQ = Antenatal risk questionnaire; aOR = adjusted odds ratio; APQ = Antenatal Psychosocial Questionnaire; BPDI = Brisbane Postnatal Depression Index; CESD = Center for Epidemiologic Studies Depression scale; CI = confidence interval; CSQ = Cooper Survey Questionnaire; DSM-IV = DSM-IV = Diagnostic and Statistical Manual of Mental Disorders, fourth version; DSRS = Depression Self-Rating Scale; EPDS = Edinburgh Postnatal Depression Scale; MDE = major depressive episode; MINI = Mini International Neuropsychiatric Interview; MMS = maternal mood screener; NR = not reported; NPV = negative predictive value; OR = odds ratio; PAQ = Postpartum Adjustment Questionnaire; PDPI-R = Postpartum Depression Predictors Inventory-Revised; PIPD = Predictive Index of Postnatal Depression; PPV = positive predictive value; PRQ = Pregnancy Risk Questionnaire; SCID = Structured Clinical Interview; SSP = Swedish Universities Scale of Personality

Appendix H Table 2. Summary of Included Studies That Utilized Screening Methods to Identify Women at Risk for Developing Postpartum Depression

High-Risk Criteria (Cut- off Score)	Author	N	Туре	Baseline Timepoint	Outcome Timepoints	Outcome	Depression incidence CG %	Depression incidence IG %
CES-D (≥ 16) or past history of major depressive	Munoz, 2007 ⁸³	41	Self-administered	12-32 weeks gestation	12 months postpartum	MMS (diagnosis of major depressive episode)		
episode							25%	14%
CES-D (≥ 16) or a personal of family history of	Le, 2011 ⁸⁴	217	Self-administered	≤ 24 weeks gestation	12 months postpartum	MDE Screener (diagnosis of major depressive episode)		
depression							10%	8%
CES-D (> 16) or a lifetime depressive episode, but not currently meeting criteria for	Tandon, 2011 ⁷⁹	61	Self-administered	Pregnancy to 6 months postpartum	3 months post- intervention	MMS (diagnosis of major depressive episode)		
depression							33%	9%
CES-D (≥ 16) or a lifetime depressive episode, but not currently meeting criteria for	Tandon, 2014 ²⁴	78	Self-administered	Pregnancy to 6 months postpartum	6 months post- intervention	SCID-I (diagnosis of major depressive episode)		9,0
depression							32%	15%
CSQ (> 27) and not currently	Zlotnick, 2006 ⁸⁷	99	Self-administered	23-32 weeks gestation	3 months postpartum	LIFE (NR)		
depressed							20%	4%
CSQ (≥ 27) and not currently	Zlotnick, 2016 ⁴²	205	Self-administered	20-35 weeks gestation	6 months postpartum	LIFE (>5 two weeks in a row)		
depressed							31%	16%
EPDS (> 9)	Dennis, 2003 ¹⁰⁵	42	Self-administered	8-12 weeks postpartum	4 and 8 weeks post-randomization	EPDS (>12)	41% at 4 weeks; 52% at 8 weeks	10% at 4 weeks; 15% at 9 weeks

Appendix H Table 2. Summary of Included Studies That Utilized Screening Methods to Identify Women at Risk for Developing Postpartum Depression

High-Risk Criteria (Cut- off Score)	Author	N	Туре	Baseline Timepoint	Outcome Timepoints	Outcome	Depression incidence CG %	Depression incidence IG %
EPDS (> 9)	Dennis, 2009 ⁷⁷	701	Self-administered	0-2 weeks postpartum	12 weeks postpartum	EPDS (>12)	25%	14%
LQ (> 11)	Kozinsky, 2012 ⁹³	324	Self-administered	Second trimester	6-8 weeks postpartum	LQ (<u>></u> 12)	10%	5%
PIPD (> 15)	Cooper, 2015 ⁹⁵	301	Self-administered	20 weeks gestation	8 weeks to 18 months postpartum	SCID (diagnosis of major depressive episode)	9%-21%	4-26%
Riguetti- Veltema Interview	Ortiz Collado, 2014 ⁸⁹	184	Interview	≤ 20 weeks gestation	5-12 weeks postpartum	EPDS (≥12)	4.50	0.404
Interview (≥ 3)	2014 ⁸⁹						45%	34

Abbreviations: CESD = Center for Epidemiologic Studies Depression scale; CG = control group; CSQ = Cooper Survey Questionnaire; DSM-IV = DSM-IV = Diagnostic and Statistical Manual of Mental Disorders, fourth version; DSRS = Depression Self-Rating Scale; EPDS = Edinburgh Postnatal Depression Scale; IG = intervention group; LIFE-RIFT = Range of Impaired Functioning Tool; LQ = Leverton Questionnaire; MDE = major depressive episode; MINI = Mini International Neuropsychiatric Interview; MMS = maternal mood screener; NR = not reported; SCID = Structured Clinical Interview

Trial identifier	Study Name	Location	Estimated N Age range	Intervention	Outcome Measures	Status
NCT02818075	Mobile Phone Based Peer Support to Prevent Postpartum Depression Among Adolescent Mothers	Canada	40 16-24 years	Mobile Phone Based Peer Support vs Usual Care	Feasibility as assessed by the Participant Eligibility Assessment Form Acceptability as assessed by the validated Peer Support Evaluation Inventory Compliance as assessed by the Activity Log Form Support strategies as assessed by the Activity Log Form Edinburgh Postnatal Depression Scale State-Trait Anxiety Inventory (STAI) Short Form Social Support Questionnaire (SSQ6) Health Services Utilization Questionnaire	Recruiting Start date: Apr 2016 Est completion date: Dec 2016
NCT02323152	Prevention of postpartum depression development in women with very high risk (PROGEA)	Spain	135 18-60 years	Psychoeducation vs Standard care	Depression Scale Vulnerable personality Physical Activity Questionnaire Temperament Style	Unknown status Start date: Sep 2012 Est completion date: Sep 2016
NCT02121015	Online Collaborative Learning Intervention to Prevent Perinatal Depression	United States	210 18+ years	E-intervention with group vs Self-Directed use of e- intervention	Change in depression symptoms over time as measured by the Inventory of Depression and Anxiety Symptoms (IDAS) Usability and satisfaction based on the USE measure Diagnosis of Major Depressive Disorder based on the Mini International Neuropsychiatric Interview (MINI) Site usage as measured by the number of logins to the site over the course of the intervention	Active, not recruiting Start date: May 2016 Est completion date: Jul 2017
JPRN- UMIN0000207 90	Antenatal couple- based parenting support for preventing postpartum depression: Clinical application and evaluation of the program	Japan	30 couples NR	Couple antenatal session and information via mail vs usual care	Edinburgh Postnatal Depression Scale at one and a half months after the expected date of delivery	Start date: Jan 2016 Est completion date: Mar 2017

235

Trial identifier	Study Name	Location	Estimated N Age range	Intervention	Outcome Measures	Status
NCT01883479	Effect of Exercise and Wellness Interventions on Preventing Postpartum Depression (HM2)	United States	450 21-45 years	Telephone support with support for Exercise or Wellness vs Usual care	Depression Depressive Symptoms	Completed Start date: Dec 2012 Est completion date: May 2017
NCT01482832	Interpersonal Therapy-Based Treatment to Prevent Postpartum Depression in Adolescent Mothers (REACH 2)	United States	250 12-19 years	Interpersonal therapy-based treatment vs Standard care	Diagnosis of depression Degree of depressive symptoms	Active, not recruiting Start date: Dec 2011 Est completion date: Apr 2018
NCT02843022	Effectiveness of a Web-based Nursing Intervention in the Reduction of Postpartum Depression and Parenting Stress. (Enhancing Follow- up Mechanisms for Women at Risk for Postpartum Depression)	United States	683 18+ years	Usual care vs Usual care + Text messages vs Text messages + nurse phone call if requested	postpartum depression symptoms breastfeeding outcomes patient satisfaction/experience Parenting stress	Active, not recruiting Start date: Nov 2015 Est completion date: Feb 2018
NCT02505984	Preventing Postpartum Depression With Intranasal Oxytocin (IN-OXT)	United States	90 18-50 years	Oxytocin vs Placebo	Depression symptoms Mother-infant bonding Posttraumatic stress symptoms Child development	Recruiting Start date: Oct 2015 Est completion date: Dec 2019

Trial identifier	Study Name	Location	Estimated	Intervention	Outcome Measures	Status
			N Age range			
NCT03024645	Be a Mom: Effectiveness of a Web-based Preventive Intervention for Postpartum Depression (BeAMom)	Portugal	1000 18-50 years	Web-based CBT (Be A Mom) vs Usual care Web-based CBT with partner (Be A Mom) vs Usual care	Number of women with clinically significant postpartum depressive symptoms (EPDS > 12) at 4 months postpartum Number of women with clinically significant postpartum depressive symptoms (EPDS > 12) at 12 months postpartum Changes from baseline in the severity of depressive symptoms Changes from baseline in anxiety symptoms Changes from baseline in quality of life Changes from baseline in dyadic adjustment Changes from baseline in maternal confidence Changes from baseline in the frequency of negative automatic thoughts Changes from baseline in psychological flexibility Changes from baseline in self-criticism and self-compassion Changes from baseline in emotional regulation Acceptability of the program for postpartum women as measured by number of website logins Feasibility of the program for postpartum women as measured by website average visit length Feasibility of the program for postpartum women as measured by number of exercises completed Feasibility of the program for postpartum women as measured by dropout rate.	Enrolling by invitation Start date: Aug 2017 Est completion date: Jun 2019
NCT02833519	Effect of Group Exercise on Mental Wellbeing Among Pregnant Women at Risk of Perinatal Depression: A Randomized Controlled Clinical Trial	Denmark	300 18+ years	Group exercise vs Usual care	World Health Organisation Five Well-being Index (WHO-5). Edinburgh Postnatal Depression Scale (EPDS) The 12-item General Health Questionnaire (GHQ-12) Spielbergers State Anxiety Inventory (STAI) Pittsburgh Sleep Quality Index (PSQI) Percentage of participants with sick leave Episodes of hospitalization, measured in number of hospitals admissions Hospitalization, length of stay Percentage of participants with respectively spontaneous onset of labor or inducted labor Use of epidural anaesthesia Duration of labor Mode of delivery. Percentage of participants with respectively spontaneous delivery, vacuum extraction or cesarean section Birth weight in kilograms Birth length in centimeters	Enrolling by invitation Start date: Aug 2016 Est completion date: Mar 2019

Trial identifier	Study Name	Location	Estimated N Age range	Intervention	Outcome Measures	Status
NCT02791932	Effect of Exercise on Perinatal Depression	United States	200 18+ years	Exercise vs Usual care	Edinburgh Postnatal Depression Scale Postpartum Weight Retention	Recruiting Start date: NR
						Est completion date: Oct 2019
ISRCTN14864 807	Telephone-based peer support intervention programme for prevention of postnatal depression	Singapor e	118 21+ years	Peer support vs Usual care	Postnatal depression is measured using Edinburgh Post Natal Depression Scale and Patient Health Questionnaire at recruitment (baseline), 4 weeks and 12 weeks postpartum 1. Anxiety is measured using State Trait Anxiety Inventory at recruitment (baseline), 4 weeks and 12 weeks postpartum 2. Loneliness is measured using UCLA Loneliness Scale at recruitment (baseline), 4 weeks and 12 weeks postpartum 3. Social support is measured using Perceived Social Support for Parenting (PSSP) at recruitment (baseline), 4 weeks and 12 weeks postpartum	Ongoing Start date: Jul 2017 Est completion date: NR
JPRN- UMIN0000299 78	Evaluation of early nursing intervention program to prevent postpartum depression for couples	Japan	300 20+ years	Nursing intervention vs usual care	EPDS, K6, PDPI-R, ECR-GO	Not yet recruiting Start date: Dec 2017 Est completion date: NR
NCT03283254	PREPP: Preventing Postpartum Depression (PREPP)	United States	300 18-45 years	Practical Resources for Effective Postpartum Parenting vs Enhanced Treatment As Usual	Postpartum Depression Symptoms Infant Behavior	Recruiting Start date: Oct 2017 Est completion date: NR

Trial identifier	Study Name	Location	Estimated	Intervention	Outcome Measures	Status
			N			
			Age range			
NCT02760004	PRogram In Support	United	300	Access to	EPDS, Mental Health Utilization Questionnaire	Recruiting
	of Moms: An	States		MCPAP for		
	Innovative Stepped-		18-55 years	Moms plus		Start date: Apr
	Care Approach for			stepped care		2016
	Obstetrics and			implementation		
	Gynecology Clinics			support vs		Est completion
	(PRISM)			Enhanced usual		date: Sep
				care		2019

Abbreviations: EPDS = Edinburgh Postnatal Depression Scale; EST = estimated; NR = not reported; PDPI = Postpartum Depression Predictors Inventory; vs = verse