JAMA | US Preventive Services Task Force | EVIDENCE REPORT

Hormone Therapy for the Primary Prevention of Chronic Conditions in Postmenopausal Women Evidence Report and Systematic Review for the US Preventive Services Task Force

Gerald Gartlehner, MD, MPH; Sheila V. Patel, BSPH; Cynthia Feltner, MD, MPH; Rachel Palmieri Weber, PhD, MSPH; Rachel Long, PharmD, BCPS, CPP; Kelly Mullican, PharmD, CPP; Erin Boland, MSPH; Linda Lux, MPA; Meera Viswanathan, PhD

IMPORTANCE Postmenopausal status coincides with increased risks for chronic conditions such as heart disease, osteoporosis, cognitive impairment, or some types of cancers. Previously, hormone therapy was used for the primary prevention of these chronic conditions.

OBJECTIVE To update evidence for the US Preventive Services Task Force on the benefits and harms of hormone therapy in reducing risks for chronic conditions.

DATA SOURCES MEDLINE, Cochrane Library, EMBASE, and trial registries from June 1, 2011, through August 1, 2016. Surveillance for new evidence in targeted publications was conducted through July 1, 2017.

STUDY SELECTION English-language randomized clinical trials reporting health outcomes.

DATA EXTRACTION AND SYNTHESIS Dual review of abstracts, full-text articles, and study quality; meta-analyses when at least 3 similar studies were available.

MAIN OUTCOMES AND MEASURES Beneficial or harmful changes in risks for various chronic conditions.

RESULTS Eighteen trials (n = 40 058; range, 142-16 608; mean age, 53-79 years) were included. Women using estrogen-only therapy compared with placebo had significantly lower risks, per 10 000 person-years, for diabetes (-19 cases [95% Cl, -34 to -3]) and fractures (-53 cases [95% CI, -69 to -39]). Risks were statistically significantly increased, per 10 000 person-years, for gallbladder disease (30 more cases [95% CI, 16 to 48]), stroke (11 more cases [95% CI, 2 to 23]), venous thromboembolism (11 more cases [95% CI, 3 to 22]), and urinary incontinence (1261 more cases [95% CI, 880 to 1689]). Women using estrogen plus progestin compared with placebo experienced significantly lower risks, per 10 000 person-years, for colorectal cancer (-6 cases [95% CI, -9 to -1]), diabetes (-14 cases [95% CI, -24 to -3), and fractures (-44 cases [95% CI, -71 to -13). Risks, per 10 000 person-years, were significantly increased for invasive breast cancer (9 more cases [95% CI, 1 to 19]), probable dementia (22 more cases [95% CI, 4 to 53]), gallbladder disease (21 more cases [95% CI, 10 to 34]), stroke (9 more cases [95% CI, 2 to 19]), urinary incontinence (876 more cases [95% CI, 606 to 1168]), and venous thromboembolism (21 more cases [95% CI, 12 to 33]).

CONCLUSIONS AND RELEVANCE Hormone therapy for the primary prevention of chronic conditions in menopausal women is associated with some beneficial effects but also with a substantial increase of risks for harms. The available evidence regarding benefits and harms of early initiation of hormone therapy is inconclusive.

Pharmacy, University of North Carolina at Chapel Hill (Long, Mullican).

Corresponding Author: Gerald Gartlehner, MD, MPH, RTI International, 3040 E Cornwallis Rd, Research Triangle Park, NC 27709 (ggartlehner@rti.org)

iama.com

JAMA. 2017;318(22):2234-2249. doi:10.1001/jama.2017.16952

- Editorial page 2187
- Related article page 2224 and JAMA Patient Page page 2265
- + Supplemental content
- + Related articles at jamacardiology.com jamainternalmedicine.com

Author Affiliations: RTI

International-University of North Carolina at Chapel Hill Evidence-based Practice Center (Gartlehner, Patel, Feltner, Weber, Long, Mullican, Boland, Lux, Viswanathan); Department for Evidence-based Medicine and Clinical Epidemiology, Danube University Krems, Krems, Austria (Gartlehner); RTI International. Research Triangle Park. North Carolina (Patel, Boland, Lux, Viswanathan); Cecil G. Sheps Center for Health Services Research, University of North Carolina at Chapel Hill (Feltner, Weber); Department of Medicine, University of North Carolina at Chapel Hill (Feltner); Eshelman School of

he onset of menopause coincides with an increased risk for common, preventable diseases such as cardiovascular disease, osteoporosis (and subsequent fractures), cognitive impairment, and some types of cancers. Before publication of the Women's Health Initiative (WHI) in 2002,¹ hormone therapy was commonly prescribed for primary prevention of these conditions in women with and without menopausal symptoms. Hormone therapy has various forms, doses, and regimens of estrogen with or without progestin.² Women who have not had hysterectomies use a combination therapy of estrogen plus progestin to prevent endometrial proliferation and endometrial cancer; women who have had hysterectomies use only estrogen.

Natural menopause occurs at a median age of 51.3 years, and questions persist whether the initiation of hormone therapy at a younger age than in the WHI trials (mean age, 63 years) could reduce the risk of cardiovascular disease, ^{3,4} dementia, ⁵ and mortality⁶ (a concept often referred to as the timing hypothesis).

This review updates evidence on benefits and harms of hormone therapy for the primary prevention of chronic conditions to inform a recommendation by the US Preventive Services Task Force (USPSTF). In 2013, the USPSTF recommended against the use of hormone therapy for the primary prevention of chronic conditions (grade D recommendation).

Methods

Scope of Review

This review updates a previous review for the USPSTF on this topic.⁷ Detailed methods are available in the full evidence report at https://www.uspreventiveservicestaskforce.org/Page/Document /final-evidence-review/menopausal-hormone-therapy-preventive -medication1. Figure 1 presents the analytic framework and key questions (KQs) that guided the review.

Data Sources and Searches

MEDLINE (via PubMed), the Cochrane Library, EMBASE, and International Pharmaceutical Abstracts were searched for Englishlanguage articles published from June 1, 2011, through August 1, 2016. Targeted searches were conducted for unpublished literature (ClinicalTrials.gov, the Health Services Research Projects in Process, the World Health Organization International Clinical Trials Registry Platform, NIH Reporter, and Drugs@FDA.gov). This search included relevant citations from the previous review,⁷ reference lists of other pertinent review articles, and literature suggested by peer reviewers or public comment respondents. The eMethods in the Supplement present detailed search strategies for electronic databases.

Between August 2016 and July 2017, ongoing surveillance through article alerts and targeted searches of journals with high impact factors helped ensure inclusion of major studies affecting the conclusions or understanding of the evidence and the related USPSTF recommendation.

Study Selection

Two investigators independently reviewed titles, abstracts, and fulltext articles to determine eligibility using prespecified criteria for each KQ (eTable 1 in the Supplement). Conflicts were resolved by discussion and consensus. The review included studies of generally healthy perimenopausal and postmenopausal women who were eligible for hormone therapy. Women with and without menopausal symptoms were included if the focus of the analysis was on either the primary prevention of chronic conditions or harms of hormone therapy. In some cases the review included populations for which use of hormone therapy was intended for secondary prevention if there was an additional focus of the analysis on primary prevention or harms.

The review examined use of systemic therapy (ie, pill, patch, or injection) with estrogen-only formulations or combination preparations of estrogen plus progestin of 1 year or more for the primary prevention of chronic conditions. Medications had to have been approved by the US Food and Drug Administration for this purpose and had to be available for use in the United States (Table 1).

For all KQs, the review included trials enrolling women from primary care settings but not inpatient or institutional settings such as nursing homes or similar facilities.

With respect to geography, the review included studies conducted in the United States or in countries designated by the United Nations Development Programme as having a very high Human Development Index.¹¹

Data Extraction and Quality Assessment

For each included study, 1 investigator abstracted information about design, population, intervention, comparator, outcome, timing, and setting. A second investigator reviewed for completeness and accuracy. Differences were resolved by consensus or adjudication by a third senior investigator. Two investigators independently assessed the quality of each study as good, fair, or poor using USPSTF predefined criteria.¹² Individual study quality ratings are provided in eTable 2 in the Supplement.

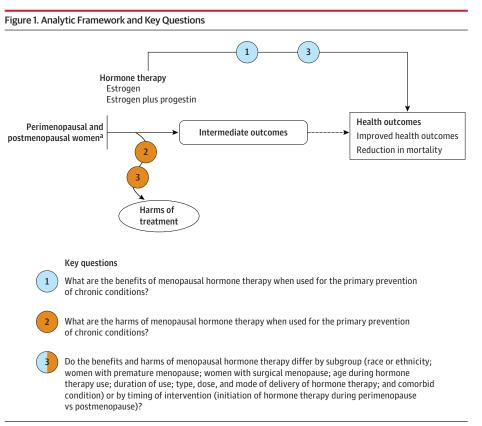
Data Synthesis and Analysis

The review includes qualitative synthesis for each KQ. Assessing the number of trials available and their clinical and methodological heterogeneity (following established guidance¹³) helped determine whether meta-analyses were appropriate. When at least 3 similar trials were available, quantitative synthesis of studies with random-effects models was conducted, using the inverse-variance-weighted method (DerSimonian and Laird). For all quantitative syntheses, the χ^2 statistic and the l^2 statistic (the proportion of variation in study estimates attributable to heterogeneity rather than chance) were calculated to assess statistical heterogeneity in effects between studies.¹⁴

The outcome measure for all quantitative analyses was the relative risk of a beneficial or harmful change in risks (eg, increase or reduction of cardiovascular events). Absent meta-analytic estimates, relative risks of outcomes of interest were based primarily on a recent publication summarizing results of the WHI trials.¹⁵ Therefore, effect estimates might differ slightly from hazard ratios reported in earlier WHI publications.

All quantitative analyses were based on Comprehensive Meta-Analysis Version 3 (Biostat Inc). Statistical significance was assumed when 95% CIs of pooled results did not cross the null (ie, 1). All testing was 2-sided.

The strength of evidence was rated for each major outcome using the domains set out in guidance from the Agency for Healthcare Research and Quality.¹⁶ Two reviewers assessed each strength-ofevidence domain for each key outcome and developed the overall



strength-of-evidence grades. Strength-of-evidence grades reflect the confidence that the reviewers have that various estimates of effect are close to true effects with respect to the KQs in a systematic review.

Results

The searches identified 2241 citations (**Figure 2**). Overall, 68 articles from the previous review⁷ and this update represented a total of 18 good- or fair-quality trials. Included articles provided data on 40 058 perimenopausal and postmenopausal women comparing the effects of estrogen, either alone or in combination with progestin, with placebo for the primary prevention of chronic conditions. Of the 18 included trials, 13 were conducted in the United States. The remaining trials came from Australia, Canada, Estonia, New Zealand, and the United Kingdom. The duration of follow-up in the trials averaged 3.5 years. The mean age of women participants were white; proportions of women of other races/ethnicities ranged from 1%¹⁹ to 41%.²⁰

Table 2 summarizes the main characteristics and quality ratings of eligible trials. Of these trials, 5 were rated as of good quality and 13 as of fair quality. Three trials (described in Table 2) met eligibility criteria^{24,30,35}; however, they did not stratify results by regimen (ie, estrogen only or estrogen plus progestin), so their findings could not be used for our analyses.

The WHI trials were the only studies powered to assess the effectiveness of hormone therapy for the primary prevention of various chronic conditions.¹⁵ They enrolled generally healthy postmenopausal women aged 50 to 79 years and compared oral conjugated equine estrogen (0.625 mg/d), with or without medroxypro-

Evidence reviews for the US Preventive Services Task Force (USPSTF) use an analytic framework to visually display the key questions (KQs) that the review will address to allow the USPSTF to evaluate the effectiveness and safety of a preventive service. The questions are depicted by linkages that relate interventions and outcomes. A dashed line indicates a relationship between an intermediate outcome and a health outcome that is presumed to describe the natural progression of the disease. Further details are available in the USPSTF procedure manual.⁸

^a Definitions of perimenopausal and postmenopausal women are based on STRAW+ 10 criteria.⁹

gesterone (2.5 mg/d), with placebo. The WHI trials had the longest follow-up among included trials (median of 7.2 years for the estrogenonly trial; 5.6 years for the estrogen plus progestin trial). Outcomespecific evidence from the WHI and other trials are available in eTables 3 through 18 in the Supplement.

Benefits of Menopausal Hormone Therapy

Key Question 1. What are the benefits of menopausal hormone therapy when used for the primary prevention of chronic conditions?

Estrogen Only

For women using estrogen only, the risks for osteoporotic fractures and diabetes, and the long-term risk for breast cancer, were statistically significantly reduced. Long-term observational follow-up studies of the WHI showed that, except for a reduced risk of invasive breast cancer, beneficial effects did not persist after stopping hormone therapy. Outcomes with no statistically significant reductions in risk included colorectal cancer, lung cancer, coronary heart disease, probable dementia, quality of life, and all-cause mortality. Some of these nonsignificant outcomes, however, had wide confidence intervals encompassing both clinically relevant benefits and harms, leading to inconclusive results. Table 3 presents the estimated increases or reductions of events for various outcomes per 10 000 person-years for women who received estrogen-only therapy compared with those who received placebo. Estimates are based on meta-analyses of included trials or, if meta-analyses were not feasible, on results from the largest and most reliable trial (usually the WHI). Figure 3 depicts the corresponding absolute risk differences with 95% CIs. Table 4 summarizes the underlying strength of evidence.

Hormone Therapy Category and Generic Name	Brand Name	Product Type	Dosage ^a	
Estrogen-Only Formulations				
Estradiol ^b	Alora	Patch	0.025 mg to 0.1 mg, worn for 24 h twice weekly	
	Climara	Patch	0.025 mg to 0.1 mg, worn for 24 h once weekly	
	Estrace	Pill	0.5 mg/d to 2 mg/d	
	Estraderm	Patch	0.05 mg to 0.1 mg, continuously or cyclically ^c	
	Menostar	Patch	0.014 mg, worn for 24 h once weekly	
	Minivelle	Patch	0.025 mg/24 h to 0.1 mg/24 h, worn for 24 h twice weekly	Abbreviation: MPA.
	Vivelle	Patch	0.0375 mg to 0.1 mg daily	medroxyprogesterone acetate.
	Vivelle-Dot	Patch	0.025 mg to 0.1 mg, worn for 24 h twice weekly	^a Dosages are based on the package
Estradiol acetate ^b	Femtrace	Pill	0.45 mg/d to 1.8 mg/d, daily	inserts for the brand-name
Esterifield estrogen ^b	Menest	Pill	0.3 mg/d to 1.25 mg/d, cyclically ^c	formulations.
Estropipate ^d	Ogen	Pill	0.75 mg/d to 3 mg/d	^b Estradiol can be from natural
Conjugated estrogens ^e	Premarin	Pill, injection	0.3 mg/d cyclically, single 25-mg injection ^c	sources or prepared synthetically.
Synthetic conjugated estrogens ^f	Enjuvia	Pill	0.3 mg/d	^c Cyclically indicates "within a cycle," eg, repeat 3 weeks of treatment and 1 week off.
Combination Estrogen + Proge	estin Formulat	ions		
Estradiol + drospirenone ^{b,g}	Angeliq	Pill	Drospirenone (0.25 mg/d to 0.5 mg/d) + estradiol (0.5 mg/d to 1 mg/d)	^d Natural estrogenic substance prepared from purified crystalline
Estradiol + norethindrone	Activella	Pill	Estradiol (0.5 mg/d to 1 mg/d) + norethindrone (0.1 mg/d)	estrone. ^e Conjugated estrogens, such as
acetate ^{b,f}	Combipatch	Patch	Estradiol (0.05 mg) + norethindrone (0.14 mg to 0.25 mg), worn for 24 h once weekly	conjugated equine estrogens, are derived wholly or partially from the
Estradiol + norgestimate ^{b,g}	Prefest	Pill	Repeat estradiol (1 mg/d) for 3 d, followed by estradiol (1 mg/d) + norgestimate (0.09 mg/d) for 3 d	urine of pregnant mares or from synthetic estrone and equilin.
Estradiol + levonorgestrel ^{b,g}	Climara Pro	Patch	Estradiol (0.045 mg) + levonorgestrel (0.015 mg), worn for 24 h once weekly	^f Synthetic conjugated estrogens are prepared using plant sources, such
Conjugated estrogen + MPA ^g	Prempro	Pill	Conjugated estrogen (0.625 mg/d) + MPA (5 mg/d)	yams and soy, and use only
Ethinyl estradiol + norethindrone acetate ^{b,f}	Femhrt	Pill	Ethinyl estradiol (0.0025 mg/d) + norethindrone acetate (0.5 mg/d)	synthetic resources. ^g Synthetic progestin.

Table 1. Systemic Hormone Therapies Approved by the US Food and Drug Administration^{2,10}

The WHI (n = 10 739)¹⁵ reported statistically significant reductions in risk for osteoporotic fractures among women taking estrogen-only therapy compared with women taking placebo (-53 fractures per 10 000 patient-years [95% CI, -69 to -39]). Likewise, based on WHI data (n = 9917), the incidence of diabetes was significantly reduced in women taking estrogen-only therapy (-19 cases per 10 000 patient-years [95% CI, -34 to -3]).^{15,37}

Five randomized clinical trials^{15,21-23,29,36,48,49,61,77,79} with data on more than 13 000 women reported breast cancer incidence. Trial results were not pooled, primarily because of heterogeneity in study duration and outcome measures. In the WHI (n = 10 739), estrogen alone produced a nonsignificant decrease in invasive breast cancer risk compared with placebo during the 7.2-year (median) intervention phase (-7 cases per 10 000 patient-years [95% CI, -14+0.4]).^{15,48} Between-group differences became statistically significant during cumulative (trial and postintervention phase; median, 13 years) follow-up (hazard ratio [HR], 0.79 [95% CI, 0.65-0.97]).¹⁵

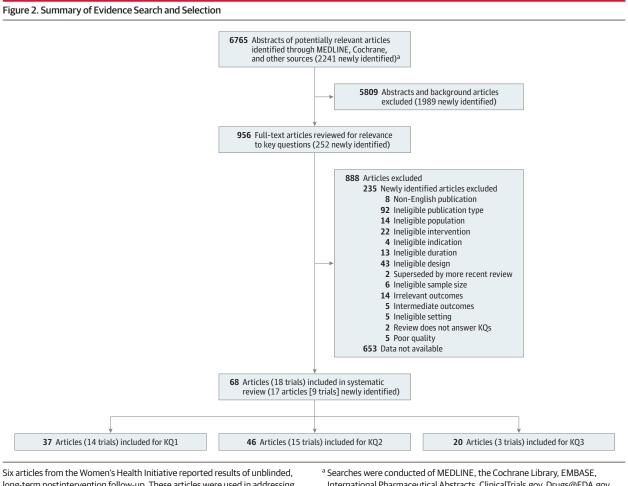
Estrogen plus Progestin

Women taking combination therapy experienced statistically significant reductions in risk for colorectal cancer, osteoporotic fractures, and diabetes compared with women in the placebo groups (Figure 3). Except for a lower risk of colorectal cancer, beneficial associations did not persist after stopping hormone therapy. No statistically significant differences for cervical cancer, endometrial cancer, lung cancer, ovarian cancer, quality of life, and all-cause mortality were found. Some of these nonsignificant outcomes, however, had wide confidence intervals encompassing both clinically relevant benefits and harms, leading to inconclusive results (Table 3 and Figure 3). Table 5 summarizes the underlying strength of evidence.

Four trials (the WHI [n = 16 608], ^{1,15,54,61,67} the Estrogen Memory Study [EMS; n = 142], ¹⁸ the Heart and Estrogen Replacement Study [HERS; n = 2763], ⁸⁰ and the Women's International Study of Long Duration Estrogen After Menopause [WISDOM; n = 4385]¹⁹) with data on more than 20 000 women reported on the incidence of colorectal cancer. During the WHI intervention phase, women receiving combination therapy experienced a statistically significant reduction in risk for colorectal cancer (-6 cases per 10 000 patient-years [95% CI, -9 to -1]). The HERS trial reported a numeric decrease in the risk of colorectal cancer with use of estrogen plus progestin during 4.1 years of follow-up (HR, 0.69 [95% CI, 0.32-1.49]); EMS (n = 142) and WISDOM (n = 4385) had too small sample sizes and were of too short duration to have adequate power to detect differences in rates of colorectal cancer (<2 years; zero events in EMS and 4 events in WISDOM).

Estrogen plus progestin therapy protected against incident diabetes among women in HERS (n = 2029)²⁷ and the WHI (n = 15874).⁶⁰ In the WHI, the larger of the 2 trials, new diabetes diagnoses were significantly reduced in women receiving hormone therapy compared with women receiving placebo (–14 cases per 10 000 patient-years [95% CI, –24 to –3]).^{15,60}

Five trials (n = 20 499) reported on fractures: EMS (n = 142),¹⁸ the Estonian Postmenopausal Hormone Therapy Trial (EPHT; n = 777),²⁰ the Estrogen Replacement and Atherosclerosis Study (ERA; n = 209),²² HERS (n = 2763),⁸⁰ and the WHI (n = 16 608).^{1,15,52,67} In our



Six articles from the Women's Health Initiative reported results of unblinded, long-term postintervention follow-up. These articles were used in addressing key questions (KQs) 1 and 2 only. Searches were conducted of MEDLINE, the Cochrane Library, EMBASE, International Pharmaceutical Abstracts, ClinicalTrials.gov, Drugs@FDA.gov, the Health Services Research Projects in Process, NIH Reporter, and the World Health Organization International Clinical Trials Registry Platform.

random-effects meta-analysis (eFigure 1 in the Supplement), combination therapy was associated with a statistically significant risk reduction for fractures (-44 cases per 10 000 patient-years [95% Cl, -71 to -13]).

Harms of Menopausal Hormone Therapy

Key Question 2. What are the harms of menopausal hormone therapy when used for the primary prevention of chronic conditions?

Estrogen Only

Women receiving estrogen-only therapy had statistically significant increases in risk for gallbladder disease, stroke, urinary incontinence, and venous thromboembolism (Table 3 and Figure 3; Table 4 summarizes the strength of evidence). Increased risks did not persist after stopping hormone therapy.

The Postmenopausal Estrogen/Progestin Interventions Trial (PEPI; n = 349)²⁹ and the WHI (n = 8376)⁴⁰ reported increased risks for gallbladder disease in women receiving estrogen-only therapy. In the WHI, the increased risk was statistically significant (30 more cases per 10 000 patient-years [95% CI, 16 to 48]).

Of 3 trials assessing the risk of stroke (Estrogen in the Prevention of Atherosclerosis Trial [EPAT; n = 222],²¹ ERA [n = 205], and the WHI [n = 10739]^{15,48}), only the WHI provided statistically significant results.

Estrogen-only therapy led to a statistically significant increase in risk for stroke (11 more cases per 10 000 patient-years [95% CI, 2 to 23]).

Two trials (the Ultra-Low-Dose Transdermal Estrogen Assessment [ULTRA; n = 239]³³ and the WHI [n = 3073]⁴²) with data on more than 3200 continent women found higher risks of urinary incontinence (self-reported) in the treatment groups for all time points (1261 more cases per 10 000 patient-years [95% CI, 880 to 1689]).

Based on the WHI (n = 10 739) results,¹⁵ women randomized to estrogen-only therapy had a statistically significant increase in risk of venous thromboembolism compared with those randomized to placebo (11 more cases per 10 000 patient-years [95% CI, 3 to 22]).

To balance benefits and harms, the WHI used a global index based on beneficial and harmful events. For estrogen-only therapy, the global index did not show a statistically significant difference in overall beneficial or harmful events (HR, 1.03 [95% CI, 0.93-1.13]).

Estrogen plus Progestin

Women receiving combination therapy had statistically significant increases in risk for invasive breast cancer, probable dementia, gallbladder disease, stroke, urinary incontinence, and venous thromboembolism compared with women receiving placebo (Table 3 and Figure 3; Table 5 summarizes the strength of evidence).

Trial Name, Source	Country and Participant Information	Intervention and Duration ^a	Quality Rating ^b
Estrogen Memory Study (EMS) Fierney et al, 2009 ¹⁸	Canada Ages 61-87 y Last menstrual cycle >12 mo before screening Fluent in English and could read normal print and hear normal speech	17β -estradiol (1 mg/d for 4 d) then 17β -estradiol (1 mg) + norethindrone (0.35 mg/d) for 3 d, repeated every week (n = 70) Placebo (n = 72) Duration, 2 y	Fair
Estrogen in the Prevention of Atherosclerosis (EPAT) Hodis et al, 2011 ²¹	United States Ages 46-80 y Postmenopausal women with low-density lipoprotein cholesterol level ≥130 mg/dL	Micronized 17β-estradiol (1 mg/d) (n = 111) Placebo (n = 111) Duration, 2 y	Fair
Estonian Postmenopausal Hormone Therapy Trial (EPHT) /eerus et al, 2003 ²⁰	Estonia Ages 50-64 y An elapsed 12 mo or more since the last period at the randomization stage	CEE (0.625 mg/d) + MPA (2.5 mg/d) (n = 404) Placebo (n = 373) Mean duration, 3.4 y	Fair
Effects of Estrogen Replacement on the Progression of Coronary-Artery Atherosclerosis ERA) Herrington et al, 2000 ²²	United States Ages 41-79 y Postmenopausal women not currently receiving estrogen replacement therapy and with >1 epicardial coronary stenosis of \geq 30% of the luminal diameter	CEE (0.625 mg/d) (n = 100) CEE (0.625 mg/d) + MPA (2.5 mg/d) (n = 104) Placebo (n = 105) Duration, 3 y	Fair
Estrogen in the Prevention of Reinfarction Trial (ESPRIT) Cherry et al, 2002 ²³	United Kingdom Ages 50-69 y Admitted to coronary care units or general medical wards in participating hospitals Met diagnostic criteria for initial myocardial infarction Discharged from hospital within 31 d of admission	Estradiol valerate (2 mg/d) (n = 513) Placebo (n = 504) Duration, 2 y	Fair
Greenspan et al, 2005 ²⁴	United States Ages 65-90 y Community-dwelling women	CEE (0.625 mg/d) + MPA (2.5 mg/d) (n = 187) Placebo (n = 186) Duration, 3 y	Good
Heart and Estrogen/Progestin Replacement Study (HERS) Grady et al, 1998 ²⁵ Hulley et al, 1998 ²⁶ (anaya et al, 2003 ²⁷ Steinauer et al, 2005 ²⁸	United States Ages ≤80 y (mean, 66.7) Intact uterus Postmenopausal Established coronary artery disease	CEE (0.625 mg/d) + MPA (2.5 mg/d) (n = 1380) Placebo (n = 1383) Mean duration, 4.1 y	Good
Kronos Early Estrogen Prevention Study-Cognitive and Affective Study (KEEPS-Cog) Gleason et al, 2015 ¹⁷	United States Ages 42-58 y Intact uterus Recently postmenopausal At risk for cardiovascular disease	CEE (0.45 mg/d) + MP (200 mg/d, 12 d/mo) (n = 220) Transdermal estradiol (50 µg/d) + MP (200 mg/d, 12 d/mo) (n = 211) Placebo (n = 262) Duration, 4 y	Fair
Postmenopausal Estrogen and Progestin Interventions Trial (PEPI) PEPI, 1995 ²⁹	United States Ages 45-64 y With or without a uterus Naturally or surgically menopausal	CEE (0.625 mg/d) (n = 175) CEE (0.625 mg/d) + MPA (10 mg/d, 12 d/mo) (n = 174) CEE (0.625 mg/d) + MP (200 mg/d, 12 d/mo) (n = 178) Placebo (n = 174) Duration, 3 y	Fair
STOP-IT Gallagher et al, 2001 ³⁰	United States Ages 65-77 y Femoral neck density within normal range for age	CEE $(0.625 \text{ mg/d}) + \text{MPA} (2.5 \text{ mg/d}) (n = 121)$ CEE $(0.625 \text{ mg/d}) + \text{MPA} (2.5 \text{ mg/d}) + \text{calcitriol} (0.25 \mu g twice daily) (n = 122)$ Calcitriol $(0.25 \mu g \text{ twice daily}) (n = 123)$ Placebo $(n = 123)$ Duration, 3 y	Fair
Ultra-Low-Dose Transdermal Estrogen Assessment (ULTRA) Ettinger et al, 2004 ³¹ Johnson et al, 2005 ³² Waetjen et al, 2005 ³³ Yaffe et al, 2006 ³⁴	United States Ages 60-80 y Intact uterus At least 5 y past menopause Bone mineral density normal for age	Unopposed transdermal estradiol (0.014 mg/d) (n = 208) Placebo (n = 209) Duration, 2 y	Good
Women's Angiographic Vitamin and Estrogen Trial (WAVE) Waters et al, 2002 ³⁵	United States, Canada Postmenopausal Mean age of 65 y Coronary angiogram performed within 4 mo of study entry	CEE (0.625 mg/d) + MPA (2.5 mg/d) (n = 210) Placebo (n = 213) Mean duration, 2.8 y	Fair
Women's Health Initiative (WHI) Estrogen Trial Anderson et al, 2004^{36} Bonds et al, 2006^{37} Brunner et al, 2005^{38} Chlebowski et al, 2010^{39} Cirillo et al, 2005^{40} Curb et al, 2006^{41} Hendrix et al, 2006^{42} Hendrix et al, 2006^{43} Hisa et al, 2006^{44} Manson et al, 2003^{45} Rossouw et al, 2007^{46}	United States Postmenopausal Ages 50-79 y Prior hysterectomy 3-mo washout required for women using hormone therapy at baseline	CEE (0.625 mg/d) (n = 5310) Placebo (n = 5429) Median duration, 7.2 y	Fair

Table 2. Characteristics of Randomized Clinical Trials of Use of Hormone Therapy

2239

JAMA December 12, 2017 Volume 318, Number 22

jama.com

rial Name, Source	Country and Participant Information	Intervention and Duration ^a	Quality Rating ^b
VHI Estrogen Trial oostintervention and oostintervention extension hases hlebowski et al, 2010 ⁴⁷ aCroix et al, 2011 ⁴⁸ Anson et al, 2013 ¹⁵	9666 participants from WHI (90%) had any postintervention follow up and 7645 (71%) consen- to participate in the extension phase	CEE (0.625 mg/d) (n = 5310)	Fair
WH Estrogen + Progestin Trial Anderson et al, 2012^{49} Anderson et al, 2012^{49} Canonico et al, 2014^{51} Cauley et al, 2003^{52} Chlebowski et al, 2003^{53} Chlebowski et al, 2004^{54} Chillo et al, 2005^{40} Lishman et al, 2005^{40} Lays et al, 2005^{56} Hendrix et al, 2003^{57} Hendrix et al, 2003^{57} Hendrix et al, 2003^{59} Manson et al, 2004^{58} Manson et al, 2004^{59} Manson et al, 2003^{59} Manson et al, 2003^{51} Margolis et al, 2009^{51} Rossouw et al, 2002^{51} Rossouw et al, 2007^{46} Fing et al, 2011^{62} To het al, 2011^{62} Nassertheil-Smoller et al, 2003^{64}	United States Postmenopausal Ages 50-79 y 3-mo washout period for women using hormone the at baseline		Fair
VHI Estrogen + Progestin postintervention and postintervention extension phases Chlebowski et al, 2009 ⁶⁵ Chlebowski et al, 2009 ⁶⁶ Gramling et al, 2009 ⁶⁶ Jeiss et al, 2008 ⁶⁷ Janson et al, 2013 ¹⁵	15 747 participants from WHI (95%) had any postintervention follow-up and 12 788 (77%) conse to participate in the extension phase	CEE (0.625 mg/d) + MPA (2.5 mg/d) (n = 8506) ented Placebo (n = 8102) Median duration, 8.2 y	Fair
Vomen's Health Initiative Aemory Study WHIMS)—Estrogen Espeland et al, 2004 ⁶⁸ Shumaker et al, 2004 ⁶⁹	United States WHI participants enrolled in estrogen-only trial Ages 65-79 y Free of probable dementia Able and willing to undergo annual cognitive assess	CEE (0.625 mg/d) (n = 1464) Placebo (n = 1483) Duration, 5.2 y ment	Good
WHIMS—Estrogen + Progestin Lulhane, 2003 ⁷⁰ Rapp et al, 2003 ⁷¹ Shumaker et al, 2003 ⁷²	United States WHI participants enrolled in estrogen + progestin tr Age >65 y Free of probable dementia Able and willing to undergo annual cognitive assess	Duration, 5.4 y	Good
Women's Health Initiative Memory Study of Younger Women (WHIMSY) Espeland et al, 2013 ⁷³	United States Postmenopausal Ages 50-55 y 3-mo washout period for women using hormone the at baseline	CEE (0.625 mg/d) + MPA (2.5 mg/d) (n = 696) Placebo (n = 630) Duration, 7.2 y rapy	Fair
Nomen's Health Initiative Study of Cognitive Aging (WHISCA)—Estrogen Espeland et al, 2010 ⁷⁴ Resnick et al, 2009 ⁷⁵	United States WHIMS estrogen-only trial participants Free of probable dementia At 1 of 14 WHIMS centers	CEE (0.625 mg/d) + MPA (2.5 mg/d) (n = 434) Placebo (n = 452) Duration, 2.7 y	Good
NHISCA–Estrogen + Progestin Espeland et al, 2010 ⁷⁴ Resnick et al, 2006 ⁷⁶	United States WHIMS estrogen + progestin trial participants Free of probable dementia At 1 of 14 WHIMS centers	CEE (0.625 mg/d) + MPA (2.5 mg/d) (n = 690) Placebo (n = 726) Duration, 3 y	Good
Nomen's International Study of ong Duration Estrogen After Menopause (WISDOM) /ickers et al, 2007 ¹⁹	United Kingdom Postmenopausal Ages 50-69 y	CEE (0.625 mg/d) + MPA (2.5-5.0 mg/d) (n = 2196) Placebo (n = 2189) Duration, 1 y	Fair
	gesterone acetate; USPSTF, US Preventive	The quality of each study was assessed as good, fair, or poor us predefined criteria. ¹² Individual study quality ratings by domain a Table 2 in the Supplement.	-

Six trials (the WHI [n = 16 608], 1,15,47,53,61,66,67,79 HERS and WISDOM [n = 4385]¹⁹) reported on breast cancer incidence based on data from more than 25 000 women. Trial results were not

pooled because of heterogeneity in study duration and outcome measures. During the intervention phase of the WHI, women assigned to estrogen plus progestin had a statistically significant increase in risk of invasive breast cancer (9 more cases per 10 000 person-years [95% CI, 1 to 19]).¹⁵ The risk of invasive breast cancer remained significantly increased during a median postintervention follow-up of 8.2 years (HR, 1.32 [95% CI, 1.08-1.61]). The HERS trial also reported that more women randomized to estrogen plus progestin developed breast cancer during the 4.1-year (mean) intervention phase than did the women receiving placebo, but the results were not statistically significant (HR, 1.38 [95% CI, 0.82-2.31]).⁸⁰ The other trials reported inconclusive findings.

A meta-analysis of 3 trials (EPHT,²⁰ PEPI,²⁹ and the WHI¹) with data on 18 081 women yielded a numerically higher risk of coronary events in women treated with combination therapy than in those receiving placebo (8 more cases per 10 000 patient-years [95% CI, 0 to 18]) (eFigure 2 in the Supplement).

One WHI trial (WHI Memory Study [WHIMS]⁷²) evaluated the risk of probable dementia or mild cognitive impairment among 4532 women taking estrogen plus progestin during 5.4 years of follow-up. WHIMS was limited to women aged 65 to 79 years at baseline who were free of probable dementia. Women using estrogen plus progestin had a higher risk of probable dementia than those receiving placebo (22 more cases per 10 000 patient-years [95% CI, 4 to 53]). WHIMS did not find an elevated risk of mild cognitive impairment.⁷²

Based on the WHI data, risks for gallbladder disease (21 more cases per 10 000 patient-years [95% CI, 10 to 34]), stroke (9 more cases per 10 000 patient-years [95% CI, 2 to 19]), urinary incontinence (876 more cases per 10 000 patient-years [95% CI, 606 to 1168]), and venous thromboembolism (21 more cases per 10 000 patient-years [95% CI, 12 to 33]) were also statistically significantly increased among women taking estrogen plus progestin compared with women taking placebo (Figure 3). Because of small sample sizes, other trials produced inconclusive results with wide confidence intervals encompassing beneficial and harmful effects on these outcomes.

The WHI global index balancing benefits and harms was associated with 20 additional adverse events per 10 000 person-years for estrogen plus progestin therapy (HR, 1.12 [95% CI, 1.02-1.24]).¹⁵

Difference in Benefits and Harms by Subgroup

Key Question 3. Do the benefits and harms of menopausal hormone therapy differ by subgroup (race or ethnicity; women with premature menopause; women with surgical menopause; age during hormone therapy use; duration of use; type, dose, and mode of delivery of hormone therapy; and comborbid condition) or by timing of intervention (initiation of hormone therapy during perimenopause vs postmenopause)?

Subgroups

Trials did not report results for most of the subgroups. Subgroup analyses were restricted to age, race/ethnicity, and a limited number of comorbidities or risk factors. In general, tests of interactions did not detect any statistically significant subgroup effects for most outcomes of interest. An exception is the interaction with age. Analyses that compared younger (50 to 59 years) with older (70 to 79 years) women using estrogen-only therapy yielded statistically sigTable 3. Estimated Event Rate Increase (Harm) or Decrease (Benefit) per 10 000 Person-Years Associated With the Use of Hormone Therapy

	Event Rate Difference, (95% CI)	per 10 000 Person-Years
Outcome	Estrogen Only	Estrogen + Progestin
Breast cancer (invasive)	-7 (-14 to 0.4)	9 (1 to 19)
Cervical cancer	NA ^a	1 (-1 to 4)
Colorectal cancer	2 (-3 to 10)	-6 (-9 to -1)
Endometrial cancer	NA ^a	-1 (-3 to 3)
Lung cancer	1 (-4 to 8)	1 (-4 to 7)
Ovarian cancer	No data	2 (-1 to 6) ^b
Coronary heart disease	-3 (-12 to 8)	8 (0 to 18)
Dementia (probable)	12 (-4 to 41)	22 (4 to 53)
Diabetes	-19 (-34 to -3) ^b	-14 (-24 to -3) ^b
Fractures (osteoporotic)	-53 (-69 to -39) ^b	-44 (-71 to -13)
Gallbladder disease	30 (16 to 48) ^b	21 (10 to 34) ^b
Stroke	11 (2 to 23)	9 (2 to 19)
Urinary incontinence	1261 (880 to 1689)	876 (606 to 1168)
Venous thromboembolism (DVT or PE)	11 (3 to 22)	21 (12 to 33)
All-cause mortality	1 (-10 to 14)	1 (-9 to 12)

Abbreviations: DVT, deep vein thrombosis; NA, not applicable; PE, pulmonary embolism.

^a Not applicable to women after hysterectomy.

^b Point estimate is slightly different from estimate reported in Manson et al¹⁵ because of the use of relative risks instead of hazard ratios.

nificant trends for increasing risks by age for myocardial infarction (HR, 0.55 [95% CI, 0.31-1.00] vs HR, 1.24 [95% CI, 0.88-1.75]; P = .02 for trend),¹⁵ colorectal cancer (HR, 0.71 [95% CI, 0.30-1.67] vs HR, 2.24 [95% CI, 1.16-4.30]; P = .02 for trend),¹⁵ and all-cause mortality (HR, 0.70 [95% CI, 0.46-1.09] vs HR, 1.21 [95% CI, 0.95-1.56]; P = .04 for trend).¹⁵ Such subgroup differences, however, are based on relatively few events and should be interpreted cautiously. For example, only 48 women in the 50- to 59-year-old age group experienced a myocardial infarction. eTable 19 in the Supplement presents the strength of evidence for subgroup results.

Timing of Intervention

Post hoc subgroup analyses of WHI data regarding the association of timing of hormone therapy (ie, initiation during early or late postmenopause) with benefits and risks found that time since menopause did not have a statistically significant association with the risk of coronary heart disease in women using estrogen-only therapy.⁶¹

For combination therapy, one post hoc subgroup analysis found that women who began therapy within 10 years of menopause did not have the elevated risk for myocardial infarction, unlike women who started therapy more than 20 years after menopause (HR, 0.91 [95% CI, 0.54-1.52] vs HR, 1.99 [95% CI, 1.32-3.02]; P = .01).¹⁵ However, another post hoc subgroup analysis took hormone therapy use of women before enrollment into the WHI into consideration and reported that coronary risks did not differ between early and late initiation of hormone therapy.⁶¹


For several outcomes, no statistically significant differences were found between women using hormone therapy and women receiving placebo. For estrogen-only therapy, no statistically significant differences were found for probable dementia, breast

Absolute Risk

Figure 3. Absolute Risk Reductions or Increases for Women Treated With Estrogen Alone and With Estrogen Plus Progestin

Α	Estrogen alone

	No. of	Strength of	No. of Event	s/Total No.	RR	Difference, Events	Benefits of Harms of Hormone Hormone
Outcome	Trials	Evidence	Treatment	Placebo	(95% CI)	(95% CI)	Therapy Therapy
Breast cancer (invasive)	113	Moderate	104/5310	135/5429	0.79 (0.61-1.01)	-52 (-97 to 3)	-
Colorectal cancer	113	Low	65/5310	58/5429	1.15 (0.81-1.63)	16 (-20 to 73)	
Lung cancer	113	Low	62/5310	61/5429	1.04 (0.73-1.48)	5 (-30 to 54)	· · · · · · · · · · · · · · · · · · · ·
Coronary heart disease	323,29,31	High	203/5596	224/5714	0.95 (0.79-1.14)	-20 (-82 to 55)	
Dementia (probable)	177	Low	28/1464	19/1483	1.49 (0.84-2.66)	63 (-21 to 213)	· · · · · · · · · · · · · · · · · · ·
Diabetes	113	Moderate	449/4900	527/5017	0.87 (0.77-0.98)	-137 (-242 to -21)	
Fractures (osteoporotic)	113	High	544/5310	767/5429	0.73 (0.65-0.80)	-382 (-495 to -283) —
Gallbladder disease	139	Moderate	228/4141	143/4235	1.63 (1.33-2.00)	213 (111 to 338)	
Stroke	113	Moderate	169/5310	129/5429	1.33 (1.06-1.67)	79 (14 to 160)	-
Urinary incontinence	141	Moderate	557/1526	368/1547	1.53 (1.37-1.71)	1261 (880 to 1689)	
Venous thromboembolism	113	Moderate	137/5310	98/5429	1.43 (1.11-1.85)	78 (20 to 153)	-
All-cause mortality	3 23,29,31	High	340/5923	342/6038	1.01 (0.88-1.17)	6 (-74 to 96)	



Absolute Risk Difference (95% CI), Events per 10 000 Women

B Estrogen + progestin

B Estrogen + progestin						Absolute Risk		
	No. of	Strength of	No. of Events	s/Total No.	RR	Difference, Events per 10000 Women	Benefits of Hormone	Harms of Hormone
Outcome	Trials	Evidence	Treatment	Placebo	(95% CI)	(95% CI)		Therapy
Breast cancer (invasive)	113	High	206/8506	155/8102	1.27 (1.03-1.56)	52 (6 to 107)		
Cervical cancer	165	Low	8/8506	5/8102	1.52 (0.50-4.66)	3 (-3 to 23)		
Colorectal cancer	113	Moderate	50/8506	75/8102	0.64 (0.44-0.91)	-33 (-52 to -8)	=	
Endometrial cancer	113	Low	27/8506	30/8102	0.86 (0.51-1.44)	-5 (-18 to 6)		
Lung cancer	113	Moderate	78/8506	70/8102	1.06 (0.77-1.46)	5 (-20 to 40)		
Ovarian cancer	113	Low	24/8506	16/8102	1.43 (0.76-2.69)	9 (-5 to 33)		
Coronary heart disease	318,32,71	High	205/9506	155/8712	1.23 (1.00-1.52)	41 (7 to 93)		-
Dementia (probable)	145	Moderate	40/2229	21/2303	1.97 (1.16-3.33)	88 (15 to 213)		
Diabetes	137	Moderate	328/8132	373/7742	0.84 (0.72-0.97)	-77 (-135 to -15)	-	
Fractures (osteoporotic)	5 ^{16,18,31,34,35}	High	903/10464	1092/10035	0.80 (0.68-0.94)	-221 (-353 to -66)		
Gallbladder disease	139	Moderate	228/7308	135/6895	1.59 (1.29-1.97)	116 (57 to 190)		-=-
Stroke	113	High	159/8506	109/8102	1.39 (1.09-1.77)	53 (12 to 104)		-
Urinary incontinence	141	Moderate	834/2675	563/2507	1.39 (1.27-1.52)	876 (606 to 1168)		_
Venous thromboembolism	113	Moderate	209/8506	102/8102	1.95 (1.54-2.47)	120 (68 to 185)		-
All-cause mortality	3 ^{31, 34, 35}	Moderate	384/9990	368/9590	1.01 (0.88-1.17)	4 (-48 to 68)		
							600 0	D 600 1200 1800

A, Follow-up periods for all outcomes are 7.1 years except for fractures (7.2 years), probable dementia (5.2 years), and urinary incontinence (1 year). B, Follow-up periods for all outcomes are 5.6 years except for fractures (5.0 years), coronary heart disease (5.1 years), probable dementia (4 years), and urinary incontinence (1 year). Relative risks (RRs) were calculated to determine absolute risk reductions and increases presented in this Figure

because it is unclear whether the proportional hazards assumption is always met in trials of long-term hormone therapy. Estimates of RRs might differ from hazard ratios of trials presented in the text. Estimates using 1 trial are based on the best available single study. The quality of each study was assessed as good, fair, or poor using USPSTF predefined criteria.¹² Individual study quality ratings by domain are provided in eTable 2 in the Supplement.

cancer, colorectal cancer, lung cancer, coronary heart disease, quality of life, and all-cause mortality. For estrogen plus progestin therapy, no statistically significant differences were found for cervical cancer, endometrial cancer, lung cancer, ovarian cancer, quality of life, and all-cause mortality. eTable 19 in the Supplement presents the strength of evidence of these findings.

Discussion

Table 4 and Table 5 present summaries of the evidence for this review. Women taking hormone therapy to prevent chronic conditions may experience some benefits (eg, reduced risks for fractures and diabetes) but also several important harms (eg, higher risks for stroke, thromboembolic events, gallbladder disease, and urinary incontinence). The WHI global index that balanced benefits and harms of hormone therapy found no significant difference for estrogen-only therapy but found significantly more harmful events for combination therapy. These results pertain to asymptomatic women who use hormone therapy for the purpose of preventing chronic conditions. A recently published long-term follow-up study of the WHI trials, however, showed that the exposure to hormone therapy during the WHI intervention phases (5.6 years for estrogen-only therapy and 7.2 years for estrogen plus progestin)

Consistency and Precision Reporting Bias th Consistent Undetected th Consistent Undetected th Precise Undetected up Ma Undetected up Ma Undetected th Precise Undetected <th>iadie 4. Suitifitaty of Eviderice: Escrogeri-Offiy Iriais (ney Quesciolis I al</th> <th></th> <th></th> <th></th> <th></th> <th></th>	iadie 4. Suitifitaty of Eviderice: Escrogeri-Offiy Iriais (ney Quesciolis I al					
31.3.3.6. (anoth Deskrysterctiony Monitor Deskrysterctiony 31.3.3.6. (anoth Deskrysterction) Monitor Deskrysterction 31.3.3.6. (anoth Deskrysterction) Monitor Deskrysterction 13.3.6. (anoth Deskrysterction) Monitor Deskrysterction 13.3.6. (anoth Deskrysterction) Monitor Deskrysterction 13.3.3.6. (anoth Deskrysterction) Monitor Deskrysterction 13.3.6. (anoth Deskrysterction) Monitor Deskrysterction 13.3.5.6. (anoth Deskrysterction) Monitor Deskrysterction 13.3.5.6. (anoth Deskrysterction) Monitor Deskrysterction 14.3.7.5.7.5. Monitor Contribute 15.7.5.1.3.4.5. Monitor Contribute 15.7.5.1.3.4.5. Monitor Contribute 15.7.5.1.3.4.5. Monitor Contribute 15.7.5.5. Monitor Contribute 15.7.5.6. Monitor Contribute 15.7.5.7.5.5. Monitor Contribute 15.7.5.7.5.5. Monitor Contribute 15.7.5.7.5.5. Monitor Contribute 15.7.1.3.7.5.6. Monitor Contelee 15.7.1.3.7.5.6.	No. of Studies and Observations	Summary of Findings by Outcome	Consistency and Precision	Reporting Bias	Body of Evidence Limitations	EPC Assessment of Strength of Evidence
31-33-36 44 06.1.77 23-33-36 control Direction Direction 0.01 113-10 women contribute Consistent is with imprecise Direction 0.05-11027 0535-105. Direction Direction 0.03-11027 0535-105. Direction Direction 0.03-11027 Direction Consistent Direction 0.03-11027 Direction Consistent Direction 0.03-11027 Direction Consistent Direction 0.03-1127 Direction Direction Direction 0.03-0127 Direction Direction Direction 0.03-0127 Direction Direction Direction 0.03-0127 Direction Dire	Menopausal Women Posthysterectomy					
2.3.244, 4.22 events in 13.13.00 women contribute Consistent Distribute Consistent Distribute Consistent Distribute 0.375-11.91 0.375-11.91 0.375-11.91 0.375-11.91 0.375-11.91 0.375-11.91 0.375-11.91 0.375-11.91 0.375-11.91 0.375-11.91 0.375-11.91 0.375-11.91 0.375-11.91 0.375-11.91 0.375-11.91 0.375-11.91 0.375-11.91 0.375-11.91 0.375-11.91 0.375-11.91 0.375-11.91 0.375-91 0.371-21.96 MA Undetected 0.375-11.91 0.365-956.01 0.373-21.66 M Undetected 0.371-12.72 events in 10.739 women 0.365-956.01 0.373-21.66 M Undetected 0.371-12.27 events in 10.739 women 0.365-955.01 0.373-21.66 M Undetected 0.371-12.27 events in 10.739 women contribute 0.365-955.01 0.375-956 0.375-956 0.375-956 0.371-12.27 events in 10.739 women contribute 0.365-955.01 0.355-956 0.355-956 0.355-956 0.372-12.27 events in 10.739 women contribute 0.355-956 0.355-956 0.355-956 0.355-956 0.372-13-137 0.375-956 0.375-956 0.375-956 0.375-956 0.375-956 0.372-13-137 <t< td=""><td>5 RCTs^{15,21-23,36,48,49,61,77}, 239 events in 10739 women contribute to effect estimate (based on 1 RCT¹⁵)</td><td>Invasive breast cancer (follow-up, 7.2 y): nonsignificant lower risk with HT (HR, 0.79; 95% CI, 0.61-1.02)</td><td>Consistent Imprecise</td><td>Undetected</td><td>Three studies followed up participants for a relatively short duration (2-3 y)</td><td>Moderate</td></t<>	5 RCTs ^{15,21-23,36,48,49,61,77} , 239 events in 10739 women contribute to effect estimate (based on 1 RCT ¹⁵)	Invasive breast cancer (follow-up, 7.2 y): nonsignificant lower risk with HT (HR, 0.79; 95% CI, 0.61-1.02)	Consistent Imprecise	Undetected	Three studies followed up participants for a relatively short duration (2-3 y)	Moderate
3.73, 47 events in 2947 women contribute Probable dementia (follow-up, 14); increase reduction with HT Impectse Undetected 7, 975 events in 9917 women contribute Diable (follow-up, 14); increase reduction with HT (filt); Diable (56, 958, Cl. 0.83-2.56) MA Undetected 7, 975 events in 10.738 women Diable (follow-up, 14); Diable (follow-up, 14); Diable (follow-up, 14); Diable (follow-up, 14); Diable (follow-up, 14); Diable (follow-up, 14); Diable (follow-up, 16); Diable (follow-up, 16); Diable (follow-up, 16); Diable (follow-up, 16); Diable (follow-up, 17); Diable (f	4 RCTs ^{21,22,29,44} , 422 events in 11 310 women contribute to effect estimate (based on 3 RCTs ^{21,29,44})	Coronary heart disease (follow-up, 6.8 y in meta-analysis): no significant risk reduction or increase with HT (RR, 0.95; 95% Cl, 0.79-1.14)	Consistent Precise	Undetected	None	High
7: 976 events in 9917 women contribute Diabetes (follow-up, 7.1 y): (sk reduction with rFL; Reasonably precise Undetected 2:3:45::595 (c):56::093) 0:80; 95% (c), 0:56::093) No Undetected 2:3:45::595 (c):57::093) 0:80; 95% (c), 0:95% (c), 0:95\% (1 RCT ^{68,69,78} ; 47 events in 2947 women contribute to effect estimate	Probable dementia (follow-up, 5.2 y): no significant risk increase or reduction with HT (HR, 1.49; 95% Cl, 0.83-2.66)	NA Imprecise	Undetected	None	Low
22.45.50, 12.27 events in 10.739 women Fractures (follow-up, 6.8 y); Fri (Hz, 0.70; 95%CI, Di (Hz, 167, 95%CI, 22.45; 298 events in 10.739 women contribute Undetected *** 23.45; 928 events in 10.739 women contribute Gallbadder events (follow-up, 7.2 y); Significant increase Consistent Undetected *** 23.45; 298 events in 10.739 women contribute Significant increase Reasonably precise Undetected *** 23.45; 295 events in 10.739 women contribute Undetected Undetected *** 1.35; 2.06 Cit, 07-1.700 Consistent Undetected *** 23.45; 255 events in 3073 women contribute Undetected Undetected *** 1.44 (DVT) and 91 (PE) events in 10.739 Consistent Precise Undetected *** 1.44 (DVT) and 91 (PE) events in 10.739 Venous thrombombolism Consistent Undetected *** 1.44 (DVT) and 91 (PE) events in 10.739 Venous thrombombolism Consistent Undetected *** 1.44 (DVT) and 91 (PE) events in 10.739 Venous thrombombolism Consistent Undetected *** 1.44 (DVT) and 91 (PE) events in 10.749 Venous thrombombolism Consistent Undetected *** 1.44 (DVT) and 91 (PE) events in 10.749 Venous thrombombolism <t< td=""><td>1 RCT^{15,37}; 976 events in 9917 women contribute to effect estimate</td><td>Diabetes (follow-up, 7.1 y): risk reduction with HT (HR, 0.86; 95% Cl, 0.76-0.98)</td><td>NA Reasonably precise</td><td>Undetected</td><td>Diabetes is self-reported</td><td>Moderate</td></t<>	1 RCT ^{15,37} ; 976 events in 9917 women contribute to effect estimate	Diabetes (follow-up, 7.1 y): risk reduction with HT (HR, 0.86; 95% Cl, 0.76-0.98)	NA Reasonably precise	Undetected	Diabetes is self-reported	Moderate
-0, 371 events in 8376 women contribute Gallbadder events (follow-up, 1.57, 95% CI, 1.57, 1.57% CI Undetected 22.4%, 298 events in 10739 women contribute Stroke (follow-up, 7.2 y): significant increase with HT Reasonably precise Undetected **1, 915 events in 3073 women contribute Stroke (follow-up, 1.y): significant increase with HT Reasonably precise Undetected **2, 925 events in 3073 women contribute Undetected Undetected Undetected **2, 925 events in 3073 women contribute Undetected Consistent Precise **1, 144 (DVT) and 91 (PE) events in 10739 Venous thind (Rt, 1.37, 1.71) Reasonably precise Undetected **5, 144 (DVT) and 91 (PE) events in 10739 Venous thromeombolism Reasonably precise Undetected **5, 144 (DVT) and 91 (PE) events in 10739 Venous thromeombolism Reasonably precise Undetected **5, 144 (DVT) and 91 (PE) events in 10739 Venous thromeombolism Reasonably precise Undetected **5, 144 (DVT) and 91 (PE) events in 10739 Venous thromeombolism Reasonably precise Undetected **5, 144 (DVT) and 91 (PE) events in 10739 Venous thromeombolism Reasonably precise Undetected	2 RCTs ^{15,12,248,50} ; 1227 events in 10739 women contribute to effect estimate (based on 1 RCT ¹⁵)	Fractures (follow-up, 6.8 y): significant risk decrease with HT (HR, 0. 70; 95% CI, 0.63-0.79)	Consistent Precise	Undetected	None	High
23.48, 298 events in 10 739 women contribute Stroke (follow-up, 7.2 y): Consistent Undetected estimate (based on 1 RCT ¹⁵) (HR, 1.35; 95% CI, 1.07-1.70) Reasonably precise Undetected ⁴² : 925 events in 3073 women contribute Urinary incontinence Consistent Undetected ⁴³ : 144 (DVT) and 91 (PE) events in 10739 Venous thromboembolism Consistent Undetected ⁴⁴ : 144 (DVT) and 91 (PE) events in 10739 Venous thromboembolism Reasonably precise Undetected ⁴⁵ : 144 (DVT) and 91 (PE) events in 10739 Venous thromboembolism Consistent Undetected ⁴⁵ : 144 (DVT) and 91 (PE) events in 10739 Venous thromboembolism Reasonably precise Undetected ⁴⁶ : 144 (DVT) and 91 (PE) events in 10739 Venous thromboembolism Reasonably precise Undetected ⁴⁷ : 153: 95% CI, 1.37-1.71) Reasonably precise Undetected Indetected ⁴⁸ : 144 (DVT) and 91 (PE) events in 10.739 Venous thromboembolism Reasonably precise Undetected ⁴⁸ : 144 (DVT) and 91 (PE) events in 10.739 Venous thromboembolism Reasonably precise Undetected ⁴⁸ : 144 (DVT) and 91 (PE) events in 10.748 Venous thromboembolism Consistent Undetected	2 RCTs ^{29,40} ; 371 events in 8376 women contribute to effect estimate (based on 1 RCT ⁴⁰)	Gallbladder events (follow-up, 7.2 y): significant risk increase with HT (HR, 1.67; 95% CI, 1.35-2.06	Consistent Reasonably precise	Undetected	Gallbladder disease is self-reported	Moderate
⁴² ; 925 events in 3073 women contribute bize (based on 1 RCT ⁴²) Urinary incontinence (follow-up, 1); significant isk increase with HT (R, 1.53; 955 Ct, 1.35; 955 Ct, 1.35; 955 Ct, 1.35; 955 Ct, 1.53; 955 Ct, 1.35; 955 Ct, 0100v-up, 7.1 y): Undetected **: 144 (DVT) and 91 (PE) events in 10 739 Venous thromboolism (follow-up, 7.1 y): Consistent Undetected **: 144 (DVT) and 91 (PE) events in 10 739 Venous thromboolism (follow-up, 7.1 y): Consistent Undetected **: 144 (DVT) and 91 (PE) events in 10 739 Venous thromboolism (follow-up, 7.1 y): Consistent Undetected **: 144 (DVT) and 91 (PE) events in 10 739 Venous thromboolism (follow-up, 7.1 y): Reasonably precise Undetected **: 144 (DVT) and 91 (PE) events in 10 739 00 N N N **: 144 (DVT) and 91 (PE) events in 10 739 00 N N N **: 145 0.89 - 2.05) and significant increased risk of DVT (HR, 1.48; 95 Ct, 1.06 - 2.07) in the WHI N N Undetected **: 23.48; 682 events in 11961 women contribute Quality of Iffe (follow-up, field of N, 100 N Undetected **: 33.48; 682 events in 11961 women contribute All-cause mortality (follow-up, significant increased risk Undetected Undetected **: 33.48; 682 events in 11961 women contribute	3 RCTs ^{21,22,48} , 298 events in 10 739 women contribute to effect estimate (based on 1 RCT ¹⁵)	Stroke (follow-up, 7.2 y): significant increase with HT (HR, 1.35; 95% Cl, 1.07-1.70)	Consistent Reasonably precise	Undetected	Three studies followed participants for a relatively short duration (2-3 y)	Moderate
⁴⁸ , 144 (DVT) and 91 (PE) events in 10739 Venous thromboembolism Consistent Undetected ontribute to effect estimates (based on 1 RCT ¹⁵) (follow-up, 7.1 y): Reasonably precise Undetected ontribute to effect estimates (based on 1 RCT ¹⁵) (follow-up, 7.1 y): Reasonably precise Undetected on reginificant increased risk of DVT (HR, 1.35; SpS, Cl, 0.6-2.07) in 0.89-2.05) and significant Reasonably precise Undetected 0.89-2.05 0.89-2.05) and significant 0.68-2.07) in Reasonably precise Undetected 0.89-2.05 0.89-2.05) and significant 0.68-2.07) in NA Undetected 0.89-2.05 0.81 initial scores on most Precise Undetected Secondably precise 0.83 vin meta-analysis): no Reasonably precise Undetected Secondably precise Secondably precise 0.81 vin meta-analysis): no Precise Recise Undetected Secondably precise 0.83 vin meta-analysis): no Recise NA Undetected Secondably precise 0.81 vin meta-analysis): no Recise Recise Undetected Secondably precise 0.83 vin meta-analysis): no Recise Recise Unde	2 RCTs ^{33,42} ; 925 events in 3073 women contribute to effect size (based on 1 RCT ⁴²)	Urinary incontinence (follow-up, 1 y): significant risk increase with HT (RR, 1.53; 95% Cl, 1.37-1.71)	Consistent Precise	Undetected	Urinary incontinence is self-reported	Moderate
Quality of life (follow-up, NA Undetected 7.1 y): similar scores on most Precise 7.1 y): similar scores on most Precise 2:3.48, 682 events in 11 961 women contribute All-cause mortality (follow-up, Consistent Undetected 6:8 y in meta-analysis): no Precise Precise Indetected ignificant risk increase/reduction with HT Precise Indetected	2 RCTs ^{21,48} , 144 (DVT) and 91 (PE) events in 10739 women contribute to effect estimates (based on 1 RCT ¹⁵)	Venous thromboembolism (follow-up, 7.1 y): monsignificant increased risk of PE (HR, 1.35; 95% Cl 0.89-2.05) and significant increased risk of DVT (HR, 1.48: 95% Cl, 1.06-2.07) in the WHI	Consistent Reasonably precise	Undetected	None	Moderate
All-cause mortality (follow-up, Consistent Undetected 6.8 vin meta-analysis): no Precise significant risk increase/reduction with HT	1 RCT ¹⁵	Quality of life (follow-up, 7.1 y): similar scores on most items of the RAND-36	NA Precise	Undetected	None	Moderate
(RR, 1.01; 95% Cl, 0.88-1.17)	3 RCTs ^{22,23,48} , 682 events in 11 961 women contribute to effect estimate	All-cause mortality (follow-up, 6.8 yi in meta-analysis): no significant risk increase/reduction with HT (RR, 1.01; 95% Cl, 0.88-1.17)	Consistent Precise	Undetected	None	High

jama.com

Table 4. Summary of Evidence: Estrogen-Only Trials (Key Questions 1	Key Questions 1 and 2) ^a (continued)	ed)			
No. of Studies and Observations	Summary of Findings by Outcome	Consistency and Precision	Reporting Bias	Body of Evidence Limitations	EPC Assessment of Strength of Evidence
Menopausal Women With Intact Uterus					
1 RCT ^{15,45} , 123 events in 10 739 women contribute to effect estimate	Colorectal cancer (follow-up, 7.2 y): no significant risk increase or reduction with HT (HR, 1.15; 95% Cl, 0.81-1.64)	NA Imprecise	Undetected	None	Low
1 RCT ^{15,39,} 123 events in 10 739 women contribute to effect estimate	Lung cancer (follow-up, 7.2 y): no significant risk increase or reduction with HT (HR, 1.05; 95% Cl, 0.74-1.49)	NA Imprecise	Undetected	None	Low
Menopausal Women Without Intact Uterus					
1 RCT ⁷⁷ ; 1 event in 1017 women contribute to effect estimate	Cervical cancer (follow-up, 12.6 y): relative risk not estimated because of low number of events	NA Imprecise	Suspected	One small study followed up participants to Insufficient evaluate a rare cancer outcome over a period that included the intervention and an open-label observational period	Insufficient
1 RCT ^{23,77} , 5 events in 1017 women contribute to effect estimate	Ovarian cancer (follow-up, 12.6 y): no significant risk increase or reduction with HT (P = .37); RR not reported	NA Imprecise	Suspected	One small study followed up participants to Insufficient evaluate a rare cancer outcome over a period that included the intervention and an open-label observational period	Insufficient
Abbreviations: DVT, deep vein thrombosis; EPC, evidence-based practice center; HR, hazard ratio; HT, hormone therapy; NA, not applicable; PE, pulmonary embolism; RAND-36, 36-Item Short Form Health Survey; RCT, randomized clinical trial: RR, relative risk: WHI. Women's Health Initiative.	based practice center; HR, hazard ra ND-36, 36-Item Short Form Health S m's Health Initiative.		All studies in this table were of fair q 50 years or older.	^a All studies in this table were of fair quality and were applicable to generally healthy postmenopausal women 50 years or older.	/ postmenopausal women

was not associated with increased or decreased risks of all-cause, cardiovascular, or cancer mortality during a cumulative follow-up of 18 years.⁸¹

A major point of discussion in recent years has been whether the overall net benefit of hormone therapy use may be increased if therapy is started early during menopause transition or early postmenopause. This approach is often referred to as the timing hypothesis (ie, a critical window for favorable outcomes of hormone therapy treatment).³ The hypothesis proposes that hormone therapy given at or soon after menopause reduces the risks of cardiovascular disease,⁴ mortality,⁶ and dementia,⁵ but the potential beneficial effects will be attenuated or not experienced when hormone therapy is initiated several years after menopause. Current evidence on the effect of timing of initiation, however, is inconclusive.

A recent Cochrane review assessed the timing hypothesis by stratifying trials in a meta-analysis according to when any hormone therapy was started (the review did not stratify between estrogenonly and combination therapy).⁸² If this information was not available, the authors used the mean age of participants at baseline as surrogates, which is a substantial limitation of that review. Results provided some support of the timing hypothesis. All-cause mortality was lower in the subgroup of studies in which treatment was started within 10 years of menopause compared with studies in which more than 10 years had elapsed (P = .01). Likewise, the risk of coronary heart disease was lower in women who began hormone therapy early (P = .02). Nevertheless, because of issues of potential ecological fallacy, findings of such study-level analyses have to be viewed cautiously.

Another study sometimes viewed as supporting the timing hypothesis is the Danish Osteoporosis Prevention Study (DOPS).⁸³ That study was not considered in the main synthesis because of poor quality attributable to lack of blinding of outcomes assessors. In addition, its findings are limited by the small number of events and the imprecision of the estimates. For example, during 10 years of treatment, only 49 cardiovascular events took place.

Limitations

This review and the underlying evidence base have several limitations. First, the trials were restricted to those published in English. Because of the large number of included trials, however, we believe that inclusion of studies not published in English would not affect our conclusions.

Second, most included trials had high attrition or low adherence to medications; this was true even for the WHI, in which 40% to 50% of participants discontinued their medications during the trial. Nevertheless, secondary analyses of the WHI limited to adherent women (ie, censoring women within 6 months of their reporting less than 80% adherence to study pills) were generally similar to intention-to-treat results¹⁵ but with stronger findings.

Third, low event rates also limited conclusions for some outcomes. For example, in the WHI Estrogen plus Progestin Trial, only 40 women developed ovarian cancer. Likewise, event rates for cervical and endometrial cancers were low, rendering wide confidence intervals that encompassed clinically meaningful differences in risks. Thus, confidence in conclusions about benefits and risks of hormone therapy for some outcomes (cervical, endometrial, and ovarian cancer) is low.

No. of Studies and Observations	Summary of Findings by Outcome	Consistency and Precision	Reporting Bias	Body of Evidence Limitations	EPC Assessment of Strength of Evidence
Menopausal Women Posthysterectomy					
1 RCT ¹⁵	Quality of life (follow-up, 5.2 y): similar scores on most items of the RAND-36	NA Precise	Undetected	None	Moderate
Menopausal Women With Intact Uterus					
5 RCTs ^{1,1,15,19,20,29,47,53,61,66,67,80} , 420 events in 19 371 women contribute to effect estimates (based on 2 RCTs ^{15,80})	Invasive breast cancer (follow-up, 4.1-5.6 y): significant risk increase with HT (HR, 1.124; 95% Cl, 1.01-1.53) in WH and nonsignificant increase with HT in HERS1 (HR, 1.38; 95% Cl, 0.82-2.31)	Consistent Reasonably precise	Undetected	None	High
1 RCT ⁵⁰ , 13 events in 16 608 women contribute to effect estimate	Cervical cancer (follow-up, 5.6 y): no significant risk increase or reduction with HT (HR, 1.44; 95% CI, 0.47-4.42)	NA (single study) Imprecise	Undetected	One study followed up participants for a relatively short duration (5.6 y) to evaluate a rare cancer outcome	Low
4 RCTs ^{1,15,22,29,39,50,61,67,80} ; 64 events in 19 371 women contribute to effect estimates (based on 2 RCTs ^{1,15,39,50,61,67,80})	Endometrial cancer (follow-up, 4.1 to 5.6 y): no significant risk increase or reduction with TI (HR, 0.83; 95% CI, 0.49-1.40) in the WHI and (HR, 0.39; 95% CI: 0.08-2.02) in HERS	Reasonably consistent Reasonably precise	Undetected	Studies followed up participants for a relatively short duration (up to 5.6 y) to evaluate a rare cancer outcome	Low
1 RCT ^{15,50} , 40 events in 16 608 women contribute to effect estimate	Ovarian cancer (follow-up, 5.6 y): no significant risk increase or reduction with HT (HR, 1.41; 95% CI, 0.75-2.66)	NA Imprecise	Undetected	Study followed up participants for a relatively short duration (5.6 y) to evaluate a rare cancer outcome	Low
6 RCTs ^{1,18-20,22,29} ; 341 events in 18 081 women contribute to effect estimate (based on 3 RCTs ^{1,18,20,29})	Coronary heart disease (follow-up, 5.2 y in meta-analysis): risk increase with HT (RR, 1.23; 95% Cl, 1.00-1.52)	Consistent Precise	Undetected	None	High
1 RCT ⁷² , 61 events in 4532 women contribute to effect estimate	Probable dementia: (follow-up, 4 y): significant risk increase with HT (HR, 2.05; 95% Cl, 1.21-3.48)	NA Imprecise	Undetected	None	Moderate
2 RCTs ^{15,27,60} , 701 events in 15 874 women contribute to effect estimate (based on 1 RCT ¹⁵)	Diabetes (follow-up, 5.6 y): significant risk reduction with HT (HR, 0.81; 95% Cl, 0.70-0.94)	Consistent Precise	Undetected	Diabetes self-reported	Moderate
5 RCTs ^{1,1,15,18,20,22,52,67,80} , 1995 events in 20 499 women contribute to effect estimate	Fractures (follow-up, 2-5.2 y): significant risk reduction with HT (RR, 0.80; 95% Cl, 0.68-0.94)	Consistent Precise	Undetected	None	High

Table 5. Summary of Evidence: Estrogen Plus Progestin Trials (Key Q	Irials (Key Questions 1 and 2) ^a (continued)) ^a (continued)			
No. of Studies and Observations	Summary of Findings by Outcome	Consistency and Precision	Reporting Bias	Body of Evidence Limitations	EPC Assessment of Strength of Evidence
2 RCTs ^{29,40} ; 363 events in 14.203 women contribute to effect estimate (based on 1 RCT ⁴⁰)	Gallbladder events (follow-up, 5.6 y): significant risk increase with HT (HR, 1.59; 95% CI, 1.28-1.97)	Consistent Precise	Undetected	None	Moderate
3 RCTs ^{15,18,20,64} , 330 events in 17 385 women contribute to effect estimates (based on 2 RCTs ^{15,20,64})	Stroke (follow-up, 3.4-5.6 y): significant increase with HT in WHI (HR, 1.37; 95% Cl, 1.07-1.76) Risk of any cerebrovascular with HT in EPHT (HR, 1.06; 95% Cl, 0.07-17.2)	Consistent Reasonably precise	Undetected	Outcome measures heterogeneous; 1 trial reported on stroke incidence and another reported on composite risk of various cerebrovascular events (eg, stroke, TIA)	HgiH
2 RCTs ^{28,42} ; 1397 events in 5182 women contribute to effect size (based on 1 RCT ⁴²)	Urinary incontinence (follow-up, 1 y): significant risk increase with HT (RR, 1.39; 95% Cl, 1.27-1.52)	Consistent Precise	Undetected	Urinary incontinence is self-reported	Moderate
4 RCTs ^{18,20,22,55} ; 182 (DVT) and 124 (PE) events in 16 602 women contribute to effect estimates (based on 1 RCT ¹⁵)	Venous thromboembolism (follow-up, 5.6 y): significant risk increase of PE (HR, 1.98; 95% Cl, 1.36-2.87) and DVT (HR, 1.87; 95% Cl, 1.37-2.54) with HT in WHI at follow-up	Consistent Reasonably precise	Undetected	Three studies followed up participants for a relatively short duration (2-3 y)	Moderate
3 RCTs ^{22,67,80,} 752 events in 19 580 women contribute to effect estimate	All-cause mortality (follow-up, 5.2 y in meta-analysis): no significant risk increase or reduction with HT (R, 1.01; 95% CI, 0.88-1.17)	Consistent Reasonably precise	Undetected	None	Moderate
Menopausal Women With and Without Intact Uterus					
4 RCTs ^{1,15,18,19,54,61,67,80} , 152 events in 19 371 women contribute to effect estimates (based on 2 RCTs ^{15,80})	Colorectal cancer (follow-up, 4.1 to 5.6 y): significant risk reduction with HT (HR, 0.62; 95% Cl, 0.43-0.89) in the WHI and nonsignificant risk reduction with HT (HR, 0.69; 95% Cl, 0.32-1.49) in HERS	Reasonably consistent Reasonably precise	Undetected	Studies followed up participants for a relatively short duration (up to 5.6 y) to evaluate a cancer outcome	Moderate
3 RCTs ^{15,18,65,80} , 191 events in 19 371 women contribute to effect estimates (based on 2 RCTs ^{15,65,80})	Lung cancer (follow-up, 4.1 to 5.6 y): no significant risk increase or reduction with HT (HR, 1.05, 95% Cl, 0.76-1.45 in the WHI and HR, 1.28; 95% Cl, 0.70-2.33 in HERS)	Reasonably consistent Reasonably precise	Undetected	Studies followed up participants for a relatively short duration (up to 5.6 y) to evaluate a cancer outcome	Moderate
Abbreviations: DVT, deep vein thrombosis; EPC, evidence-based practice center; EPHT, Estonian Postmenopausal Hormone Therapy Trial; HERS, Heart and Estrogen/Progestin Replacement Study; HR, hazard ratio; HT, hormone therapy: NA, not applicable; PE, pulmonary embolism; RAND-36, 36-Item Short Form Health Survey; RCT, randomized clinical trial; RR, relative risk; TIA, transient ischemic attack; WHI, Women's Health Initiative.	ed practice center; EPHT, Esto Replacement Study; HR, hazar 36, 36-Item Short Form Health schemic attack; WHI, Women's		All studies in this table were of fa 50 years or older.	^a All studies in this table were of fair quality and were applicable to generally healthy postmenopausal women 50 years or older.	y postmenopausal women

Fourth, the majority of women (around 80%) were white. Subgroup analyses did not did identify differences in beneficial or harmful effects among ethnic groups, but such analyses were likely underpowered. Moreover, the majority of findings came from the WHI, which tested only1dose, formulation, and route of administration of hormone therapy in each trial (oral conjugated equine estrogen [0.625 mg/d] with or without medroxyprogesterone [2.5 mg/d]). Whether different formulations have different risk-benefit profiles remains unclear.

ARTICLE INFORMATION

Accepted for Publication: November 1, 2017.

Author Contributions: Dr Gartlehner had full access to all the data in the study and takes responsibility for the integrity of the data and the accuracy of the data analysis. *Concept and design:* Gartlehner, Feltner,

Viswanathan.

Acquisition, analysis, or interpretation of data: Gartlehner, Patel, Feltner, Weber, Long, Mullican, Boland, Lux, Viswanathan.

Drafting of the manuscript: Gartlehner, Patel, Feltner, Weber, Boland, Viswanathan. Critical revision of the manuscript for important intellectual content: Gartlehner, Patel, Feltner, Weber, Long, Mullican, Lux, Viswanathan. Statistical analysis: Gartlehner, Patel, Viswanathan. Obtained funding: Feltner, Weber, Viswanathan. Administrative, technical, or material support: Patel, Weber, Long, Mullican, Boland, Lux, Viswanathan. Supervision: Gartlehner, Patel, Viswanathan.

Conflict of Interest Disclosures: All authors have completed and submitted ICMJE Form for Disclosure of Potential Conflicts of Interest and none were reported.

Funding/Support: This research was funded under contract HHSA-290-2012-00015-1, Task Order 6, from the Agency for Healthcare Research and Quality (AHRQ), US Department of Health and Human Services, under a contract to support the US Preventive Services Task Force (USPSTF).

Role of the Funder/Sponsor: Investigators worked with USPSTF members and AHRQ staff to develop the scope, analytic framework, and key questions for this review. AHRQ had no role in study selection, quality assessment, or synthesis, AHRO staff provided project oversight, reviewed the report to ensure that the analysis met methodological standards, and distributed the draft for peer review. Otherwise, AHRQ had no role in the design and conduct of the study; collection, management, analysis, and interpretation of the data; and preparation, review, or approval of the manuscript findings. The opinions expressed in this document are those of the authors and do not reflect the official position of AHRO or the US Department of Health and Human Services.

Additional Contributions: We gratefully acknowledge the following individuals for their contributions to this project and deeply appreciate their considerable support for and commitment to this work, including AHRQ staff (Tina Fan, MD, MPH, Howard Tracer, MD, Tracy Wolff, MD, MPH) and RTI International–University of North Carolina EPC staff (Kathleen N. Lohr, PhD, Carol Woodell, BSPH, Lynn Whitener, DrPH, MSLS, Loraine Monroe, and Sharon Barrell, MA). We also acknowledge the contributions of members of the USPSTF. The USPSTF members, expert consultants, peer reviewers, and federal partner reviewers did not receive compensation for their contributions. Ms Woodell, Dr Whitener, Ms Monroe, and Ms Barrell received compensation for their role on this project.

Additional Information: A draft version of the full evidence report underwent external peer review from 4 content experts (Cindy Farquhar, MD, MPH [University of Auckland]; JoAnn Manson, MD, MPH, DrPH [Brigham and Women's Hospital]; Anita Nelson, MD, and Susan Reed, MD, MPH [University of Washington School of Medicine]) and 4 federal partner reviewers from the National Institutes of Health. Comments from reviewers were presented to the USPSTF during its deliberation of the evidence and were considered in preparing the final evidence review.

Editorial Disclaimer: This evidence report is presented as a document in support of the accompanying USPSTF Recommendation Statement. It did not undergo additional peer review after submission to JAMA.

REFERENCES

1. Rossouw JE, Anderson GL, Prentice RL, et al; Writing Group for the Women's Health Initiative Investigators. Risks and benefits of estrogen plus progestin in healthy postmenopausal women: principal results from the Women's Health Initiative randomized controlled trial. *JAMA*. 2002;288(3): 321-333.

2. US Food and Drug Administration. Menopause—medicines to help you. https://www.fda.gov/ForConsumers/ByAudience /ForWomen/ucm118627.htm. Accessed April 24, 2015.

3. Whitmer RA, Quesenberry CP, Zhou J, Yaffe K. Timing of hormone therapy and dementia: the critical window theory revisited. *Ann Neurol*. 2011; 69(1):163-169.

4. Hodis HN, Mack WJ, Henderson VW, et al; ELITE Research Group. Vascular effects of early versus late postmenopausal treatment with estradiol. *N Engl J Med*. 2016;374(13):1221-1231.

5. Rocca WA, Grossardt BR, Shuster LT. Oophorectomy, estrogen, and dementia: a 2014 update. *Mol Cell Endocrinol*. 2014;389(1-2):7-12.

6. Salpeter SR, Cheng J, Thabane L, Buckley NS, Salpeter EE. Bayesian meta-analysis of hormone therapy and mortality in younger postmenopausal women. *Am J Med*. 2009;122(11):1016-1022.

7. Nelson HD, Walker M, Zakher B, Mitchell J. Menopausal Hormone Therapy for the Primary Prevention of Chronic Conditions: Systematic Review to Update the 2002 and 2005 U.S. Preventive Services Task Force Recommendations: Evidence Synthesis No. 93. Rockville, MD: Agency for

Conclusions

Hormone therapy for the primary prevention of chronic conditions in menopausal women is associated with some beneficial effects but also with a substantial increase of risks for harms. The available evidence regarding benefits and harms of early initiation of hormone therapy is inconclusive.

Healthcare Research and Quality; 2012. AHRQ publication 12-05168-EF-1.

8. US Preventive Services Task Force. Methods and processes. https://www .uspreventiveservicestaskforce.org/Page/Name /methods-and-processes. 2016. Accessed May 23, 2016.

9. Harlow SD, Gass M, Hall JE, et al; STRAW 10 Collaborative Group. Executive summary of the Stages of Reproductive Aging Workshop + 10: addressing the unfinished agenda of staging reproductive aging. *Menopause*. 2012;19(4):387-395.

10. McEvoy GK, ed. *AHFS Drug Information(r)*. 58th ed. Bethesda, MD: American Society of Health-System Pharmacists; 2016.

11. United Nations Development Programme. Human Development Report 2015: work for human development. http://hdr.undp.org/sites/default /files/2015_human_development_report.pdf. 2015. Accessed April 4, 2016.

12. Harris RP, Helfand M, Woolf SH, et al; Methods Work Group, Third US Preventive Services Task Force. Current methods of the US Preventive Services Task Force: a review of the process. *Am J Prev Med*. 2001;20(3)(suppl):21-35.

13. West SL, Gartlehner G, Mansfield AJ, et al. *Comparative Effectiveness Review Methods: Clinical Heterogeneity*. Rockville, MD: Agency for Healthcare Research and Quality; 2010. AHRQ publication 10-EHC070-EF.

14. Higgins JP, Thompson SG. Quantifying heterogeneity in a meta-analysis. *Stat Med*. 2002; 21(11):1539-1558.

15. Manson JE, Chlebowski RT, Stefanick ML, et al. Menopausal hormone therapy and health outcomes during the intervention and extended poststopping phases of the Women's Health Initiative randomized trials. *JAMA*. 2013;310(13): 1353-1368.

16. Berkman ND, Lohr KN, Ansari MT, et al. Grading the strength of a body of evidence when assessing health care interventions: an EPC update. *J Clin Epidemiol*. 2015;68(11):1312-1324.

17. Gleason CE, Dowling NM, Wharton W, et al. Effects of hormone therapy on cognition and mood in recently postmenopausal women: findings from the randomized, controlled KEEPS-Cognitive and Affective Study. *PLoS Med.* 2015;12(6):e1001833.

18. Tierney MC, Oh P, Moineddin R, et al. A randomized double-blind trial of the effects of hormone therapy on delayed verbal recall in older women. *Psychoneuroendocrinology*. 2009;34(7): 1065-1074.

19. Vickers MR, MacLennan AH, Lawton B, et al; WISDOM Group. Main morbidities recorded in the Women's International Study of Long Duration Oestrogen After Menopause (WISDOM): a randomised controlled trial of hormone replacement therapy in postmenopausal women. *BMJ*. 2007;335(7613):239.

20. Veerus P, Hovi SL, Fischer K, Rahu M, Hakama M, Hemminki E. Results from the Estonian Postmenopausal Hormone Therapy Trial [ISRCTN35338757]. *Maturitas*. 2006;55(2):162-173.

21. Hodis HN, Mack WJ, Lobo RA, et al; Estrogen in the Prevention of Atherosclerosis Trial Research Group. Estrogen in the prevention of atherosclerosis: a randomized, double-blind, placebo-controlled trial. Ann Intern Med. 2001;135 (11):939-953.

22. Herrington DM, Reboussin DM, Brosnihan KB, et al. Effects of estrogen replacement on the progression of coronary-artery atherosclerosis. *N Engl J Med.* 2000;343(8):522-529.

23. Cherry N, Gilmour K, Hannaford P, et al; ESPRIT Team. Oestrogen therapy for prevention of reinfarction in postmenopausal women: a randomised placebo-controlled trial. *Lancet*. 2002;360(9350):2001-2008.

24. Greenspan SL, Resnick NM, Parker RA. The effect of hormone replacement on physical performance in community-dwelling elderly women. *Am J Med.* 2005;118(11):1232-1239.

25. Grady D, Applegate W, Bush T, Furberg C, Riggs B, Hulley SB. Heart and Estrogen/progestin Replacement Study (HERS): design, methods, and baseline characteristics. *Control Clin Trials*. 1998;19 (4):314-335.

26. Hulley S, Grady D, Bush T, et al; Heart and Estrogen/progestin Replacement Study (HERS) Research Group. Randomized trial of estrogen plus progestin for secondary prevention of coronary heart disease in postmenopausal women. *JAMA*. 1998;280(7):605-613.

27. Kanaya AM, Herrington D, Vittinghoff E, et al; Heart and Estrogen/progestin Replacement Study. Glycemic effects of postmenopausal hormone therapy: the Heart and Estrogen/progestin Replacement Study: a randomized, double-blind, placebo-controlled trial. *Ann Intern Med.* 2003;138 (1):1-9.

28. Steinauer JE, Waetjen LE, Vittinghoff E, et al. Postmenopausal hormone therapy: does it cause incontinence? *Obstet Gynecol*. 2005;106(5, pt 1): 940-945.

29. Writing Group for the PEPI Trial. Effects of estrogen or estrogen/progestin regimens on heart disease risk factors in postmenopausal women: the Postmenopausal Estrogen/Progestin Interventions (PEPI) Trial. *JAMA*. 1995;273(3):199-208.

30. Gallagher JC, Fowler SE, Detter JR, Sherman SS. Combination treatment with estrogen and calcitriol in the prevention of age-related bone loss. *J Clin Endocrinol Metab.* 2001;86(8):3618-3628.

31. Ettinger B, Ensrud KE, Wallace R, et al. Effects of ultralow-dose transdermal estradiol on bone mineral density: a randomized clinical trial. *Obstet Gynecol.* 2004;104(3):443-451.

32. Johnson SR, Ettinger B, Macer JL, Ensrud KE, Quan J, Grady D. Uterine and vaginal effects of unopposed ultralow-dose transdermal estradiol. *Obstet Gynecol.* 2005;105(4):779-787.

33. Waetjen LE, Brown JS, Vittinghoff E, et al. The effect of ultralow-dose transdermal estradiol on urinary incontinence in postmenopausal women. *Obstet Gynecol.* 2005;106(5, pt 1):946-952. **34**. Yaffe K, Vittinghoff E, Ensrud KE, et al. Effects of ultra-low-dose transdermal estradiol on cognition and health-related quality of life. *Arch Neurol.* 2006;63(7):945-950.

35. Waters DD, Alderman EL, Hsia J, et al. Effects of hormone replacement therapy and antioxidant vitamin supplements on coronary atherosclerosis in postmenopausal women: a randomized controlled trial. *JAMA*. 2002;288(19):2432-2440.

36. Anderson GL, Limacher M, Assaf AR, et al; Women's Health Initiative Steering Committee. Effects of conjugated equine estrogen in postmenopausal women with hysterectomy: the Women's Health Initiative randomized controlled trial. *JAMA*. 2004;291(14):1701-1712.

37. Bonds DE, Lasser N, Qi L, et al. The effect of conjugated equine oestrogen on diabetes incidence: the Women's Health Initiative randomised trial. *Diabetologia*. 2006;49(3):459-468.

38. Brunner RL, Gass M, Aragaki A, et al; Women's Health Initiative Investigators. Effects of conjugated equine estrogen on health-related quality of life in postmenopausal women with hysterectomy: results from the Women's Health Initiative randomized clinical trial. Arch Intern Med. 2005;165 (17):1976-1986.

39. Chlebowski RT, Anderson GL, Manson JE, et al. Lung cancer among postmenopausal women treated with estrogen alone in the Women's Health Initiative randomized trial. *J Natl Cancer Inst.* 2010;102(18):1413-1421.

40. Cirillo DJ, Wallace RB, Rodabough RJ, et al. Effect of estrogen therapy on gallbladder disease. *JAMA*. 2005;293(3):330-339.

41. Curb JD, Prentice RL, Bray PF, et al. Venous thrombosis and conjugated equine estrogen in women without a uterus. *Arch Intern Med.* 2006; 166(7):772-780.

42. Hendrix SL, Cochrane BB, Nygaard IE, et al. Effects of estrogen with and without progestin on urinary incontinence. *JAMA*. 2005;293(8):935-948.

43. Hendrix SL, Wassertheil-Smoller S, Johnson KC, et al; WHI Investigators. Effects of conjugated equine estrogen on stroke in the Women's Health Initiative. *Circulation*. 2006;113(20):2425-2434.

44. Hsia J, Langer RD, Manson JE, et al; Women's Health Initiative Investigators. Conjugated equine estrogens and coronary heart disease: the Women's Health Initiative. *Arch Intern Med.* 2006;166(3): 357-365.

45. Ritenbaugh C, Stanford JL, Wu L, et al; Women's Health Initiative Investigators. Conjugated equine estrogens and colorectal cancer incidence and survival: the Women's Health Initiative randomized clinical trial. *Cancer Epidemiol Biomarkers Prev.* 2008;17(10):2609-2618.

46. Rossouw JE, Prentice RL, Manson JE, et al. Postmenopausal hormone therapy and risk of cardiovascular disease by age and years since menopause [published correction appears in *JAMA*. 2008;299(12):1426]. *JAMA*. 2007;297(13):1465-1477.

47. Chlebowski RT, Anderson GL, Gass M, et al; WHI Investigators. Estrogen plus progestin and breast cancer incidence and mortality in postmenopausal women. *JAMA*. 2010;304(15): 1684-1692.

48. LaCroix AZ, Chlebowski RT, Manson JE, et al; WHI Investigators. Health outcomes after stopping conjugated equine estrogens among postmenopausal women with prior hysterectomy: a randomized controlled trial. *JAMA*. 2011;305 (13):1305-1314.

49. Anderson GL, Chlebowski RT, Aragaki AK, et al. Conjugated equine oestrogen and breast cancer incidence and mortality in postmenopausal women with hysterectomy: extended follow-up of the Women's Health Initiative randomised placebo-controlled trial. *Lancet Oncol*. 2012;13(5): 476-486.

50. Anderson GL, Judd HL, Kaunitz AM, et al; Women's Health Initiative Investigators. Effects of estrogen plus progestin on gynecologic cancers and associated diagnostic procedures: the Women's Health Initiative randomized trial. *JAMA*. 2003;290 (13):1739-1748.

51. Canonico M, Plu-Bureau G, O'Sullivan MJ, et al. Age at menopause, reproductive history, and venous thromboembolism risk among postmenopausal women: the Women's Health Initiative Hormone Therapy clinical trials. *Menopause*. 2014;21(3):214-220.

52. Cauley JA, Robbins J, Chen Z, et al; Women's Health Initiative Investigators. Effects of estrogen plus progestin on risk of fracture and bone mineral density: the Women's Health Initiative randomized trial. *JAMA*. 2003;290(13):1729-1738.

53. Chlebowski RT, Hendrix SL, Langer RD, et al; WHI Investigators. Influence of estrogen plus progestin on breast cancer and mammography in healthy postmenopausal women: the Women's Health Initiative randomized trial. *JAMA*. 2003;289 (24):3243-3253.

54. Chlebowski RT, Wactawski-Wende J, Ritenbaugh C, et al; Women's Health Initiative Investigators. Estrogen plus progestin and colorectal cancer in postmenopausal women. *N Engl J Med*. 2004;350(10):991-1004.

55. Cushman M, Kuller LH, Prentice R, et al; Women's Health Initiative Investigators. Estrogen plus progestin and risk of venous thrombosis. *JAMA*. 2004;292(13):1573-1580.

56. Hays J, Ockene JK, Brunner RL, et al; Women's Health Initiative Investigators. Effects of estrogen plus progestin on health-related quality of life. *N Engl J Med.* 2003;348(19):1839-1854.

57. Hendrix SL. The Women's Health Initiative estrogen plus progestin trial: the study and how it changes our practice. *J Am Osteopath Assoc*. 2003; 103(2)(suppl 2):S3-S5.

58. Hsia J, Criqui MH, Rodabough RJ, et al; Women's Health Initiative Investigators. Estrogen plus progestin and the risk of peripheral arterial disease: the Women's Health Initiative. *Circulation*. 2004;109(5):620-626.

59. Manson JE, Hsia J, Johnson KC, et al; Women's Health Initiative Investigators. Estrogen plus progestin and the risk of coronary heart disease. *N Engl J Med.* 2003;349(6):523-534.

60. Margolis KL, Bonds DE, Rodabough RJ, et al; Women's Health Initiative Investigators. Effect of oestrogen plus progestin on the incidence of diabetes in postmenopausal women: results from the Women's Health Initiative Hormone Trial. *Diabetologia*. 2004;47(7):1175-1187.

61. Prentice RL, Manson JE, Langer RD, et al. Benefits and risks of postmenopausal hormone therapy when it is initiated soon after menopause. *Am J Epidemiol*. 2009;170(1):12-23. **62**. Tang JY, Spaunhurst KM, Chlebowski RT, et al. Menopausal hormone therapy and risks of melanoma and nonmelanoma skin cancers: Women's Health Initiative randomized trials. *J Natl Cancer Inst*. 2011;103(19):1469-1475.

63. Toh S, Hernández-Díaz S, Logan R, Rossouw JE, Hernán MA. Coronary heart disease in postmenopausal recipients of estrogen plus progestin therapy: does the increased risk ever disappear? a randomized trial. *Ann Intern Med.* 2010;152(4):211-217.

64. Wassertheil-Smoller S, Hendrix SL, Limacher M, et al; WHI Investigators. Effect of estrogen plus progestin on stroke in postmenopausal women: the Women's Health Initiative: a randomized trial. *JAMA*. 2003;289(20):2673-2684.

65. Chlebowski RT, Schwartz AG, Wakelee H, et al; Women's Health Initiative Investigators. Oestrogen plus progestin and lung cancer in postmenopausal women (Women's Health Initiative trial): a post-hoc analysis of a randomised controlled trial. *Lancet*. 2009;374(9697):1243-1251.

66. Gramling R, Eaton CB, Rothman KJ, Cabral H, Silliman RA, Lash TL. Hormone replacement therapy, family history, and breast cancer risk among postmenopausal women. *Epidemiology*. 2009;20(5):752-756.

67. Heiss G, Wallace R, Anderson GL, et al; WHI Investigators. Health risks and benefits 3 years after stopping randomized treatment with estrogen and progestin. *JAMA*. 2008;299(9):1036-1045.

68. Espeland MA, Rapp SR, Shumaker SA, et al; Women's Health Initiative Memory Study. Conjugated equine estrogens and global cognitive function in postmenopausal women: Women's Health Initiative Memory Study. *JAMA*. 2004;291 (24):2959-2968.

69. Shumaker SA, Legault C, Kuller L, et al; Women's Health Initiative Memory Study. Conjugated equine estrogens and incidence of probable dementia and mild cognitive impairment in postmenopausal women: Women's Health Initiative Memory Study. *JAMA*. 2004;291(24): 2947-2958.

70. Culhane NS. Estrogen plus progestin may increase incidence of dementia. *J Fam Pract*. 2003; 52(10):754-755.

71. Rapp SR, Espeland MA, Shumaker SA, et al; WHIMS Investigators. Effect of estrogen plus progestin on global cognitive function in postmenopausal women: the Women's Health Initiative Memory Study: a randomized controlled trial. *JAMA*. 2003;289(20):2663-2672.

72. Shumaker SA, Legault C, Rapp SR, et al; WHIMS Investigators. Estrogen plus progestin and the incidence of dementia and mild cognitive impairment in postmenopausal women: the Women's Health Initiative Memory Study: a randomized controlled trial. *JAMA*. 2003;289 (20):2651-2662.

73. Espeland MA, Shumaker SA, Leng I, et al; WHIMSY Study Group. Long-term effects on cognitive function of postmenopausal hormone therapy prescribed to women aged 50 to 55 years. *JAMA Intern Med*. 2013;173(15):1429-1436.

74. Espeland MA, Brunner RL, Hogan PE, et al; Women's Health Initiative Study of Cognitive Aging Study Group. Long-term effects of conjugated equine estrogen therapies on domain-specific cognitive function: results from the Women's Health Initiative Study of Cognitive Aging extension. J Am Geriatr Soc. 2010;58(7):1263-1271.

75. Resnick SM, Espeland MA, An Y, et al; Women's Health Initiative Study of Cognitive Aging Investigators. Effects of conjugated equine estrogens on cognition and affect in postmenopausal women with prior hysterectomy. *J Clin Endocrinol Metab.* 2009;94(11):4152-4161.

76. Resnick SM, Maki PM, Rapp SR, et al; Women's Health Initiative Study of Cognitive Aging

Investigators. Effects of combination estrogen plus progestin hormone treatment on cognition and affect. *J Clin Endocrinol Metab.* 2006;91(5):1802-1810.

77. Cherry N, McNamee R, Heagerty A, Kitchener H, Hannaford P. Long-term safety of unopposed estrogen used by women surviving myocardial infarction: 14-year follow-up of the ESPRIT randomised controlled trial. *BJOG*. 2014;121(6): 700-705.

78. Resnick SM, Coker LH, Maki PM, Rapp SR, Espeland MA, Shumaker SA. The Women's Health Initiative Study of Cognitive Aging (WHISCA): a randomized clinical trial of the effects of hormone therapy on age-associated cognitive decline. *Clin Trials*. 2004;1(5):440-450.

79. Chlebowski RT, Rohan TE, Manson JE, et al. Breast cancer after use of estrogen plus progestin and estrogen alone: analyses of data from 2 women's health initiative randomized clinical trials. JAMA Oncol. 2015;1(3):296-305.

80. Hulley S, Furberg C, Barrett-Connor E, et al; HERS Research Group. Noncardiovascular disease outcomes during 6.8 years of hormone therapy: Heart and Estrogen/progestin Replacement Study follow-up (HERS II). JAMA. 2002;288(1):58-66.

81. Manson JE, Aragaki AK, Rossouw JE, et al; WHI Investigators. Menopausal hormone therapy and long-term all-cause and cause-specific mortality: the Women's Health Initiative randomized trials. *JAMA*. 2017;318(10):927-938.

82. Boardman HM, Hartley L, Eisinga A, et al. Hormone therapy for preventing cardiovascular disease in post-menopausal women. *Cochrane Database Syst Rev.* 2015;(3):CD002229.

83. Schierbeck LL, Rejnmark L, Tofteng CL, et al. Effect of hormone replacement therapy on cardiovascular events in recently postmenopausal women: randomised trial. *BMJ*. 2012;345:e6409.